WEBSITE

EMAIL AND TELEPHONE



REGISTERED OFFICE

CORPORATE OFFICE



BIKAJI FOODS INTERNATIONAL LIMITED CORPORATE IDENTITY NUMBER: U15499RJ1995PLC010856

CONTACT PERSON

REGISTERED OFFICE					
196-199, F 178 & E 188 ichhwal Industrial Area, ikaner – 334 006 ajasthan, India	Plot No. E-558-561, 573-577, F-585-592 Karni Extension, R Area, Bikaner – 334 Rajasthan, India	IICO Industrial	Divya Navani Company Secretary and Compliance Officer	Email: cs@bikaji.com Telephone: +91 151 - 2250350	www.bikaji.com
PROM	MOTERS OF OUR COM	MPANY: SHIV F	RATAN AGARWAL, DEEPAK AGARWAL, SHIV RATAN AG	GARWAL (HUF) AND DEEPAK AGARW	VAL (HUF)
			DETAILS OF OFFER		
TYPE	OFS SIZE (NO.		TOTAL ISSUE SIZE	ELIGIBILITY AND SHA	RE RESERVATION
Offer for Sale	Up to 29,373,984 aggregating up to	Equity Shares	Up to ₹ [•] million	The Offer is being made pursuant to R Regulations. For details in relation to Institutional Buyers, Non-Institutional Investing Investigation of the Institutional Investigation of the Institution of the	share reservation among Qualistors, Retail Individual Investors
		DI	I ETAILS OF OFFER FOR SALE BY THE SELLING SHAREH		
NAME OF SELLING SI	HAREHOLDERS	ТҮРЕ	NUMBER OF EQUITY SHARES OFFERED/ AMOUNT	WEIGHTED AVERAGE COST O DILUTED BASIS* (IN ₹ PE	
hiv Ratan Agarwal		Promoter	Up to 25,00,000 Equity Shares aggregating up to ₹ [•] million	0.16	
eepak Agarwal		Promoter	Up to 25,00,000 Equity Shares aggregating up to ₹ [•] million	0.14	
dia 2020 Maharaja, Limited		Investor	Up to 1,21,10,967 Equity Shares aggregating up to ₹ [•] million	30.85	i
tensive Softshare Private Lim	ited	Investor	Up to 50,000 Equity Shares aggregating up to ₹ [•] million	10.00	
FL Special Opportunities Fund		Investor	Up to 31,10,056 Equity Shares aggregating up to ₹ [•] million	125.5	
FL Special Opportunities Fund		Investor	Up to 19.95,552 Equity Shares aggregating up to ₹ [•] million	125.5	
FL Special Opportunities Fund		Investor	Up to 9,76,179 Equity Shares aggregating up to ₹[•] million	125.5	
FL Special Opportunities Fund		Investor	Up to 27,53,339 Equity Shares aggregating up to ₹ [•] million	125.5	
FL Special Opportunities Fund		Investor	Up to 21,62,226 Equity Shares aggregating up to ₹ [•] million	125.5	
vendus Future Leaders Fund I		Investor	Up to 12,15,665 Equity Shares aggregating up to ₹ [•] million	155.8	
As certified by M Surana & Co	ompany, Chartered Accou	intants, by way of	their certificate dated February 22, 2022.		
			RISKS IN RELATION TO THE FIRST OFFER he Offer Price determined by our Company and the Selling Shareh		
nd the risk factors carefully befully Shares in the Offer have ospectus. Specific attention of ar Company, having made all I	ore taking an investment not been recommended the investors is invited to reasonable inquiries, acce	decision in the Or or approved by the "Risk Factors" or ISSUE pts responsibility	GENERAL RISK and investors should not invest any funds in the Offer unless they offer. For taking an investment decision, investors must rely on their the Securities and Exchange Board of India ("SEBI"), nor does SE page 29. Baye 3AD SELLING SHAREHOLDER'S ABSOLUTE RESPORT of and confirms that this Draft Red Herring Prospectus contains a g Prospectus is true and correct in all material aspects and is not more than the structure of the second of t	own examination of our Company and the O BI guarantee the accuracy or adequacy of the DNSIBILITY all information with regard to our Company a	ffer, including the risks involved the contents of this Draft Red He and the Offer, which is material is
ad the risk factors carefully bef uity Shares in the Offer have ospectus. Specific attention of ur Company, having made all a netxt of the Offer, that the infor- the bonestly held and that there a terial respect. Each of the Sel ospectus solely to the extent o terial respects and are not mis	ore taking an investment not been recommended of the investors is invited to easonable inquiries, acce- rmation contained in this are no other facts, the om ling Shareholders severa f information specifically sleading in any material 1	decision in the Or or approved by the "Risk Factors" or ISSUI pts responsibility to Draft Red Herrin ission of which m lly, and not jointly pertaining to itse respect. The Sellin	and investors should not invest any funds in the Offer unless they offer. For taking an investment decision, investors must rely on their te Securities and Exchange Board of India ("SEBI"), nor does SE n page 29. RYS AND SELLING SHAREHOLDER'S ABSOLUTE RESPORT OF AND SELLING SHAREHOLDER'S ABSOLUTE RESPORT OF AND SELLING SHAREHOLDER'S ABSOLUTE RESPORT OF A CONTROL OF THE SHAREHOLDER'S ABSOLUTE RESPORT OF THE S	own examination of our Company and the O BI guarantee the accuracy or adequacy of the DNSIBILITY all information with regard to our Company a isleading in any material respect, that the opin formation or the expression of any such op fifcally made or confirmed by such Selling S or Sale, and assumes responsibility that such	ffer, including the risks involved ne contents of this Draft Red He and the Offer, which is material i nions and intentions expressed h inions or intentions misleading in Shareholder in this Draft Red He statements are true and correct
ad the risk factors carefully befutive Shares in the Offer have obspectus. Specific attention of a Company, having made all ratext of the Offer, that the infer shonestly held and that there a terial respect. Each of the Sel obspectus solely to the extent o	ore taking an investment not been recommended of the investors is invited to easonable inquiries, acce- rmation contained in this are no other facts, the om ling Shareholders severa f information specifically sleading in any material 1	decision in the Or or approved by the "Risk Factors" or ISSUI pts responsibility to Draft Red Herrin ission of which m lly, and not jointly pertaining to itse respect. The Sellin	and investors should not invest any funds in the Offer unless they offer. For taking an investment decision, investors must rely on their te Securities and Exchange Board of India ("SEBI"), nor does SE n page 29. RYS AND SELLING SHAREHOLDER'S ABSOLUTE RESPORT OF AND SELLING SHAREHOLDER'S ABSOLUTE RESPORT OF AND SELLING SHAREHOLDER'S ABSOLUTE RESPORT OF A CONTROL OF THE SHAREHOLDER'S ABSOLUTE RESPORT OF THE S	own examination of our Company and the O BI guarantee the accuracy or adequacy of the DNSIBILITY all information with regard to our Company a isleading in any material respect, that the opin formation or the expression of any such op fifcally made or confirmed by such Selling S or Sale, and assumes responsibility that such	ffer, including the risks involved ne contents of this Draft Red He and the Offer, which is material i nions and intentions expressed h inions or intentions misleading in Shareholder in this Draft Red He statements are true and correct
d the risk factors carefully befutity Shares in the Offer have spectus. Specific attention of a Company, having made all tetext of the Offer, that the infe honestly held and that there a terial respect. Each of the Sel spectus solely to the extent o terial respects and are not misting to our Company or any or	ore taking an investment not been recommended the investors is invited to reasonable inquiries, accer interpretation contained in this are no other facts, the om ling Shareholders severa f information specifically sleading in any material in ther Selling Shareholders	decision in the Or or approved by th "Risk Factors" or ISSUI ppts responsibility Draft Red Herrin ission of which m lly, and not jointly pertaining to its respect. The Sellin is in this Draft Red	and investors should not invest any funds in the Offer unless they offer. For taking an investment decision, investors must rely on their te Securities and Exchange Board of India ("SEBI"), nor does SE nage 29. ECS AND SELLING SHAREHOLDER'S ABSOLUTE RESPI for and confirms that this Draft Red Herring Prospectus contains a gProspectus is true and correct in all material aspects and is not makes this Draft Red Herring Prospectus as a whole or any of such y, accepts responsibility for and confirms that the statements speciff and its portion of the Equity Shares offered by it in the Offer fag Shareholders, severally and not jointly, assume no responsibilit Herring Prospectus. LISTING possed to be listed on the Stock Exchanges being BSE and NS	own examination of our Company and the O BI guarantee the accuracy or adequacy of the DNSIBILITY all information with regard to our Company a isleading in any material respect, that the opinformation or the expression of any such opinfically made or confirmed by such Selling S or Sale, and assumes responsibility that such y for any other statements, including, inter a	ffer, including the risks involved ne contents of this Draft Red He and the Offer, which is material i nions and intentions expressed h inions or intentions misleading in Shareholder in this Draft Red He statements are true and correct lia, any of the statements made
d the risk factors carefully befutly Shares in the Offer have spectus. Specific attention of r Company, having made all tacts of the Offer, that the infehonestly held and that there a terial respect. Each of the Sel spectus solely to the extent o terial respects and are not misting to our Company or any of the Equity Shares offered through the control of the Equity Shares of th	ore taking an investment not been recommended of the investors is invited to easonable inquiries, acce- rmation contained in this ire no other facts, the om ling Shareholders severa f information specifically sleading in any material at ther Selling Shareholders ough the Red Herring Po	decision in the Or or approved by the "Risk Factors" or ISSUI pts responsibility to Iraft Red Herrin ission of which m lly, and not jointl opertaining to its respect. The Sellin in this Draft Red	and investors should not invest any funds in the Offer unless they offer. For taking an investment decision, investors must rely on their te Securities and Exchange Board of India ("SEBI"), nor does SE nage 29. RES AND SELLING SHAREHOLDER'S ABSOLUTE RESPE for and confirms that this Draft Red Herring Prospectus contains a gerospectus is true and correct in all material aspects and is not makes this Draft Red Herring Prospectus as a whole or any of such sy, accepts responsibility for and confirms that the statements specif and its portion of the Equity Shares offered by it in the Offer fing Shareholders, severally and not jointly, assume no responsibilit Herring Prospectus. LISTING possed to be listed on the Stock Exchanges being BSE and NS BOOK RUNNING LEAD MANAGERS	own examination of our Company and the O BI guarantee the accuracy or adequacy of the DNSIBILITY Ill information with regard to our Company a sileading in any material respect, that the opinformation or the expression of any such op ifically made or confirmed by such Selling S or Sale, and assumes responsibility that such y for any other statements, including, inter a E. For the purposes of the Offer, [•] is the	ffer, including the risks involved to contents of this Draft Red He and the Offer, which is material inions and intentions expressed hinions or intentions misleading in shareholder in this Draft Red He statements are true and correct lia, any of the statements made leading to the statement of t
d the risk factors carefully befutly Shares in the Offer have spectus. Specific attention of remaining the company, having made all treat of the Offer, that the infehonestly held and that there a terial respect. Each of the Selspectus solely to the extent of terial respects and are not misting to our Company or any of the Equity Shares offered three Equity Shares offered three MAME OF BOOK RUNNING	ore taking an investment not been recommended of the investors is invited to easonable inquiries, acce- rmation contained in this ire no other facts, the om ling Shareholders severa f information specifically sleading in any material at ther Selling Shareholders ough the Red Herring Po	decision in the Or or approved by the "Risk Factors" or ISSUI pts responsibility to Iraft Red Herrin ission of which m lly, and not jointl opertaining to its respect. The Sellin in this Draft Red	and investors should not invest any funds in the Offer unless they offer. For taking an investment decision, investors must rely on their te Securities and Exchange Board of India ("SEBI"), nor does SE nage 29. ECS AND SELLING SHAREHOLDER'S ABSOLUTE RESPI for and confirms that this Draft Red Herring Prospectus contains a gProspectus is true and correct in all material aspects and is not makes this Draft Red Herring Prospectus as a whole or any of such y, accepts responsibility for and confirms that the statements speciff and its portion of the Equity Shares offered by it in the Offer fag Shareholders, severally and not jointly, assume no responsibilit Herring Prospectus. LISTING possed to be listed on the Stock Exchanges being BSE and NS	own examination of our Company and the O BI guarantee the accuracy or adequacy of the DNSIBILITY all information with regard to our Company a isleading in any material respect, that the opinformation or the expression of any such opinfically made or confirmed by such Selling S or Sale, and assumes responsibility that such y for any other statements, including, inter a	ffer, including the risks involved to contents of this Draft Red He and the Offer, which is material inions and intentions expressed hinions or intentions misleading instancholder in this Draft Red He statements are true and correct lia, any of the statements made Designated Stock Exchange. ELEPHONE 630 3030 / 3262
d the risk factors carefully befutly Shares in the Offer have spectus. Specific attention of r Company, having made all text of the Offer, that the infehonestly held and that there a terial respect. Each of the Sel spectus solely to the extent o terial respects and are not misting to our Company or any of the Equity Shares offered through the company of the Equity Shares offered through the Company of the Equity Shares offered through the Equity Shares of	ore taking an investment not been recommended of the investors is invited to reasonable inquiries, acceptantial or ontained in this are no other facts, the om ling Shareholders severa f information specifically sleading in any material of the Selling Shareholders with the Selling Shareholders with the Red Herring Programment of the Selling Shareholders with the Red Herring Programment of the Selling Shareholders with the Red Herring Programment of the Selling Shareholders with the Red Herring Programment of the Selling Shareholders with the	decision in the Or or approved by the "Risk Factors" or ISSUI pts responsibility to Draft Red Herrin ission of which m lly, and not jointl pertaining to its respect. The Sellin in this Draft Red	and investors should not invest any funds in the Offer unless they offer. For taking an investment decision, investors must rely on their te Securities and Exchange Board of India ("SEBI"), nor does SE nage 29. BES AND SELLING SHAREHOLDER'S ABSOLUTE RESURES AND SELLING SHAREHOLDER'S AND SELLING SHAREHOLDER'S AND SELLING SHAREHOLDER'S AND SHAREHOLDER	own examination of our Company and the O BI guarantee the accuracy or adequacy of the DNSIBILITY Ill information with regard to our Company a sileading in any material respect, that the opinformation or the expression of any such op ifically made or confirmed by such Selling 5 or Sale, and assumes responsibility that such y for any other statements, including, inter a E. For the purposes of the Offer, [•] is the E-MAIL AND TE Telephone: +91 22 6	ffer, including the risks involved the contents of this Draft Red He and the Offer, which is material inions and intentions expressed being in the property of the result
d the risk factors carefully befutily Shares in the Offer have spectus. Specific attention of an experiment of the Company, having made all attext of the Offer, that the infection of the Company of the	ore taking an investment not been recommended of the investors is invited to reasonable inquiries, acceptantial of the investors is invited to reasonable inquiries, acceptantial of intermetion contained in this are no other facts, the om ling Shareholders severate information specifically sleading in any material 1 ther Selling Shareholders ough the Red Herring Programment of the programment of the Red Herring Programment of the R	decision in the Or or approved by the "Risk Factors" or ISSUI pts responsibility to Draft Red Herrin ission of which m lly, and not jointl pertaining to its respect. The Sellin in this Draft Red	and investors should not invest any funds in the Offer unless they offer. For taking an investment decision, investors must rely on their te Securities and Exchange Board of India ("SEBI"), nor does SE nage 29. BES AND SELLING SHAREHOLDER'S ABSOLUTE RESPE for and confirms that this Draft Red Herring Prospectus contains a grospectus is true and correct in all material aspects and is not makes this Draft Red Herring Prospectus as a whole or any of such sy, accepts responsibility for and confirms that the statements specif and its portion of the Equity Shares offered by it in the Offer fing Shareholders, severally and not jointly, assume no responsibilit Herring Prospectus. LISTING Sposed to be listed on the Stock Exchanges being BSE and NS BOOK RUNNING LEAD MANAGERS CONTACT PERSON Prachee Dhuri	own examination of our Company and the OBI guarantee the accuracy or adequacy of the DISIBILITY Ill information with regard to our Company as isleading in any material respect, that the opinformation or the expression of any such op ifficially made or confirmed by such Selling S or Sale, and assumes responsibility that such y for any other statements, including, inter a E. For the purposes of the Offer, [•] is the E-MAIL AND TE Telephone: +91 22 6 E-mail: bikaji.ipc	ffer, including the risks involved the contents of this Draft Red He and the Offer, which is material inions and intentions expressed himons or intentions misleading inshareholder in this Draft Red He statements are true and correct lia, any of the statements made. Designated Stock Exchange. ELEPHONE 630 3030 / 3262 9@jmfl.com
d the risk factors carefully befutly Shares in the Offer have spectus. Specific attention of r Company, having made all text of the Offer, that the infe honestly held and that there a terial respect. Each of the Sel spectus solely to the extent o terial respects and are not misting to our Company or any or e Equity Shares offered throwards of the Company of the Co	ore taking an investment not been recommended of the investors is invited to reasonable inquiries, acceptant on the investors is invited to reasonable inquiries, acceptant on the reasonable inquiries, acceptant in the reasonable inquiries, acceptant in specifically sleading in any material the reasonable selection of the reasonable in any material the reasonable sleading in any material s	decision in the Or or approved by the "Risk Factors" or ISSUI pts responsibility to Draft Red Herrin ission of which m lly, and not jointly pertaining to its respect. The Sellins in this Draft Red rospectus are provided in the ISSUI proposed	and investors should not invest any funds in the Offer unless they offer. For taking an investment decision, investors must rely on their te Securities and Exchange Board of India ("SEBI"), nor does SE n page 29. BES AND SELLING SHAREHOLDER'S ABSOLUTE RESIGNATED FOR AND SELLING SHAREHOLDER'S ABSOLUTE RESIGNATED FOR THE ADDRESS AND SELLING SHAREHOLDER'S ABSOLUTE RESIGNATION OF THE ADDRESS AND SELLING SHAREHOLDER'S ABSOLUTE RESIGNATION OF THE SHAREHOLDER'S AND SELLING SHAREHOLDER'S AND SELLING SHAREHOLDER'S SEVERALLY AND AND SHAREHOLDER'S AND SHAREHOLDE	own examination of our Company and the OBI guarantee the accuracy or adequacy of the DISIBILITY Ill information with regard to our Company as isleading in any material respect, that the opinformation or the expression of any such op ifficially made or confirmed by such Selling S or Sale, and assumes responsibility that such y for any other statements, including, inter a E. For the purposes of the Offer, [•] is the E-MAIL AND TE Telephone: +91 22 6 E-mail: bikaji.ipo	ffer, including the risks involved the contents of this Draft Red He and the Offer, which is material inions and intentions expressed himons or intentions misleading inshareholder in this Draft Red He istatements are true and correct lia, any of the statements made. Designated Stock Exchange. ELEPHONE 630 3030 / 3262 6@jimfl.com 12 4325 2183 6@axiscap.in 12 4646 4600 6@jiflcap.com
d the risk factors carefully befuity Shares in the Offer have spectus. Specific attention of a company, having made all a text of the Offer, that the infe honestly held and that there a terial respect. Each of the Sel spectus solely to the extent of terial respects and are not misting to our Company or any of the Equity Shares offered three terial respects and are not misting to our Company or any of the Equity Shares offered three terial respects and are not misting to our Company or any of the Equity Shares offered three terial respects and are not misting to our Company or any of the Equity Shares offered three terial respects and are not misting to our Company or any of the Equity Shares offered three terial respects and are not misting to our Company or any of the Equity Shares of the Equity	ore taking an investment not been recommended of the investors is invited to reasonable inquiries, acceptration contained in this are no other facts, the om ling Shareholders several finformation specifically sleading in any material the Selling Shareholders with the Selling	decision in the O' or approved by the "Risk Factors" or ISSUI puts responsibility B Draft Red Herrir ission of which m lly, and not joint I pertaining to its respect. The Sellin is in this Draft Red rospectus are pro-	and investors should not invest any funds in the Offer unless they offer. For taking an investment decision, investors must rely on their te Securities and Exchange Board of India ("SEBI"), nor does SE n page 29. BES AND SELLING SHAREHOLDER'S ABSOLUTE RESPETOR of and confirms that this Draft Red Herring Prospectus contains a grospectus is true and correct in all material aspects and is not makes this Draft Red Herring Prospectus as a whole or any of such by, accepts responsibility for and confirms that the statements speciff and its portion of the Equity Shares offered by it in the Offer fing Shareholders, severally and not jointly, assume no responsibilit Herring Prospectus. LISTING Poposed to be listed on the Stock Exchanges being BSE and NS BOOK RUNNING LEAD MANAGERS CONTACT PERSON Prachee Dhuri Harish Patel Pinak Rudra Bhattacharyya / Nishita Mody Harish Khajanchi / Anand Rawal	own examination of our Company and the OBI guarantee the accuracy or adequacy of the DISTRICTY Ill information with regard to our Company as isleading in any material respect, that the opinformation or the expression of any such op information or the expression of any such op officially made or confirmed by such Selling S or Sale, and assumes responsibility that such y for any other statements, including, inter a material statement of the purposes of the Offer, [•] is the E-MAIL AND TE Telephone: +91 22 6 E-mail: bikaji.ipo Telephone: +91 2 E-mail: bikaji.ipo Telephone: +91 2 E-mail: bikaji.ipo Telephone: +91 2 Telephone: +91 2 E-mail: bikaji.ipo	ffer, including the risks involved the contents of this Draft Red He and the Offer, which is material inions and intentions expressed himons or intentions misleading in shareholder in this Draft Red He statements are true and correct lia, any of the statements made be beginned by the statements made by Designated Stock Exchange. ELEPHONE 630 3030 / 3262 9@jmfl.com 22 4325 2183 @axiscap.in 22 4646 4600 @iiffcap.com 22 2287 0443 tensivefiscal.com
d the risk factors carefully befutty Shares in the Offer have spectus. Specific attention of a company, having made all text of the Offer, that the infehonestly held and that there a terial respect. Each of the Sel spectus solely to the extent of terial respects and are not misting to our Company or any or e Equity Shares offered three texts of the Sel spectus of the Sel	ore taking an investment not been recommended of the investors is invited to reasonable inquiries, acceptantion contained in this re no other facts, the omling Shareholders severate information specifically sleading in any material of the Selling Shareholders with the Selling	decision in the O' or approved by the "Risk Factors" or ISSUI puts responsibility B Draft Red Herrir ission of which m lly, and not joint I pertaining to its respect. The Sellin is in this Draft Red rospectus are pro-	and investors should not invest any funds in the Offer unless they offer. For taking an investment decision, investors must rely on their te Securities and Exchange Board of India ("SEBI"), nor does SE n page 29. BES AND SELLING SHAREHOLDER'S ABSOLUTE RESPE for and confirms that this Draft Red Herring Prospectus contains a grospectus is true and correct in all material aspects and is not makes this Draft Red Herring Prospectus as a whole or any of such sy, accepts responsibility for and confirms that the statements spec left and its portion of the Equity Shares offered by it in the Offer for a Shareholders, severally and not jointly, assume no responsibilit Herring Prospectus. LISTING Poposed to be listed on the Stock Exchanges being BSE and NS BOOK RUNNING LEAD MANAGERS CONTACT PERSON Prachee Dhuri Harish Patel Pinak Rudra Bhattacharyya / Nishita Mody Harish Khajanchi / Anand Rawal Ganesh Rane REGISTRAR TO THE OFFER	own examination of our Company and the O BI guarantee the accuracy or adequacy of the DNSIBILITY Ill information with regard to our Company as isleading in any material respect, that the opin formation or the expression of any such opin for Such as under the proposed of the Such Selling Sor Sale, and assumes responsibility that such y for any other statements, including, inter a self-guarantee that such y for any other statements, including, inter a self-guarantee that such y for any other statements, including, inter a self-guarantee that such as the such as th	ffer, including the risks involved the contents of this Draft Red Helm of the Offer, which is material inions and intentions expressed himons or intentions misleading instancholder in this Draft Red Helm of the statements are true and correct lia, any of the statements made. Designated Stock Exchange.
d the risk factors carefully befutity Shares in the Offer have spectus. Specific attention of r Company, having made all retx to fthe Offer, that the infe honestly held and that there a terial respect. Each of the Sel spectus solely to the extent or terial respects and are not misting to our Company or any or e Equity Shares offered three NAME OF BOOK RUNNIN JM Fins Axis Ca	ore taking an investment not been recommended of the investors is invited to reasonable inquiries, acceptantial contained in this re no other facts, the oming Shareholders several finformation specifically sleading in any material of the Selling Shareholders with the Selling	decision in the O' or approved by the "Risk Factors" or ISSUI puts responsibility B Draft Red Herrir ission of which m lly, and not joint I pertaining to its respect. The Sellin is in this Draft Red rospectus are pro-	and investors should not invest any funds in the Offer unless they offer. For taking an investment decision, investors must rely on their te Securities and Exchange Board of India ("SEBI"), nor does SE n page 29. BES AND SELLING SHAREHOLDER'S ABSOLUTE RESPETOR OF The AB	own examination of our Company and the O BI guarantee the accuracy or adequacy of the DISI BILITY Ill information with regard to our Company as isleading in any material respect, that the opin formation or the expression of any such opin or Sale, and assumes responsibility that such y for any other statements, including, inter a gray of the purposes of the Offer, [•] is the E-MAIL AND THE Telephone: +91 2 6 E-mail: bikaji.ipo Telephone: +91 2 E-mail: bikaji.ipo Telephone: +91 2 E-mail: bikaji.ipo@int Telephone: +91 2 E-mail: bikaji.ipo@int Telephone: +91 2 E-mail: bikaji.ipo	ffer, including the risks involved the contents of this Draft Red Helm and the Offer, which is material inions and intentions expressed hinions or intentions misleading instancholder in this Draft Red Helm statements are true and correct lia, any of the statements made Designated Stock Exchange. ELEPHONE 630 3030 / 3262 630 3030 / 3262 630 jimfl.com 22 4325 2183 632 633 63000 633 633 633 633 633 633 633 633 633 63
d the risk factors carefully befutity Shares in the Offer have spectus. Specific attention of r Company, having made all retx to fthe Offer, that the infe honestly held and that there a terial respect. Each of the Sel spectus solely to the extent or terial respects and are not misting to our Company or any or e Equity Shares offered three NAME OF BOOK RUNNIN JM Fins Axis Ca	ore taking an investment not been recommended of the investors is invited to reasonable inquiries, acceptantion contained in this re no other facts, the omling Shareholders severate information specifically sleading in any material of the Selling Shareholders with the Selling	decision in the O' or approved by the "Risk Factors" or ISSUI puts responsibility B Draft Red Herrir ission of which m lly, and not joint I pertaining to its respect. The Sellin is in this Draft Red rospectus are pro-	and investors should not invest any funds in the Offer unless they offer. For taking an investment decision, investors must rely on their te Securities and Exchange Board of India ("SEBI"), nor does SE n page 29. BES AND SELLING SHAREHOLDER'S ABSOLUTE RESERY for and confirms that this Draft Red Herring Prospectus contains a gProspectus is true and correct in all material aspects and is not makes this Draft Red Herring Prospectus as a whole or any of such y, accepts responsibility for and confirms that the statements specific and its portion of the Equity Shares offered by it in the Offer fing Shareholders, severally and not jointly, assume no responsibilit Herring Prospectus. LISTING Poposed to be listed on the Stock Exchanges being BSE and NS BOOK RUNNING LEAD MANAGERS CONTACT PERSON Prachee Dhuri Harish Patel Pinak Rudra Bhattacharyya / Nishita Mody Harish Khajanchi / Anand Rawal Ganesh Rane REGISTRAR TO THE OFFER CONTACT PERSON Shanti Gopalkrishnan	own examination of our Company and the O BI guarantee the accuracy or adequacy of the DISI BILITY Ill information with regard to our Company as isleading in any material respect, that the opin formation or the expression of any such opin or Sale, and assumes responsibility that such y for any other statements, including, inter a gray of the purposes of the Offer, [•] is the E-MAIL AND THE Telephone: +91 2 6 E-mail: bikaji.ipo Telephone: +91 2 E-mail: bikaji.ipo Telephone: +91 2 E-mail: bikaji.ipo@int Telephone: +91 2 E-mail: bikaji.ipo@int Telephone: +91 2 E-mail: bikaji.ipo	ffer, including the risks involved the contents of this Draft Red He and the Offer, which is material inions and intentions expressed by inions or intentions misleading in the statements are true and correct lia, any of the statements made Designated Stock Exchange.
d the risk factors carefully befulty Shares in the Offer have spectus. Specific attention of r Company, having made all text of the Offer, that the infe honestly held and that there a terial respect. Each of the Sel spectus solely to the extent or terial respects and are not misting to our Company or any or e Equity Shares offered three the company of the Company	ore taking an investment not been recommended of the investors is invited to reasonable inquiries, acceptantial contained in this re no other facts, the oming Shareholders several finformation specifically sleading in any material of the Selling Shareholders with the Selling	decision in the O' or approved by the "Risk Factors" or ISSUI puts responsibility B Draft Red Herrir ission of which m lly, and not joint I pertaining to its respect. The Sellin is in this Draft Red rospectus are pro-	and investors should not invest any funds in the Offer unless they offer. For taking an investment decision, investors must rely on their te Securities and Exchange Board of India ("SEBI"), nor does SE n page 29. BES AND SELLING SHAREHOLDER'S ABSOLUTE RESPETOR OF The AB	own examination of our Company and the O BI guarantee the accuracy or adequacy of the DISI BILITY Ill information with regard to our Company as isleading in any material respect, that the opin formation or the expression of any such opin or Sale, and assumes responsibility that such y for any other statements, including, inter a gray of the purposes of the Offer, [•] is the E-MAIL AND THE Telephone: +91 2 6 E-mail: bikaji.ipo Telephone: +91 2 E-mail: bikaji.ipo Telephone: +91 2 E-mail: bikaji.ipo@int Telephone: +91 2 E-mail: bikaji.ipo@int Telephone: +91 2 E-mail: bikaji.ipo	ffer, including the risks involved the contents of this Draft Red Hound the Offer, which is material nions and intentions expressed linions or intentions misleading is thareholder in this Draft Red House the statements are true and correct lia, any of the statements made Designated Stock Exchange. LEPHONE 630 3030 / 3262 9 mfl.com 12 4325 2183 9 axiscap.in 12 4646 4600 9 iiflcap.com 2 2287 0443 1 tensivefiscal.com 2 4336 0000 9 kotak.com

Regulations.
***IIFL Securities Limited and Intensive Fiscal Services Private Limited are associates of our Company in terms of the SEBI Merchant Bankers Regulations. Accordingly, in compliance with the proviso to Regulation 21A of the SEBI Merchant Bankers Regulations and Regulation 23(3) of the SEBI ICDR Regulations, IIFL Securities Limited and Intensive Fiscal Services Private Limited would be involved only in the marketing of the Offer.

Dated February 22, 2022 (The Draft Red Herring Prospectus will be updated upon filing with the RoC)

Please read section 32 of the Companies Act, 2013 100% Book Built Offer



BIKAJI FOODS INTERNATIONAL LIMITED

Our Company was originally incorporated as "Shivdeep Industries Limited" as a public limited company under the Companies Act, 1956 at Bikaner, pursuant to a certificate of incorporation dated October 6, 1995 issued by the Registrar of Companies, Rajasthan at Jaipur ("RoC") and received a certificate of commencement of business from the RoC on October 27, 1995, following our conversion from the erstwhile partnership firm, "Shivdeep Food Products" to "Shivdeep Industries Limited". Subsequently, the name of our Company was changed from "Shivdeep Industries Limited" to "Bikaji Foods International Limited" pursuant to the Shareholders' resolution dated September 8, 2011 and a fresh certificate of incorporation issued by RoC recording the change in name was issued on October 5, 2011. For further details including in relation to changes in name and registered office of our Company, see "History and Certain Corporate Matters" on page 167.

Registered Office: F 196-199, F 178 & E 188, Bichhwal Industrial Area, Bikaner – 334 006 Rajasthan, India;
Corporate Office: Plot No. E-558-561, C -569-572, E -573-577, F-585-592, Karni Extension, RIICO Industrial Area, Bikaner – 334 004 Rajasthan, India Telephone: +91 151 -2259914

Contact Person: Divya Navani, Company Secretary and Compliance Officer; Telephone: +91 151 -2250350 E-mail: cs@bikaji.com; Website: www.bikaji.com

Corporate Identity Number: U15499RJ1995PLC010856

PROMOTERS OF OUR COMPANY: SHIV RATAN AGARWAL, DEEPAK AGARWAL, SHIV RATAN AGARWAL (HUF) AND DEEPAK AGARWAL (HUF)

PROMOTERS OF OUR COMPANY: SHIV RATAN AGARWAL, DEEPAK AGARWAL, SHIV RATAN AGARWAL (HUF) AND DEEPAK AGARWAL (HUF)
INITIAL PUBLIC OFFERING OF UP TO 29,373,984 EQUITY SHARES OF FACE VALUE OF \$\frac{1}{2}\$ EACH ("EQUITY SHARES") OF BIKAJI FOODS INTERNATIONAL LIMITED (THE "COMPANY" OR THE "ISSUER") FOR CASH AT A PRICE OF \$\frac{1}{2}\$ | PER EQUITY SHARE (SULDING A SHARE PREMIUM OF \$\frac{1}{2}\$ | PER EQUITY SHARES) AGGREGATING UP TO \$\frac{1}{2}\$ | MILLION (THE "COMPANY" OR THE "ISSUER") FOR CASH FOR SALE OF UP TO 29,373,984 EQUITY SHARES ("OFFERED SHARES") AGGREGATING UP TO \$\frac{1}{2}\$ | MILLION (THE "COMPANY" OR THE "ISSUER") FOR CASH AGARWAL, UP TO 25,00,000 EQUITY SHARES AGGREGATING TO \$\frac{1}{2}\$ | MILLION BY SHIV RATAN AGARWAL AND TOGETHER WITH DEEPAK AGARWAL, COLLECTIVELY REFERRED TO AS THE "PROMOTER SELLING SHAREHOLDERS"), UP TO 12,110,695 EQUITY SHARES AGGREGATING TO \$\frac{1}{2}\$ | MILLION BY INDIA 2020 MAHARAJA, LIMITED ("INDIA 2020 MAHARAJA"), UP TO 50,000 EQUITY SHARES AGGREGATING TO \$\frac{1}{2}\$ | MILLION BY INTENSIVE SOFTSHARE "), UP TO 3,110,056 EQUITY SHARES AGGREGATING TO \$\frac{1}{2}\$ | MILLION BY INTENSIVE SOFTSHARE "), UP TO 3,110,056 EQUITY SHARES AGGREGATING TO \$\frac{1}{2}\$ | MILLION BY IIFL SPECIAL OPPORTUNITIES FUND. SERIES 3, UP TO 2,753,339 EQUITY SHARES AGGREGATING TO \$\frac{1}{2}\$ | MILLION BY IIFL SPECIAL OPPORTUNITIES FUND. SERIES 3, UP TO 2,753,339 EQUITY SHARES AGGREGATING TO \$\frac{1}{2}\$ | MILLION BY IIFL SPECIAL OPPORTUNITIES FUND. SERIES 4 AND UP TO 2,16,225 EQUITY SHARES AGGREGATING TO \$\frac{1}{2}\$ | MILLION BY IIFL SPECIAL OPPORTUNITIES FUND. SERIES 5 (COLLECTIVELY "IIFL FUNDS"), UP TO 1,215,665 EQUITY SHARES AGGREGATING TO \$\frac{1}{2}\$ | MILLION BY AVENDUS FUTURE LEADERS FUND TO \$\frac{1}{2}\$ | MILLION BY AVENDUS FUTURE LEADERS FUND SERIES 5 (COLLECTIVELY "IIFL FUNDS"), UP TO 1,215,665 EQUITY SHARES AGGREGATING TO \$\frac{1}{2}\$ | MILLION BY AVENDUS FUTURE LEADERS FUND SERIES 5 (COLLECTIVELY REFERRED TO AS THE "INVESTORS SHAREHOLDERS", UNDESTRUCTOR SHAREHOLDERS" (NOT SHA

THE FACE VALUE OF THE EQUITY SHARE IS ₹ 1. THE OFFER PRICE IS [•] TIMES THE FACE VALUE OF THE EQUITY SHARES.

THE PRICE BAND, EMPLOYEE DISCOUNT, IF ANY, AND THE MINIMUM BID LOT WILL BE DECIDED BY OUR COMPANY AND THE SELLING SHAREHOLDERS IN CONSULTATION WITH THE BRLMS AND WILL BE ADVERTISED IN ALL EDITIONS OF [•] (A WIDELY CIRCULATED ENGLISH NATIONAL DAILY NEWSPAPER), AND ALL EDITIONS OF [•] (A WIDELY CIRCULATED HINDI NATIONAL DAILY NEWSPAPER), HINDI ALSO BEING THE REGIONAL LANGUAGE OF RAJASTHAN WHERE OUR REGISTERED OFFICE IS LOCATED), AT LEAST TWO WORKING DAYS PRIOR TO THE BID/OFFER OPENING DATE AND SHALL BE MADE AVAILABLE TO BSE LIMITED ("BSE") AND NATIONAL STOCK EXCHANGE OF INDIA LIMITED ("NSE", TOGETHER WITH BSE, THE "STOCK EXCHANGES") FOR UPLOADING ON THEIR RESPECTIVE WEBSITES.

In case of any revision in the Price Band, the Bid/Offer Period will be extended by at least three additional Working Days after such revision in the Price Band, subject to the Bid/Offer Period not exceeding 10 Working Days. In cases of force majeure, banking strike or similar circumstances, our Company and the Selling Shareholders may, for reasons to be recorded in writing, extend the Bid/Offer Period for a minimum of three Working Days, subject to the Bid/Offer Period not exceeding 10 Working Days. Any revision in the Price Band and the revised Bid/Offer Period, if applicable, shall be widely disseminated by notification to the Stock Exchanges, by issuing a press release, and also by indicating the change on the respective websites of the BRLMs and at the terminals of the members of the Syndicate and by intimation to Designated Intermediaries and the Sponsor Bank, as applicable.

This Offer is being made through the Book Building Process, in terms of Rule 19(2)(b) of the SCRR read with Regulation 31 of the SEBI ICDR Regulations and in compliance with Regulation 6(1) of the SEBI ICDR Regulations wherein not more than 50% of the Net Offer shall be available for allocation on a proportionate basis to Qualified Institutional Buyers ("QIBs") (the "QIB Portion"), provided that our Company and the Selling Shareholders in consultation with the BRLMs may allocate up to 60% of the QIB Portion to Anchor Investors on a discretionary basis ("Anchor Investor Portion"). One-third of the Anchor Investor Portion shall be reserved for domestic Mutual Funds, subject to valid Bids being received from the domestic Mutual Funds at or above the price at which allocation is made to Anchor Investors ("Anchor Investor Allocation Price"), in accordance with the SEBI ICDR Regulations. In the event of under-subscription, or non-allocation in the Anchor Investor Portion, the balance Equity Shares shall be added to the QIB Portion (excluding the Anchor Investor Portion) ("Net QIB Portion"). Further, 5% of the Net QIB Portion shall be available for allocation on a proportionate basis to all QIB Bidders, including Mutual Funds, and the remainder of the Net QIB Portion shall be available for allocation on a proportionate basis to all QIB Bidders, including Mutual Funds, subject to valid Bids being received from them at or above the Offer Price. However, if the aggregate demand from Mutual Funds is less than 5% of the Net QIB Portion, the balance Equity Shares available for allocation in the Mutual Fund Portion will be added to the remaining Net QIB Portion for proportionate allocation to QIBs. Further, not less than 15% of the Net Offer shall be available for allocation on a proportionate basis to Non-Institutional Investors and not less than 35% of the Net Offer shall be available for allocation to Retail Individual Investors in accordance with the SEBI ICDR Regulations, subject to valid Bids being received from them at or above the Offer Price. Further, ur to [•] Equity Shares aggregating to र[•] million will be available for allocation to Eligible Employees, subject to valid Bids being received at or above the Offer Price. All Bidders, other than Anchor Investors, are required to participate in the Offer by mandatorily utilising the Application Supported by Blocked Amount ("ASBA") process by providing details of their respective ASBA Account (as defined hereinafter), and UPI ID in case of RIIs using the UPI Mechanism, if applicable, in which the corresponding Bid Amounts will be blocked by the Self Certified Syndicate Banks ("SCSBs") or under the UPI Mechanism, as the case may be, to the extent of respective Bid Amounts. Anchor Investors are not permitted to participate in the Offer through the ASBA process. Further, up to [•] Equity Shares, aggregating up to • [•] million shall be made available for allocation on a proportionate basis to Eligible Employees applying under the Employee Reservation Portion, subject to valid Bids received from them at or above the Offer Price. For details, see "Offer Procedure" on page 357.

RISK IN RELATION TO THE FIRST OFFER

This being the first public issue of Equity Shares of our Company, there has been no formal market for the Equity Shares of our Company. The face value of the Equity Shares is ₹1 each. The Offer Price, Floor Price or the Price Band, as determined and justified by our Company and the Selling Shareholders in consultation with the BRLMs in accordance with the SEBI ICDR Regulations and as stated in 'Basis for the Offer Price' on page 109, should not be taken to be indicative of the market price of the Equity Shares after the Equity Shares are listed. No assurance can be given regarding active and/or sustained trading in the Equity Shares nor regarding the price at which the Equity Shares will be traded after listing

Investments in equity and equity-related securities involve a degree of risk and investors should not invest any funds in the Offer unless they can afford to take the risk of losing their investment. Investors are advised to read the risk factors carefully before taking an investment decision in the Offer. For taking an investment decision, investors must rely on their own examination of our Company and the Offer, including the risks involved. The Equity Shares in the Offer have not been recommended or approved by the Securities and Exchange Board of India ("SEBI"), nor does SEBI guarantee the accuracy or adequacy of the contents of this Draft Red Herring Prospectus. Specific attention of the tors is invited to "Risk Factors" on page 29.

ISSUER'S AND SELLING SHAREHOLDERS' ABSOLUTE RESPONSIBILITY

Our Company, having made all reasonable inquiries, accepts responsibility for and confirms that this Draft Red Herring Prospectus contains all information with regard to our Company and the Offer, which is material in the context of the Offer, that the information contained in this Draft Red Herring Prospectus is true and correct in all material aspects and is not misleading in any material respect, that the opinions and intentions expressed herein are honestly held and that there are no other facts, the omission of which makes this Draft Red Herring Prospectus as a whole or any of such information or the expression of any such opinions or intentions misleading in any material respect. Each of the Selling Shareholders severally, and not jointly, accepts responsibility for and confirms that the statements specifically made or confirmed by such Selling Shareholder in this Draft Red Herring Prospectus solely to the extent of information specifically pertaining to itself and its portion of the Equity Shares offered by it in the Offer for Sale, and assumes responsibility that such statements are true and correct in all material respects and are not misleading in any material respect. The Selling Shareholders, severally and not jointly, assume no responsibility for any other statements, including, inter alia, any of the statements made by or relating to our Company or any other Selling Shareholders in this Draft Red Herring Prospectus

The Equity Shares offered through the Red Herring Prospectus are proposed to be listed on the Stock Exchanges. Our Company has received 'in-principle' approvals from BSE and NSE for the listing of the Equity Shares pursuant to letters dated [•] and [•], respectively. For the purposes of the Offer, the Designated Stock Exchange shall be [•]. A copy of the Red Herring Prospectus and the Prospectus shall be delivered to the RoC in accordance with Section 26(4) and 32 of the Companies Act, 2013. For details of the material contracts and documents available for inspection from the date of the Red Herring Prospectus up to the Bid/Offer Closing Date, see "Material Contracts and Documents"

JM FINANCIAL

Appasaheb Prabhadevi

Mumbai 400 025

Maharashtra, India Tel: +91 22 6630 3030/ 3262 E-mail: bikaji.ipo@jmfl.com

Investor grievance e-mail: grievance.ibd@jmfl.com Website: www.jmfl.com Contact person: Prachee Dhuri

SEBI registration no: INM000010361

AXIS CAPITAL JM Financial Limited Axis Capital Limited th Floor Cnergy

1st Floor, Axis House C-2, Wadia International Centre P.B. Marg, Worli Mumbai 400 025 Maharashtra, India Tel: + 91 22 4325 2183 E-mail: bikaji.ipo@axiscap.in Website: www.axiscapital.co.in Investor grievance e-mail: complaints@axiscap.in
Contact person: Harish Patel
SEBI Registration No: INM000012029

IIFL Securities Limited⁵ 10th Floor, IIFL Centre Kamala City, Senapati Bapat Marg Lower Parel (West) Mumbai 400 013 Maharashtra, India Tel: + 91 22 4646 4600 E-mail: bikaji.ipo@iiflcap.com

Website: www.iiflcap.com Investor grievance E-mail: ig.ib@iiflcap.com Contact person: Pinak Rudra Bhattacharyya/ Nishita Mody SEBI Registration No. INM000010940

Intensive

Limited* 914, 9th Floor, Raheia Chambers Free Press Journal Marg Nariman Point, Mumbai 400 021 Maharashtra, India Tel: +91 22 2287 0443 E-mail: bikaji.ipo@intensivefiscal.com

Intensive Fiscal Services Private

Investor Grievance E-mail: ipo@intensivefiscal.com
Website: www.intensivefiscal.com
Contact person: Harish Khajanchi

Anand Rawal SEBI Registration No. INM000011112

kotak® Investment Banking Kotak Mahindra Capital Company

Limited List Floor, 27 BKC, Plot No. C-27 G Block, Bandra Kurla Complex Bandra (East), Mumbai 400 051 Maharashtra, India Tel: +91 22 4336 0000 E-mail: bikaji.ipo@kotak.com Investor grievance kmccredressal@kotak.com

Contact person: Ganesh Rane SEBI Registration No: INM000008704

Link Intime India Private Limited C-101, 247 Park, L.B.S. Marg, Vikhroli (West) Mumbai 400 083 Maharashtra, India Tel: +91 22 4918 6200 E-mail: bikaji.ipo@linkintime.co.in Investor Grievance E-mail: bikaji.ipo@linkintime.co.in Website: www.linkintime.co.in Contact person: Shanti Gopalkrishnan SEBI Registration No.: INR000004058

LINKIntime

BID/OFFER OPENS ON [•]* BID/OFFER CLOSES ON

TABLE OF CONTENTS

SECTION I – GENERAL	
DEFINITIONS AND ABBREVIATIONS	1
CERTAIN CONVENTIONS, USE OF FINANCIAL INFORMATION AND MARKET	DATA AND
CURRENCY OF PRESENTATION	
FORWARD-LOOKING STATEMENTS	
SUMMARY OF THE OFFER DOCUMENT	_
SECTION II - RISK FACTORS	
SECTION III – INTRODUCTION	
THE OFFER	
SUMMARY FINANCIAL INFORMATION	
GENERAL INFORMATION	
CAPITAL STRUCTURE	
SECTION IV – PARTICULARS OF THE OFFER	
OBJECTS OF THE OFFER	
BASIS FOR THE OFFER PRICE	
STATEMENT OF POSSIBLE SPECIAL TAX BENEFITS	112
SECTION V - ABOUT OUR COMPANY	116
INDUSTRY OVERVIEW	116
OUR BUSINESS	133
KEY REGULATIONS AND POLICIES IN INDIA	161
HISTORY AND CERTAIN CORPORATE MATTERS	167
OUR MANAGEMENT	175
OUR PROMOTERS AND PROMOTER GROUP	194
GROUP COMPANIES	199
DIVIDEND POLICY	203
SECTION VI – FINANCIAL INFORMATION	204
RESTATED FINANCIAL STATEMENTS	204
OTHER FINANCIAL INFORMATION	268
CAPITALISATION STATEMENT	
MANAGEMENT'S DISCUSSION AND ANALYSIS OF FINANCIAL CONDITION AND OPERATIONS	
FINANCIAL INDEBTEDNESS	316
RELATED PARTY TRANSACTIONS	319
SECTION VII - LEGAL AND OTHER INFORMATION	320
OUTSTANDING LITIGATION AND OTHER MATERIAL DEVELOPMENTS	320
GOVERNMENT AND OTHER APPROVALS	327
OTHER REGULATORY AND STATUTORY DISCLOSURES	330
SECTION VIII - OFFER RELATED INFORMATION	347
TERMS OF THE OFFER	347
OFFER STRUCTURE	353
OFFER PROCEDURE	357
RESTRICTIONS ON FOREIGN OWNERSHIP OF INDIAN SECURITIES	376
SECTION IX - MAIN PROVISIONS OF THE ARTICLES OF ASSOCIATION	378
SECTION X - OTHER INFORMATION	406
MATERIAL CONTRACTS AND DOCUMENTS FOR INSPECTION	406
DECLARATION	410

SECTION I – GENERAL

DEFINITIONS AND ABBREVIATIONS

This Draft Red Herring Prospectus uses certain definitions and abbreviations which, unless the context otherwise indicates or implies, or unless otherwise specified, shall have the meaning as provided below, and references to any legislation, act, regulation, rules, guidelines or policies shall be to such legislation, act, regulation, rules, guidelines or policy as amended from time to time and any reference to a statutory provision shall include any subordinate legislation made from time to time under that provision.

Unless the context otherwise indicates, all references to "the Company", and "our Company", are references to Bikaji Foods International Limited, a public limited company incorporated in India under the Companies Act 1956. Furthermore, unless the context otherwise indicates, all references to the terms "we", "us" and "our" are to our Company and our Subsidiary (as defined below) on a consolidated basis. The words and expressions used in this Draft Red Herring Prospectus but not defined herein, shall have, to the extent applicable, the meanings ascribed to such terms under the Companies Act, the SEBI ICDR Regulations, the SCRA, the Depositories Act or the rules and regulations made thereunder.

Notwithstanding the foregoing, terms in "Main Provisions of the Articles of Association", "Statement of Possible Special Tax Benefits", "Industry Overview", "Basis for the Offer Price", "Key Regulations and Policies in India", "Restated Financial Statements" and "Outstanding Litigation and Other Material Developments", on pages 378, 112,116, 109, 161, 204 and 320 will have the meaning ascribed to such terms in those respective sections.

General terms

Term	Description
"our Company", "the	Bikaji Foods International Limited, a company incorporated under the Companies Act, 1956
Company", "the Issuer" or	and having its registered office at F 196-199, F 178 & E 188, Bichhwal Industrial Area,
"BFIL"	Bikaner - 334 006, Rajasthan.
"we", "us" or "our"	Unless the context otherwise indicates or implies, refers to our Company and our Subsidiary,
	on a consolidated basis, unless otherwise specified or unless the context requires otherwise.

Company and Selling Shareholder related terms

Term	Description
AGM	Annual General Meeting of our Shareholders, as convened from time to time.
Articles of Association/AoA/ Articles	Articles of association of our Company, as amended from time to time.
Audit Committee	Audit committee of our Company constituted in accordance with the applicable provisions of the Companies Act, 2013 and the SEBI Listing Regulations, described in "Our Management" on page 175
Auditors/ Statutory Auditors/Joint Statutory Auditors	Joint statutory auditors of our Company, currently being M Surana & Company and M S K A & Associates.
Board/ Board of Directors	Board of directors of our Company or a duly constituted committee thereof.
Chairman and Whole-time Director	The chairman and whole-time director of our Company, Shiv Ratan Agarwal
Chief Financial Officer/ CFO	Chief financial officer of our Company, Rishabh Jain.
Company Secretary and	Company secretary and compliance officer of our Company appointed in accordance with the
Compliance Officer	requirements of the SEBI Listing Regulations and the SEBI ICDR Regulations, Divya Navani.
Corporate Office	Plot no E-558-561, C -569-572, E -573-577, F-585-592, Karni Extension, RIICO Industrial Area, Bikaner – 334 004 Rajasthan, India
Corporate Social	Corporate social responsibility committee of our Company constituted in accordance with
Responsibility Committee/ CSR Committee	the applicable provisions of the Companies Act, 2013, described in "Our Management" on page 175
Director(s)	Director(s) of our Company.
DOA I	Deed of Adherence dated May 23, 2019 amongst Avendus Future Leaders Fund I, Avendus Capital Private Limited, Shiv Ratan Agarwal, Deepak Agarwal, Shiv Ratan Agarwal (HUF), Sushila Devi Agarwal, Deepak Kumar Agarwal (HUF), Pratishtha Agarwal, Sahnvi Agarwal, our Company, India 2020 Maharaja, Limited, India 2020 Fund II Limited, Intensive Softshare Private Limited, IIFL Special Opportunities Fund, IIFL Special

Term	Description
	Opportunities Fund – Series 2, IIFL Special Opportunities Fund – Series 3, IIFL Special
	Opportunities Fund - Series 4, IIFL Special Opportunities Fund - Series 5, IIFL Special
	Opportunities Fund – Series 6 and IIFL Special Opportunities Fund – Series 7
DOA II	Deed of Adherence dated October 1, 2019 amongst Axis New Opportunities AIF-I, Avendus
	Future Leaders Fund I, Avendus Capital Private Limited, Shiv Ratan Agarwal, Deepak
	Agarwal, Shiv Ratan Agarwal (HUF), Sushila Devi Agarwal, Deepak Kumar Agarwal
	(HUF), Pratishtha Agarwal, Sahnvi Agarwal, our Company, India 2020 Maharaja, Limited,
	India 2020 Fund II Limited, Intensive Softshare Private Limited, IIFL Special Opportunities
	Fund, IIFL Special Opportunities Fund – Series 2, IIFL Special Opportunities Fund – Series 3, IIFL Special Opportunities Fund – Series 4, IIFL Special Opportunities Fund – Series 5,
	IIFL Special Opportunities Fund – Series 6 and IIFL Special Opportunities Fund – Series 7
DOA III	Deed of Adherence dated June 1, 2021 amongst new shareholders, Axis New Opportunities
Don't III	AIF-I, Avendus Future Leaders Fund I, Shiv Ratan Agarwal, Deepak Agarwal, Shiv Ratan
	Agarwal (HUF), Sushila Devi Agarwal, Deepak Kumar Agarwal (HUF), Pratishtha
	Agarwal, Sahnvi Agarwal, our Company, India 2020 Maharaja, Limited, India 2020 Fund II
	Limited, Intensive Softshare Private Limited, IIFL Special Opportunities Fund, IIFL Special
	Opportunities Fund – Series 2, IIFL Special Opportunities Fund – Series 3, IIFL Special
	Opportunities Fund – Series 4, IIFL Special Opportunities Fund – Series 5, IIFL Special
	Opportunities Fund – Series 6 and IIFL Special Opportunities Fund – Series 7
DOA IV	Deed of Adherence dated June 29, 2021 amongst Lighthouse India Fund III, Limited,
1	Lighthouse India III Employee Trust, Axis New Opportunities AIF-I, Avendus Future
	Leaders Fund I, Shiv Ratan Agarwal, Deepak Agarwal, Shiv Ratan Agarwal (HUF), Sushila
	Devi Agarwal, Deepak Kumar Agarwal (HUF), Pratishtha Agarwal, Sahnvi Agarwal, our Company, India 2020 Maharaja, Limited, India 2020 Fund II Limited, Intensive Softshare
	Private Limited, IIFL Special Opportunities Fund, IIFL Special Opportunities Fund – Series
	2, IIFL Special Opportunities Fund – Series 3, IIFL Special Opportunities Fund – Series 4,
	IIFL Special Opportunities Fund – Series 5, IIFL Special Opportunities Fund – Series 6 and
	IIFL Special Opportunities Fund – Series 7
Equity Shares	Equity shares of our Company of face value of ₹ 1 each.
ESOP Plan	The Bikaji Employees Stock Option Scheme 2021 - Scheme I and Bikaji Employees Stock
	Option Scheme 2021 - Scheme II of our Company
Executive Director(s)	Executive directors of our Company, Shiv Ratan Agarwal, Deepak Agarwal and Shweta
	Agarwal
Frost & Sullivan	Frost & Sullivan (India) Private Limited
Group Companies	The company(ies) identified as 'group companies' in accordance with Regulation 2(1)(t) of
	the SEBI ICDR Regulations, as disclosed in "Group Companies" on page 199
Independent Directors	Independent directors of our Company, namely, Nikhil Kishorchandra Vora, Pulkit
The G	Anilkumar Bachhawat, Richa Manoj Goyal, Siraj Azmat Chaudhry and Vipul Prakash
IPO Committee	The IPO committee of our Board constituted to facilitate the Offer
Key Managerial Personnel/	Key managerial personnel of our Company in terms of Regulation 2(1)(bb) of the SEBI
KMP	ICDR Regulations and Section 2(51) of the Companies Act, 2013 and as further described in "Our Management-Key Managerial Personnel" on page 190
Materiality Policy	The policy adopted by our Board on December 30, 2021, for identification of: (a) material
Materiality Folicy	outstanding civil litigation proceedings; (b) Group Companies; and (c) material creditors,
	pursuant to the requirements of the SEBI ICDR Regulations and for the purposes of
	disclosure in this Draft Red Herring Prospectus, the Red Herring Prospectus and the
	Prospectus
Memorandum of Association/	Memorandum of Association of our Company, as amended from time to time.
MoA	* */
Nomination and	Nomination and remuneration committee of our Company, constituted in accordance with
Remuneration Committee	the applicable provisions of the Companies Act, 2013 and the SEBI Listing Regulations,
	described in "Our Management" on page 175
Non-Executive Director	A Director not being an Executive Director of our Company
Investor Selling Shareholders	India 2020 Maharaja, Limited, Intensive Softshare Private Limited, IIFL Special
	Opportunities Fund, IIFL Special Opportunities Fund – Series 2, IIFL Special Opportunities
	Fund – Series 3, IIFL Special Opportunities Fund – Series 4, IIFL Special Opportunities
D	Fund – Series 5 and Avendus Future Leaders Fund I
Promoter Group	Persons and entities constituting the promoter group of our Company in terms of Regulation
	2(1) (pp) of the SEBI ICDR Regulations, as described in "Our Promoters and Promoter Group" on page 194
Promoters	Group" on page 194 Promoters of our Company, namely, Shiv Ratan Agarwal, Deepak Agarwal, Shiv Ratan
1 1011101015	Agarwal (HUF) and Deepak Agarwal (HUF).
Promoter Selling	Collectively, Shiv Ratan Agarwal and Deepak Agarwal
Shareholders	control of the state of the sta

Term	Description
Registered Office	Registered office of our Company located at F 196-199, F 178 & E 188, Bichhwal Industrial
	Area, Bikaner-334 006, Rajasthan, India
Registrar of Companies/ RoC	Registrar of Companies, Rajasthan at Jaipur.
Restated Financial Statements	The restated financial statements of the Company and in the periods applicable, its subsidiaries comprising (i) the restated consolidated balance sheet as at September 30, 2021,
	March 31, 2021 and March 31, 2020, the restated consolidated statement of profit and loss (including other comprehensive income), the restated consolidated statement of changes in
	equity and the restated consolidated statement of cash flows for the six months period ended September 30, 2021 and for the years ended March 31, 2021 and March 31, 2020, and the statement of significant accounting policies, and other explanatory information relating to such financial periods (" Restated Consolidated Financial Statements ") and (ii) the
	restated standalone balance sheet as at March 31, 2019, the restated standalone statement of profit and loss (including other comprehensive income), the restated standalone statement of
	changes in equity and the restated standalone statement of cash flows for the year ended March 31, 2019, and the relevant statement of significant accounting policies, and other explanatory information relating to the year ended March 31, 2019 ("Restated Standalone").
	Financial Statements "). Restated Consolidated Financial Statements and Restated Standalone Financial Statements (" Restated Financial Statements ") prepared in accordance with Ind AS specified under Section 133 of the Companies Act 2013, read with
	the Companies (Indian Accounting Standards) Rules, 2015, as amended and restated in accordance with the SEBI ICDR Regulations and included in "Financial Information" on page 204.
Shareholders' Agreement	Share subscription, Share Purchase and Shareholders' Agreement dated May 7, 2018 amongst Shiv Ratan Agarwal, Deepak Agarwal, Shiv Ratan Agarwal (HUF), Sushila Devi
	Agarwal, Deepak Agarwal (HUF), Pratishtha Agarwal, Sahnvi Agarwal, our Company, India 2020 Maharaja, Limited, India 2020 Fund II Limited, Intensive Softshare Private Limited, IIII Special Opportunities Fund. (Spring 2 JUF)
	Limited, IIFL Special Opportunities Fund, IIFL Special Opportunities Fund – Series 2, IIFL Special Opportunities Fund – Series 3, IIFL Special Opportunities Fund – Series 4, IIFL Special Opportunities Fund – Series 5, IIFL Special Opportunities Fund – Series 6 and IIFL Special Opportunities Fund – Series 7 read with the DOA I, DOA II, DOA III and DOA IV
SPA-I	Share Purchase Agreement dated May 23, 2019 amongst India 2020 Maharaja, Limited, Avendus Future Leaders Fund I and our Company
SPA-II	Share Purchase Agreement dated May 23, 2019 amongst India 2020 Maharaja, Limited, Avendus Capital Private Limited and our Company
SPA-III	Share Purchase Agreement dated May 23, 2019 amongst Intensive Softshare Private Limited, Avendus Future Leaders Fund I and our Company
Share Purchase Agreement I	Share Purchase Agreement dated October 1, 2019 amongst Intensive Softshare Private Limited, Axis New Opportunities AIF-I and our Company
Share Purchase Agreement II	Share Purchase Agreement dated October 1, 2019 amongst Shiv Ratan Agarwal, Deepak Agarwal, Axis New Opportunities AIF-I and our Company
Share Purchase Agreement III	Share Purchase Agreement dated February 28, 2020 amongst Intensive Softshare Private Limited, Axis New Opportunities AIF-I and our Company
Share Purchase Agreement IV	Share Purchase Agreement dated February 28, 2020 amongst India 2020 Maharaja, Limited, Axis New Opportunities AIF-I and our Company
Share Subscription Agreement	Share Subscription Agreement dated June 29, 2021 amongst Lighthouse India Fund III, Limited, Lighthouse India III Employee Trust and our Company
Selling Shareholders	Collectively, the Promoter Selling Shareholders and Investor Selling Shareholders
Shareholders	Shareholders of our Company from time to time.
Stakeholders' Relationship	Stakeholders' relationship committee of our Company, constituted in accordance with the
Committee	applicable provisions of the Companies Act, 2013 and the SEBI Listing Regulations, described in "Our Management" on page 175
Subsidiary	The subsidiary of our Company, namely, Petunt Food Processors Private Limited.
Whole-time Directors	Whole-time directors of our Company, Shiv Ratan Agarwal and Shweta Agarwal

Offer Related Terms

Term	Description
Abridged Prospectus	Abridged prospectus means a memorandum containing such salient features of a prospectus
	as may be specified by the SEBI in this behalf
Acknowledgement Slip	The slip or document issued by a Designated Intermediary(ies) to a Bidder as proof of
	registration of the Bid cum Application Form
Allot/ Allotment/ Allotted	Unless the context otherwise requires, transfer of the Offered Shares by the Selling
	Shareholders pursuant to the Offer for Sale to successful Bidders

Term	Description
Allotment Advice	Note or advice or intimation of Allotment sent to the successful Bidders who have been or
	are to be Allotted the Equity Shares after the Basis of Allotment has been approved by the
	Designated Stock Exchange
Allottee	A successful Bidder to whom the Equity Shares are Allotted
Anchor Investor	A Qualified Institutional Buyer, applying under the Anchor Investor Portion in accordance
	with the requirements specified in the SEBI ICDR Regulations and the Red Herring
	Prospectus and who has Bid for an amount of at least ₹100 million
Anchor Investor Allocation	The price at which Equity Shares will be allocated to Anchor Investors in terms of the Red
Price	Herring Prospectus and Prospectus, which will be decided by our Company and the Selling
	Shareholders, in consultation with the BRLMs on the Anchor Investor Bidding Date
Anchor Investor Application	The application form used by an Anchor Investor to make a Bid in the Anchor Investor
Form	Portion and which will be considered as an application for Allotment in terms of the Red
	Herring Prospectus and Prospectus
Anchor Investor Bidding Date	The day, being one Working Day prior to the Bid/Offer Opening Date, on which Bids by
	Anchor Investors shall be submitted, prior to and after which the BRLMs will not accept
	any Bids from Anchor Investors, and allocation to Anchor Investors shall be completed
Anchor Investor Offer Price	Final price at which the Equity Shares will be issued and Allotted to Anchor Investors in
	terms of the Red Herring Prospectus and the Prospectus, which price will be equal to or
	higher than the Offer Price but not higher than the Cap Price. The Anchor Investor Offer
	Price will be decided by our Company and the Selling Shareholders, in consultation with
	the BRLMs
Anchor Investor Portion	Up to 60% of the QIB Portion which may be allocated by our Company and the Selling
Tanenor investor r ortion	Shareholders in consultation with the BRLMs, to Anchor Investors on a discretionary basis,
	in accordance with the SEBI ICDR Regulations.
	in accordance with the SEDI ICDA Regulations.
	One-third of the Anchor Investor Portion shall be reserved for domestic Mutual Funds,
	subject to valid Bids being received from domestic Mutual Funds at or above the Anchor
	Investor Allocation Price, in accordance with the SEBI ICDR Regulations.
Anchor Investor Pay-In Date	With respect to Anchor Investor(s), it shall be the Anchor Investor Bidding Date, and in the
Alichoi ilivestoi Fay-ili Date	event the Anchor Investor Allocation Price is lower than the Anchor Investor Offer Price,
	not later than two Working Days after the Bid/Offer Closing Date
Application Supported by	An application, whether physical or electronic, used by ASBA Bidders to make a Bid and
Blocked Amount/ ASBA	authorize an SCSB to block the Bid Amount in the ASBA Account and will include
Blocked Allioulii/ ASBA	
	applications made by RIIs using the UPI Mechanism where the Bid Amount will be blocked
ASBA Account	upon acceptance of UPI Mandate Request by RIIs using the UPI Mechanism A bank account maintained by ASBA Bidders with an SCSB and specified in the ASBA
ASBA Account	Form submitted by such ASBA Bidder in which funds will be blocked by such SCSB to the
	extent of the specified in the ASBA Form submitted by such ASBA Bidder and includes a bank account maintained by a Retail Individual Investor linked to a UPI ID, which will be
	blocked in relation to a Bid by a Retail Individual Investor Bidding through the UPI Mechanism
ASDA Diddors	
ASBA Bidders ASBA Form	All Bidders except Anchor Investors An application form, whether physical or electronic, used by ASBA Bidders to submit Bids
ASDATOIII	which will be considered as the application for Allotment in terms of the Red Herring
	**
Avia Canital	Prospectus and the Prospectus
Axis Capital	Axis Capital Limited Collectively, the Ferrory Collection Pouls(s), Pofund Pouls(s), Spanson Pouls and Public
Banker(s) to the Offer	Collectively, the Escrow Collection Bank(s), Refund Bank(s), Sponsor Bank and Public
D: £ A 11 - 4 4	Offer Account Bank(s), as the case may be
Basis of Allotment	Basis on which Equity Shares will be Allotted to successful Bidders under the Offer, as
D: 1	described in "Offer Procedure" on page 357
Bid	An indication to make an offer during the Bid/Offer Period by an ASBA Bidder pursuant to
	submission of the ASBA Form, or during the Anchor Investor Bidding Date by an Anchor
	Investor pursuant to submission of the Anchor Investor Application Form, to subscribe to
	or purchase the Equity Shares at a price within the Price Band, including all revisions and
	modifications thereto as permitted under the SEBI ICDR Regulations. The term "Bidding"
n'i i	shall be construed accordingly
Bid Amount	The highest value of optional Bids indicated in the Bid cum Application Form and payable
	by the Bidder and, in the case of RIIs Bidding at the Cut off Price, the Cap Price multiplied
	by the number of Equity Shares Bid for by such RIIs and mentioned in the Bid cum
	Application Form and payable by the Bidder or blocked in the ASBA Account of the ASBA
	Bidders, as the case maybe, upon submission of the Bid in the Offer, as applicable
	However, Eligible Employees applying in the Employee Reservation Portion can apply at
	the Cut-off Price and the Bid Amount shall be the Cap Price net of Employee Discount, if
	any, multiplied by the number of Equity Shares Bid for by such Eligible Employee and

Term	Description
	mentioned in the Bid cum Application Form.
Bid cum Application Form Bid Lot Bid/Offer Closing Date	The maximum Bid Amount under the Employee Reservation Portion by an Eligible Employee shall not exceed ₹ 500,000 (net of Employee Discount). However, the initial Allotment to an Eligible Employee in the Employee Reservation Portion shall not exceed ₹ 200,000 (net of Employee Discount). Only in the event of under-subscription in the Employee Reservation Portion, the unsubscribed portion will be available for allocation and Allotment, proportionately to all Eligible Employees who have Bid in excess of ₹200,000 (net of Employee Discount), subject to the maximum value of Allotment made to such Eligible Employee not exceeding ₹500,000 (net of Employee Discount) The Anchor Investor Application Form or the ASBA Form, as the context requires [•] Equity Shares and in multiples of [•] Equity Shares thereafter Except in relation to any Bids received from the Anchor Investors, the date after which the Designated Intermediaries will not accept any Bids, being [•], which shall be published in all editions of [•] (a widely circulated English national daily newspaper) and all editions of [•] (a widely circulated Hindi national daily newspaper) (Hindi also being the regional language of Rajasthan, where our Registered Office is located). In case of any revisions, the extended Bid/Offer Closing Date shall also be notified on the websites and terminals of the members of the Syndicate, as required under the SEBI ICDR Regulations and communicated to the Designated Intermediaries and the Sponsor Bank, as required under the SEBI ICDR Regulations
Bid/Offer Opening Date	Our Company and the Selling Shareholders, in consultation with the BRLMs, may, consider closing the Bid/Offer Period for QIBs one Working Day prior to the Bid/Offer Closing Date in accordance with the SEBI ICDR Regulations. In case of any revision, the extended Bid/Offer Closing Date shall be widely disseminated by notification to the Stock Exchanges, and also be notified on the websites of the BRLMs and at the terminals of the Syndicate Members, which shall also be notified in an advertisement in same newspapers in which the Bid/Offer Opening Date was published, as required under the SEBI ICDR Regulations Except in relation to any Bids received from the Anchor Investors, the date on which the
Blad offer opening Bare	Designated Intermediaries shall start accepting Bids, being [•], which shall be published in all editions of [•] (a widely circulated English national daily newspaper), and all editions of [•], a widely circulated Hindi national newspaper (Hindi also being the regional language of Rajasthan, where our Registered Office is located).
Bid/ Offer Period	Except in relation to Bid by Anchor Investors, the period between the Bid/Offer Opening Date and the Bid/Offer Closing Date, inclusive of both days, during which prospective Bidders can submit their Bids, including any revisions thereof, in accordance with the SEBI ICDR Regulations. Provided that the Bidding shall be kept open for a minimum of three Working Days for all categories of Bidders, other than Anchor Investors
Bidder	Any investor who makes a Bid pursuant to the terms of the Red Herring Prospectus and the Bid cum Application Form and unless otherwise stated or implied, includes an Anchor Investor
Bidding Centres	Centres at which the Designated Intermediaries shall accept the ASBA Forms, i.e., Designated SCSB Branches for SCSBs, Specified Locations for Syndicate, Broker Centres for Registered Brokers, Designated RTA Locations for CRTAs and Designated CDP Locations for CDPs
Book Building Process	Book building process, as provided in Schedule XIII of the SEBI ICDR Regulations, in terms of which the Offer is being made
Book Running Lead Managers/ BRLMs	The book running lead managers to the Offer namely, JM Financial Limited, Axis Capital Limited, Intensive Fiscal Services Private Limited, IIFL Securities Limited and Kotak Mahindra Capital Company Limited
Broker Centres	Broker centres of the Registered Brokers where ASBA Bidders can submit the ASBA Forms, provided that Retail Individual Investors may only submit ASBA Forms at such broker centres if they are Bidding using the UPI Mechanism. The details of such broker centres, along with the names and contact details of the Registered Brokers, are available on the respective websites of the Stock Exchanges (www.bseindia.com and www.nseindia.com)
CAN/ Confirmation of Allocation Note Cap Price	Notice or intimation of allocation of the Equity Shares sent to Anchor Investors, who have been allocated the Equity Shares, on/after the Anchor Investor Bidding Date The higher end of the Price Band, above which the Offer Price and the Anchor Investor Offer Price will not be finalised and above which no Bids will be accepted. The Cap Price shall be at least 105% of the Floor Price
Cash Escrow and Sponsor Bank Agreement	The agreement to be entered into amongst our Company, the Selling Shareholders, the Registrar to the Offer, the BRLMs, Syndicate Members, and Banker(s) to the Offer in accordance with the UPI Circulars, collection of the Bid Amounts from Anchor Investors,

Term	Description
	transfer of funds to the Public Offer Account(s) and where applicable remitting refunds, if
CII ID	any, to Bidders, on the terms and conditions thereof
Client ID	Client identification number maintained with one of the Depositories in relation to the Bidder's beneficiary account.
Collecting Depository	A depository participant as defined under the Depositories Act, 1996, registered with SEBI
Participant/ CDP	and who is eligible to procure Bids at the Designated CDP Locations as per the list available on the websites of BSE and NSE
Collecting Registrar and Share	Registrar and share transfer agents registered with SEBI and eligible to procure Bids at the
Transfer Agents/ CRTAs	Designated RTA Locations in terms of, among others, circular no. CIR/CFD/POLICYCELL/11/2015 dated November 10, 2015 issued by SEBI
Cut-off Price	Offer Price, finalised by our Company and the Selling Shareholders, in consultation with the BRLMs, which shall be any price within the Price Band.
	Only Retail Individual Investors and Eligible Employees Bidding under the Employee Reservation Portion are entitled to Bid at the Cut-off Price. QIBs (including Anchor Investor) and Non-Institutional Investors are not entitled to Bid at the Cut-off Price
Demographic Details	Details of the Bidders including the Bidder's address, name of the Bidder's father/husband, investor status, occupation and bank account details and UPI ID, where applicable
Designated CDP Locations	Such locations of the CDPs where Bidders can submit the ASBA Forms. The details of such Designated CDP Locations, along with names and contact details of the Collecting Depository Participants eligible to accept ASBA Forms are available on the respective websites of the Stock Exchanges (www.bseindia.com and www.nseindia.com), as updated from time to time
Designated Date	The date on which funds are transferred from the Escrow Account(s) and the amounts blocked are transferred from the ASBA Accounts, as the case may be, to the Public Offer Account(s) or the Refund Account(s), as applicable, in terms of the Red Herring Prospectus and the Prospectus, after the finalisation of the Basis of Allotment in consultation with the Designated Stock Exchange, following which Equity Shares may be Allotted to successful Bidders in the Offer
Designated Intermediaries	In relation to ASBA Forms submitted by Retail Individual Investors (not using the UPI Mechanism) authorizing an SCSB to block the Bid Amount in the ASBA Account, Designated Intermediaries shall mean SCSBs. In relation to ASBA Forms submitted by Retail Individual Investors (Bidding using the UPI
	Mechanism) where the Bid Amount will be blocked upon acceptance of UPI Mandate Request by such RII using the UPI Mechanism, Designated Intermediaries shall mean Syndicate, sub-syndicate, Registered Brokers, CDPs and CRTAs.
	In relation to ASBA Forms submitted by QIBs and NIIs, Designated Intermediaries shall mean SCSBs, Syndicate, sub-syndicate, Registered Brokers, CDPs and CRTAs
Designated RTA Locations	Such locations of the CRTAs where Bidders can submit the ASBA Forms to CRTAs. The details of such Designated CRTA Locations, along with names and contact details of the CRTAs eligible to accept ASBA Forms are available on the respective websites of the Stock Exchanges (www.bseindia.com and www.nseindia.com), as updated from time to time
Designated SCSB Branches	Such branches of the SCSBs which shall collect the ASBA Forms, a list of which is available on the website of SEBI at https://www.sebi.gov.in/sebi_data/docfiles/32791_t.html or at
Designated St1- F 1	such other website as may be prescribed by SEBI from time to time
Designated Stock Exchange Draft Red Herring Prospectus/	This draft red herring prospectus dated February 22, 2022 issued in accordance with the
DRHP	SEBI ICDR Regulations, which does not contain complete particulars of the price at which the Equity Shares will be Allotted and the size of the Offer including any addenda or
Eligible Employee	corrigenda thereto All or any of the following:
Engiole Employee	All or any of the following: (i) a permanent employee of our Company and/ or Subsidiary working in India or out of India (excluding such employees who are not eligible to invest in the Offer under applicable laws), as on the date of filing of the Red Herring Prospectus with the RoC and who continue to be a permanent employee of our Company or our Subsidiary until the submission of the Bid cum Application Form; or
	(ii) a director of our Company and/ or Subsidiary, whether whole-time or not, as on the date of the filing of the Red Herring Prospectus with the RoC and who continue to be a permanent employee of our Company or any of our Subsidiary or be our Director(s), as the case may be until the submission of the Bid cum Application Form, but excludes: (a) an employee who is the Promoter or belongs to the Promoter

Term	Description
	Group; (b) a director who either by himself or through his relatives or through any
	body corporate, directly or indirectly holds more than 10% of outstanding Equity
	Shares of our Company; and (c) an independent director.
	The maximum Bid Amount under the Employee Reservation Portion by an Eligible
	Employee shall not exceed ₹500,000. However, the initial Allotment to an Eligible
	Employee in the Employee Reservation Portion shall not exceed ₹200,000. Only in the event
	of an under-subscription in the Employee Reservation Portion, such unsubscribed portion
	will be available for allocation and Allotment, proportionately to Eligible Employees
	Bidding in the Employee Reservation Portion who have Bid in excess of ₹200,000, subject to maximum value of Allotment to such Eligible Employee not exceeding ₹500,000.
Eligible FPI(s)	FPIs that are eligible to participate in this Offer in terms of applicable laws, other than individuals, corporate bodies and family offices
Eligible NRI(s)	A non-resident Indian, resident in a jurisdiction outside India where it is not unlawful to
	make an offer or invitation under the Offer and in relation to whom the Red Herring
	Prospectus and the Bid Cum Application Form constitutes an invitation to subscribe or
	purchase for the Equity Shares
Employee Discount	Our Company and the Selling Shareholders, in consultation with the BRLMs, may offer a
	discount of up to [•]% to the Offer Price (equivalent of ₹[•] per Equity Share) to Eligible
	Employees and which shall be announced at least two Working Days prior to the Bid/Offer
E 1 D C D C	Opening Date.
Employee Reservation Portion	The portion of the Offer being up to [•] Equity Shares aggregating up to ₹[•] million,
	available for allocation to Eligible Employees, on a proportionate basis. Such portion shall
Escrow Account(s)	not exceed 5% of the post-Offer equity share capital of our Company. Account(s) to be opened with the Escrow Collection Bank(s) and in whose favour the
Escrow Account(s)	Anchor Investors will transfer money through direct credit/NEFT/RTGS/NACH in respect
	of the Bid Amount when submitting a Bid
Escrow Collection Bank(s)	The Bank(s) which are clearing members and registered with SEBI as bankers to an issue
Eserow Concerton Bunk(s)	and with whom the Escrow Account(s) will be opened, in this case being [•]
First Bidder	Bidder whose name shall be mentioned in the Bid cum Application Form or the Revision
The Blues	Form and in case of joint Bids, whose name shall also appear as the first holder of the
	beneficiary account held in joint names
Floor Price	The lower end of the Price Band, subject to any revision(s) thereto, at or above which the
	Offer Price and the Anchor Investor Offer Price will be finalised and below which no Bids
	will be accepted
Fugitive Economic Offender	An individual who is declared a fugitive economic offender under Section 12 of the Fugitive
	Economic Offenders Act, 2018
	The General Information Document for investing in public offers, prepared and issued in
Document/ GID	accordance with the circular (SEBI/HO/CFD/DIL1/CIR/P/2020/37) dated March 17, 2020
	issued by SEBI, suitably modified and updated pursuant to the circular (SEBI/HO/CFD/DIL2/CIR/P/2020/50) dated March 30, 2020 and the UPI Circulars and any
	subsequent circulars or notifications issued by SEBI from time to time.
Intensive	Intensive Fiscal Services Private Limited
IIFL	IIFL Securities Limited
JM Financial	JM Financial Limited
June 2021 Circular	SEBI circular no. SEBI/HO/CFD/DIL2/P/CIR/2021/570 dated June 2, 2021
Kotak	Kotak Mahindra Capital Company Limited
March 2021 Circular	SEBI circular no. SEBI/HO/CFD/DIL2/CIR/P/2021/2480/1/M dated March 16, 2021
Mobile App(s)	The mobile applications listed on the website of SEBI at
Moone ripp(s)	https://www.sebi.gov.in/sebiweb/other/OtherAction.do?doRecognisedFpi=yes&intmId=43
	or such other website as may be updated from time to time, which may be used by RIIs to
	submit Bids using the UPI Mechanism
Mutual Fund Portion	5% of the Net QIB Portion, or [●] Equity Shares, which shall be available for allocation to
	Mutual Funds only on a proportionate basis, subject to valid Bids being received at or above
	the Offer Price
Mutual Funds	Mutual funds registered with SEBI under the Securities and Exchange Board of India
	(Mutual Funds) Regulations, 1996
Net Offer	The Offer less the Employee Reservation Portion
Net QIB Portion	The portion of the QIB Portion less the number of Equity Shares Allotted to the Anchor
	Investors
Non-Institutional Investors/	All Bidders that are not QIBs or Retail Individual Investors and who have Bid for Equity
NIIs	Shares for an amount more than ₹200,000 (but not including NRIs other than Eligible NRIs)
Non-Institutional Portion	The portion of the Net Offer being not less than 15% of the Net Offer, consisting of [•]
	Equity Shares, which shall be available for allocation on a proportionate basis to Non-

Term	Description
	Institutional Investors, subject to valid Bids being received at or above the Offer Price
Non-Resident	
Non-Resident Offer/ Offer for Sale Offer Agreement Offer Price	A person resident outside India, as defined under FEMA and includes NRIs, FPIs and FVCIs The initial public offering of up to 29,373,984 Equity Shares for cash at a price of ₹[•] each, aggregating up to ₹[•] million comprising of the Offer for Sale of up to 2,500,000 Equity Shares by Shiv Ratan Agarwal aggregating up to ₹[•] million, up to 2,500,000 Equity Shares by Deepak Agarwal aggregating up to ₹[•] million, up to 12,110,967 Equity Shares by India 2020 Maharaja, Limited aggregating up to ₹[•] million, up to 50,000 Equity Shares by Intensive Softshare Private Limited aggregating up to ₹[•] million, up to 3,110,056 Equity Shares by IIFL Special Opportunities Fund aggregating up to ₹[•] million, up to 1,995,552 Equity Shares by IIFL Special Opportunities Fund- Series 2 aggregating up to ₹[•] million, up to 976,179 Equity Shares by IIFL Special Opportunities Fund- Series 3 aggregating up to ₹[•] million, up to 2,753,339 Equity Shares by IIFL Special Opportunities Fund- Series 4 aggregating up to ₹[•] million, up to 2,162,226 Equity Shares by IIFL Special Opportunities Fund- Series 5 aggregating up to ₹[•] million and up to 1,215,665 Equity Shares by Avendus Future Leaders Fund I aggregating up to ₹[•] million. The Offer comprises the Net Offer and Employee Reservation Portion The agreement dated February 22, 2022, amongst our Company, the Selling Shareholders and the BRLMs, pursuant to which certain arrangements are agreed to in relation to the Offer ₹[•] per Equity Share, being the final price within the Price Band, at which Equity Shares will be Allotted to Successful Bidders, other than Anchor Investors. Equity Shares will be Allotted to Anchor Investors at the Anchor Investor Offer Price in terms of the Red Herring Prospectus. The Offer Price will be decided by our Company and the Selling Shareholders,
	in consultation with the BRLMs on the Pricing Date, in accordance with the Book Building Process and in terms of the Red Herring Prospectus. A discount of up to [●]% on the Offer Price (equivalent of ₹[●] per Equity Share) may be offered to Eligible Employees Bidding in the Employee Reservation Portion. This Employee Discount, if any, will be decided by our Company and the Selling Shareholders, in consultation with the BRLMs.
Offered Shares	The cumulative number of Equity Shares being offered by the Selling Shareholders in the Offer for Sale comprising of an aggregate of up to [•] Equity Shares aggregating up to ₹[•] million
Price Band	Price band of a minimum price of ₹[•] per Equity Share (Floor Price) and the maximum price of ₹[•] per Equity Share (Cap Price) including any revisions thereof. The Cap Price shall be at least 105% of the Floor Price. The Price Band and the minimum Bid Lot for the Offer will be decided by our Company and the Selling Shareholders, in consultation with the BRLMs, and will be advertised in all editions of [•] (a widely circulated English national daily newspaper) and all editions of [•] (a widely circulated Hindi national daily newspaper), Hindi also being the regional language of Rajasthan, where our Registered Office is situated) at least two Working Days prior to the Bid/Offer Opening Date, with the relevant financial ratios calculated at the Floor Price and at the Cap Price, and shall be made available to the Stock Exchanges for the purpose of uploading on their respective websites
Pricing Date	The date on which our Company and the Selling Shareholders in consultation with the BRLMs, will finalise the Offer Price
Prospectus	The Prospectus to be filed with the RoC in accordance with the Companies Act, 2013, and the SEBI ICDR Regulations containing, inter alia, the Offer Price that is determined at the end of the Book Building Process, the size of the Offer and certain other information, including any addenda or corrigenda thereto
Public Offer Account(s)	Bank account(s) to be opened with the Public Offer Account Bank(s) under Section 40(3) of the Companies Act, 2013, to receive monies from the Escrow Account(s) and ASBA Accounts on the Designated Date
Public Offer Account Bank(s)	The banks with which the Public Offer Account(s) is opened for collection of Bid Amounts from Escrow Account(s) and ASBA Accounts on the Designated Date, in this case being [•]
QIB Category/ QIB Portion	The portion of the Net Offer (including the Anchor Investor Portion) being not more than 50% of the Net Offer, consisting of [●] Equity Shares aggregating to ₹[●] million which shall be Allotted to QIBs (including Anchor Investors) on a proportionate basis, including the Anchor Investor Portion (in which allocation shall be on a discretionary basis, as determined by our Company and the Selling Shareholders in consultation with the BRLMs), subject to valid Bids being received at or above the Offer Price or Anchor Investor Offer Price (for Anchor Investors)
Qualified Institutional Buyers/ QIBs/ QIB Bidders	Qualified institutional buyers as defined under Regulation 2(1)(ss) of the SEBI ICDR Regulations
Red Herring Prospectus/ RHP	The red herring prospectus to be issued in accordance with Section 32 of the Companies Act, 2013 and the provisions of the SEBI ICDR Regulations, which will not have complete

Term	Description
	particulars of the price at which the Equity Shares will be offered and the size of the Offer
	including any addenda or corrigenda thereto
	The Bid/Offer Opening Date shall be at least three Working Days after the filing of the Red
	Herring Prospectus with the RoC. The Red Herring Prospectus will become the Prospectus
Refund Account(s)	upon filing with the RoC after the Pricing Date, including any addenda or corrigenda thereto The account(s) opened with the Refund Bank(s), from which refunds, if any, of the whole
	or part of the Bid Amount to the Anchor Investors shall be made
Refund Bank(s)	The Banker(s) to the Offer with whom the Refund Account(s) will be opened, in this case being [●]
Registered Brokers	Stock brokers registered with the stock exchanges having nationwide terminals, other than
	the members of the Syndicate and eligible to procure Bids in terms of circular number CIR/CFD/14/2012 dated October 4, 2012, issued by SEBI
Registrar Agreement	The agreement dated February 22, 2022, among our Company, the Selling Shareholders and
	the Registrar to the Offer in relation to the responsibilities and obligations of the Registrar to the Offer
Registrar to the Offer/	
Registrar	
Retail Individual Investors(s)/ RII(s)/RIB(s)	Individual Bidders, who have Bid for the Equity Shares for an amount not more than ₹200,000 in any of the bidding options in the Offer (including HUFs applying through their
Retail Portion	Karta and Eligible NRIs and does not include NRIs other than Eligible NRIs) The portion of the Net Offer being not less than 35% of the Net Offer consisting of [•]
100001	Equity Shares aggregating to ₹[•] million, which shall be available for allocation to Retail
	Individual Investors in accordance with the SEBI ICDR Regulations (subject to valid Bids
Revision Form	being received at or above the Offer Price) Form used by the Bidders to modify the quantity of the Equity Shares or the Bid Amount in
Revision Form	any of their ASBA Form(s) or any previous Revision Form(s). QIB Bidders and Non-
	Institutional Investors are not allowed to withdraw or lower their Bids (in terms of quantity
	of Equity Shares or the Bid Amount) at any stage. Retail Individual Investors and Eligible
	Employees Bidding in the Employee Reservation Portion can revise their Bids during the Bid/Offer Period and withdraw their Bids until Bid/Offer Closing Date
Self-Certified Syndicate	The list of SCSBs notified by SEBI for the ASBA process is available at
Bank(s)/ SCSB(s)	http://www.sebi.gov.in/sebiweb/other/OtherAction.do?doRecognised=yes, or at such other
	website as may be prescribed by SEBI from time to time. A list of the Designated SCSB
	Branches with which an ASBA Bidder (other than a RIB using the UPI Mechanism), not bidding through Syndicate/Sub Syndicate or through a Registered Broker, RTA or CDP may
	submit the Bid cum Application Forms, is available at
	https://www.sebi.gov.in/sebiweb/other/OtherAction.do?doRecognisedFpi=yes&intmId=34
	, or at such other websites as may be prescribed by SEBI from time to time.
	In relation to Bids (other than Bids by Anchor Investors) submitted to a member of the
	Syndicate, the list of branches of the SCSBs at the Specified Locations named by the
	respective SCSBs to receive deposits of Bid cum Application Forms from the members of
	the Syndicate is available on the website of the SEBI (https://www.sebi.gov.in/sebiweb/other/OtherAction.do?doRecognisedFpi=yes&intmId=3
	5) and updated from time to time. For more information on such branches collecting Bid
	cum Application Forms from the Syndicate at Specified Locations, see the website of the
	SEBI at https://www.sebi.gov.in/sebiweb/other/OtherAction.do?doRecognisedFpi=yes&intmId=35
	as updated from time to time.
	In accordance with SEBI Circular No. SEBI/HO/CFD/DIL2/CIR/P/2019/76 dated June 28,
	2019 and SEBI Circular No. SEBI/HO/CFD/DIL2/CIR/P/2019/85 dated July 26, 2019,
	Retail Individual Investors Bidding using the UPI Mechanism may apply through the SCSBs whose names appear on the website of the SEBI
	(https://www.sebi.gov.in/sebiweb/other/OtherAction.do?doRecognisedFpi=yes&intmId=4
	0) and Mobile Apps, as updated from time to time
Share Escrow Agent	Escrow agent to be appointed pursuant to the Share Escrow Agreement, namely, [•]
Share Escrow Agreement	Agreement to be entered into amongst the Selling Shareholders, our Company and the Share Escrow Agent in connection with the transfer of Equity Shares under the Offer by the Selling
	Shareholders and credit of such Equity Shares to the demat account of the Allottees
Specified Locations	Bidding centres where the Syndicate shall accept ASBA Forms from Bidders, a list of which
C.,	will be included in the Bid cum Application Form
Sponsor Bank	The Banker to the Offer registered with SEBI, which has been appointed by our Company to act as a conduit between the Stock Exchanges and NPCL in order to push the LIPI Mandate.
	to act as a conduit between the Stock Exchanges and NPCI in order to push the UPI Mandate

Term	Description
	Request and/or payment instructions of the RIIs using the UPI and carry out other responsibilities, in terms of the UPI Circulars, in this case being [•]
Stock Exchanges	Collectively, BSE Limited and National Stock Exchange of India Limited.
Syndicate Agreement	Agreement to be entered into among our Company, the Selling Shareholders, the BRLMs,
Sylidicate Agreement	the Registrar to the Offer and the Syndicate Members in relation to collection of Bid cum
	Application Forms by Syndicate
Syndicate Members	Intermediaries (other than the BRLMs) registered with SEBI who are permitted to accept
Syndicate Memoris	bids, applications and place order with respect to the Offer and carry out activities as an
	underwriter, namely, [●]
Syndicate/members of the	Together, the BRLMs and the Syndicate Members
Syndicate	, , , , , , , , , , , , , , , , , , ,
Underwriters	[•]
Underwriting Agreement	The agreement among the Underwriters, our Company and the Selling Shareholders to be
	entered into on or after the Pricing Date, but prior to filing of the Prospectus
UPI	Unified Payments Interface, which is an instant payment mechanism, developed by NPCI
UPI Circulars	The SEBI circular no. SEBI/HO/CFD/DIL2/CIR/P/2018/138 dated November 1, 2018,
	SEBI circular no. SEBI/HO/CFD/DIL2/CIR/P/2019/50 dated April 3, 2019, SEBI circular
	no. SEBI/HO/CFD/DIL2/CIR/P/2019/76 dated June 28, 2019, SEBI circular no.
	SEBI/HO/CFD/DIL2/CIR/P/2019/85 dated July 26, 2019, SEBI circular no.
	SEBI/HO/CFD/DCR2/CIR/P/2019/133 dated November 8, 2019,
	SEBI/HO/CFD/DIL2/CIR/P/2020/50 dated March 30, 2020, SEBI circular no.
	SEBI/HO/CFD/DIL2/CIR/P/2021/2480/1/M dated March 16, 2021, SEBI circular no.
	SEBI/HO/CFD/DIL1/CIR/P/2021/47 dated March 31, 2021, SEBI circular no.
	SEBI/HO/CFD/DIL2/P/CIR/2021/570 dated June 2, 2021 and any subsequent circulars or
UPI ID	notifications issued by SEBI in this regard ID created on Unified Payment Interface (UPI) for single-window mobile payment system
OFFID	developed by the NPCI
UPI Mandate Request	A request (intimating the Retail Individual Investor, by way of a notification on the UPI
Of a Mandate Request	linked mobile application as disclosed by SCSBs on the website of SEBI and by way of an
	SMS directing the Retail Individual Investor to such UPI linked mobile application) to the
	Retail Individual Investor using the UPI Mechanism initiated by the Sponsor Bank to
	authorize blocking of funds equivalent to the Bid Amount in the relevant ASBA Account
	through the UPI linked mobile application, and the subsequent debit of funds in case of
	Allotment
UPI Mechanism	The Bidding mechanism that may be used by Retail Individual Investors to make Bids in
	the Offer in accordance with UPI Circulars
UPI PIN	Password to authenticate UPI transaction
Working Day	All days on which commercial banks in Mumbai are open for business, provided however,
	for the purpose of announcement of the Price Band and the Bid/Offer Period, "Working
	Day" shall mean all days, excluding all Saturdays, Sundays and public holidays on which
	commercial banks in Mumbai, India are open for business and the time period between the
	Bid/Offer Closing Date and listing of the Equity Shares on the Stock Exchanges, "Working
	Day" shall mean all trading days of the Stock Exchanges excluding Sundays and bank
	holidays in India in accordance with circulars issued by SEBI

Conventional and General Terms and Abbreviations

Term	Description
₹/Rs./Rupees/INR	Indian Rupees
A/c	Account
AIFs	Alternative investment funds as defined in and registered under the SEBI AIF Regulations
BSE	BSE Limited
CAGR	Compounded Annual Growth Rate
Calendar Year	Unless the context otherwise requires, shall refer to the 12 month period ending December
	31
CDSL	Central Depository Services (India) Limited
Companies Act, 1956	Companies Act, 1956, and the rules, regulations, notifications, modifications and clarifications made thereunder, as the context requires
Companies Act, 2013/	Companies Act, 2013 and the rules, regulations, notifications, modifications and
Companies Act	clarifications thereunder
COVID-19	A public health emergency of international concern as declared by the World Health
	Organization on January 30, 2020 and a pandemic on March 11, 2020
CSR	Corporate social responsibility

Term	Description				
Demat	Dematerialised				
Depositories Act	Depositories Act, 1996				
Depository or Depositories	NSDL and CDSL				
DIN	Director Identification Number				
DP ID	Depository Participant's Identification Number				
DP/ Depository Participant	A depository participant as defined under the Depositories Act				
DPIIT	The Department for Promotion of Industry and Internal Trade, Ministry of Commerce and Industry				
EBITDA	Earnings before interest, taxes, depreciation and amortisation expense, which has bee arrived at by obtaining the profit before tax for the year / period and adding back financ costs, depreciation, amortisation and impairment expense and reducing other income.				
EGM	Extraordinary general meeting				
EPS	Earnings per share				
FDI	Foreign direct investment				
FEMA	Foreign Exchange Management Act, 1999, including the rules and regulations thereunder				
FEMA Rules	Foreign Exchange Management (Non-debt Instruments) Rules, 2019				
Financial Year, Fiscal, Fiscal year, FY/ F.Y.	Period of twelve months ending on March 31 of that particular year, unless stated otherwise				
FPI(s)	A foreign portfolio investor who has been registered pursuant to the SEBI FPI Regulations				
Fraudulent Borrower	Fraudulent Borrower as defined under Regulation 2(1)(III) of the SEBI ICDR Regulations				
FVCI	Foreign Venture Capital Investors (as defined under the Securities and Exchange Board of India (Foreign Venture Capital Investors) Regulations, 2000) registered with SEBI				
GDP	Gross domestic product				
GoI	Government of India				
GST	Goods and services tax				
HUF	Hindu undivided family				
I.T. Act	The Income Tax Act, 1961				
ICAI	The Institute of Chartered Accountants of India				
IFRS	International Financial Reporting Standards				
Ind AS	Indian Accounting Standards notified under Section 133 of the Companies Act read with the Companies (Indian Accounting Standards) Rules, 2015, as amended				
Ind AS Rules	Companies (Indian Accounting Standards) Rules, 2015				
Indian GAAP	The Companies (Accounting Standards) Rules, 2006 (as amended) specified under section 133 of the Companies Act, read with the Companies (Accounts) Rules, 2014				
IPO	Initial public offer				
IRDAI	Insurance Regulatory Development Authority of India				
IT	Information technology				
MCA	Ministry of Corporate Affairs, Government of India.				
Mn/ mn	Million				
N.A. or NA	Not applicable				
NACH	National Automated Clearing House				
NAV	Net asset value				
NEFT	National electronic fund transfer				
Non-Resident	A person resident outside India, as defined under FEMA				
No.	Number				
NPCI	National payments corporation of India				
NRE Account	Non-resident external account established in accordance with the Foreign Exchange				
NRI/ Non-Resident Indian	Management (Deposit) Regulations, 2016 A person resident outside India who is a citizen of India as defined under the Foreign				
NRI/ Non-Resident Indian	Exchange Management (Deposit) Regulations, 2016 or is an 'Overseas Citizen of India'				
NRO Account	cardholder within the meaning of section 7(A) of the Citizenship Act, 1955 Non-resident ordinary account established in accordance with the Foreign Exchange				
INCO Account	Management (Deposit) Regulations, 2016				
NSDL	National Securities Depository Limited				
NSE	National Stock Exchange of India Limited				
OCB/ Overseas Corporate Body	A company, partnership, society or other corporate body owned directly or indirectly to the extent of at least 60% by NRIs including overseas trusts in which not less than 60% of the beneficial interest is irrevocably held by NRIs directly or indirectly and which was in existence on October 3, 2003 and immediately before such date had taken benefits under the general permission granted to OCBs under the FEMA. OCBs are not allowed to invest in the Offer				
P/E Ratio	Price/earnings ratio				
PAN PAN	Permanent account number allotted under the I.T. Act				
1 / 11 /	Permanent account number afforded under the 1.1. Act				

Term	Description		
RBI	Reserve Bank of India		
Regulation S	Regulation S under the U.S. Securities Act		
RONW	Return on net worth		
RTGS	Real time gross settlement		
Rule 144A	Rule 144A under the U.S. Securities Act		
SCRA	Securities Contracts (Regulation) Act, 1956		
SCRR	Securities Contracts (Regulation) Rules, 1957		
SEBI	Securities and Exchange Board of India constituted under the SEBI Act		
SEBI Act	Securities and Exchange Board of India Act, 1992		
SEBI FPI Regulations	Securities and Exchange Board of India (Foreign Portfolio Investors) Regulations, 2019		
SEBI AIF Regulations	Securities and Exchange Board of India (Alternative Investment Funds) Regulations, 2012		
SEBI FVCI Regulations	Securities and Exchange Board of India (Foreign Venture Capital Investors) Regulations, 2000		
SEBI ICDR Regulations	Securities and Exchange Board of India (Issue of Capital and Disclosure Requirements)		
	Regulations, 2018, as amended		
SEBI Listing Regulations	Securities and Exchange Board of India (Listing Obligations and Disclosure Requirements) Regulations, 2015		
SEBI Merchant Bankers	Securities and Exchange Board of India (Merchant Bankers) Regulations, 1992		
Regulations			
SEBI (SBEB) Regulations	Securities and Exchange Board of India (Share Based Employee Benefits and Sweat Equity) Regulations, 2021		
SEBI Takeover Regulations	Securities and Exchange Board of India (Substantial Acquisition of Shares and Takeovers) Regulations, 2011		
SEBI VCF Regulations	The <i>erstwhile</i> Securities and Exchange Board of India (Venture Capital Fund) Regulations, 1996 as repealed pursuant to SEBI AIF Regulations		
State Government	Government of a state of India		
US GAAP	Generally Accepted Accounting Principles in the United States of America		
USA/ U.S. / US	The United States of America		
USD / US\$	United States Dollars		
U.S. Securities Act	The United States Securities Act of 1933, as amended		
VCFs	Venture capital funds as defined in, and registered with SEBI under, the SEBI VCF		
	Regulations		
Wilful Defaulter	Wilful Defaulter as defined under Regulation 2(1)(lll) of the SEBI ICDR Regulations		

Technical and Industry Related Terms

Term	Description
BIS	Bureau of Indian Standards
CMU	Contract Manufacturing Units
CSD	Canteen Stores Department
FMCG	Fast Moving Consumer Goods
FSSAI	Food Safety and Standards Authority of India
GDP	Gross Domestic Product
GI	Geographical Identification
GST	Goods & Services Tax
IMF	International Monetary Fund
PFCE	Private Final Consumption Expenditure
PLI	Production-Linked Incentive
WEO	World Economic Outlook

CERTAIN CONVENTIONS, USE OF FINANCIAL INFORMATION AND MARKET DATA AND CURRENCY OF PRESENTATION

Certain Conventions

All references in this Draft Red Herring Prospectus to "India" are to the Republic of India and its territories and possessions and all references herein to the "Government", "Indian Government", "GoI", "Central Government" or the "State Government" are to the Government of India, central or state, as applicable. All references herein to the "US", the "U.S." or the "United States" are to the United States of America and its territories and possessions.

Unless indicated otherwise, all references to page numbers in this Draft Red Herring Prospectus are to page numbers of this Draft Red Herring Prospectus.

Financial Data

Unless stated otherwise or the context requires otherwise, the financial information and financial ratios in this Draft Red Herring Prospectus are derived from our Restated Financial Statements. For further information, see "Financial Information" on page 204.

Our Company's financial year commences on April 1 of the immediately preceding calendar year and ends on March 31 of that particular calendar year and accordingly, all references to a particular financial year or fiscal are to the 12-month period commencing on April 1 of the immediately preceding calendar year and ending on March 31 of that particular calendar year. Unless the context requires otherwise, all references to a Fiscal/ Fiscal Year are to the year ended on March 31 of that calendar year.

The restated financial statements of the Company and in the periods applicable, its subsidiaries comprising (i) the restated consolidated balance sheet as at September 30, 2021, March 31, 2021 and March 31, 2020, the restated consolidated statement of profit and loss (including other comprehensive income), the restated consolidated statement of changes in equity and the restated consolidated statement of cash flows for the six months period ended September 30, 2021 and for the years ended March 31, 2021 and March 31, 2020, and the statement of significant accounting policies, and other explanatory information relating to such financial periods ("Restated Consolidated Financial Statements") and (ii) the restated standalone balance sheet as at March 31, 2019, the restated standalone statement of profit and loss (including other comprehensive income), the restated standalone statement of changes in equity and the restated standalone statement of cash flows for the year ended March 31, 2019, and the relevant statement of significant accounting policies, and other explanatory information relating to the year ended March 31, 2019 ("Restated Standalone Financial Statements"). Restated Consolidated Financial Statements and Restated Standalone Financial Statements ("Restated Financial Statements") prepared in accordance with Ind AS specified under Section 133 of the Companies Act 2013, read with the Companies (Indian Accounting Standards) Rules, 2015, as amended and restated in accordance with the SEBI ICDR Regulations and included in "Financial Information" on page 204.

There are significant differences between Ind AS, Indian GAAP, US GAAP and IFRS. Our Company does not provide reconciliation of its financial information to IFRS or US GAAP. Our Company has not attempted to explain those differences or quantify their impact on the financial data included in this Draft Red Herring Prospectus and it is urged that you consult your own advisors regarding such differences and their impact on our Company's financial data. For details in connection with risks involving differences between Ind AS, U.S. GAAP and IFRS see "Risk Factors – Significant differences exist between Ind AS and other accounting principles, such as U.S. GAAP and IFRS, which investors may be more familiar with and may consider material to their assessment of our financial condition." on page 69. The degree to which the financial information included in this Draft Red Herring Prospectus will provide meaningful information is entirely dependent on the reader's level of familiarity with Indian accounting policies and practices, the Companies Act, 2013 and the SEBI ICDR Regulations. Any reliance by persons not familiar with Indian accounting policies and practices on the financial disclosures presented in this Draft Red Herring Prospectus should accordingly be limited. Further, any figures sourced from third-party industry sources may be rounded off to other than two decimal points to conform to their respective sources.

Unless the context otherwise indicates, any percentage amounts as set forth in "Risk Factors", "Our Business" and "Management's Discussion and Analysis of Financial Condition and Results of Operations" on pages 29, 133 and 271, respectively, and elsewhere in this Draft Red Herring Prospectus have been calculated and amounts derived from our Restated Financial Statements or non-GAAP financial measures as described below.

In this Draft Red Herring Prospectus, any discrepancies in any table between the total and the sums of the amounts listed are due to rounding off. All figures in decimals have been rounded off to the second decimal and all percentage figures have been rounded off to two decimal places. In certain instances, (i) the sum or percentage change of such numbers may not conform exactly to the total figure given; and (ii) the sum of the numbers in a column or row in certain tables may not conform exactly to the total figure given for that column or row.

Non-GAAP Financial Measures

Certain non-GAAP and certain other statistical information relating to our operations and financial measures relating to our financial performance such as, EBITDA, EBITDA margin, gross margin, gross profit, ROE, ROCE, net worth and net asset value per share have been included in this Draft Red Herring Prospectus. We compute and disclose such non-GAAP financial measures relating to our financial performance as we consider such information to be useful measures of our business and financial performance. These non-GAAP financial measures and other statistical and other information relating to operations and financial performance may not be computed on the basis of any standard methodology that is applicable across the industry and therefore, may not be comparable to financial measures of similar nomenclature that may be computed and presented by other companies and are not measure of operating performance or liquidity defined by Ind AS and may not be comparable to similarly titled measures presented by other companies.

Industry and Market Data

Unless stated otherwise, industry and market data used in this Draft Red Herring Prospectus has been obtained or derived from the report titled "Industry Report on Savouries, Sweets and Papad in India" dated February 15, 2022 prepared by Frost & Sullivan (India) Private Limited ("F&S Report"), which is exclusively prepared for the purpose of the Offer and issued by Frost & Sullivan and is commissioned and paid for by our Company. Frost & Sullivan was appointed on October 12, 2021. The F&S Report and its excerpts as used for this Draft Red Herring Prospectus, has been exclusively commissioned and paid for by our Company specifically in connection with the Offer. The F&S Report is available on the website of our Company at www.bikaji.com.

The F&S Report is subject to the following disclaimer:

"Industry Report on Savouries, Sweets and Papad in India" has been prepared for the proposed Initial Public Offering of Equity Shares by Bikaji Foods International Limited (the "Company").

This study has been undertaken through extensive primary and secondary research, which involves discussing the status of the industry with leading market participants and experts, and compiling inputs from publicly available sources, including official publications and research reports. Estimates provided by Frost & Sullivan (India) Private Limited ("Frost & Sullivan"), and its assumptions are based on varying levels of quantitative and qualitative analyses, including industry journals, company reports and information in the public domain.

Frost & Sullivan has prepared this study in an independent and objective manner, and it has taken all reasonable care to ensure its accuracy and completeness. We believe that this study presents a true and fair view of the industry within the limitations of, among others, secondary statistics and primary research, and it does not purport to be exhaustive. The results that can be or are derived from these findings are based on certain assumptions and parameters/conditions. As such, a blanket, generic use of the derived results or the methodology is not encouraged.

Forecasts, estimates, predictions, and other forward-looking statements contained in this report are inherently uncertain because of changes in factors underlying their assumptions, or events or combinations of events that cannot be reasonably foreseen. Actual results and future events could differ materially from such forecasts, estimates, predictions, or such statements.

In making any decision regarding the transaction, the recipient should conduct its own investigation and analysis of all facts and information contained in the prospectus of which this report is a part, and the recipient must rely on its own examination and the terms of the transaction, as and when discussed. The recipients should not construe any of the contents in this report as advice relating to business, financial, legal, taxation or investment matters and are advised to consult their own business, financial, legal, taxation, and other advisors concerning the transaction."

The data used in these sources may have been reclassified by us for the purposes of presentation and may also not be comparable. Given the scope and extent of the F&S Report, disclosures are limited to certain excerpts and the

F&S Report has not been reproduced in its entirety in this Draft Red Herring Prospectus. There are no material parts, data or information (which may be relevant for the proposed Offer), that have been left out or changed in any manner. Industry sources and publications may also base their information on estimates and assumptions that may prove to be incorrect. The extent to which the industry and market data presented in this Draft Red Herring Prospectus is meaningful and depends upon the reader's familiarity with, and understanding of, the methodologies used in compiling such information. There are no standard data gathering methodology in the industry in which our Company conducts business and methodologies and assumptions may vary widely among different market and industry sources. Such information involves risks, uncertainties and numerous assumptions and is subject to change based on various factors, including those discussed in "Risk Factors – Industry information included in this Draft Red Herring Prospectus has been derived from an industry report prepared by Frost & Sullivan (India) Private Limited exclusively commissioned and paid for by us for such purpose." on page 59.

In accordance with the SEBI ICDR Regulations, the section "Basis for the Offer Price" on page 109 includes information relating to our peer group companies.

Currency and Units of Presentation

All references to "Rupees" or "₹" or "Rs." or "INR" are to Indian Rupees, the official currency of the Republic of India.

All references to "U.S.\$", "U.S. Dollar", "USD" or "U.S. Dollars" are to United States Dollars, the official currency of the United States of America.

In this Draft Red Herring Prospectus, our Company has presented certain numerical information. All figures have been expressed in million. In this regard, please note: (a) One million is equal to 1,000,000/10 lakhs; and (b) 10 million is equal to 1,000,000/100 lakhs/ one crore (c) 1 billion is equal to 1,000,000,000/100 crore.

Time

All references to time in this Draft Red Herring Prospectus are to Indian Standard Time.

Exchange Rates

This Draft Red Herring Prospectus may contain conversions of certain other currency amounts into Indian Rupees that have been presented solely to comply with the requirements of the SEBI ICDR Regulations. These conversions should not be construed as a representation that such currency amounts could have been, or can be converted into Indian Rupees, at any particular rate, or at all.

The exchange rates for the periods indicated are provided below.

(in ₹)

	Cummomore	Exchange rate as at*			
	Currency	September 30, 2021	March 31, 2021	March 31, 2020	March 31, 2019
Ī	1 USD	74.26	73.50	75.39	69.17

Source: www.rbi.org.in and www.fbil.org.in.

^{*}In the event that March 31 of any of the respective years is a public holiday, the previous calendar day not being a public holiday has been considered.

FORWARD-LOOKING STATEMENTS

This Draft Red Herring Prospectus contains certain statements which are not statements of historical fact and may be described as "forward-looking statements". These forward-looking statements include statements which can generally be identified by words or phrases such as "aim", "anticipate", "are likely", "believe", "continue", "can", "could", "expect", "estimate", "intend", "may", "likely", "objective", "plan", "propose", "will continue", "seek to", "will achieve", "will likely", "will pursue" or other words or phrases of similar import. Similarly, statements that describe the strategies, objectives, plans or goals of our Company are also forward-looking statements. All statements regarding our expected financial conditions, results of operations, business plans and prospects are forward-looking statements. These forward-looking statements include statements as to our business strategy, plans, revenue and profitability (including, without limitation, any financial or operating projections or forecasts) and other matters discussed in this Draft Red Herring Prospectus that are not historical facts. However, these are not the exclusive means of identifying forward-looking statements.

These forward-looking statements are based on our current plans, estimates and expectations and actual results may differ materially from those suggested by such forward-looking statements. All forward-looking statements are subject to risks, uncertainties and assumptions about us that could cause actual results to differ materially from those contemplated by the relevant forward-looking statement. This may be due to risks or uncertainties associated with our expectations with respect to, but not limited to, regulatory changes pertaining to the industries we cater to and our ability to respond to them, our ability to successfully implement our strategies, our growth and expansion, technological changes, our exposure to market risks, general economic and political conditions in India and globally, which have an impact on our business activities or investments, the monetary and fiscal policies of India, inflation, deflation, unanticipated turbulence in interest rates, foreign exchange rates, equity prices or other rates or prices, the performance of the financial markets in India and globally, changes in domestic laws, regulations and taxes, changes in competition in our industry and incidence of any natural calamities and/or acts of violence.

Significant factors that could cause actual results to differ materially from our expectations include, but are not limited to, the following:

- our inability to maintain or enhance the popularity, reputation and consumer goodwill associated with our brand "Bikaji";
- our inability to anticipate and adapt to evolving consumer tastes, preferences and demand for particular products, or ensure product quality or any reduction in the demand of our bhujia products;
- current and continuing impact of the COVID-19 pandemic on our business and operations, including its impact on the ability or desire of consumers to purchase our products;
- any slowdown or interruption to our manufacturing operations or under-utilization of our existing or future manufacturing facilities;
- unanticipated delays in implementation of our proposed capacity expansion plans and proposed contract manufacturing facilities and cost overruns;
- the information relating to our production capacities and the historical capacity utilization of our manufacturing facilities is based on various assumptions and estimates;
- any contamination or deterioration of our products resulting in legal liability or damage to our reputation;
- inability to expand or effectively manage our growing superstockist and distributor network, or any disruptions in our distribution chain;
- any significant decrease in revenue from any of our superstockists due to limited number of superstockists and direct distributors; and
- inadequate or interrupted supply and price fluctuation of our raw materials and packaging materials.

For a further discussion of factors that could cause our actual results to differ from the expectations, see "Risk Factors", "Our Business" and "Management's Discussion and Analysis of Financial Position and Results of Operations" on pages 29, 133 and 271, respectively. By their nature, certain market risk disclosures are estimates and could be materially different from what actually occurs in the future. As a result, actual future gains or losses could be materially different from those that have been estimated. Forward-looking statements reflect our current views as of the date of this Draft Red Herring Prospectus and are not a guarantee of future performance. These statements are based on our management's belief and assumptions, which in turn are based on currently available information. Although we believe that the assumptions on which such statements are based are reasonable, any such assumptions as well as statements based on them could prove to be inaccurate.

We cannot assure investors that the expectations reflected in these forward-looking statements will prove to be correct. Given these uncertainties, investors are cautioned not to place undue reliance on such forward-looking statements and not to regard such statements as a guarantee of future performance.

Neither our Company, the Directors, the Selling Shareholders, nor the Book Running Lead Managers, or the Syndicate or any of their respective affiliates have any obligation to update or otherwise revise any statements reflecting circumstances arising after the date hereof or to reflect the occurrence of underlying events, even if the underlying assumptions do not come to fruition. In accordance with the SEBI ICDR Regulations, our Company and each of the Selling Shareholders in respect of statements/disclosures made by them in this Draft Red Herring Prospectus with respect to themselves and the Equity Shares offered by them in the Offer shall, severally and not jointly, ensure that investors in India are informed of material developments from the date of the Red Herring Prospectus until the date of Allotment.

SUMMARY OF THE OFFER DOCUMENT

This section is a general summary of the terms of Offer, certain disclosures included in this Draft Red Herring Prospectus and are not exhaustive, nor does it purport to contain a summary of all the disclosures in this Draft Red Herring Prospectus or all details relevant to prospective investors. This summary should be read in conjunction with, and is qualified in its entirety by, the more detailed information appearing elsewhere in this Draft Red Herring Prospectus, including the sections titled "Risk Factors", "Industry Overview", "Our Business", "Capital Structure", "The Offer", "Restated Financial Statements", "Objects of the Offer" "Our Promoters and Promoter Group", "Management's Discussions and Analysis of Financial Position and Results of Operations" and "Outstanding Litigation and Other Material Developments" on pages 29, 116, 133, 88, 72, 204, 107, 194, 271 and 320 respectively.

Primary business of our Company

We are one of India's largest fast-moving consumer goods ("FMCG") brands with an international footprint, selling Indian snacks and sweets, and are among the fastest growing companies in the Indian organised snacks market. (Source: F&S Report) Our product range includes six principal categories: bhujia, namkeen, packaged sweets, papad, western snacks and other snacks which primarily includes gift packs (assortment), frozen food, mathri range and cookies. In the six months ended September 30, 2021, we sold more than 250 products under the Bikaji brand.

Summary of industry in which the Company operates

India's packaged food business is currently valued at ₹ 3,615 billion. It has grown significantly in last five years on account of changing lifestyles, rising incomes and urbanization. In Fiscal 2015, the packaged food retail revenue was worth ₹ 2,434 billion and has registered a CAGR of approximately 10.40% from Fiscal 2015 to Fiscal 2020. It is estimated to grow at CAGR of 11.50% in next five years to reach at ₹ 5,581 billion. (Source: F&S Report) Indian Savoury Snacks market is valued at ₹ 728 billion in 2021 and is expected to reach ₹ 1,186 billion by 2025 at CAGR 13%. (Source: F&S Report)

Name of Promoters

As on the date of this Draft Red Herring Prospectus, Shiv Ratan Agarwal, Deepak Agarwal, Shiv Ratan Agarwal (HUF) and Deepak Agarwal (HUF) are the Promoters of our Company. For further details, see "Our Promoters and Promoter Group" at page 194.

The Offer

Offer for Sale (1)	Up to 2,500,000 Equity Shares by Shiv Ratan Agarwal aggregating up to ₹[•] million, up to 2,500,000		
	Equity Shares by Deepak Agarwal aggregating up to ₹[•] million, up to 12,110,967 Equity Shares by		
	India 2020 Maharaja, Limited aggregating up to ₹[•] million, up to 50,000 Equity Shares by Intensive		
	Softshare Private Limited aggregating up to ₹[•] million, up to 3,110,056 Equity Shares by IIFL Special		
	Opportunities Fund aggregating up to ₹[•] million, up to 1,995,552 Equity Shares by IIFL Special		
	Opportunities Fund- Series 2 aggregating up to ₹[•] million, up to 976,179 Equity Shares by IIFL		
	Special Opportunities Fund- Series 3 aggregating up to ₹[•] million, up to 2,753,339 Equity Shares by		
	IIFL Special Opportunities Fund- Series 4 aggregating up to ₹[•] million, up to 2,162,226 Equity Shares		
	by IIFL Special Opportunities Fund- Series 5 aggregating up to ₹[•] million and up to 1,215,665 Equity		
	Shares by Avendus Future Leaders Fund I aggregating up to ₹[•] million.		
Employee	Up to [•] Equity Shares aggregating up to ₹ [•] million		
Reservation			
Portion (2)			
Net Offer	Up to [●] Equity Shares aggregating up to ₹ [●] million		

The Offer has been authorized by a resolution of our Board dated November 15, 2021 and the shareholders resolution dated November 30, 2021. The Equity Shares being offered by the Selling Shareholders are eligible for being offered for sale pursuant to the Offer for Sale in terms of the SEBI ICDR Regulations. For details, see "Other Regulatory and Statutory Disclosures – Authority for the Offer" on page 330.
 The Employee Reservation Portion shall not exceed 5% of our post-Offer paid-up Equity Share capital. In the event of under-subscription in the Employee Reservation Portion (if any), the unsubscribed portion will be available for allocation and Allotment, proportionately to all Eligible Employees who have Bid in excess of ₹200,000 (net of Employee Discount), subject to the maximum value of Allotment made to such Eligible Employee not exceeding ₹500,000 (net of Employee Discount). The unsubscribed portion, if any, in the Employee Reservation Portion (after allocation of up to ₹500,000), shall be added to the Net Offer. For further details, see "Offer Structure" on page 353.

The Offer and Net Offer shall constitute [●]% and [●]% respectively, of the post-Offer paid up equity share capital of our Company.

For further details, see "The Offer" and "Offer Structure" on pages 72 and 353, respectively.

Objects of the Offer

The Selling Shareholders will be entitled to the entire proceeds of the Offer after deducting the Offer expenses and relevant taxes thereon. Our Company will not receive any proceeds from the Offer. The objects of the Offer are to (i) achieve the benefits of listing the Equity Shares on the Stock Exchanges; and (ii) carry out the Offer for Sale of up to 29,373,984 Equity Shares by the Selling Shareholders. Further, our Company expects that listing of the Equity Shares will enhance our visibility and brand image and provide liquidity to our Shareholders and will also provide a public market for the Equity Shares in India. For further details, see "Objects of the Offer" on page 107.

Aggregate pre-Offer shareholding of our Promoters, Promoter Group and the Selling Shareholders

(a) The aggregate pre-Offer shareholding of our Promoters and Promoter Group as a percentage of the pre-Offer paid-up equity share capital of our Company is set out below:

Sr. No.	Name of the Shareholder	No. of Equity Shares held	Percentage of the pre-Offer paid up Equity Share capital (%)
Promoter	S		
1.	Shiv Ratan Agarwal	88,243,200	35.37
2.	Deepak Agarwal	41,405,880	16.59
3.	Shiv Ratan Agarwal (HUF)	61,202,520	24.53
4.	Deepak Agarwal (HUF)	17,460	0.01
Total (A)		190,869,060	76.50
Promoter	Group		
5.	Sushila Devi Agarwal	3,624,300	1.45
6.	Pratishtha Agarwal	11,520	Negligible
7.	Sahnvi Agarwal	11,520	Negligible
8.	Renu Devi Gopal Agarwal	2,500	Negligible
9.	Kedar Chand Sandeep Kumar Agarwal HUF	10,000	Negligible
10.	Nikita Goyal	15,000	0.01
Total (B)		3,674,840	1.47
Total (A+	·B)	194,543,900	77.97

(b) The aggregate pre-Offer shareholding of the Selling Shareholders as a percentage of the pre-Offer paid-up equity share capital of our Company is set out below:

S. No.	Name of the Selling Shareholder	No. of Equity Shares held	Percentage of the pre-Offer paid up equity share capital (%)
1.	Shiv Ratan Agarwal	88,243,200	35.37
2.	Deepak Agarwal	41,405,880	16.59
3.	India 2020 Maharaja, Limited	18,166,450	7.28
4.	IIFL Special Opportunities Fund	4,827,030	1.93
5.	IIFL Special Opportunities Fund – Series 4	4,273,380	1.71
6.	IIFL Special Opportunities Fund – Series 5	3,355,930	1.35
7.	IIFL Special Opportunities Fund – Series 2	3,097,240	1.24
8.	Avendus Future Leaders Fund I	2,431,330	0.97
9.	IIFL Special Opportunities Fund – Series 3	1,515,100	0.61
10.	Intensive Softshare Private Limited	798,240	0.32
Total		16,81,13,780	67.38

For further details, see "Capital Structure" on page 88.

Select Financial Information

Select financial information of our Company as derived from the Restated Financial Statements is as follows:

(in ₹ million, except per share data)

Particulars	As at and for the period/Fiscal ended			
1 at ticular s	September 30, 2021	March 31, 2021	March 31, 2020	March 31, 2019
Equity Share Capital	249.95	243.13	243.13	243.13
Net worth**	7,954.85	6,041.02	5,291.65	4,697.72
Revenue from operations	7,717.32	13,107.49	10,745.51	9,013.62
Total income	7,771.31	13,222.12	10,829.01	9,106.46
Profit after tax	409.30	903.36	563.71	509.29
Earnings per Equity Share##				
- Basic	1.71*	3.71	2.32	2.11
- Diluted	1.71*	3.71	2.32	2.11
Net asset value per Equity Share ^{\$\$##}	31.83	24.85	21.76	19.32
Borrowings@	1,067.28	861.53	523.02	723.08

^{*}Not annualised

(in ₹ million)

Particulars	As at period/Fiscal ended			
raruculars	September 30, 2021	March 31, 2021	March 31, 2020	March 31, 2019
Equity share capital (A)	249.95	243.13	243.13	243.13
Other equity (B)	7,719.82	5,813.55	5,048.56	4,454.59
Capital Reserve (C)	14.92	14.92	-	-
Foreign currency translation reserve (D)	-	0.74	0.04	-
Net worth (E) = (A)+(B) -(C) - (D)**	7,954.85	6,041.02	5,291.65	4,697.72

^{**&}quot;Net worth" means the aggregate value of the paid-up share capital and all reserves created out of the profits and securities premium account and debit or credit balance of profit and loss account, after deducting the aggregate value of the accumulated losses, miscellaneous expenditure not written off, as per the restated balance sheet, but does not include reserves created out of revaluation of assets, capital reserve, foreign currency translation reserve, write-back of depreciation as on September 30, 2021, March 31, 2021, 2020 and 2019.

Reconciliation of Net Asset Value per Equity Share

(in ₹ million, except per share data and number of Equity Shares outstanding)

D. d'. L		()		
Particulars	September 30, 2021	March 31, 2021	March 31, 2020	March 31, 2019
Total Assets (A)	10,662.44	8,171.48	6,766.43	6,308.96
Total liabilities (B)	2,684.18	2,096.41	1,474.74	1,611.24
Capital Reserve (C)	14.92	14.92	-	-
Non controlling interest (D)	8.49	18.39	0.00	-
Foreign currency translation reserve (E)	-	0.74	0.04	-
Net Assets $(F) = (A)-(B)-(C)-(D)-(E)$	7,954.85	6,041.02	5,291.65	4,697.72
Number of Equity Shares outstanding (G)*	249,949,880	243,133,060	243,133,060	243,133,060
Net asset value per Equity Share (H) = (F)/(G)	31.83	24.85	21.76	19.32

^{*}Pursuant to a resolution of our Shareholders dated October 22, 2021, each equity share of our Company of face value of ₹ 10 each was subdivided into 10 Equity Shares of face value of ₹ 1 each. The above sub-division is retrospectively considered for the computation of weighted average number of equity shares outstanding during the period / year, in accordance with Ind AS 33.

^{**&}quot;Net worth" means the aggregate value of the paid-up share capital and all reserves created out of the profits and securities premium account and debit or credit balance of profit and loss account, after deducting the aggregate value of the accumulated losses, miscellaneous expenditure not written off, as per the restated balance sheet, but does not include reserves created out of revaluation of assets, capital reserve, foreign currency translation reserve, write-back of depreciation as on September 30, 2021, March 31, 2021, 2020 and 2019.

^{***} Pursuant to a resolution of our shareholders dated October 22, 2021, each equity share of our Company of face value of \gtrsim 10 was subdivided into 10 Equity Shares of face value of \gtrsim 1 each. The above sub-division is retrospectively considered for the computation of weighted average number of equity shares outstanding during the period/year, in accordance with Ind AS 33.

[@] Borrowings consist of current and non-current (including current maturities of long term borrowings) borrowings as per Restated Financial Statements.

^{\$\$}H#Net Assets Value per Equity Share (\$): Net worth at the end of the respective periods/years divided by number Equity Shares outstanding at the end of respective periods/years.

Qualifications of the Statutory Auditors which have not been given effect to in the Restated Financial Statements

Our Statutory Auditors have not made any qualifications that have not been given effect to in the Restated Financial Statements. However, our Statutory Auditors have included certain emphasis of matters in their examination report:

For the six months ended September 30, 2021

"Attention is invited to Note 45 to the Special Purpose Interim Consolidated Financial Statements which states that the Management of the Group has made an assessment of the impact of COVID-19 on the Group's operations, financial performance and position as at and for the six months ended September 30, 2021 and has concluded that there is no impact which is required to be recognised in the Special Purpose Interim Consolidated Financial Statements".

For the year ended March 31, 2021

"Attention is invited to Note 45 to the Audited Consolidated Financial Statements which states that the Management of the Group has made an assessment of the impact of COVID-19 on the Group's operations, financial performance and position as at and for the year ended March 31, 2021 and has concluded that there is no impact which is required to be recognised in the Consolidated Financial Statements".

For the year ended March 31, 2020

"Attention is invited to Note 46 to the Audited Consolidated Financial Statements which states that the Management of the Group has made an assessment of the impact of COVID-19 on the Group's operations, financial performance and position as at and for the year ended March 31, 2020 and has concluded that there is no impact which is required to be recognised in the Consolidated Financial Statements."

For the year ended March 31, 2019

"Attention is invited to Note 16 to the Audited Standalone Financial Statements regarding Insurance Claim Receivable in respect of loss damaging property, plant and equipment and also inventory due to fire which occurred on July 09, 2018 in the Company plant located at Karni Industrial area resulting in loss amounting to INR 17.26 million. These assets are secured through insurance. The Company had not lodged the claim regarding loss till March 31, 2019 and got settled in subsequent year." The above Emphasis of Matter did not give rise to any modification."

Summary of outstanding litigation

A summary of outstanding litigation proceedings involving our Company, our Subsidiary, Directors, our Promoters and our Group Companies as on the date of this Draft Red Herring Prospectus is provided below.

Type of Proceedings	Number of outstanding cases	Amount involved* (₹ in million)
Litigation involving our Company		
Proceedings against our Company		
Criminal proceedings	26	Not quantifiable
Actions taken by statutory or regulatory authorities	25	Not quantifiable
Material civil litigations	5	Not quantifiable
Proceedings by our Company	·	
Material civil litigations	Nil	Nil
Criminal proceedings	3	Not quantifiable
Tax proceedings involving our Company		
Claims related to direct and indirect taxes	4	11.56
Litigation involving our Subsidiary		
Proceedings against our Subsidiary		
Criminal proceedings	Nil	Nil
Actions taken by statutory or regulatory authorities	Nil	Nil
Material civil litigations	Nil	Nil

Type of Proceedings	Number of outstanding cases	Amount involved* (₹ in million)
Proceedings by our Subsidiary		
Criminal proceedings	Nil	Nil
Material civil litigations	Nil	Nil
Tax proceedings involving our Subsidiary		
Claims related to direct and indirect taxes	Nil	Nil
Litigation involving our Promoters		
Proceedings against our Promoters		
Criminal proceedings	5	Not quantifiable
Actions taken by statutory or regulatory authorities	2	Not quantifiable
Disciplinary actions including penalties imposed by SEBI or stock	Nil	Nil
exchanges against our Promoters in the last five financial years.		
Material civil litigations	Nil	Nil
Proceedings by our Promoters		
Criminal proceedings	1	Negligible
Material civil litigations	Nil	Nil
Tax proceedings involving our Promoter		
Claims related to direct and indirect taxes	Nil	Nil
Litigation involving our Directors		
Proceedings against our Directors		
Criminal proceedings	5	Not quantifiable
Actions taken by statutory or regulatory authorities	2	Not quantifiable
Material civil litigations	Nil	Nil
Proceedings by our Directors		
Criminal proceedings	1	Negligible
Material civil litigations	Nil	Nil
Tax proceedings involving our Directors		
Claims related to direct and indirect taxes	Nil	Nil
Litigation involving our Group Companies		
Outstanding litigation which may have a material impact on our Company	1	106.80

^{*}To the extent ascertainable and quantifiable

For further details of the outstanding litigation proceedings, see "Outstanding Litigation and Other Material Developments" on page 320.

Risk factors

Specific attention of Investors is invited to the section "*Risk Factors*" on page 29. Bidders are advised to read the risk factors carefully before taking an investment decision in the Offer.

Summary of contingent liabilities of our Company

A summary table of contingent liabilities as at September 30, 2021, as per Ind AS 37-Provisions, Contingent Liabilities and Contingent Assets, is set forth below:

(₹ in million)

Particulars	Amount (as at September 30, 2021)
Contingent liability towards pending litigations related to disputed dues of:	
In respect of sales tax	11.56
In respect of stamp duty charges	5.64
In respect other legal matters	3.24
Total	20,44

Related party transactions

A summary of related party transactions entered into by our Company with related parties and as reported in the Restated Financial Statements is set forth below.

(₹ in million)

Particulars	For the six months period ended September 30, 2021	Year ended March 31, 2021	Year ended March 31, 2020	Year ended March 31, 2019
(a) Key managerial personnel compensation				
Short-term benefits@	52.81	89.78	77.90	66.85
(b) Transactions with related parties				
Sale of goods & services*				
Subsidiary Petunt Food Processors Private Limited#	10.58	1.90		
Petunt Food Processors Private Limited#	10.38	1.90	-	-
Entities under control of KMPs				
Mastkin Foods Private Limited	6.50	8.40	13.24	30.20
Basant Vihar Hotel Private Limited	5.50	-	-	
Entities under significant influence of KMPs				
Hanuman Agrofood Private Limited	4.41	_	-	_
Entities under control of relatives of KMPs	2.2			
Haldiram Ethnic Foods Private Limited	2.95	-	-	-
Babaji Snacks Private Limited Haldi Ram Products Private Limited	19.76 1.14	-	4.23	
Haldiram Snacks Private Limited	1.14	0.91	0.01	103.39
Transferring States of Tryang Emilion		0.71	0.01	103.37
Entities under significant influence of				
relatives of KMPs				
S. M. Foods Engineering Private Limited	2.60	-	- 0.21	-
Haldiram Foods International Private Limited	-	-	0.31	-
Relatives of KMPs				
Members of Thadiram Shiv Dayal HUF	93.17	154.80	120.28	133.71
-				
Purchase of goods & services*				
Subsidiary Petunt Food Processors Private Limited#	39.40		_	
Fetunt Food Flocessors Flivate Limited#	39.40		-	
Entities under control of KMPs				
Basant Vihar Hotel Private Limited	15.70	12.82	18.28	14.36
E L. L. L. CKIMD				
Entities under control of relatives of KMPs Haldiram Snacks Private Limited	15.28	46.85	37.82	40.02
Traidirain Shacks I fivate Emilied	13.20	70.03	37.82	70.02
Entities under significant influence of				
relatives of KMPs				
S. M. Foods Engineering Private Limited	9.98	0.33	0.30	- 20
Oam Industries India Private Limited Haldiram Foods International Private Limited	0.25 85.61	0.45 118.83	0.23 105.70	0.20 81.57
Haldiram Foods International Private Limited	83.01	110.03	103.70	81.37
Relatives of KMPs				
Members of Thadiram Shiv Dayal HUF	-	-	3.18	0.61
				·
Firms in which KMPs and their relatives are partners				
Ram Gopal Prem Prakash	-		1.18	0.10
Ajmer Industries LLP	-	-	0.02	0.01
Dividend (VMP)		24.04	27.00	2= ^*
Key Managerial Personnels (KMPs)	-	26.81	27.00	27.00
Shiv Ratan Agarwal HUF Deepak Kumar Agarwal HUF	-	12.24 0.00	12.24 0.00	12.24 0.00
Doopan Rumai rigai wai 1101	_	0.00	0.00	0.00

Particulars	For the six months period ended September 30, 2021	Year ended March 31, 2021	Year ended March 31, 2020	Year ended March 31, 2019
Expenses incurred on behalf of related		•		
parties				
Entities under significant influence of KMPs	1.10			
Hanuman Agrofood Private Limited	1.40	-	-	-
Loan given to related parties				
Entities under control of relatives of KMPs				
Haldi Ram Products Private Limited	-	225.00	-	-
Loan received back from related parties				
Entities under control of relatives of KMPs				
Haldi Ram Products Private Limited	-	225.00	-	-
Interest income on loan given to related parties				
Entities under control of relatives of KMPs				
Haldi Ram Products Private Limited		3.09	-	
Investments				
Entities under significant influence of KMPs				
Hanuman Agrofood Private Limited				
Investment in compulsory convertible debentures (CCD) of Hanuman Agrofood Private Limited	332.50	310.30	226.50	-
Investment in compulsorily convertible preference shares (CCPS) of Hanuman Agrofood Private Limited	-	-	-	1.00
Subsidiary Petunt Food Processors Private Limited#				
Petunt Food Processors Private Limited#				
Investment in optional convertible debentures (OCD) of Petunt Food Processors Private Limited	-	170.71	•	-
Investment in equity shares of Petunt Food Processors Private Limited	-	11.80	-	-
Bikaji Foods (London) Limited#				
Investment in equity instruments of Bikaji	-	-	12.10	-
Foods (London) Limited		2.01		
Sale of Investment in equity instrument of Bikaji Foods (London) Limited	-	2.91	-	-
Compensation to Related Parties				
Relatives of Key managerial personnel				
Pawan Kumar Saraf	0.30	0.60	0.60	-
Ankit Khandelwal	0.30	0.51	0.32	0.50
Indra Devi Gupta	0.25	0.47	0.42	0.39
Don't waid				
Rent paid Key managerial personnel				
Shiv Ratan Agarwal	0.47	0.94	0.94	0.94
Deepak Agarwal	0.36	0.72	0.72	0.72
Sushila Devi Agarwal	0.49	0.98	0.72	0.98
Loan taken from related parties				
Key managerial personnel	15.00			
Shiv Ratan Agarwal	15.00	-	-	-
Deepak Agarwal	26.50	-	-	-

Loon related parties	Particulars	For the six months period ended September 30, 2021	Year ended March 31, 2021	Year ended March 31, 2020	Year ended March 31, 2019
Shir Ratan Agarwal 26.50					
Deepak Agarwal 26.50 - - -					
Employee advance given to related parties Key managerial personnel Shambba Dayal Gupta 0.80			-	-	-
Subambhu Dayal Gipta 0.80 - - -	Deepak Agarwal	26.50	-	-	-
Subambhu Dayal Gipta 0.80 - - -					
Shambhu Dayal Gupta					
Sale of property, plant & equipments Key Managerial Personnel Deepak Agarwal 3.30 Expenses paid on behalf of Company Key managerial personnel Deepak Agarwal - 0.38 10.09 Entity under significant influence of KMPs Hanuman Agrofood Private Limited 0.27 Reimbursement of expenses paid by related party on behalf of Company Key managerial personnel Deepak Agarwal - 0.38 10.09 0.27 Reimbursement of expenses paid by related party on behalf of Company Key managerial personnel Deepak Agarwal - 0.38 10.09 - Reimbursement of expenses paid on behalf of Related Parry Key Managerial Personnel Deepak Agarwal - 0.05 0.05 - Reliated Parry Key Managerial Personnel Shiv Ratan Agarwal - 0.05 0.05 - COUNTSTANDING Balances arising from salesy purchases of goods and services and other transactions with related parties Accounts payables Accounts pa					
Deepak Agarwal	Shambhu Dayal Gupta	0.80	-	-	-
Deepak Agarwal					
Deepak Agarwal					
Expenses paid on behalf of Company Key managerial personnel Decpak Agarwal - 0.38 10.09 - Entity under significant influence of KMPs Hanuman Agrofood Private Limited 0.27 Reimbursement of expenses paid by related party on behalf of Company Key managerial personnel Decpak Agarwal - 0.38 10.09 - 0.27 Reimbursement of expenses paid by related party on behalf of Company Key managerial personnel Decpak Agarwal - 0.38 10.09 - Reimbursement of expenses paid on behalf of Related Party Key Managerial Personnel Shiv Ratan Agarwal - 0.05 - 1 CO Outstanding balances arising from sales/ purchases of goods and services and other transactions The following balances are outstanding at the end of the reporting period in relation to transactions with related parties Accounts payables Key managerial personnel Shiv Ratan Agarwal 0.07					
Deepak Agarwal - 0.38 10.09 -	Deepak Agarwal	-	-	-	3.30
Deepak Agarwal - 0.38 10.09 -					
Deepak Agarwal - 0.38 10.09 -					
Hanuman Agrofood Private Limited					
Hanuman Agrofood Private Limited	Deepak Agarwal	-	0.38	10.09	-
Hanuman Agrofood Private Limited					
Reimbursement of expenses paid by related party on behalf of Company Key managerial personnel Deepak Agarwal Deepak Deepak By Deepa					
Party on behalf of Company	Hanuman Agrofood Private Limited	-	-	-	0.27
Party on behalf of Company					
Deepak Agarwal	Reimbursement of expenses paid by related				
Deepak Agarwal - 0.38 10.09 -	party on behalf of Company				
Reimbursement of expenses paid on behalf of Related Party Key Managerial Personnel Shiv Ratan Agarwal 0.05 (c) Outstanding balances arising from sales/ purchases of goods and services and other transactions The following balances are outstanding at the end of the reporting period in relation to transactions with related parties Accounts payables Key managerial personnel Shiv Ratan Agarwal 0.07 Sushila Devi Agarwal 0.07 Entities under control of KMPs Basant Vihar Hotel Private Limited - 1.50 2.01 - Entities under control of relatives of KMPs Haldiram Snacks Private Limited 2.01 2.04 1.70 0.48 Entities under significant influence of relatives of KMPs Haldiram Foods International Private Limited 2.1.75 7.02 7.61 10.45 Investments Entities under significant influence of KMPs Hanuman Agrofood Private Limited 2.9.13 29.13 29.13 29.13 Entities under significant influence of KMPs Hanuman Agrofood Private Limited 869.30 536.80 226.50 - Investment in compulsory convertible debentures (CCPS) of Hanuman Agrofood Private Limited Investment in compulsory convertible debentures (CCP) of Hanuman Agrofood Private Limited Investment in compulsory convertible debentures (CCP) of Hanuman Agrofood Private Limited Subsidiary	Key managerial personnel				
Related Party Key Managerial Personnel Shiv Ratan Agarwal 0.05 (c) Outstanding balances arising from sales/ purchases of goods and services and other transactions The following balances are outstanding at the end of the reporting period in relation to transactions with related parties Accounts payables Key managerial personnel Shiv Ratan Agarwal - 0.07 Sushila Devi Agarwal - 0.07 Entities under control of KMPs Basant Vihar Hotel Private Limited - 1.50 2.01 Entities under control of relatives of KMPs Haldiram Snacks Private Limited - 2.01 2.04 1.70 0.48 Entities under significant influence of relatives of KMPs Oam Industries India Private Limited - 21.75 7.02 7.61 10.45 Investments Entities under significant influence of KMPs Hanuman Agrofood Private Limited Investment in compulsorily convertible Investment in compulsory convertible Agrofood Private Limited Report Sales Septial Sales Sales Septial Sales Septial Sales Septial Sales Septial Sales Sales Septial Sales Septial Sales Sales Septial Sales Sales Septial Sales Sa	Deepak Agarwal	-	0.38	10.09	ı
Related Party Key Managerial Personnel Shiv Ratan Agarwal 0.05 (c) Outstanding balances arising from sales/ purchases of goods and services and other transactions The following balances are outstanding at the end of the reporting period in relation to transactions with related parties Accounts payables Key managerial personnel Shiv Ratan Agarwal - 0.07 Sushila Devi Agarwal - 0.07 Entities under control of KMPs Basant Vihar Hotel Private Limited - 1.50 2.01 Entities under control of relatives of KMPs Haldiram Snacks Private Limited - 2.01 2.04 1.70 0.48 Entities under significant influence of relatives of KMPs Oam Industries India Private Limited - 21.75 7.02 7.61 10.45 Investments Entities under significant influence of KMPs Hanuman Agrofood Private Limited Investment in compulsorily convertible Investment in compulsory convertible Agrofood Private Limited Report Sales Septial Sales Sales Septial Sales Septial Sales Septial Sales Septial Sales Sales Septial Sales Septial Sales Sales Septial Sales Sales Septial Sales Sa					
Shiv Ratan Agarwal - - 0.05 -	Reimbursement of expenses paid on behalf of				
Shiv Ratan Agarwal 0.05 0.07 0.07 0.07 0.08 0.07 0.08 0.07 0.08 0.07 0.07 0.08 0.07 0.09 0.07 0.09	Related Party				
(c) Outstanding balances arising from sales/ purchases of goods and services and other transactions The following balances are outstanding at the end of the reporting period in relation to transactions with related parties Accounts payables Key managerial personnel Shiv Ratan Agarwal 0.07 Sushila Devi Agarwal 0.07 Entities under control of KMPs Basant Vihar Hotel Private Limited - 1.50 2.01 - Entities under control of relatives of KMPs Haldiram Snacks Private Limited 2.01 2.04 1.70 0.48 Entities under significant influence of relatives of KMPs Oam Industries India Private Limited 0.66 0.75 Haldiram Foods International Private Limited 21.75 7.02 7.61 10.45 Investments Entities under significant influence of KMPs Hanuman Agrofood Private Limited Investment in compulsorily convertible Investment in compulsorily convertible Reference shares (CCPS) of Hanuman Agrofood Private Limited Investment in compulsory convertible Reference shares (CCPS) of Hanuman Agrofood Private Limited Investment in compulsory convertible Reference shares (CCPS) of Hanuman Agrofood Private Limited Subsidiary	Key Managerial Personnel				
The following balances are outstanding at the end of the reporting period in relation to transactions with related parties Accounts payables Key managerial personnel Shiv Ratan Agarwal 0.07 Sushila Devi Agarwal 0.07 Entities under control of KMPs Basant Vihar Hotel Private Limited - 1.50 2.01 - Entities under control of relatives of KMPs Haldiram Snacks Private Limited 2.01 2.04 1.70 0.48 Entities under significant influence of relatives of KMPs Oam Industries India Private Limited 0.66 0.75 Haldiram Foods International Private Limited 21.75 7.02 7.61 10.45 Investments Entities under significant influence of KMPs Hanuman Agrofood Private Limited Investment in compulsorily convertible aprivate Limited Investment in compulsorily convertible aprivate Limited Investment in compulsory convertible aprivate Limited Investment in c	Shiv Ratan Agarwal	-	-	0.05	-
The following balances are outstanding at the end of the reporting period in relation to transactions with related parties Accounts payables Key managerial personnel Shiv Ratan Agarwal 0.07 Sushila Devi Agarwal 0.07 Entities under control of KMPs Basant Vihar Hotel Private Limited - 1.50 2.01 - Entities under control of relatives of KMPs Haldiram Snacks Private Limited 2.01 2.04 1.70 0.48 Entities under significant influence of relatives of KMPs Oam Industries India Private Limited 0.66 0.75 Haldiram Foods International Private Limited 21.75 7.02 7.61 10.45 Investments Entities under significant influence of KMPs Hanuman Agrofood Private Limited Investment in compulsorily convertible aprivate Limited Investment in compulsorily convertible aprivate Limited Investment in compulsory convertible aprivate Limited Investment in c					
Accounts payables Key managerial personnel Shiv Ratan Agarwal O.07 - Sushila Devi Agarwal O.08 - Sushila Devi Agar	(c) Outstanding balances arising from sales/	purchases of goods and s	services and othe	r transactions	
Shiv Ratan Agarwal 0.07 - - - -	The following balances are outstanding at the e	nd of the reporting period	in relation to tran	sactions with re	lated parties
Shiv Ratan Agarwal 0.07 - - -	Accounts payables				
Sushila Devi Agarwal Entities under control of KMPs Basant Vihar Hotel Private Limited Entities under control of relatives of KMPs Haldiram Snacks Private Limited Entities under significant influence of relatives of KMPs Cam Industries India Private Limited Dam Industries India Private Limited Entities under significant influence of relatives of KMPs The significant influence of KMPs Investments Entities under significant influence of KMPs Hanuman Agrofood Private Limited Investment in compulsorily convertible preference shares (CCPS) of Hanuman Agrofood Private Limited Investment in compulsory convertible along the significant influence of KMPs Entities under significant influence of KMPs Hanuman Agrofood Private Limited Investment in compulsory convertible along the significant influence of KMPs Entities under significant influence of KMPs Hanuman Agrofood Private Limited Investment in compulsory convertible along the significant influence of KMPs Entities under significant influence of KMPs Ent	Key managerial personnel				
Entities under control of KMPs Basant Vihar Hotel Private Limited - 1.50 2.01 Entities under control of relatives of KMPs Haldiram Snacks Private Limited 2.01 2.04 1.70 0.48 Entities under significant influence of relatives of KMPs Oam Industries India Private Limited 0.66 0.75 Haldiram Foods International Private Limited 21.75 7.02 7.61 10.45 Investments Entities under significant influence of KMPs Hanuman Agrofood Private Limited Investment in compulsorily convertible 29.13 29.13 29.13 29.13 Investment in compulsory convertible 869.30 536.80 226.50 - Entities under Significant influence of KMPs Hanuman Agrofood Private Limited Investment in compulsory convertible 869.30 536.80 226.50 - Entities under significant influence of KMPs Hanuman Agrofood Private Limited Investment in compulsory convertible 869.30 536.80 226.50 - Entities under control of relatives of KMPs Entities under significant influence of KMPs Hanuman Agrofood Private Limited Entities under significant influence of KMPs Hanuman Agrofood Private Limited Entities under significant influence of KMPs Entities under significant influence of KMPs Hanuman Agrofood Private Limited Entities under significant influence of KMPs Entities under signific	Shiv Ratan Agarwal	0.07	-	-	-
Basant Vihar Hotel Private Limited - 1.50 2.01 - Entities under control of relatives of KMPs Haldiram Snacks Private Limited 2.01 2.04 1.70 0.48 Entities under significant influence of relatives of KMPs Oam Industries India Private Limited 21.75 7.02 7.61 10.45 Investments Entities under significant influence of KMPs Hanuman Agrofood Private Limited Investment in compulsorily convertible private Limited Investment in compulsorily convertible private Limited Investment in compulsory convertible Investment in compulsory convertible Agrofood Private Limited Investment in compulsory convertible Investment	Sushila Devi Agarwal	0.07	-	-	-
Basant Vihar Hotel Private Limited - 1.50 2.01 - Entities under control of relatives of KMPs Haldiram Snacks Private Limited 2.01 2.04 1.70 0.48 Entities under significant influence of relatives of KMPs Oam Industries India Private Limited 21.75 7.02 7.61 10.45 Investments Entities under significant influence of KMPs Hanuman Agrofood Private Limited Investment in compulsorily convertible private Limited Investment in compulsorily convertible private Limited Investment in compulsory convertible Investment in compulsory convertible Agrofood Private Limited Investment in compulsory convertible Investment	-				
Basant Vihar Hotel Private Limited - 1.50 2.01 - Entities under control of relatives of KMPs Haldiram Snacks Private Limited 2.01 2.04 1.70 0.48 Entities under significant influence of relatives of KMPs Oam Industries India Private Limited 21.75 7.02 7.61 10.45 Investments Entities under significant influence of KMPs Hanuman Agrofood Private Limited Investment in compulsorily convertible private Limited Investment in compulsorily convertible private Limited Investment in compulsory convertible Investment in compulsory convertible Agrofood Private Limited Investment in compulsory convertible Investment	Entities under control of KMPs				
Entities under control of relatives of KMPs Haldiram Snacks Private Limited Entities under significant influence of relatives of KMPs Oam Industries India Private Limited Oam Industries India Private Limited Investments Entities under significant influence of KMPs Hanuman Agrofood Private Limited Investment in compulsorily convertible Investment in compulsorily convertible Investment in compulsory convertible		-	1.50	2.01	-
Haldiram Snacks Private Limited Entities under significant influence of relatives of KMPs Oam Industries India Private Limited 10.66 10.75 1-1-1-1-1-1-1-1-1-1-1-1-1-1-1-1-1-1-1-					
Haldiram Snacks Private Limited Entities under significant influence of relatives of KMPs Oam Industries India Private Limited 10.66 10.75 1-1-1-1-1-1-1-1-1-1-1-1-1-1-1-1-1-1-1-	Entities under control of relatives of KMPs				
Oam Industries India Private Limited 0.66 0.75		2.01	2.04	1.70	0.48
Oam Industries India Private Limited 0.66 0.75		-:41			
Oam Industries India Private Limited 0.66 0.75	Entities under significant influence of relatives				
Oam Industries India Private Limited 0.66 0.75 - - Haldiram Foods International Private Limited 21.75 7.02 7.61 10.45 Investments Investments Investments Investment in compulsorily convertible 29.13 <td< td=""><td></td><td></td><td></td><td></td><td></td></td<>					
Haldiram Foods International Private Limited 21.75 7.02 7.61 10.45 Investments Entities under significant influence of KMPs Hanuman Agrofood Private Limited Investment in compulsorily convertible 29.13 29.13 29.13 29.13 29.13 preference shares (CCPS) of Hanuman Agrofood Private Limited Investment in compulsory convertible 869.30 536.80 226.50 - debentures (CCD) of Hanuman Agrofood Private Limited Subsidiary		0.66	0.75	-	-
Investments Entities under significant influence of KMPs Hanuman Agrofood Private Limited Investment in compulsorily convertible 29.13 29.13 29.13 29.13 29.13 preference shares (CCPS) of Hanuman Agrofood Private Limited Investment in compulsory convertible 869.30 536.80 226.50 - debentures (CCD) of Hanuman Agrofood Private Limited Subsidiary				7.61	10.45
Entities under significant influence of KMPs Hanuman Agrofood Private Limited Investment in compulsorily convertible preference shares (CCPS) of Hanuman Agrofood Private Limited Investment in compulsory convertible debentures (CCD) of Hanuman Agrofood Private Limited Subsidiary	ZIIIIV	21.75	,.32	,.01	10.15
Entities under significant influence of KMPs Hanuman Agrofood Private Limited Investment in compulsorily convertible preference shares (CCPS) of Hanuman Agrofood Private Limited Investment in compulsory convertible debentures (CCD) of Hanuman Agrofood Private Limited Subsidiary	Investments				
Hanuman Agrofood Private Limited Investment in compulsorily convertible preference shares (CCPS) of Hanuman Agrofood Private Limited Investment in compulsory convertible debentures (CCD) of Hanuman Agrofood Private Limited Subsidiary					
Investment in compulsorily convertible preference shares (CCPS) of Hanuman Agrofood Private Limited Investment in compulsory convertible debentures (CCD) of Hanuman Agrofood Private Limited Subsidiary 29.13 29.					
preference shares (CCPS) of Hanuman Agrofood Private Limited Investment in compulsory convertible debentures (CCD) of Hanuman Agrofood Private Limited Subsidiary Subsidiary		29 13	29 13	29 13	29 13
Agrofood Private Limited Investment in compulsory convertible debentures (CCD) of Hanuman Agrofood Private Limited Subsidiary		27.13	27.13	27.13	27.13
Investment in compulsory convertible debentures (CCD) of Hanuman Agrofood Private Limited Subsidiary	Agrofood Private Limited				
debentures (CCD) of Hanuman Agrofood Private Limited Subsidiary		869 30	536.80	226 50	_
Private Limited Subsidiary		007.50	230.00	220.30	
Subsidiary					
	Subsidiary				
	Petunt Food Processors Private Limited#				

Particulars	For the six months period ended September 30, 2021	Year ended March 31, 2021	Year ended March 31, 2020	Year ended March 31, 2019
Investment in optional convertible debentures (OCD) of Petunt Food Processors Private Limited	170.71	170.71	-	-
3,779,100 equity shares having face value of INR 10 each fully paid-up in Petunt Foods Processors Private Limited	11.80	11.80	-	-
Bikaji Foods (London) Limited# Investment in equity instrument of Bikaji Foods (London) Limited (at amortised cost and unquoted)	-	9.19	12.10	-
Advances to Vendors Subsidiary				
Petunt Food Processors Private Limited#	9.92	-	-	
Entities under significant influence of relatives of KMPs				
S. M. Foods Engineering Private Limited	5.38	6.06	-	_
Entities under control of KMPs Basant Vihar Hotel Private Limited	0.75	-	-	-
Amounts recoverable for expenses incurred on behalf of related parties				
Hanuman Agrofood Private Limited	1.40	-	-	-
Accounts receivables Subsidiary				
Petunt Food Processors Private Limited#	12.48	1.90	-	-
Relatives of KMPs Members of Thadiram Shiv Dayal HUF	2.96	2.58	1.02	2.67
Entities under control of KMPs Mastkin Foods Private Limited	3.46	3.01	5.98	3.67
Entities under significant influence of KMPs Hanuman Agrofood Private Limited	4.41	-	-	-
Entities under control of relatives of KMPs Haldi Ram Products Private Limited	1.14	0.00	_	
Haldiram Snacks Private Limited Babaji Snacks Private Limited	0.10 1.57	0.10	0.10	0.09
Haldiram Ethnic Foods Private Limited	2.95	-	-	-
Entities under significant influence of relatives KMPs				
S. M. Foods Engineering Private Limited	2.60	-	-	-
Advances to employees				
Key Managerial Personnel Shambhu Dayal Gupta	0.80	-	-	-
Notes				

Note

⁽a) Outstanding balances at the period / year end are unsecured and all balances except investment in Optional Convertible Debentures are interest free. For all the reporting periods, the Group has not recorded any impairment of receivables relating to amounts owed by related parties. This assessment is undertaken each financial year through examining the financial position of the related party and the market in which the related party operates.

⁽b) No amount has been provided as doubtful debts or advances / written off or written back in the year in respect of debts due from/ to above related parties.

	For the six months	Year ended	Year ended	Year ended
Particulars	period ended	March 31,	March 31,	March 31,
	September 30, 2021	2021	2020	2019

⁽c) Key managerial personnel has given personal guarantees to lender for borrowings. Refer to Note 20 of the Restated Financial Statements.

For further details, see "Restated Financial Statements - Related Party Transactions" at page 254.

Financing arrangements

There have been no financing arrangements whereby our Promoters, members of the Promoter Group, our Directors and their relatives have financed the purchase by any other person of securities of our Company during a period of six months immediately preceding the date of this Draft Red Herring Prospectus.

Weighted average price at which Equity Shares were acquired by each of our Promoters and the Selling Shareholders in the one year preceding the date of this Draft Red Herring Prospectus

Our Promoters and Selling Shareholders have not acquired any Equity Shares in the one year preceding the date of this Draft Red Herring Prospectus.

Average cost of acquisition of Equity Shares by our Promoters and the Selling Shareholders

The average cost of acquisition of Equity Shares by our Promoters and the Selling Shareholders, as at the date of this Draft Red Herring Prospectus, is:

Name of Promoter / Selling Shareholder	Number of Equity Shares held	Average cost of acquisition per Equity Share (after sub-division) (in ₹)*
Promoters/ Promoter Selling Shareholders		
Shiv Ratan Agarwal	88,243,200	0.16
Deepak Agarwal	41,405,880	0.14
Shiv Ratan Agarwal (HUF)	61,202,520	0.11
Deepak Agarwal (HUF)	17,460	Nil
Investor Selling Shareholders		
India 2020 Maharaja, Limited	18,166,450	30.85
Intensive Softshare Private Limited	798,240	10.00
IIFL Special Opportunities Fund	4,827,030	125.53
IIFL Special Opportunities Fund – Series 2	3,097,240	125.53
IIFL Special Opportunities Fund – Series 3	1,515,100	125.53
IIFL Special Opportunities Fund – Series 4	4,273,380	125.53
IIFL Special Opportunities Fund – Series 5	3,355,930	125.53
Avendus Future Leaders Fund I	2,431,330	155.81

^{*}As certified by M Surana & Company, Chartered Accountants, by way of their certificate dated February 22, 2022.

Details of price at which the Equity Shares were acquired by each of our Promoters, Promoter Group, the Selling Shareholders and Shareholders entitled with right to nominate directors or any other rights, in the last three years immediately preceding the date of this Draft Red Herring Prospectus

Except as disclosed below, no Equity Shares have been acquired by our Promoters, Promoter Group, the Selling Shareholders and Shareholders entitled with right to nominate directors or any other rights, in the last three years immediately preceding the date of this Draft Red Herring Prospectus.

⁽d) All transactions with these related parties are at arm's length basis and are in ordinary course of business. (All the amounts of transactions and balances disclosed in this note are gross and undiscounted)

⁽e) The Company has provided financial support guarantee to our Subsidiary (namely Petunt Food Processors Private Limited) to meet its current obligation as and when required to continue the operation of such subsidiary company as going concern.

[©] Excluding provision for post-employment benefits / gratuity as a separate actuarial valuation is not available.

^{*}Invoice amount, inclusive of tax.

[#]These transactions got eliminated in Restated Financial Statements and disclosed as per Schedule VI (Para 11(I)(A)(i)(g) of the SEBI ICDR Regulations.

Sr. No.	Name	Date of acquisition	Face value of Equity Shares on the date of acquisition (₹)	Number of Equity Shares acquired	Acquisition price per Equity Share (in ₹)*
1.	Avendus Future Leaders Fund I	May 23, 2019	10	155,605	1,542.37
2.	Avendus Future Leaders Fund I	August 23, 2019	10	69,625	1,581.14
3.	Avendus Future Leaders Fund I	October 18, 2019	10	17,903	1,604.74
4.	Nikita Goyal	April 22, 2021	10	1,500	1,800.00
5.	Lighthouse India Fund III, Limited	August 11, 2021	10	674,207	2,200.44
6.	Lighthouse India III Employee Trust	August 11, 2021	10	7,475	2,200.44
7.	Renu Devi Gopal Agarwal	October 19, 2021	10	250	Nil
8.	Kedar Chand Sandeep Kumar Agarwal HUF	November 10, 2021	10	1,000	2,200.44

^{*}As certified by M Surana & Company, Chartered Accountants, by way of their certificate dated February 22, 2022.

Details of pre-IPO placement

Our Company does not contemplate any fresh issuance of Equity Shares as a pre-IPO placement, from the date of this Draft Red Herring Prospectus till the listing of the Equity Shares.

Issue of Equity Shares for consideration other than cash in the last one year

Our Company has not issued any Equity Shares for consideration other than cash in the one year preceding the date of this Draft Red Herring Prospectus.

Split or consolidation of Equity Shares in the last one year

Except as disclosed below, our Company has not undertaken split or consolidation of its Equity Shares in the one year preceding the date of this Draft Red Herring Prospectus:

Date of Shareholder's resolution	Particulars
October 22, 2021	Each equity share of our Company of face value of ₹ 10 each was split into 10 Equity Shares
	of face value of ₹ 1 each. Pursuant to the corporate action initiated by our Company in this
	regard, the split of Equity Shares was effective from November 22, 2021

For details, see "Capital Structure - Equity Share capital history of our Company" on page 88.

Exemption under securities laws

Our Company has not been granted any exemption from complying with any provisions of securities laws, as on the date of this Draft Red Herring Prospectus.

SECTION II - RISK FACTORS

An investment in equity shares involves a high degree of risk. Investors should carefully consider all the information in the Draft Red Herring Prospectus, including the risks and uncertainties described below, before making an investment in the Equity Shares. The risks described below are not the only ones relevant to us or our Equity Shares, the industry in which we operate or to India and other jurisdictions we operate in. Additional risks and uncertainties, not currently known to us or that we currently do not deem material may also adversely affect our business, results of operations, cash flows and financial condition. If any of the following risks, or other risks that are not currently known or are not currently deemed material, actually occur, our business, results of operations, cash flows and financial condition could be adversely affected, the price of our Equity Shares could decline, and investors may lose all or part of their investment. To the extent the novel coronavirus ("COVID-19") pandemic adversely affects our business and financial results, it may also have the effect of heightening many of the other risks described in this section. In order to obtain a complete understanding of our Company and our business, prospective investors should read this section in conjunction with "Our Business", "Industry Overview", "Management's Discussion and Analysis of Financial Condition and Results of Operations" and "Restated Financial Statements" on pages 133, 116, 271 and 204, respectively, as well as the other financial and statistical information contained in this Draft Red Herring Prospectus. In making an investment decision, prospective investors must rely on their own examination of us and our business and the terms of the Offer including the merits and risks involved.

Prospective investors should consult their tax, financial and legal advisors about the particular consequences of investing in the Offer. Unless specified or quantified in the relevant risk factors below, we are unable to quantify the financial or other impact of any of the risks described in this section. Prospective investors should pay particular attention to the fact that our Company is incorporated under the laws of India and is subject to a legal and regulatory environment, which may differ in certain respects from that of other countries.

This Draft Red Herring Prospectus also contains certain forward-looking statements that involve risks, assumptions, estimates and uncertainties. Our actual results could differ from those anticipated in these forward looking statements as a result of certain factors, including the considerations described below and elsewhere in this Draft Red Herring Prospectus. For further information, see "Forward-Looking Statements" on page 16. Unless otherwise indicated, the financial information included herein is based on our Restated Financial Statements included in this Draft Red Herring Prospectus, which includes (i) the restated standalone financial statements of the Company as at and for the year ended March 31, 2019; and (ii) the restated consolidated financial statements of the Company as at and for the years ended March 31, 2020 and 2021, respectively and as at and for the six months ended September 30, 2021. For further information, see "Restated Financial Statements" on page 204. Unless the context otherwise requires, in this section, references to "we", "us", or "our" refers to Bikaji Foods International Limited on a consolidated basis and references to "the Company" or "our Company" refers to Bikaji Foods International Limited on a standalone basis.

Unless otherwise indicated, industry and market data used in this section has been derived from industry publications, in particular, the report titled "Industry report on savouries, sweets and papad in India" dated February 15, 2022 (the "F&S Report") prepared and issued by Frost & Sullivan (India) Private Limited appointed on October 12, 2021, and exclusively commissioned and paid for by us to understand the industry in which we operate in connection with the Offer. The F&S Report is available on the website of the Company at www.bikaji.com. There are no parts, data or information (which may be relevant for the proposed issue), that has been left out or changed in any manner. Unless otherwise indicated, financial, operational, industry and other related information derived from the F&S Report and included herein with respect to any particular year refers to such information for the relevant calendar year.

Internal Risk Factors

1. The reputation and consumer goodwill associated with our brand are critical for the success of our business. An inability to maintain or enhance the popularity of our "Bikaji" brand may adversely impact our business prospects and financial performance.

We sell all of our products under the *Bikaji* brand and have focused on developing the brand since 1993. Our brand is critical to our business success, and is dependent on our ability to maintain and enhance the popularity of our brand. Our ability to develop the brand and consumer goodwill are dependent on public perception and recognition of product quality, variety of products, market penetration, accessibility of products from retailers, and our marketing and business promotional initiatives. Our marketing efforts currently include appointing Mr.

Amitabh Bachchan as our brand ambassador, advertisement in print, media and social media, product placement and sponsorship of events. Any negative publicity or perception of consumers relating to the quality of our products, range of our product portfolio, pricing strategy etc may adversely impact public perception of our brand. Allegations of low-quality products or misbranding, even when false or unfounded, could tarnish our brand. For example, our Company has received certain notices and intimations from various statutory and regulatory authorities such as the office of designated food inspector/food safety officers under the Food Safety and Standards Act, 2006 and under the erstwhile Prevention of Food Adulteration Act, 1954 (i) declaring our products to be substandard or not conforming to the specifications mentioned in the packaging or adulterated; (ii) alleging misbranding or deficient packaging of our products and around 26 complaints have been filed against our Company which are presently pending before different adjudicatory forums. Some of these complaints have been decided against our Company and penalties have been levied against our Company. For details, see "Outstanding Litigation and Other Material Developments" on page 320. An inability to manage any of the above factors or an inability of our marketing and business promotional initiatives to distinguish and strengthen our brand may adversely impact the value and perception of our brand and consumer goodwill and consequently our business prospects and financial performance.

Due to the extremely competitive nature of the snacks industry in India in which we operate, further enhancing the popularity of our brand may require us to make a substantial investment, including expansion of our distribution network and market penetration, and increase our marketing, advertising and business promotion expenses. In Fiscal 2019, 2020 and 2021, and in the six months ended September 30, 2021, our advertisement expenses which include the cost of engaging our brand ambassador Mr. Amitabh Bachchan, advertisement in print, media and social media, product placement in movies, exhibition and sponsorship of large sports or festive events, were ₹ 145.41 million, ₹ 367.82 million, ₹ 306.38 million and ₹ 81.17 million, and represented 1.62%, 3.43%, 2.34% and 1.06% of our sale of food products, respectively. However, there can be no assurance that any such investments in the future may be successful. Further, our current contract with Mr. Amitabh Bachchan as our brand ambassador is valid until October 24, 2023. In the event, our Company is not able to successfully renegotiate our contract with him, this might have an adverse impact on our business. In addition, to working closely with our brand ambassador, we also pursue movie promotion and co-branding exercises such as our arrangements with various movies as well as on-product pack promotion.

While we have been developing and promoting our brand since inception and will continue to invest in building and maintaining our brand's value in the future to compete effectively, we may not be able to do so successfully or in a cost-effective manner. Further, unauthorized use of our brand name or logo by third parties could adversely affect our reputation, which could in turn adversely affect our business, financial condition, cash flows and results of operations. In the past, we have filed cases against certain third parties for unauthorized use of our brand 'Bikaji' or its design/packaging style in order to protect our interests. Also see – "Any loss of business or potential adverse publicity resulting from spurious or imitation products, could result in loss of goodwill for our products leading to loss of sales, and adversely affect our business, prospects, results of operations and financial condition." on page 48. As our business expands into new markets and regions and as the snacks industry in India becomes increasingly competitive, maintaining and enhancing our brand may become increasingly difficult and expensive. Since we focus on sales of selective products depending on the relative maturity and local preferences in our various markets, we may not be able to focus on, or have the resources to, market all our products. An inability to enhance the visibility of our brand may adversely impact consumer goodwill and brand recall, and consequently our business prospects and financial performance.

2. We are significantly dependent on the sale of our bhujia products. An inability to anticipate and adapt to evolving consumer tastes, preferences and demand for particular products, or ensure product quality or reduction in the demand of our bhujia products may adversely impact demand for our products, brand loyalty and consequently our business prospects and financial performance.

Our future business prospects are dependent on the demand for our products in India and international markets. In addition, our financial performance is significantly dependent on our bhujia products, which represented 32.99%, 32.46%, 35.51% and 36.43% of our sale of food products in Fiscal 2019, 2020 and 2021, and in the six months ended September 30, 2021, respectively. A significant portion of our revenues is also derived from the family pack price point SKUs (i.e. SKUs priced above ₹ 10). Our family pack price point SKUs help us in increasing penetration and target markets where such price point SKUs are the preferred choice. In Fiscal 2019, 2020, 2021 and in the six months ended September 30, 2021, sales of our family pack products (i.e. packs priced at more than ₹ 10) was ₹ 5,430.74 million, ₹ 6,407.36 million, ₹ 8,185.86 million and ₹ 4,646.32 million, respectively, and represented 60.47%, 59.76%, 62.64% and 60.57% of our sale of food products, respectively, in such periods. Amongst our competitors, we are the market leaders in the family pack segment with 63% share of

business coming from SKUs other than ₹ 5 and ₹ 10 packs during Fiscal 2021. (Source: F&S Report) Our current market share in the small pack market including the western snack market is quite low. We cannot assure you that we will increase our market share in the future in the small pack market, in particular western snacks.

Demand for our products depends primarily on consumer-related factors such as regional or locality-based tastes, demographics, consumer confidence in our products as well as evolving consumer tastes and preferences. Consumer preferences in India and our international markets have evolved over the years for both traditional ethnic snacks and western snacks. In addition, consumer perception may also be impacted by preference for healthier and lower calorie dietary options which has become a global trend. We are also subject to the preferences of consumers in Indian and international markets including in relation to the characteristics, ingredient profile and range of our products. The ingredient profile and characteristics of our products are also subject to government policies and regulatory requirements in India and our international markets, and such policies and requirements may change from time to time. The general socio-economic condition in India and our international markets may also impact demand for our products. The tastes and preferences of our consumers may change over time, and we cannot assure you that we will be able to adapt our product portfolio to changes in food trends or shifts in consumer preferences and tastes. Further, the taste of our products may change due to our stringent quality controls, which may impact the demand for our products. We may not be able to introduce new products that are in faster-growing and more profitable categories or reduce our manufacturing of products in categories experiencing consumption declines. Additionally, trends and shifts in consumer preferences and tastes may apply downward pressure on sales and pricing or lead to increased levels of selling and promotional expenses.

Further, consumer preferences in India are shifting towards packed western snacks (Source: F&S Report). In order to cater to this growing demand and increase our market share in packed western snacks, we have entered into agreements on an exclusive basis with third party contract manufacturers in Muzaffarpur (Bihar), Bikaner (Rajasthan), Patna (Bihar) and Kanpur (Uttar Pradesh) for packed western snacks and namkeen keeping proximity to the local markets. However, we cannot assure you that we will be successful in increasing our market share in packed western snacks.

Any of these factors could have a material adverse impact on our financial condition and the results of operations. We may also be required to invest in updated technology and processes to develop products having the desired qualities and characteristics, and continually monitor and adapt to evolving market demand.

3. The current and continuing impact of the COVID-19 pandemic on our business and operations, including its impact on the ability or desire of consumers to purchase our products, may have an adverse effect on our business prospects and future financial performance.

The outbreak of the COVID-19 pandemic and its continuing impact, as well as government measures to reduce the spread of the COVID-19 pandemic, have had a substantial impact on our operations since the last week of March 2020. The impact of the pandemic on our business, operations and financial performance have included and may continue to include the following:

- Temporary shutdown of certain of our manufacturing facilities, including our Bikaner and Mumbai facilities for a few weeks in March and April 2020. Regulatory restrictions relating to the pandemic interrupting our operations may also affect our ability to effectively manage our product inventory.
- Temporary closure of our office and decline in the availability of workforce due to employees contracting the virus, rationalization of the workforce, and restrictions on travel and movement due to lockdowns imposed by various state governments, affecting commute of employees to their places of work.
- Compliance with evolving government regulations, including with respect to social distancing measures
 and sanitization practices. Although we are currently in compliance with such guidelines, any failure in
 the future to fully comply or adhere to the measures and guidelines or any other similar regulations could
 lead to the imposition of penalties, fines or other sanctions, which could have an adverse impact on our
 business.

Additionally, there can be no assurance that we will be able to successfully achieve our expansion strategies in the event of subsequent waves of the pandemic in India that lead to additional restrictive measures or hamper overall economic recovery. For instance, the second wave of the COVID-19 pandemic in India in April and May 2021 led to additional restrictive measures such as lockdowns and curfews in certain parts of India, restricting operations at our manufacturing facilities and exposing our manufacturing personnel to the increased risk of

contagion. Further, while a majority of the eligible population under India's vaccine scheme is now fully vaccinated, the likelihood of subsequent waves of the COVID-19 pandemic in India remains high especially against any new variants of COVID-19, for example, B.1.1.529 (Omicron) variant and we may be subject to further lockdowns or other restrictions in the rest of Fiscal 2022 and beyond. In the event subsequent waves worsen or are not controlled in a timely manner, we may not be able to (i) manage our operations at their full capacity; and (ii) successfully implement our growth strategy. Even though we have taken various initiatives to raise awareness for COVID as well as implemented social distancing and hygiene measures in our manufacturing facilities, we cannot assure you that in the event of another COVID-19 wave additional restrictions will be put back in place or if another lockdown would be re-imposed to control the spread of COVID-19. The impact of the ongoing pandemic cannot be ascertained at this time, and while we cannot currently estimate the duration or future impact of the COVID-19 pandemic on our business or on the Indian or global economy, there is a likelihood that the effects could continue into Fiscal 2022 and beyond.

In addition, if our Key Managerial Personnel or a significant percentage of our workforce is unable to work due to COVID-19 illness, quarantine, limitations on travel or other government restrictions in connection with the COVID-19 pandemic, our operations may be negatively impacted. An outbreak of the COVID-19 pandemic connected to one or more of our manufacturing facilities could also cause negative publicity directed at any of our distributors and cause customers to avoid our products, which could have a material adverse effect on our business, results of operations, financial condition, cash flows, reputation and prospects. Also, see "Restated Financial Statements" on page 204.

4. Any slowdown or interruption to our manufacturing operations or under-utilization of our existing or future manufacturing facilities may have an adverse impact on our business and financial performance.

We have six existing manufacturing facilities, with four facilities located in Bikaner (Rajasthan), one in Guwahati (Assam), one facility in Tumakuru (Tumkur) (Karnataka) held through our subsidiary Petunt Food Processors Private Limited to cater to the southern markets in India that are operated by us. We also have one contract manufacturing unit in Kolkata (West Bengal) for which we have entered into a contract manufacturing agreement on a non-exclusive basis that helps us primarily cater to certain parts of eastern India. In addition, we also have a small facility in Mumbai to manage our Mumbai restaurant sales. We hold 51.22% of the shareholding in our subsidiary, Petunt Food Processors Private Limited. The Tumakuru (Tumkur) manufacturing facility primarily manufactures our western snacks and namkeen and also carries out contract manufacturing activities for third parties.

Any slowdown or interruption to our manufacturing operations or under-utilization of our existing or future manufacturing facilities may have an adverse impact on our business and financial performance. In particular, our business is highly dependent on our manufacturing facility in Karni, Bikaner which currently represents a significant majority of our total manufacturing capacity for bhujia, namkeen and packaged sweets, and is the only manufacturing facility for our bhujia products. Factors that impact operations at our manufacturing facilities, and particularly our Karni, Bikaner facility, include operational risks beyond our control, including power shortages, labour disputes, natural disasters, industrial accidents and compliance with regional and national regulatory requirements. For example, in July 2018, we experienced a fire breakout near inward loading bay of our Karni, Bikaner facility, which resulted in the shutdown of our operations for several days. In addition, future facilities are subject to the abovementioned risks and an added risk of delays in commencing operations. Currently, our manufacturing facilities are underutilised. Our decision to expand our manufacturing capacity is a strategic one due to considerations for business potential, proximity to our core and focus markets, operational efficiencies or cost-saving purposes and may not be profitable in the future, which may adversely impact our business operations and financial condition.

Any breakdown or obsolescence in the equipment in our manufacturing facilities may interrupt our manufacturing process. We also import certain machinery and equipment for our manufacturing facilities and are dependent on experts outside India for any maintenance issues. We may also face challenges to procure replacement equipment for such machinery as such equipment have to be imported which may also result in cost and billing issues with our suppliers. Although we have not in the past experienced any material malfunction of equipment that has impacted our operations, any significant malfunction or breakdown of our equipment in the future may involve high repair and maintenance costs and may cause interruptions to our manufacturing operations. Further, we may also face challenges to procure equipment for our future manufacturing facilities. In addition, planned shutdowns of our facilities for maintenance, statutory inspections and testing may be required, or certain facilities may be shut down for capacity expansion and equipment upgrades.

Certain of our raw materials such as oil and milk are perishable products, and any interruption in our manufacturing operations or the chilling storage facilities may adversely affect the quality of such raw materials. Although routine safety procedures in the operations of our facilities are employed and adequate insurance is maintained by us, our operations may be susceptible to industrial accidents which could result in bodily harm, destruction of property or equipment, environmental damage, manufacturing or delivery delays, or may lead to suspension of our operations and/or imposition of liabilities. Any such accident may result in litigation, the outcome of which is difficult to assess or quantify. The cost to defend such litigation could be significant and negative publicity could arise out of such actions, and may have a negative effect on our business, financial condition and results of operations.

Our manufacturing operations also require an adequate supply of electricity, other fuel and water, the shortage or non-availability of which may adversely affect our operations. While we source most of our electricity requirements from local utilities and our own diesel generator sets, we also require a significant supply of coal and briquette for our boilers. Inadequate electricity, diesel for our generators or coal supply for our boilers could result in interruption or suspension of our manufacturing operations. In particular, any significant increase in cost of diesel and coal could result in an unanticipated increase in manufacturing cost. While we have recently installed a 1,800 kW rooftop solar power plant at our Karni, Bikaner facility, solar power generated at such plant is not adequate for our requirements. We may also be required to make significant investments in securing additional rooftop solar power plants if we are unable to secure adequate electricity, diesel or coal for our other facilities, or if the cost of power, diesel and coal increases significantly. Certain perishable raw materials are also required to be stored at specific temperatures requiring an uninterrupted supply of electricity. Further, we currently source our water requirements from state and municipal corporations and local body water supply where our manufacturing facilities are located. In the case of our manufacturing facility located at Karni, we are sourcing groundwater as per approvals granted by Central Ground Water Authority. For the majority of the portfolio of products that we manufacture, our water requirement is minimal, mainly for the processing of raw materials, sanitation, air-conditioning and firefighting purposes. However, there can be no assurance that such supply will not be adversely impacted in the future. Any failure on our part to obtain alternate sources of electricity, fuel or water, in a timely manner, and at an acceptable cost, may cause a slowdown or interruption to our manufacturing process and have an adverse effect on our business, financial condition and results of operations.

5. Our proposed capacity expansion plans relating to our manufacturing facility and proposed contract manufacturing facilities are subject to the risk of unanticipated delays in implementation and cost overruns.

We have made and intend to continue making investments to expand the capacity of our manufacturing facilities to aid our growth efforts and consolidate our pan-India presence. Further, we have also invested in debt instruments of some of our third party contract manufacturers. For details, see "- We have made investments in debt instruments that are not secured." on page 47. We also intend to operationalise five additional manufacturing facilities, of which one in Rajasthan will be owned and operated by us and will manufacture our frozen snacks and sweets products, and for the remaining four manufacturing facilities in Rajasthan, Bihar and Uttar Pradesh, we have entered into contract manufacturing agreements for the manufacture of namkeen and western snacks. For Fiscal 2019, 2020 and 2021 and for the six months ended September 30, 2021, additions to property, plant and equipment and intangible assets were ₹ 1,071.06 million, ₹ 419.72 million, ₹ 510.12 million and ₹ 270.51 million, in Fiscal 2019, 2020 and 2021, and in the six months ended September 30, 2021, respectively, to expand the capacity of our manufacturing facilities which represented 11.93 %, 3.91%, 3.90% and 3.53% of our sale of food products, respectively, in such periods.

As we continue our growth by constructing new manufacturing facility, entering into agreements with third party contract manufacturers and introducing new products, we may encounter regulatory, personnel and other difficulties that may increase our expenses, which could delay our plans or impair our ability to become profitable in these areas. Problems that could adversely affect our expansion plans include labour shortages, issues with procurement of equipment or machinery, increased costs of equipment or manpower, inadequate performance of the equipment and machinery installed in our manufacturing facilities and the contract manufacturing facilities, delays in completion, defects in design or construction of our future manufacturing facilities and the third party contract manufacturing facilities, the possibility of unanticipated future regulatory restrictions, delays in receiving governmental, statutory and other regulatory approvals, incremental preoperating expenses, taxes and duties, interest and finance charges, working capital margin, environment and ecology costs and other external factors which may not be within the control of our management including any issues with third-party contract manufacturers. There can be no assurance that the proposed capacity additions

and expansions will be completed as planned or on schedule, and if they are not completed in a timely manner, or at all, our budgeted costs and investments in the contract manufacturing facilities may be insufficient to meet our proposed capital expenditure requirements. Further, the estimated schedule completion date of the contract manufacturing facilities are based on estimates of the relevant third party contractor and we cannot assure you that such third party contract manufacturing facilities will start production on schedule. If our actual capital expenditures significantly exceed our budgets, or even if our budgets were sufficient to cover these projects, we may not be able to achieve the intended economic benefits of these projects, which in turn may materially and adversely affect our financial condition, results of operations, cash flows, and prospects. Although we have not experienced any cost overruns in the past, we cannot assure you that we will not experience cost overruns in relation to our proposed manufacturing facilities in the future. The proposed expansion by setting up new manufacturing facility in Karni, Bikaner will require us to obtain various approvals. There can be no assurance that we will be able to obtain these registrations and approvals in a timely manner or at all. There can be no assurance that such plans will be successfully implemented or completed or that if completed, they will result in the anticipated growth in our revenues or improvement in the results of operations we anticipate from the implementation of such initiatives. In addition, the installed capacities at our manufacturing facilities was not fully utilised in Fiscal 2019, 2020 and 2021 and in the six months ended September 30, 2021.

We cannot assure you that we will be able to completely utilize, in part or full, the proposed expansion of the installed capacities of our manufacturing facilities as well as the contract manufacturing facilities. Our projected requirements for infrastructure investments may also vary from actual levels if anticipated sales growth does not materialize or varies significantly from our projections. Such investments are generally long term in nature and it is possible that investments may not generate the expected returns due to changes in the marketplace. Significant changes from our expected returns on manufacturing facility equipment, technology support systems and supply chain infrastructure investments could adversely affect our results of operations, cash flows and financial condition. For details, see "Our Business - Production Capacity and Capacity Utilisation" on page 150.

Further, one of our Group Company, Hanuman Agrofood Private Limited ("Hanuman Agrofood") could not commence the commercial production of its manufacturing facility located at Bikaner which is under construction on the land allotted to it by Rajasthan State Industrial Development and Investment Corporation ("RIICO") on preferential basis. The land in question was cancelled by the unit officer of RIICO pursuant to its letter dated November 25, 2019. Aggrieved by this, Hanuman Agrofood filed an appeal dated January 13, 2020 before the chairman of RIICO ("Chairman, RIICO") requesting the cancellation order to be quashed. However, the Chairman, RIICO upheld the cancellation order. Thereafter, Hanuman Agrofood filed another appeal dated September 18, 2020 before the Infrastructure Development Committee. The matter is currently pending. For details, see "Outstanding Litigation and Other Material Developments - Litigation involving our Group Company" on page 325. Since the Company has made substantial investments in Hanuman Agrofood in the form of compulsory convertible debentures and compulsory convertible preference shares and some of the products of the Company are proposed to be manufactured in this facility for which we have entered into an exclusive contract manufacturing agreement, any delay in implementation of the plant by Hanuman Agrofood will have an adverse impact on the business of the Company. Also, see "Our Business - Our Business Operations - Our Manufacturing Facilities - Proposed owned and contract manufacturing facilities" on page 152." Further, under the terms of the debt documentation with Hanuman Agrofood, we have the option of early conversion of the compulsory convertible debentures and compulsory convertible preference shares after commencement of commercial production date. Further, if the appeal made by the Hanuman Agrofood is dismissed and the land allotment is cancelled, we will suffer substantial losses on our investments made in Hanuman Agrofood. For further details, see "Group Companies – Business interest of Group Companies" on page 202.

Our projected requirements for infrastructure investments may also vary from actual levels if anticipated sales growth does not materialize or varies significantly from our projections. Such investments are generally long term in nature and it is possible that investments may not generate the expected returns due to changes in the marketplace. Significant changes from our expected returns on manufacturing facility equipment, technology support systems and supply chain infrastructure investments could adversely affect our results of operations, cash flows and financial condition.

6. Information relating to our production capacities and the historical capacity utilization of our manufacturing facilities included in this Draft Red Herring Prospectus is based on various assumptions and estimates and future production and capacity utilization may vary.

The information relating to the estimated annual installed capacity and the average estimated annual available capacity of our manufacturing facilities included in this Draft Red Herring Prospectus are based on various assumptions and estimates of our management that have been taken into account by the chartered engineer in the calculation of our capacity. These assumptions and estimates include the standard capacity calculation practice of Indian food snacks industry after examining the installed capacity, calculations and explanations provided by our management, the period during which the facility operates in a year, availability of raw ingredients, expected utilization levels, estimated downtime resulting from scheduled maintenance activities, assumptions relating to unscheduled breakdowns, as well as expected operational efficiencies. Actual production levels and capacity utilization rates may therefore vary significantly from the estimated annual installed capacity and the average estimated annual available capacity information of our facilities. Undue reliance should therefore not be placed on our capacity information or historical capacity utilization information for our existing facilities included in this Draft Red Herring Prospectus. Further, average estimated annual available capacity has been calculated on the basis of the estimated daily available capacity for the relevant periods, as certified by Dhananjay Diwakar Purandare, Chartered Engineer pursuant to certificate dated February 22, 2022. Please note that average estimated annual available capacity of a manufacturing facility in a relevant fiscal period as discussed above may vary from the estimated annual installed capacity in such relevant fiscal period, as the average estimated annual available capacity takes into account adjustments for actual scheduled and unscheduled downtime during such period. These assumptions and estimates may vary significantly from the assumptions or estimates taken into account by other snacks manufacturing companies in calculating the estimated annual installed capacities of their manufacturing facilities. Further, we are unable to present the average estimated annual capacity for hand-made papad as it is prepared through job-work, and therefore capacity information cannot be calculated and presented. Hence, we have only included the capacity utilization for machine made papad. In addition, we are unable to present the average estimated annual installed capacity for our other products category due to the nature of and the range of products included in our other products category. For details, see "Our Business - Production Capacity and Capacity Utilisation" on page 150.

7. Any contamination or deterioration of our products could result in legal liability, damage our reputation and adversely affect our business prospects and financial performance.

We are subject to various contamination-related risks which typically affect the FMCG industry, including product tampering; relatively short shelf life of certain of our products; improper storage of our products and raw materials; adulteration of our products with any substance unfit for human consumption; labelling and packaging errors; inferior quality raw materials; non-compliance with food safety and quality control standards; cross-contamination of products during manufacturing; as well as wastage of products during manufacturing or transportation.

Our products may contain undetected quality issues, especially when first introduced or when new products are developed, resulting from the product development or manufacture of the product or raw materials used in the product. While we have implemented stringent quality control procedures at our own and contract manufacturing facilities, including inspection of raw materials procured and monitoring of the manufacturing process of handmade papad, there can be no assurance that our quality control procedures will be adequate or will not fail, or that the quality tests and inspections conducted by us will be accurate at all times.

Any actual or alleged contamination or deterioration of our products, whether deliberate or accidental, could result in legal liability, damage to our reputation and may adversely affect our business prospects and consequently our financial performance. The risk of contamination or deterioration exists at each stage of the manufacturing cycle, including during the production, storage and delivery of raw materials, packaging, storage and delivery to our distributors and the storage and shelving of our products by our superstockists, distributors and end retailers until final consumption by consumers. While we follow stringent quality control processes and quality standards at each stage of the manufacturing cycle, there can be no assurance that our products will not be contaminated or suffer deterioration. We also employ third-party transportation providers to deliver our manufactured products to our various superstockists and direct distributors. Further, there can be no assurance that contamination of our raw materials or products will not occur during the transportation, manufacturing, distribution and sales processes due to reasons unknown to us or beyond our control. If our products or raw materials are found to be spoilt, contaminated, tampered with, incorrectly labelled or reported to be associated with any such incidents, we may be forced to recall our products from the market and we could incur criminal or civil liability for any adverse medical condition or other damage resulting from consumption of such products, which we may not be able to fully recover from our suppliers or insurance coverages. We may also be subject to liabilities arising out of such violations under the provisions of the erstwhile Prevention of Food Adulteration Act, 1954 ("PFA Act") and Food Safety and Standards Act, 2006 ("FSS Act") along with relevant rules and regulations. For example, our Company has received certain notices and intimations from various statutory and regulatory authorities such as the office of designated food inspector/food safety officers under the Food Safety and Standards Act, 2006 and under the erstwhile Prevention of Food Adulteration Act, 1954 (i) declaring our products to be substandard or not conforming to the specifications mentioned in the packaging or adulterated; (ii) alleging misbranding or deficient packaging of our products and around 26 complaints have been filed against our Company which are presently pending before different adjudicatory forums. Some of these complaints have been decided against our Company and penalties have been levied against our Company. For details, see "Outstanding Litigation and Other Material Developments" on page 320. We cannot assure you that we will not be subject to any future legal proceedings under the FSS Act. We may be also subject to legal proceedings under Export (Quality Control and Inspection) Act, 1963, Consumer Protection Act, 2019 and the rules framed thereunder.

Further, contamination of any of our products could also subject us to product liability claims, adverse publicity and government scrutiny, investigation or intervention, product return, resulting in increased costs and any of these events could have a material and adverse impact on our reputation, business, financial condition, cash flows, results of operations and prospects. Although historically we have not experienced any significant product liability claims or similar allegations against us or our products, there can be no assurance that there will not be any such claims or allegations in the future which could materially and adversely affect our business and financial performance or lead to civil and criminal liability or other penalties. Any negative claim against us, even if meritless or unsuccessful, could divert our management's attention and other resources from other business concerns, which may adversely affect our business and results of operations. Any such event may have a material adverse effect on our reputation, business, financial condition, cash flows, results of operations and prospects.

8. An inability to expand or effectively manage our growing superstockist and distributor network, or any disruptions in our distribution chain may have an adverse effect on our business prospects and financial performance.

Our business is significantly dependent on our distribution network comprising of superstockists and direct distributors as well as indirect distributors that work with our superstockists, who distribute our products to end retailers. For details in relation to region wise split of our distribution network, see "Our Business - Distribution Network and Infrastructure" on page 155. Our ability to manufacture, transport, and sell our products is critical to our success. Any disputes with our superstockists and direct distributors, including disputes regarding pricing or performance, could adversely affect our ability to supply products to the end retailers and consequently our customers and could materially and adversely affect our product sales, financial condition, and results of operations. In addition, any damage or disruption to our supply chain, including third-party manufacturing or transportation and distribution capabilities, due to weather, natural disaster, fire or explosion, terrorism, pandemics, strikes, government action, or other reasons beyond our control or the control of our superstockists or direct distributors, could impair our ability to manufacture or sell our products, particularly impacting our exports to international markets as a rise in freight costs may impact our business or financial results. Failure to take adequate steps to mitigate the likelihood or potential impact of such events or to effectively manage such events if they occur could adversely affect our business or financial results. For example, due to COVID-19 delays and closures, the average cost of containers to export products have increased our freight costs. We expect that the freight rates will continue to reach new highs and will remain above their pre-pandemic levels in the longer term.

As of September 30, 2021, we had five depots, 43 superstockists, 438 direct and 1,644 indirect distributors that work with our superstockists, located across 22 states and three union territories in India managed by our on ground sales team comprising of 121 employees. Our ability to expand and grow our product reach significantly depends on the reach and effective management of our distribution network. We continuously seek to increase the penetration of our products by appointing new superstockists and direct distributors to ensure a wide distribution network targeted at different consumer groups and regions. We cannot assure you that we will be able to successfully identify or appoint new superstockists or direct distributors, maintain and strengthen our relationships with our existing superstockists and direct distributors, or manage our distribution network. There can also be no assurance that our superstockists will be able to successfully identify or appoint new indirect distributors, maintain and strengthen their and our relationships with existing and new indirect distributors, or effectively manage the supply chain through their respective distribution arrangements with our indirect distributors.

As we rely on our superstockists, direct distributors and indirect distributors (appointed by our sales team and superstockists) for most of our sales, any one of the following events could adversely impact or result in a decrease in our sale of food products and consequently impact our financial performance:

• failure to renew agreements with our superstockists and direct distributors or failure to renew such agreements at favourable terms;

- failure to maintain relationships with our existing superstockists and direct distributors, and failure by our superstockists to maintain relationships with distributors appointed by them;
- failure to establish relationships with new superstockists and direct distributors, on favorable terms or at all:
- inability to timely identify and appoint additional or replacement superstockists or distributors on loss of one or more of our superstockists or distributors;
- reduction, delay or cancellation of orders from our superstockists or distributors; and
- disruption in delivery of our products by our superstockists and/or distributors.

We may not be able to compete successfully against larger and better-funded distribution networks of some of our current or future competitors. If the terms offered to such superstockists and distributors by our competitors are more favourable than those offered by us or our superstockists or direct distributors, our superstockists and distributors may decline to distribute our products and terminate their arrangements with us or the relevant superstockist and direct distributor. We cannot assure you that we will not lose any of our superstockists or distributors to our competitors, which would result in losing some or all of our favorable arrangements with such superstockists and direct distributors and may result in the termination of our relationships with such superstockists and direct distributors.

Alternately, if our superstockists and distributors are not able to maintain a strong network of end retailers, our products may not attain as much reach as our competitors in the market and we may lose customers and thereby our market share. Further, we may be unable to engage alternative superstockists and direct distributors or our superstockists and direct distributors may be unable to engage alternative indirect distributors in a timely fashion, or at all, which may lead to a decline in the sales of our products and adversely affect our business prospects and financial performance. We have entered into long-term contractual arrangements with our superstockists and direct distributors which include terms relating to the commercial arrangement, process for execution of purchase orders through our dealer management system. While these superstockist and direct distributor agreements include terms that require them to distribute our products exclusively and that they may not engage in other competing business during the term of such agreements and one year following termination thereof, there can be no assurance that such superstockists and direct distributors will abide by such terms or that we will be able to ensure compliance by them of such terms. In addition, we may have limited control over the arrangements entered into between our superstockists and the indirect distributors and consequently the operations of our indirect distributors.

Further, due to changing customer preference, after the COVID-19 impact, certain of our direct and indirect distributors have entered into contracts with e-commerce platforms. These e-commerce platforms may offer discounts on our products on their platform for customer acquisition resulting in products being sold at a lower price than normal distribution channels. Any such activity will directly impact our traditional distribution channel. Our Company may not be able to control these tie-ups which might result in losing our distributors. Further, our continuous focus on selling our products directly through our websites and e-commerce platforms may further result in us losing our traditional distributors and retailers since customers may prefer buying products directly from websites rather than visiting retail channels.

Further, there can be no assurance that we will be successful in detecting any non-compliance by our direct distributors or superstockists with the provisions of their agreements with us, or by indirect distributors of the terms of their respective arrangements, if any, with superstockists. Non-compliance by our super stockists or distributors could, among other things, negatively affect our brand, demand for our products and our relationships with other superstockists and distributors. Furthermore, if the sales volumes of our products to our consumers are not maintained at satisfactory levels or if super stockists or distributor's orders fail to track end-consumer demand, our distributors may not place orders for new products from us, may decrease the quantity of their usual orders or may seek discounts on the purchase price. The occurrence of any of these factors could result in a significant decrease in the sales volume of our products and therefore adversely affect our financial condition, cash flows and results of operations.

9. We rely on a limited number of super-stockists and direct distributors for a portion of our revenue from operations. Significant decrease in revenue from any of those super-stockists may adversely affect our business, results of operations and financial condition.

A portion of our revenues from operations is derived from a limited number of super-stockists and distributors. In Fiscal 2019, 2020 and 2021 and for the six months ended September 30, 2021, our Company had two super-stockist, which contributed more than 10.00% of our sale of food products. Such customers/super-stockists

contributed 20.80%, 21.39%, 21.76% and 23.95%, respectively of our total sale of food products in such periods. Our arrangements with such super-stockists prohibit them to work on any other assignment other than with our Company without our prior permission. However, we cannot assure you that we will continue to do the same quantity of business with these super-stockists in the future. A significant decrease in business from such super-stockists may materially and adversely affect our business, results of operations and financial condition. Also see "- An inability to expand or effectively manage our growing superstockist and distributor network, or any disruptions in our distribution chain may have an adverse effect on our business prospects and financial performance." on page 36.

10. Inadequate or interrupted supply and price fluctuation of our raw materials and packaging materials could adversely affect our business, results of operations, cash flows, profitability and financial condition.

Manufacturing quantity and cost of our products are dependent on our ability to source raw materials and packaging materials at acceptable prices and maintain a stable and sufficient supply of our major raw materials. Our key raw materials include various pulses and flours, oils, spices, seasonings and dairy products, and our major packaging materials include laminates, tin cans and cardboard boxes. Our cost of materials consumed in total, including the cost of raw materials and packing material consumed, constituted 69.92%, 67.23%, 69.57% and 73.88% of our sale of food products in Fiscal 2019, 2020, 2021 and in the six months ended September 30, 2021, respectively. The raw materials we use are subject to price volatility and unavailability caused by external conditions, such as commodity price fluctuations within India and globally, weather conditions, supply and demand dynamics, logistics and processing costs, our bargaining power with the suppliers, inflation and governmental regulations and policies. We have, in the past, experienced disruption in the supply of certain of our raw ingredients and as such, commodity price increases may result in unexpected increases in prices of our raw ingredients and packaging material costs. For example, recently, we have faced challenges particularly regarding our procurement of particular raw ingredients due to reasons out of our control, like price escalation of palm oil. While we are not directly importing these raw materials, the change in global prices makes a significant impact on the prices of these commodities from our raw materials source, which we may not be able to pass on to the consumers and which would correspondingly affect our various margins and financial condition. If we are unable to manage these costs or to increase the prices of our products to offset these increased costs, our margins, cash flows and overall profitability may be adversely affected.

Our business is also dependent on suppliers of our raw materials. We do not enter into long term supply arrangements for our raw materials, *i.e.*, arrangements which are valid for more than 12 (twelve) months. If any of the key suppliers of our raw materials fail for any reason to deliver raw materials in a timely manner or at all, it may affect our ability to manage our inventory levels, manufacture of relevant products, and ability to supply such products to end retailers. This may also result in an increase in our procurement costs which we may or may not be able to pass on to our customers. Further, there can be no assurance that we will be able to effectively manage relationships with our existing or new suppliers or that we will be able to enter into arrangements with new suppliers at attractive terms or at all. If we fail to successfully leverage our existing and new relationships with suppliers, our business and financial performance could be adversely affected.

11. We rely on third-party transportation providers for both procurement of our raw materials and distribution of our products. Any failure by any of our transportation providers to deliver our raw materials or our products on time, or in good condition, or at all, may adversely affect our business, financial condition and results of operations.

We depend on various forms of transportation to either receive raw materials for our manufacturing purposes or to deliver the finished products to our superstockists, distributors and other parties, including for export sales. For these purposes, we typically use third-party transportation providers. Further, we undertake our export activities from Nhava Sheva Port, Mumbai to which our products are delivered primarily through road transport from our manufacturing facilities and thereafter exported. We are therefore significantly dependent on transportation and logistics companies that we engage with.

The disruption of transportation services due to natural factors such as weather conditions particularly during monsoon or flood seasons, or man-made factors such as strikes, accidents, or other inadequacies in the transportation infrastructure, or any other factor that could impair the ability of our suppliers to deliver raw materials to us and our ability to deliver our products to our superstockists and distributors and their ability to deliver products to the end retailer in a timely manner, which may adversely affect our sale of food products. Such raw materials and our products may be lost, damaged or deteriorated and contaminated due to improper handling,

negligence, transport strike or accidents or any other *force majeure* events which may not be within our control. Additionally, if we lose one or more of our third-party transportation providers, there can be no assurance that we will be able to find new or alternative third-party transportation providers at all, or at terms as favourable as those which we have in force with our current partners.

Further, our third-party transportation providers may not carry adequate insurance coverage and therefore, any losses that may arise during the transportation process may have to be claimed under our marine insurance policy. There can be no assurance that we will receive compensation for any such claims in full amount in a timely manner or at all, and consequently, any such loss may adversely affect our business, financial condition and results of operations.

12. We may not be able to derive the desired benefits from our product development efforts.

We currently operate under a single brand wherein we sell a variety of products. Our competitiveness is dependent on our ability to develop new products and more efficient manufacturing capabilities. We place significant emphasis on research and development, in particular, to improve the quality of our products and expand our new product offerings, which we believe are factors crucial for our future growth and prospects. For example, our western snacks products are the result of our product development initiatives. However, despite our experience in operating in the ethnic snacks market, we cannot assure you that we will be able to grow our market share in the packed western snacks market or our western snack products will be commercialized in accordance with customer preferences.

Further, there can be no assurance that our newly developed products will achieve commercial success. Even if such products can be successfully commercialised, there is no guarantee that they will be accepted widely by the market. In addition, we cannot assure you that our existing or potential competitors will not develop products which are similar or superior to our products. It is often difficult to project the time frame for developing new products and the duration of market demand for these products, there is a substantial risk that we may have to abandon a potential product that is no longer commercially viable, even after we have invested significant resources in the research and development of such product.

13. Termination of our agreements in relation to the contract manufacturing facilities may adversely affect our business, results of operations and financial condition.

A part of our manufacturing operations are dependent on contract manufacturing facilities. We have engaged one contract manufacturing facility in Kolkata, West Bengal which manufactures our western snacks according to agreed purchase orders executed between us. In Fiscal 2019, 2020 and 2021, and in the six months ended September 30, 2021, the sale of food products from western snacks manufactured by the contract manufacturing facility represented 1.05%, 1.12%, 1.36% and 1.72% of our sale of food products, respectively. Further, the Company has also entered into agreements on an exclusive basis for four additional contract manufacturing facilities at Kanpur (Uttar Pradesh), Muzaffarpur (Bihar), Patna (Bihar) and Bikaner (Rajasthan) for the manufacture of namkeen and western snacks.

Although a majority of our revenue is generated from the sale of products manufactured at our owned manufacturing facilities, we also generate considerable revenue from the third party contract manufacturer. Any non-renewal or termination of our agreement with these contract manufacturing facilities could adversely affect our growth strategy, and may adversely affect our manufacturing, sales and financial performance. In such circumstances, if we are unable to find a suitable replacement of another contract manufacturing facility in the same region or are unable to enter into new contract manufacturing agreements at attractive terms or at all, there can be no assurance that we will be able to ensure timely supply of products to markets served by such contract manufacturing facilities, we may lose market share in such regions, which could adversely impact our business prospects and financial performance.

14. Our business is manpower intensive. Our business may be adversely affected by work stoppages, increased wage demands by our employees, or an increase in minimum wages across various states, and if we are unable to engage new employees at commercially attractive terms.

Our operations are manpower intensive and we are dependent on our manufacturing staff for a significant portion of our operations. As of September 30, 2021, we (including our subsidiary) had 3,203 committed staff base on our payroll. For details, see "Our Business – Human Resource" on page 159. The success of our operations depends on the availability of and maintaining good relationships with our workforce. Shortage of skilled

personnel or disruptions caused by disagreements with employees could have an adverse effect on our business and the results of operations. While we have never experienced any major disruptions in our business operations due to disputes or other problems with our work force in the past, there can be no assurance that we will not experience any such disruption in the future. Such disruptions may adversely affect our business and results of operations and may also divert the management's attention and result in increased costs.

Our success also depends on our ability to attract, hire, train and retain skilled manufacturing personnel. Due to our facilities' remote locations, it is challenging for us to hire skilled managerial or professional staff from metro cities. An inability to recruit, train and retain suitably qualified and skilled personnel could adversely impact our reputation, business prospects and results of operations. As we expand our business network, we will need experienced manpower that has knowledge of the local market, or technical knowledge to operate machinery such that our operations can be perpetuated. We have faced increasing competition for management and skilled personnel with significant knowledge and experience in the FMCG sector in India. As of September 30, 2021, we are supported by 3,203 committed staff base on our payroll out of which 442 are employees (excluding skilled and unskilled labours) and 2,761 are skilled and unskilled labours. In Fiscal 2019, 2020 and 2021 and in the six months ended September 30, 2021, the attrition rate of our employees (excluding skilled and unskilled labours) was at 35.76%, 18.23%, 17.42% and 11.12%, respectively. We have implemented ESOP Schemes to attract new employees to our Company and retain our existing employees in the Company. However, we cannot assure you that attrition rates for our employees, particularly our manufacturing personnel, will not increase.

A significant increase in our employee attrition rate could also result in decreased operational efficiencies and productivity, loss of market knowledge and customer relationships, and an increase in recruitment and training costs, thereby materially and adversely affecting our business, results of operations and financial condition. We cannot assure you that we will be able to find or hire personnel with the necessary experience or expertise to operate our machinery in our existing manufacturing facilities or new facilities that we are proposing to be commissioned. In the event that we are unable to hire people with the necessary knowledge or expertise, our business may be severely disrupted, financial condition and results of operations may be adversely affected.

While we consider our current labour relations to be good, and we have measures in place aimed at maintaining balanced employee relations, for example, a majority of our migrant workers stayed with us during the COVID-19 pandemic and worked in our manufacturing facilities, there can be no assurance that we will not experience future disruptions in our operations due to disputes, strikes, work stoppages, work slow-downs or lockouts at our manufacturing facilities. Although we have not experienced any material labour unrest, we cannot assure you that we will not experience disruptions in work or our retail operations due to disputes or other problems with our work force, which may adversely affect our ability to continue our business operations. Any labour unrest directed against us, could directly or indirectly prevent or hinder our normal operating activities, and, if not resolved in a timely manner, could lead to disruptions in our operations.

During periods of shortages in labour, we may not be able to manufacture our products according to our previously determined time frames, at our previously estimated product costs, or at all, which may adversely affect our business, results of operations, cash flows and reputation. Moreover, since a majority of our manufacturing workers are migrant workers, we are subject to stringent labour laws, and any violation of these laws may lead regulators or other authorities to order a suspension of certain or all of our operations. Any of the foregoing may adversely affect our business and the results of operations. We have one pending litigation in relation to the alleged unlawful dismissal of an employee which is pending before the Labour Commissioner, Bikaner.

We engage with third party independent contractors who in turn help produce *papads* manually through women from the nearby areas in the Bikaner District, which is then sold under our brand. Further, we engage third-party service providers and contractors for the performance of certain functions, such as shipment, security agencies and logistics. We are hence responsible for any payments to be made to such persons or companies. Any requirement to fund their wage requirements may have an adverse impact on our results of operations and our financial condition. Furthermore, the contract manufacturers with whom we work to manufacture our products could seek to organise. We may also be subject to increasing manpower costs in India, which would directly impact our employee costs and consequently, on our margins. Further, the minimum wage laws in India may be amended leading to upward revisions in the minimum wages payable in one or more states in which we currently operate or are planning to expand to. We may need to increase compensation and other benefits in order to attract and retain key personnel in the future and that may materially affect our costs and profitability. We cannot assure you that as we continue to grow our business in the future, our employee costs coupled with operating expenses will not significantly increase.

15. A portion of our revenue is dependent on our exports to our international customers. Any decline in our revenue from exports or an inability to comply with or otherwise fulfil the requirements of our international distributors, end retailers or consumers may adversely affect our revenues, result of operations and financial condition.

We are a leading exporter of Indian ethnic snacks, sweets, frozen food besides savouries from India. (Source: F&S Report) In Fiscal 2019, 2020, 2021 and in the six months ended September 30, 2021, we had exported our products to 22, 29, 31 and 35 countries, respectively. Our revenue from operations outside India were ₹ 369.04 million, ₹ 460.23 million, ₹ 664.57 million and ₹ 353.17 million respectively, and accounted for 4.11%, 4.29%, 5.09% and 4.60% of our sale of food products in the stated periods respectively. As a result, our operations are impacted by various risks inherent in international sales and operations, including currency exchange rate fluctuations, regional economic or political uncertainty, container prices, currency exchange controls, differing domestic and foreign customs, tariffs and taxes, current and changing regulatory environments, coordinating and interacting with local representatives and counterparties to fully understand local business and regulatory requirements, governmental bans or restrictions, maintaining high food safety standard and liabilities arising out of compliance requirements under food safety standards under various geographies, risks related to the enforceability of legal agreements and judgments in foreign countries availability of government subsidies or other incentives that benefit competitors in their local markets that are not available to us, competition from local players, withdrawal of services by shipping lines to specific countries, and loss or damage of goods in transit.

In case of disputes arising out of non-compliance with purchase orders, we may be subject to jurisdictions other than India. Although there have been no such instances of non-compliances in the past, there can be no assurance that any proceedings, if initiated, will be determined in our favour, and it may become unfeasible for our Company to manage such litigation or obtain enforcement of awards made in such suits. Decisions in any such proceedings may be adverse to our interests and our failure to successfully defend such claims may have a material adverse effect on our business, financial condition and results of operations. We may also incur significant litigation costs as a result of pursuing any such dispute resolution mechanisms outside India.

We seek to increase our presence in our existing export markets as well as expand our geographical footprint to access a more diversified customer base across various geographies as part of our expansion strategy. We intend to explore and increase our product penetration in select export markets, such as North America, the Middle East and Asia Pacific. While we expect expansion into our existing and new export markets, there can be no assurance that our expansion plans will be realized successfully. If we are unable to effectively manage our global markets and few or all of the abovementioned risks, or if we enter into new markets where we do not have local knowledge and resources, we may be unable to grow or maintain our sales and profitability which may have a material adverse impact on our business, financial condition and results of operations.

16. Our inability to effectively manage our growth or implement our growth strategies may have a material adverse effect on our business prospects and future financial performance.

We have experienced growth in our financial performance over the past three years. Our sale of food products increased from ₹ 8,980.82 million in Fiscal 2019 to ₹ 13,069.10 million in Fiscal 2021, at a CAGR of 20.63% and was ₹ 7,670.61 million in the six months ended September 30, 2021. Our EBITDA increased from ₹ 932.71 million in Fiscal 2019 to ₹ 1,447.65 million in Fiscal 2021, at a CAGR of 24.58%, and was ₹ 716.72 million in the six months ended September 30, 2021. Our EBITDA margin was 10.35%, 8.80%, 11.04% and 9.29% in Fiscal 2019, 2020 and 2021, and in the six months ended September 30, 2021, respectively. As a result of significant expansion, our business and organization have become, and are expected to continue to become, considerably more complex. This requires us to adapt continuously to meet the needs of our growing business and could expose us to a number of factors that may negatively impact our business, financial condition and results of operations.

While we have built information technology, governance frameworks and operational management systems to manage our business operations and to support our future growth at the manufacturing facilities and corporate level, in the future, in particular, our success will depend on our ability to adapt continuously to meet the needs of our growing business, in particular, to:

maintain and develop a consistent and strong brand identity and further develop our brand strength across
a growing organization and an increasing number of markets, especially in light of our expansion and
new products;

- ensure safe movement and storage of inventory;
- source, at appropriate prices, the amount of raw materials required for increased manufacturing;
- attract and retain experienced, high quality management and other key employees;
- identify potential new markets and suitable locations for our manufacturing facilities as well as obtaining leases for our new manufacturing facilities on commercially attractive terms;
- efficiently manage international operations, including by acquiring an expertise of specific international markets where we expand with respect to customer preferences and regulatory concerns;
- respond to increasing competition from competitors in the existing markets we cover as well as new markets we may enter in the future; and
- respond to regional preferences in snacks and changing customer demands.

We may not be able to adequately respond to any of the foregoing factors or otherwise manage our significant growth which could negatively impact our business, financial condition and results of operations.

The success of our business will depend greatly on our ability to effectively implement our business and growth strategy. Our growth strategies include implementing distinctive growth strategies for our core markets, focus markets and other markets, establishing strategically located new manufacturing facilities to pursue growth in our focus and other markets, usage of advanced technology to further optimise our operations, and further strengthening our brand. For further information, see "Our Business – Business Strategies" on page 142.

We intend to (i) increase our market share and strengthen our leadership position in our core states of Rajasthan, Assam and Bihar; (ii) grow the sales of our products to customers through expanding our distribution network in our focus markets which we have identified as Uttar Pradesh, Punjab, Haryana and Delhi in north India, in Karnataka and Telangana in south India; and (iii) establish the superstockist distribution network in other markets including different cities and states in India.

Our ability to expand in these states and markets may be impacted by various factors, including controlling our operating or investment costs, effectively managing our internal supply chain and manufacturing processes, and other business and competitive uncertainties and factors beyond our control such as a shift in customer preferences or a slowdown in the global economic and market conditions, resulting in a decline for our products, infrastructure and logistical challenges, our lack of familiarity with the local culture and tastes, legal regulations and economic conditions in new markets, language barriers, and the lack of brand recognition and reputation. In addition, we could face challenges from global competitors and incumbent local organised and unorganised players in our industry, who may have stronger and more established operations and may have advantages over us in terms of product diversity, pricing and local knowledge, among other factors. However, there can be no assurance that our future growth strategy will be successful or that we will be able to continue to expand further, or at the same rate.

Our business growth could also be a strain on our resources. Our ability to manage our future growth will depend on our ability to continue to implement and improve operational, financial and management systems on a timely basis and to expand, train, motivate and manage our personnel. There can be no assurance that our personnel, systems, procedures and controls will be adequate to support our future growth. Failure to effectively manage our expansion may lead to increased costs and reduced profitability and may adversely affect our growth prospects. Our inability to manage our business and implement our growth strategy could have a material adverse effect on our business, financial condition and profitability.

17. Some of our corporate records are not traceable.

Certain of our Company's corporate records/ regulatory filings are not traceable such as return of allotment, certified copy of the resolution of the meetings of the Shareholders and Board of Directors and other corporate records required to be filed with the RoC in relation to the allotment dated March 28, 1998. For further details, see "Capital Structure – Equity Share capital history of our Company" on page 88. Certain disclosures in this Draft Red Herring Prospectus in relation to such untraceable records have been made in reliance on other supporting documents available in our records, including the resolutions passed/noting made by the Board or Shareholders in their meetings. Despite having conducted a search of our records and a search in the records of the RoC for some of the untraceable documents, we have not been able to retrieve the aforementioned documents. We cannot assure you that the relevant corporate records will become available in the future, that regulatory proceedings or actions will not be initiated against us in the future, or that we will not be subject to any penalty imposed by the competent regulatory authority (including the RoC) in this respect.

18. There may have been certain instances of non-compliances and alleged non-compliances with respect to certain regulatory filings for corporate actions taken by our Company in the past. Consequently, we may be subject to regulatory actions and penalties for any such past or future non-compliance and our business, financial condition and reputation may be adversely affected.

There may have been certain procedural instance of lapses such as delays in filings/ non-filing of forms, non-compliance with procedural requirements for allotment of non-voting shares and variation of rights of such shares, and factual errors in our corporate records, in relation to certain corporate actions taken by our Company in the past. This may subject us to regulatory actions and/or penalties which may adversely affect our business, financial condition and reputation. For example, in 2019, the RoC had initiated proceedings against us and our directors for non-compliance with the provisions related to Corporate Social Responsibility under the Companies Act, and a minimum compounding penalty was levied on us. Additionally, the RBI, by way of its letter dated November 12, 2021, inter alia had noted a delay in filing the form FC-GPR with respect to the investment made by Lighthouse India Fund III, Limited in our Company and levied a late submission fee on our Company which was later reduced for reasons given by our Company in its response. The matter is currently pending and our Company may not be able to obtain the full waiver or a decision in our favour which could divert management time and attention and consume financial resources. While we have not been subject to any penalties in respect of certain previous violations, there can be no assurance that we would not be subject to such penalties or fines in the future. Further, there can be no assurance that there will be no delays or non-compliances with the filing of certain documents in the future.

19. We have incurred indebtedness and are yet to obtain consent from one of our lenders, and an inability to comply with repayment and other covenants in our financing agreements could adversely affect our business and financial condition.

We have entered into agreements with certain banks for short-term and long terms facilities. As of September 30, 2021, we had total borrowings of ₹ 1,067.28 million, certain of which contain restrictive covenants, including requirements that we obtain consent from the lenders prior to undertaking certain matters including altering our capital structure, further issuance of any shares, effecting any scheme of amalgamation or reconstruction, changing the management and dilution of Promoters' shareholding, and creation of security. Further, in terms of security, we are required to create a mortgage or charge over our movable properties. We may also be required to furnish additional security if required by our lenders. Additionally, we are required to, among others, maintain the prescribed debt coverage ratio, net total debt, and fixed asset coverage ratio. There can be no assurance that we will be able to comply with these financial or other covenants at all times or that we will be able to obtain the consent necessary to take the actions that we believe are required to operate and grow our business.

Further, we are susceptible to changes in interest rates and the risks arising therefrom. Certain of our financing agreements provide for interest at variable rates with a provision for the periodic resetting of interest rates. Further, under certain of our financing agreements, the lenders are entitled to charge the applicable rate of interest, which is a combination of a base rate that depends upon the policies of the RBI and a contractually agreed spread, and in the event of an adverse change in our Company's credit risk rating.

Our Company sought to obtain the relevant consent in relation to the Offer, from the respective lenders in advance of the date of this Draft Red Herring Prospectus. While we have made application for obtaining consents from State Bank of India, HDFC Bank Limited and Citi Bank to permit the Offer, however, as of the date of this Draft Red Herring Prospectus, we are yet to receive approval from the State Bank of India. Our Company intends to obtain the necessary consents in relation to the Offer from State Bank of India prior to the filing of the Red Herring Prospectus with the RoC. Undertaking the Offer without obtaining such consent would be in contravention of the conditions contained in the facility agreements and would constitute a default under such agreements.

20. We sell some of our products through direct arrangements with retail chains in India and in markets outside India where our products are exported. If we are not able to maintain such relationships or increase the share of shelf space or add products to these retail chains, it may have an adverse effect on our results of operations and financial condition.

Our business is significantly dependent on our superstockists and direct distributors as well as indirect distributors that work with our superstockists, who distribute our products to end retailers. However, we also enter into direct arrangements with retail chains in India and in markets outside India to reduce dependence on our superstockists and distributors. Such direct arrangements provide certain benefits to us, for example, better

shelf space for our products in these retail chains. If we are not able to maintain such relationships or increase the share of shelf space or add our products to these retail chains or increase our coverage of more retail chains in India, it may have an adverse effect on our results of operations and financial condition.

21. We have in the past entered into related party transactions and may continue to do so in the future, which may potentially involve conflicts of interest with the equity shareholders.

We have entered into transactions with related parties in the past and from, time to time, we may enter into related party transactions in the future. These transactions principally include remuneration or benefits to executive Directors and Key Managerial Personnel. While all such transactions have been conducted on an arm's length basis, in accordance with the Companies Act and other applicable regulations pertaining to the evaluation and approval of such transactions and all related party transactions that we may enter into post-listing, will be subject to Board or Shareholder approval, as necessary under the Companies Act and the SEBI Listing Regulations, in the interest of the Company and its minority Shareholders and in compliance with the SEBI Listing Regulations. Further, it is likely that we may enter into additional related party transactions in the future. Such related party transactions may potentially involve conflicts of interest.

In Fiscal 2019, 2020 and 2021 and in the six months ended September 30, 2021, the aggregate amount of such related party transactions was ₹ 518.36 million, ₹ 684.74 million, ₹ 1,427.90 million, and ₹ 785.52 million respectively. The percentage of the aggregate value of such related party transactions to our revenue from operations in Fiscal 2019, 2020 and 2021 and in the six months ended September 30, 2021 was 5.75%, 6.37%, 10.89% and 10.18%, respectively. For further information on our related party transactions, see "Restated Financial Statements – Related party disclosure - Note 36" on page 253.

22. The loss of certain independent certification and accreditation of our products and the manufacturing practices that we have adopted could harm our business.

We rely on independent certification of our products and must comply with the requirements of independent organizations or certification authorities including our Halal certification, EIC approval for milk-products processing, BRC Global Standards for Food Safety and APEDA approval for peanut-based products processing. We could lose the certifications and accreditations for certain of our products if we are not able to adhere to the quality standards and specifications required under such certifications and accreditations. The loss of any independent certification and manufacturing practices may restrict our ability to export our products outside India, which could have a material adverse effect on our reputation, business, financial condition and results of operations.

23. An inability to comply with food safety laws, environmental laws and other applicable regulations in relation to our manufacturing facilities may adversely affect our business, financial condition and results of operations.

Our business operations, in particular our day-to-day manufacturing operations are subject to a broad range of health, safety and environmental laws and regulations, and violations of these laws and regulations can result in fines, penalties or litigation, which may adversely affect our business, financial condition and results of operations. For instance, the provisions of the Food Safety and Standards Act, 2006 ("FSS Act") and all rules, regulations and subsidiary legislation are applicable to us and our products, which sets forth scientific standards for articles of food and to regulate their manufacture, storage, distribution, sale and import to ensure availability of safe and wholesome food for human consumption and requirements relating to the license and registration of food. Contravention of the requirement to obtain a license or carry a business without obtaining a license under the FSS Act is punishable with imprisonment for a period of up to three years in ordinary cases and beyond three years in special cases, along with fines. Subsequent contraventions are punishable with twice the punishment during the first conviction and higher monetary and other penalties including cancellation of license. To remain compliant with all laws and regulations that apply to our operations and products, we may be required in the future to modify our operations or make capital improvements. For details, see "Key Regulations and Policies in India" on page 161.

We are also subject to laws and Government regulations, including in relation to safety, health and environmental protection. These laws and regulations include the Environmental Protection Act 1986, the Air (Prevention and Control of Pollution) Act 1981 (the "Air Act"), the Water (Prevention and Control of Pollution) Act, 1974 (the "Water Act") and other regulations promulgated by the Ministry of Environment and the pollution control boards of the relevant states. These environmental protection laws and regulations impose controls on air and water

discharge, noise levels, storage handling, employee exposure to hazardous substances and other such aspects of our manufacturing. In particular, there have been multiple rounds of regulatory changes with regards to packaging material and the use of plastics in packaging and obligations imposed on us to appoint an authorised agency to collect the plastic packets of food products sold to the end consumer. There can be no assurance that there will not be future changes in the regulatory framework concerning this area of manufacturing, which may cause commercial and operational challenges to our Company. Correspondingly, there can be no assurance that we will not be in violation of these regulations in the future even though in the past, we have not been subject to any such violations. However, in the future, if we fail to meet environmental requirements, we may be subject to administrative, civil and criminal proceedings by Government entities, as well as civil proceedings by environmental groups and other individuals, which could result in substantial fines and penalties against us as well as revocation of approvals and permits and orders that could limit or halt our operations.

Additionally, we export our products to various overseas markets including North America, Europe, the Middle East, Africa, and the Asia Pacific. As such, our maintenance of quality control and standards are customarily expected, and compliance with food safety laws of the relevant jurisdictions is required. Our inability to maintain such standards such as Halal certification, EIC approval for milk-products processing, BRC Global Standards for Food Safety and APEDA approval for peanut-based products processing and non-compliance of jurisdictional food safety laws may impact our business, financial condition and results of operations. For details, see "Business – Quality Control" on page 154.

There can be no assurance that such non-compliance will not occur and regulatory actions including injunction orders will not be taken or passed against us. We have been involved in certain litigation or proceeding in the past, and we may become involved in any such litigation or proceedings relating to food safety or environmental matters in the future, which could divert management time and attention, consume financial resources, cause operational delays or result in a shutdown of our manufacturing facilities. For details, see "Outstanding Litigation and Other Material Developments" on page 320. No assurance can be given that we will be successful in all, or any, of such proceedings. Further, the loss or shutdown of our operations over an extended period of time, clean-up and remediation costs, as well as damages, other liabilities and related litigation, could adversely affect our business, financial condition and results of operations.

24. Failure to obtain or renew approvals, licenses, registrations and permits to operate our business in a timely manner, or at all, may adversely affect our business, financial condition, cash flows and results of operations.

We are required to obtain certain approvals, registrations, permissions and licenses from regulatory authorities, to carry out/ undertake our operations. These approvals, licenses, registrations and permissions may be subject to numerous conditions. If we fail to obtain some or all of these approvals or licenses, or renewals thereof, in a timely manner or at all, or if we fail to comply with applicable conditions or it is claimed that we have breached any such conditions, our license or permission for carrying on a particular activity may be suspended or cancelled and we may not be able to carry on such activity, which could adversely affect our business, results of operations, cash flows and financial condition. Some of our approvals may have expired in the ordinary course of business, for which we have made applications with the relevant authorities which are pending as of the date of this Draft Red Herring Prospectus. These include renewal applications made for fire no-objection certificate for our manufacturing facilities located at Bichhwal, Rajasthan. The consent to establish for our Mumbai facility is also under renewal process. For further information on the nature of approvals and licenses required for our business, see "Government and Other Approvals" on page 327. In addition, we have and may need to in the future, apply for certain additional approvals, including the renewal of approvals, which may expire from time to time.

There is no assurance that such approvals and licenses will be granted or renewed in a timely manner or at all by the relevant governmental or regulatory authorities. Failure to obtain or renew such approvals and licenses in a timely manner would make our operations non-compliant with applicable laws and may result in the imposition of penalties by relevant authorities, and may also prevent us from carrying out our business. Our licenses and approvals are subject to various conditions, including periodic renewal and maintenance standards. Any actual or alleged failure on our part to comply with the terms and conditions of such regulatory licenses and registrations could expose us to legal action, compliance costs or liabilities, or could affect our ability to continue to operate at the locations or in the manner in which we have been operating thus far.

25. Our Company, Subsidiary, Promoters, Directors and Group Companies are or may be involved in certain legal and regulatory proceedings. Any adverse decision in such proceedings may have a material adverse effect on our business, financial condition, cash flows and results of operations.

There are outstanding legal and regulatory proceedings involving our Company, its Subsidiary, Promoters, Directors and Group Companies which are pending at different levels of adjudication before various courts, tribunals and other authorities. Such proceedings could divert the management's time and attention and consume financial resources in their defence or prosecution. The amounts claimed in these proceedings have been disclosed to the extent that such amounts are ascertainable and quantifiable and include amounts claimed jointly and severally, as applicable. Any unfavourable decision in connection with such proceedings, individually or in the aggregate, could adversely affect our reputation, business, financial condition and results of operations. The summary of such outstanding material legal and regulatory proceedings as on the date of this Draft Red Herring Prospectus is set out below:

Criminal proceedings Section S	Towns of Duncas diams	Number of	Amount involved*
Proceedings against our Company 26	Type of Proceedings	outstanding cases	(₹ in million)
Criminal proceedings Actions taken by statutory or regulatory authorities 25 Not quantifiable Actions taken by statutory or regulatory authorities 5 Not quantifiable Proceedings by our Company Material civil litigations Nil Nil Criminal proceedings Tax proceedings involving our Company Claims related to direct and indirect taxes 4 11.56 Litigation involving our Subsidiary Proceedings against our Subsidiary Criminal proceedings Nil	Litigation involving our Company		
Actions taken by statutory or regulatory authorities 5 Not quantifiable Material civil litigations 5 Not quantifiable Proceedings by our Company Material civil litigations Nil	Proceedings against our Company		
Material civil litigations 5 Not quantifiable Proceedings by our Company Material civil litigations Nil Nil Criminal proceedings 3 Not quantifiable Tax proceedings involving our Company Claims related to direct and indirect taxes 4 11.56 Litigation involving our Subsidiary Proceedings against our Subsidiary Criminal proceedings Nil Nil Actions taken by statutory or regulatory authorities Nil Nil Nil Nil Nil Nil Nil Nil Nil Proceedings by our Subsidiary Criminal proceedings Nil	Criminal proceedings	26	Not quantifiable
Proceedings by our Company Material civil litigations Nil Nil Nil	Actions taken by statutory or regulatory authorities	25	Not quantifiable
Material civil litigations Nil Nil Criminal proceedings 3 Not quantifiable Tax proceedings involving our Company Claims related to direct and indirect taxes 4 11.56 Litigation involving our Subsidiary Proceedings against our Subsidiary Criminal proceedings Nil Nil Actions taken by statutory or regulatory authorities Nil Nil Material civil litigations Nil Nil Nil Nil Material civil litigations Nil Nil Material civil litigations Nil Nil Tax proceedings involving our Subsidiary Claims related to direct and indirect taxes Nil Nil Litigation involving our Promoters Proceedings against our Promoters Criminal proceedings Not quantifiable Actions taken by statutory or regulatory authorities 2 Not quantifiable Disciplinary actions including penalties imposed by SEBI Nil Ni	Material civil litigations	5	Not quantifiable
Criminal proceedings involving our Company Claims related to direct and indirect taxes 4 11.56 Litigation involving our Subsidiary Proceedings against our Subsidiary Criminal proceedings Mil Nil Nil Nil Nil Nil Nil Nil Nil Nil N	Proceedings by our Company		
Tax proceedings involving our Company Claims related to direct and indirect taxes	Material civil litigations	Nil	Nil
Claims related to direct and indirect taxes	Criminal proceedings	3	Not quantifiable
Litigation involving our Subsidiary Proceedings against our Subsidiary Criminal proceedings Nil Nil Nil Actions taken by statutory or regulatory authorities Nil Nil Nil Material civil litigations Proceedings by our Subsidiary Criminal proceedings Nil Nil Nil Material civil litigations Nil Nil Nil Litigation involving our Subsidiary Claims related to direct and indirect taxes Nil Nil Nil Litigation involving our Promoters Proceedings against our Promoters Criminal proceedings S Not quantifiable Actions taken by statutory or regulatory authorities Disciplinary actions including penalties imposed by SEBI Nil Nil or stock exchanges against our Promoters in the last five financial years. Material civil litigations Material civil litigations Nil Nil Proceedings by our Promoters Criminal proceedings 1 Negligible Material civil litigations Nil Nil Tax proceedings involving our Promoter Claims related to direct and indirect taxe Nil Nil Titigation involving our Directors Proceedings against our Directors Criminal proceedings 5 Not quantifiable Actions taken by statutory or regulatory authorities 2 Not quantifiable Material civil litigations Nil Nil Nil Nil Nil Nil Nil Nil	Tax proceedings involving our Company		
Proceedings against our Subsidiary Criminal proceedings	Claims related to direct and indirect taxes	4	11.56
Criminal proceedings Nil Nil Actions taken by statutory or regulatory authorities Nil Nil Material civil litigations Nil Nil Proceedings by our Subsidiary Criminal proceedings Nil Nil Material civil litigations Nil Nil Material civil litigations Nil Nil Tax proceedings involving our Subsidiary Claims related to direct and indirect taxes Nil Nil Litigation involving our Promoters Proceedings against our Promoters Criminal proceedings Actions taken by statutory or regulatory authorities 2 Not quantifiable Actions taken by statutory or regulatory authorities 2 Not quantifiable Disciplinary actions including penalties imposed by SEBI Nil Nil Or stock exchanges against our Promoters in the last five financial years. Material civil litigations Nil Nil Proceedings by our Promoters Criminal proceedings 1 Negligible Material civil litigations Nil Nil Tax proceedings involving our Promoter Claims related to direct and indirect taxes Nil Nil Tax proceedings involving our Promoter Claims related to direct and indirect taxes Nil Nil Litigation involving our Directors Proceedings against our Directors Criminal proceedings 5 Not quantifiable Actions taken by statutory or regulatory authorities 2 Not quantifiable Actions taken by statutory or regulatory authorities 2 Not quantifiable Material civil litigations Nil Nil Proceedings by our Directors Criminal proceedings Nil Nil Proceedings by our Directors Criminal proceedings Nil Nil Proceedings by our Directors Criminal proceedings Nil Nil Proceedings by our Directors	Litigation involving our Subsidiary		
Actions taken by statutory or regulatory authorities Nil Nil Nil Nil Material civil litigations Nil Nil Nil Nil Nil Proceedings by our Subsidiary Criminal proceedings Nil	Proceedings against our Subsidiary		
Material civil litigations Nil Nil Proceedings by our Subsidiary Criminal proceedings Nil Nil Material civil litigations Nil Nil Material civil litigations Nil Nil Tax proceedings involving our Subsidiary Claims related to direct and indirect taxes Nil Nil Litigation involving our Promoters Proceedings against our Promoters Criminal proceedings 5 Not quantifiable Actions taken by statutory or regulatory authorities 2 Not quantifiable Disciplinary actions including penalties imposed by SEBI Nil Nil or stock exchanges against our Promoters in the last five financial years. Criminal proceedings Nil Nil Proceedings by our Promoters Criminal proceedings Nil Nil Tax proceedings by our Promoter Claims related to direct and indirect taxes Nil Nil Litigation involving our Promoter Claims related to direct and indirect taxes Nil Nil Litigation involving our Directors Proceedings against our Directors Criminal proceedings 5 Not quantifiable Actions taken by statutory or regulatory authorities 2 Not quantifiable Actions taken by statutory or regulatory authorities 2 Not quantifiable Actions taken by statutory or regulatory authorities 2 Not quantifiable Actions taken by statutory or regulatory authorities Nil Nil Proceedings by our Directors Criminal proceedings Nil Nil Proceedings by our Directors Criminal proceedings Nil Nil Proceedings by our Directors	Criminal proceedings	Nil	Nil
Proceedings by our Subsidiary Criminal proceedings	Actions taken by statutory or regulatory authorities	Nil	Nil
Criminal proceedings Nil Nil Material civil litigations Nil Nil Tax proceedings involving our Subsidiary Claims related to direct and indirect taxes Nil Nil Litigation involving our Promoters Proceedings against our Promoters Criminal proceedings Actions taken by statutory or regulatory authorities 2 Not quantifiable Nil Nil Nil Nil Nil Nil Nil Nil Nil Proceedings against our Promoters in the last five financial years. Criminal proceedings 1 Negligible Material civil litigations Nil Nil Nil Nil Proceedings by our Promoters Criminal proceedings 1 Negligible Material civil litigations Nil Nil Nil Nil Tax proceedings involving our Promoter Claims related to direct and indirect taxes Nil Nil Litigation involving our Directors Criminal proceedings 5 Not quantifiable Actions taken by statutory or regulatory authorities 2 Not quantifiable Actions taken by statutory or regulatory authorities 2 Not quantifiable Material civil litigations Nil Nil Proceedings by our Directors Criminal proceedings 1 Negligible	Material civil litigations	Nil	Nil
Material civil litigations Nil Nil Tax proceedings involving our Subsidiary Claims related to direct and indirect taxes Nil Nil Litigation involving our Promoters Proceedings against our Promoters Criminal proceedings 5 Not quantifiable Actions taken by statutory or regulatory authorities 2 Not quantifiable Disciplinary actions including penalties imposed by SEBI Nil Nil Or stock exchanges against our Promoters in the last five financial years. Material civil litigations Nil Nil Nil Proceedings by our Promoters Criminal proceedings 1 Negligible Material civil litigations Nil Nil Nil Tax proceedings involving our Promoter Claims related to direct and indirect taxes Nil Nil Litigation involving our Directors Proceedings against our Directors Criminal proceedings 5 Not quantifiable Actions taken by statutory or regulatory authorities 2 Not quantifiable Material civil litigations Nil Nil Nil Proceedings by our Directors Criminal proceedings 1 Negligible	Proceedings by our Subsidiary		
Tax proceedings involving our Subsidiary Claims related to direct and indirect taxes Nil Nil Litigation involving our Promoters Proceedings against our Promoters Criminal proceedings 5 Not quantifiable Actions taken by statutory or regulatory authorities 2 Not quantifiable Disciplinary actions including penalties imposed by SEBI Nil Nil or stock exchanges against our Promoters in the last five financial years. Material civil litigations Nil Nil Proceedings by our Promoters Criminal proceedings 1 Negligible Material civil litigations Nil Nil Nil Nil Litigation involving our Promoter Claims related to direct and indirect taxes Nil Nil Litigation involving our Directors Proceedings against our Directors Criminal proceedings 5 Not quantifiable Actions taken by statutory or regulatory authorities 2 Not quantifiable Actions taken by statutory or regulatory authorities 2 Not quantifiable Material civil litigations Nil Nil Proceedings by our Directors Criminal proceedings 5 Not quantifiable Actions taken by statutory or regulatory authorities 2 Not quantifiable Material civil litigations Nil Nil Proceedings by our Directors Criminal proceedings Nil Nil Proceedings by our Directors	Criminal proceedings	Nil	Nil
Claims related to direct and indirect taxes Nil Nil Litigation involving our Promoters Proceedings against our Promoters Criminal proceedings 5 Not quantifiable Actions taken by statutory or regulatory authorities 2 Not quantifiable Disciplinary actions including penalties imposed by SEBI Nil Nil or stock exchanges against our Promoters in the last five financial years. Material civil litigations Nil Nil Proceedings by our Promoters Criminal proceedings 1 Negligible Material civil litigations Nil Nil Tax proceedings involving our Promoter Claims related to direct and indirect taxes Nil Nil Litigation involving our Directors Proceedings against our Directors Criminal proceedings 5 Not quantifiable Actions taken by statutory or regulatory authorities 2 Not quantifiable Material civil litigations Nil Nil Proceedings by our Directors Criminal proceedings 1 Negligible Material civil litigations Nil Nil Proceedings by our Directors Criminal proceedings 1 Negligible	Material civil litigations	Nil	Nil
Litigation involving our Promoters Proceedings against our Promoters Criminal proceedings 5 Not quantifiable Actions taken by statutory or regulatory authorities 2 Not quantifiable Disciplinary actions including penalties imposed by SEBI or stock exchanges against our Promoters in the last five financial years. Material civil litigations Nil Nil Nil Nil Nil Proceedings by our Promoters Criminal proceedings 1 Negligible Material civil litigations Nil	Tax proceedings involving our Subsidiary		
Proceedings against our Promoters Criminal proceedings 5 Not quantifiable Actions taken by statutory or regulatory authorities 2 Not quantifiable Disciplinary actions including penalties imposed by SEBI or stock exchanges against our Promoters in the last five financial years. Nil Nil Material civil litigations Nil Nil Proceedings by our Promoters Criminal proceedings 1 Negligible Material civil litigations Nil Nil Tax proceedings involving our Promoter Claims related to direct and indirect taxes Nil Nil Litigation involving our Directors Proceedings against our Directors Criminal proceedings 5 Not quantifiable Actions taken by statutory or regulatory authorities 2 Not quantifiable Material civil litigations Nil Nil Proceedings by our Directors Nil Nil Criminal proceedings 1 Negligible	Claims related to direct and indirect taxes	Nil	Nil
Criminal proceedings 5 Not quantifiable Actions taken by statutory or regulatory authorities 2 Not quantifiable Disciplinary actions including penalties imposed by SEBI or stock exchanges against our Promoters in the last five financial years. Material civil litigations Nil	Litigation involving our Promoters		
Actions taken by statutory or regulatory authorities Disciplinary actions including penalties imposed by SEBI or stock exchanges against our Promoters in the last five financial years. Material civil litigations Material civil litigations Nil	Proceedings against our Promoters		
Disciplinary actions including penalties imposed by SEBI or stock exchanges against our Promoters in the last five financial years. Material civil litigations Nil Nil Nil Nil Proceedings by our Promoters Criminal proceedings 1 Negligible Material civil litigations Nil Nil Nil Nil Nil Tax proceedings involving our Promoter Claims related to direct and indirect taxes Nil Nil Nil Nil Litigation involving our Directors Proceedings against our Directors Criminal proceedings S Not quantifiable Actions taken by statutory or regulatory authorities 2 Not quantifiable Material civil litigations Nil Nil Nil Proceedings by our Directors Criminal proceedings S Nil	Criminal proceedings	5	Not quantifiable
or stock exchanges against our Promoters in the last five financial years. Material civil litigations Nil Nil Nil Nil Proceedings by our Promoters Criminal proceedings 1 Negligible Material civil litigations Nil Nil Nil Nil Nil Tax proceedings involving our Promoter Claims related to direct and indirect taxes Nil Nil Nil Nil Litigation involving our Directors Proceedings against our Directors Criminal proceedings 5 Not quantifiable Actions taken by statutory or regulatory authorities 2 Not quantifiable Material civil litigations Nil Nil Nil Proceedings by our Directors Criminal proceedings 1 Negligible	Actions taken by statutory or regulatory authorities	2	Not quantifiable
financial years. Material civil litigations Proceedings by our Promoters Criminal proceedings Material civil litigations Mil Negligible Material civil litigations Nil Nil Tax proceedings involving our Promoter Claims related to direct and indirect taxes Nil Nil Litigation involving our Directors Proceedings against our Directors Criminal proceedings Actions taken by statutory or regulatory authorities Material civil litigations Nil Not quantifiable Material civil litigations Nil Proceedings by our Directors Criminal proceedings 1 Negligible		Nil	Nil
Material civil litigations Nil Nil Proceedings by our Promoters Criminal proceedings 1 Negligible Material civil litigations Nil Nil Tax proceedings involving our Promoter Vil Nil Claims related to direct and indirect taxes Nil Nil Litigation involving our Directors Vil Not quantifiable Criminal proceedings 5 Not quantifiable Actions taken by statutory or regulatory authorities 2 Not quantifiable Material civil litigations Nil Nil Proceedings by our Directors Nil Nil Criminal proceedings 1 Negligible	or stock exchanges against our Promoters in the last five		
Proceedings by our Promoters Criminal proceedings 1 Negligible Material civil litigations Nil Nil Tax proceedings involving our Promoter Claims related to direct and indirect taxes Nil Nil Litigation involving our Directors Proceedings against our Directors Criminal proceedings 5 Not quantifiable Actions taken by statutory or regulatory authorities 2 Not quantifiable Material civil litigations Nil Nil Proceedings by our Directors Criminal proceedings 1 Negligible	financial years.		
Criminal proceedings 1 Negligible Material civil litigations Nil Nil Tax proceedings involving our Promoter Claims related to direct and indirect taxes Nil Nil Litigation involving our Directors Proceedings against our Directors Criminal proceedings 5 Not quantifiable Actions taken by statutory or regulatory authorities 2 Not quantifiable Material civil litigations Nil Nil Proceedings by our Directors Criminal proceedings 1 Negligible	Material civil litigations	Nil	Nil
Material civil litigations Nil Nil Tax proceedings involving our Promoter Claims related to direct and indirect taxes Nil Nil Litigation involving our Directors Proceedings against our Directors Criminal proceedings 5 Not quantifiable Actions taken by statutory or regulatory authorities 2 Not quantifiable Material civil litigations Nil Nil Proceedings by our Directors Criminal proceedings 1 Negligible	Proceedings by our Promoters		
Tax proceedings involving our Promoter Claims related to direct and indirect taxes Nil Nil Litigation involving our Directors Proceedings against our Directors Criminal proceedings Actions taken by statutory or regulatory authorities Material civil litigations Nil Nil Proceedings by our Directors Criminal proceedings Nil Nil Proceedings by our Directors Criminal proceedings 1 Negligible	Criminal proceedings	1	Negligible
Claims related to direct and indirect taxes Nil Nil Litigation involving our Directors Proceedings against our Directors Criminal proceedings 5 Not quantifiable Actions taken by statutory or regulatory authorities 2 Not quantifiable Material civil litigations Nil Nil Proceedings by our Directors Criminal proceedings 1 Negligible	Material civil litigations	Nil	Nil
Litigation involving our Directors Proceedings against our Directors Criminal proceedings 5 Not quantifiable Actions taken by statutory or regulatory authorities 2 Not quantifiable Material civil litigations Nil Nil Proceedings by our Directors Criminal proceedings 1 Negligible	Tax proceedings involving our Promoter		
Proceedings against our Directors Criminal proceedings 5 Not quantifiable Actions taken by statutory or regulatory authorities 2 Not quantifiable Material civil litigations Nil Nil Proceedings by our Directors Criminal proceedings 1 Negligible	Claims related to direct and indirect taxes	Nil	Nil
Criminal proceedings 5 Not quantifiable Actions taken by statutory or regulatory authorities 2 Not quantifiable Material civil litigations Nil Nil Proceedings by our Directors Criminal proceedings 1 Negligible	Litigation involving our Directors		
Actions taken by statutory or regulatory authorities 2 Not quantifiable Material civil litigations Nil Proceedings by our Directors Criminal proceedings 1 Negligible	Proceedings against our Directors		
Material civil litigations Nil Nil Proceedings by our Directors Criminal proceedings 1 Negligible	Criminal proceedings	5	Not quantifiable
Proceedings by our Directors Criminal proceedings 1 Negligible	Actions taken by statutory or regulatory authorities	2	Not quantifiable
Criminal proceedings 1 Negligible	Material civil litigations	Nil	Nil
1 0	Proceedings by our Directors		
Material civil litigations Nil Nil	Criminal proceedings	1	Negligible
	Material civil litigations	Nil	Nil

Type of Proceedings	Number of outstanding cases	Amount involved* (₹ in million)				
Tax proceedings involving our Directors						
Claims related to direct and indirect taxes	Nil	Nil				
Litigation involving our Group Companies						
Outstanding litigation which may have a material impact	1	106.80				
on our Company						

^{*}To the extent ascertainable and quantifiable

We cannot assure you that any of these matters will be settled in favour of our Company, Subsidiary, Promoters, Directors or Group Companies, respectively, or that no additional liability will arise out of these proceedings. An adverse outcome in any of these proceedings may have an adverse effect on our business, financial position, prospects, results of operations and our reputation. For further details, see "Outstanding Litigation and Other Material Developments" on page 320.

26. We have made investments in debt instruments that are not secured.

Our Company has made investments in debt instruments in the form of compulsory convertible debentures in one of our Group Company, Hanuman Agrofood amounting to ₹ 869.30 million as of September 30, 2021, and optionally convertible debentures of Vindhyawasini Sales Private Limited and Dadiji Snacks Private Limited amounting to ₹ 45.00 million and ₹ 75.00 million, respectively, as of September 30, 2021, and in convertible notes of Shop Kirana E Trading Private Limited amounting to ₹73.00 million as of September 30, 2021. As of March 31, 2020 and 2021 and as of September 30, 2021 such investments at fair value amounted to ₹ 202.60 million, ₹ 629.40 million and ₹ 1,031.33 million, respectively and represented 2.99%, 7.70% and 9.67%, respectively, of our total assets as of such respective dates. Further, on October 1, 2021, our Company invested in 3,250,000 compulsory convertible debentures of face value ₹ 10 each of Hanuman Agrofood at an issue price of ₹ 10 each. We have entered into exclusive agreements with Hanuman Agrofood, Vindhyawasini Sales Private Limited and Dadiji Snacks Private Limited to manufacture our products as a third party contract manufacturer. Also see, "Our Business — Our Business Operations — Our Manufacturing Facilities — Proposed owned and contract manufacturing facilities" on page 152. In the event the Company is not able to seek a return on such investments, it may adversely affect our business, cash flows, financial condition and results of operations.

Further, under the terms of the debt documentation with Hanuman Agrofood, Vindhyawasini Sales Private Limited and Dadiji Snacks Private Limited, we have the option of early conversion of the such compulsory convertible debentures and optionally convertible debentures, respectively, after commencement of commercial production date. As on the date of this Draft Red Herring Prospectus, the compulsory convertible debentures and optionally convertible debentures in Hanuman Agrofood, Vindhyawasini Sales Private Limited and Dadiji Snacks Private Limited, respectively have not been converted into equity shares.

27. We operate in a competitive market and any increase in competition may adversely affect our business and financial condition.

We face intense competition in the Indian snack food market, from various domestic and multinational companies in India. We expect competition could increase with new entrants coming into the FMCG industry, who may have more flexibility in responding to changing business and economic conditions, and existing players consolidating their positions. Some of our competitors may have access to significantly greater resources, including the ability to spend more on advertising and marketing and hence the ability to compete more effectively. We face competition across our business activities from varied peers. Further, although ecommerce is not currently a major competitor in the FMCG sector, we may face increased competition from ecommerce in the future.

Some of our competitors are larger and have greater financial resources or a more experienced management team than us. Like us, they may also benefit from greater economies of scale and operating efficiencies. Competitors may, whether through consolidation or growth, present more credible integrated or lower cost solutions than we do, which may have a negative effect on our sales. Further, our competitors have or may in the future set up restaurants and cafes, entrenching their presence in the area. We cannot assure you that we can continue to compete effectively with our competitors. Our failure to compete effectively, including any delay in responding to changes in the industry and market, together with increased spending on advertising by competitors, may affect the competitiveness of our products, which may result in a decline in our revenues and profitability.

28. Any loss of business or potential adverse publicity resulting from spurious or imitation products, could result in loss of goodwill for our products leading to loss of sales, and adversely affect our business, prospects, results of operations and financial condition.

We are exposed to the risk that entities in India and elsewhere could pass off their products as our products, including spurious or imitation products. For example, products imitating our brands and packaging material selling spurious products may adversely affect the sale of our products, resulting in a decrease in market share resulting from a decrease in demand for our products. Such imitation or spurious products may not only result in loss of sales but also adversely affect the reputation of our products and consequently our future sales and results of operations. For example, we are involved in a trademark infringement litigation where the product was manufactured by a third party which was sold under the brand name "Biraji" with the packaging resembling our bhujia product. The court has passed an injunction order in favour of the Company and the matter is currently pending. For details, see "Outstanding Litigation and Other Material Developments" on page 320. The proliferation of spurious and imitation products in our territories and sub-territories, and the time and resources utilized in taking action against such spurious products, defending claims and complaints regarding these spurious products, and in initiating appropriate legal proceedings against offenders who infringe our intellectual property rights, could result in lower sales, and adversely affect our results of operations and may have a material and adverse effect on our reputation, business, prospects, results of operations and financial condition.

29. We may not successfully protect our technical know-how, which may result in the loss of our competitive advantage.

We have developed a range of technical know-how relating to the manufacturing process of our products. This knowledge base has enhanced our ability to manage our manufacturing costs and improve our product quality to compete more effectively in the FMCG industry. Our technical know-how has been derived from the past experience of our key employees and management team as well as our research and development efforts. Certain proprietary knowledge may be leaked, either inadvertently or wilfully, at various stages of the manufacturing process. Certain of our employees have access to confidential product information and packaging, amongst others, and there can be no assurance that this information will remain confidential. Moreover, certain of our employees may leave us and join our various competitors. Such technical know-how cannot be protected under the Indian legal system by way of registration with competent authorities, and as a result, we have to rely on employee confidentiality undertakings, a less effective means of protection. While we may enter into contracts containing confidentiality clauses with third party contract manufacturers, there can be no assurance that such agreements will be successful in protecting our technical knowledge. Further, if the confidential technical information in respect of our products or business becomes available to third parties or the public, any competitive advantage we may have over our competitors could be harmed. If a competitor is able to reproduce or otherwise capitalize on our technology, it may be difficult, expensive or impossible for us to obtain necessary legal protection. Consequently, any leakage of confidential technical information could have a material adverse effect on our business, results of operations, financial condition, cash flows and/or prospects.

30. The emergence of modern trade channels like hypermarkets and supermarkets may adversely affect our pricing ability, and result in temporary loss of retail shelf space and disrupt sales of food products, which may have an adverse effect on our results of operations and financial condition.

We sell our products to retail customers through modern trade channels like supermarkets and hypermarkets. While these retail chains provide us with an opportunity to improve our supply chain efficiencies and increase the visibility of our brands, it also increases the negotiating position of such stores. We cannot assure you that we will be able to negotiate our agreements particularly on pricing or credit, on terms favourable to us, or at all. Any inability to enter into these agreements favourably may have an adverse effect on our pricing and margins, and consequently adversely affect our results of operations and financial condition.

From time to time, retailers change distribution centres that supply products to particular retail stores. If a new distribution centre has not previously distributed our products in that region, it may take time for distribution to commence. Even if a retailer approves the distribution of products in a new region, product sales may decline while the transition in distribution takes place. If we do not get approval to have our products offered in a new distribution region or if getting this approval takes longer than anticipated, our sales and operating results may suffer.

Further, due to changing customer preference, after the COVID-19 impact, certain of our distributors have entered into contracts with e-commerce platforms. Any such activity will directly impact our traditional distribution channel. Our Company may not be able to control these tie-ups which might result in losing our distributors. In addition, our increased focus on selling our products directly through our websites and e-commerce platforms may further result in us losing our traditional distributors and retailers since customers may prefer buying products directly from websites rather than visiting retail channels.

31. Our e-commerce business faces distinct risks, and our failure to successfully manage those risks could have a negative impact on our profitability.

We sell our products on our websites as well as list our products on certain third-party websites and e-commerce platforms. As a result, we encounter risks and difficulties frequently experienced by retailers who use e-commerce to sell their products. The successful operation of our business as well as our ability to provide a positive shopping experience that will generate orders, brand loyalty and drive subsequent visits depends on the efficient and uninterrupted operation of our order-taking and fulfilment operations. Risks associated with our e-commerce business include:

- uncertainties associated with our website, including changes in required technology interfaces, website
 downtime, and other technical failures, costs, and technical issues as we up-grade our website software,
 inadequate system capacity, computer viruses, human error, security breaches, legal claims related to our
 website operations, and e-commerce fulfilment;
- disruptions in internet service or power outages;
- reliance on third parties for computer hardware and software, as well as delivery of the merchandise to our customers;
- rapid technology changes;
- credit or debit card fraud and other payment processing related issues;
- liability for online content;
- lack of visibility of our products over the products of our competitors on third-party e-commerce websites;
- cybersecurity and data privacy concerns and regulation; and
- natural disasters or adverse weather conditions.

In addition, we must keep up to date with competitive technology trends, including the use of new or improved technology, creative user interfaces, virtual and augmented reality, and other e-commerce marketing tools such as paid search and mobile apps, among others, which may increase our costs and may not increase sales or attract customers. Our competitors, some of whom have greater resources than we do, may also be able to benefit from changes in e-commerce technologies, which could harm our competitive position. If we are unable to allow real-time and accurate visibility to product availability when customers are ready to purchase, quickly and efficiently fulfil our customers' orders using the fulfilment and payment methods they demand, provide a convenient and consistent experience for our customers regardless of the ultimate sales channel, or effectively manage our online sales, our ability to compete and our results of operations could be adversely affected.

32. Our profit and EBITDA margins may be impacted by a variety of factors, including but not limited to, variations in raw materials, pricing, product mix, end consumer preferences, sales velocities, advertisement and sales promotion initiatives, and competition.

Our profit after tax for Fiscal 2019, 2020 and 2021, and in the six months ended September 30, 2021, was ₹509.29 million, ₹ 563.71 million, ₹ 903.36 million and ₹ 409.30 million respectively. In the same periods, we recorded EBITDA of ₹ 932.71 million, ₹ 946.00 million, ₹ 1,447.65 million and ₹ 716.72 million, respectively. Our profit as a percentage of the net sale of food products may fluctuate and may decrease as a result of the competitive and other factors described herein. Our profit is impacted by a number of factors, including product pricing, raw materials, labour, packaging, and fuel costs. Should the competitive dynamic change in our industry (which could impact our margins through forces including but not limited to requiring us to alter our pricing strategy or requiring additional promotional activity), increase in raw materials prices, or material change in consumer preferences, we may not be able to continue to operate at our current margins. Additionally, should unforeseen events require our Company to make significant and unplanned investments in additional infrastructure or marketing activities, our profit and EBITDA margins could be materially reduced. For details in relation to our profit margin impacted by delay or default in payments from super stockists could result in the reduction of our profits." on page 52.

33. Any default or failure to obtain or renew approvals, licenses, registrations and permits to operate a business in a timely manner, or at all, by our third party contract manufacturers may adversely affect our business, financial condition, cash flows and results of operations

A part of our manufacturing operations are dependent on contract manufacturing facilities. We have engaged one contract manufacturing facility in Kolkata, West Bengal which manufactures our western snacks according to agreed purchase orders executed between us. In Fiscal 2019, 2020 and 2021, and in the six months ended September 30, 2021, the sale of food products from western snacks manufactured by the contract manufacturing facility represented 1.05%, 1.12%, 1.36% and 1.72% of our sale of food products, respectively. Further, the Company has also entered into agreements on an exclusive basis for four additional contract manufacturing facilities at Kanpur (Uttar Pradesh), Muzaffarpur (Bihar), Patna (Bihar) and Bikaner (Rajasthan) for the manufacture of namkeen and western snacks.

Our current and proposed third party contract manufacturers are required to obtain certain approvals, registrations, permissions and licenses from regulatory authorities, to carry out/ undertake their operations. These approvals, licenses, registrations and permissions may be subject to numerous conditions. If they fail to obtain some or all of these approvals or licenses, or renewals thereof, in a timely manner or at all, or if they fail to comply with applicable conditions or it is claimed that they have breached any such conditions, our license or permission for carrying on a particular activity may be suspended or cancelled and they may not be able to carry on such activity, which could adversely affect our manufacturing, sales and financial performance. In such circumstances, if we are unable to find a suitable replacement of another contract manufacturing facility in the same region or are unable to enter into new contract manufacturing agreements, there can be no assurance that we will be able to ensure timely supply of products to markets served by such contract manufacturing facilities, we may lose market share in such regions, which could adversely impact our business prospects and financial performance.

34. While certain of our trademarks and copyright used by us for our business are registered, any inability to protect our intellectual property from third party infringement may adversely affect our business and prospects.

Our success and ability to compete depends, in part, on our ability to protect our trade secrets, trademarks, know-how, confidential information, proprietary methods and technologies and other intellectual property and proprietary rights, so that we can prevent others from using our product inventions, proprietary information and property. We generally rely on common law trade secret and trademark laws, and confidentiality or license agreements with our employees, suppliers, distributors, customers and other third parties, and generally limit access to and distribution of our proprietary information, in order to protect our intellectual property rights and maintain our competitive position. However, we cannot guarantee that the steps we take to protect our intellectual property rights will be effective.

In the absence of trademark and copyright registrations, we may not be able to initiate an infringement action against any third party who may be infringing our trademarks. With respect to our trademarks that have been applied for and/or objected or opposed, we cannot assure you that we will be successful in such a challenge nor can we guarantee that eventually our trademark and copyright applications will be approved, which in turn could result in significant monetary loss or prevent us from selling our products under these trademarks and copyright. As a result, we may not be able to prevent infringement of our trademarks and copyright and a passing off action may not provide sufficient protection until such time that this registration is granted. For further details, see "Government and Other Approvals" on page 327.

As of September 30, 2021, our Company has 237 registered trademarks in India under various classes, including classes 5, 16, 29, 30, 32 and 34 of the Trade Marks Act, 1999. These include registrations in respect of certain of our key brands, including 'Bikaji', our logo. Further, our Company has also obtained registrations for 22 trademarks across several jurisdictions, including Australia, Germany, Japan, South Africa, Nepal, Canada, Malaysia, USA, Singapore, UK, UAE, and China, for trademark registrations in respect of our logo 'Bikaji'. Further, as of September 30, 2021, our Company has made applications for an additional 79 trademarks in India. For further details, see "Government and Other Approvals" on page 327.

As we expand our activities globally, we are also exposed to the risk that other entities may pass off their Indian snack products as ours by imitating our brand name, packaging material and attempting to create counterfeit products. Any such activities may harm the reputation of our brand and sales of our products, which could in turn adversely affect our financial performance. We rely on protections available under Indian law, which may

not be adequate to prevent unauthorized use of our intellectual property by third parties. Furthermore, the application of laws governing intellectual property rights in India is uncertain and evolving, and could involve substantial risks to us. Notwithstanding the precautions we take to protect our intellectual property rights, it is possible that third parties may infringe on our rights, which may have an adverse effect on our business, results of operations and financial condition. For further details, see " - Any loss of business or potential adverse publicity resulting from spurious or imitation products, could result in loss of goodwill for our products leading to loss of sales, and adversely affect our business, prospects, results of operations and financial condition." on page 48.

35. Our Company has unsecured loans that may be recalled by the lenders at any time and our Company may not have adequate funds to make timely payments or at all.

Our Company has availed unsecured loans from Citi Bank, which may be recalled by it at any time. As of September 30, 2021, such loans availed by our Company amounted to ₹ 150.00 million. Such loans may not be repayable in accordance with any agreed repayment schedule and may be recalled by the lender at any time. In the event that the lender seeks repayment of any such unsecured loan, our Company would need to find alternative sources of financing, which may not be available on commercially reasonable terms, or at all. As a result, any such demand may materially and adversely affect our business, cash flows, financial condition and results of operations.

36. Grants of stock options under our employee stock option plans may result in a charge to our profit and loss account and will, to that extent, reduce our profits.

We currently have options granted under our ESOP Schemes and may in the future grant further options or establish other employee stock option schemes or plans, under which eligible employees may participate, subject to the requisite approvals having been obtained. Under Ind AS, based on share based payments expenses recognized under Ind AS the grant of stock options under ESOPs will result in a charge to our profit and loss account equal to the fair value of options which is based on the difference between the fair value of shares determined at the date of grant and the exercise price. The fair value of options will be amortized over the vesting period of these stock options. We are not in a position to determine the precise impact of such adjustments on our profitability as of the date and such adjustments may materially affect the financial condition of our Company. For further details, see "Capital Structure" and "Management's Discussion and Analysis of Financial Condition and Results of Operations" on pages 88 and 271, respectively.

37. Our insurance coverage may not be adequate or we may incur uninsured losses or losses in excess of our insurance coverage.

We have comprehensive insurance to protect our company against various hazards, like equipment failure, work accidents, burglary, fire, earthquakes, flood and other *force majeure* events, acts of terrorism and explosions, including hazards that may cause loss of life, severe damage to and the destruction of property and equipment and environmental damage. Notwithstanding the insurance coverage that we carry, we may not be fully insured against certain business risks. There are many events that could significantly impact our operations, or expose us to third-party liabilities, for which we may not be adequately insured. There can be no assurance that any claim under the insurance policies maintained by us will be honoured fully, in part, or on time. To the extent that we suffer any loss or damage that is not covered by insurance or exceeds our insurance coverage, our business, financial condition and results of operations could be adversely affected.

We could face liabilities or otherwise suffer losses should any unforeseen incident such as fire, flood, and accidents affect our manufacturing facilities / corporate offices or in the regions/areas where our manufacturing facilities / corporate offices are located. Although we maintain insurance coverage such as motor vehicle insurance, marine cargo open policy, boiler policy and business interruption policies, standard fire and special perils insurance, erection all risk insurance, machinery insurance, directors and officers' liability insurance, and burglary insurance. Further, we also hold employees' health insurance which covers employees working for our Company. There are possible losses, which we may not have insured against or covered or wherein the insurance cover in relation to the same may not be adequate. We may face losses in the absence of insurance and even in cases in which any such loss may be insured, we may not be able to recover the entire claim from insurance companies. Any damage suffered by us in excess of such limited coverage amounts, or in respect of uninsured events, not covered by such insurance policies will have to be borne by us. As of March 31, 2019, 2020 and 2021, and as of September 30, 2021 the aggregate coverage of the insurance policies obtained by us was ₹ 3,389.47 million, ₹ 4,093.04 million ₹ 4,466.15 million and ₹ 4,698.15 million, which constituted 80.61%,

95.88%, 96.28% and 94.08% of our total assets, respectively. In Fiscal 2019, our Company suffered loss of ₹ 17.26 million due to a fire in our Karni facility resulting in damage to our inventory, property, plants and machinery. While the assets were secured through insurance, our Company delayed in filing the insurance claim for the reason that our policy was a reinstatement value policy where insurance company reinstates damaged property or asset by paying its replacement value as the claim amount. The reinstatement of the property had taken time and, on its completion, our Company had filed the claim to the insurer and it was settled after full verification by insurer. Further, our Company had immediately informed the insurer about the fire incident without any delay and it was settled in the subsequent year. See also, "Restated Financial Statements-Note 17" on page 240.

While we believe that we have obtained insurance against losses that are most likely to occur in our line of business, there may be certain losses that may not be covered by the Company, which we have not ascertained as of the date. For example, in July 2018, a fire broke out in the loading bay of our Karni Industrial Area Plant. We were unable to recover the full amount that we had claimed as insurance due to the losses suffered from the incident. Therefore, we cannot assure you that we will continue to accurately ascertain and maintain adequate insurance policies for losses that may be incurred in the future. For further information on the insurance policies availed by us, see "Our Business - Insurance" on page 159.

38. Any delay or default in payments from superstockists and/or direct distributors could result in the reduction of our profits.

Most of our superstockists and/or direct distributors are required to make payment to us in advance. However, we extend credit facilities to certain of our superstockists and direct distributors for our products. Additionally, in most modern retail and new-age distribution channels, we provide our products on credit. Consequently, we face the risk of the uncertainty regarding the receipt of these outstanding amounts. As a result of such industry conditions, we have and may continue to have high levels of outstanding receivables, and have faced previous instances of defaults in payment of such receivables. As of March 31, 2019, March 31, 2020, March 31, 2021 and as of September 30, 2021, our trade receivables were ₹389.78 million, ₹417.13 million, ₹473.09 million and ₹846.80 million, respectively which constituted 4.34%, 3.89%, 3.62% and 11.04% (unannualized) of our sale of food products, respectively, in such periods.

39. Even though we procure our raw materials from across India, procurement of our raw materials are mostly concentrated in Rajasthan and nearby territories and any adverse developments affecting this region could have an adverse effect on our business, results of operations and financial condition.

We have six operational manufacturing facilities that are operated by us, with four facilities located in Bikaner (Rajasthan), one in Guwahati (Assam), one facility in Tumakuru (Tumkur) (Karnataka) held through our subsidiary Petunt Food Processors Private Limited to cater to the southern markets in India. In addition, we have entered into a contract manufacturing agreement on a non-exclusive basis with a contract manufacturing unit in Kolkata (West Bengal), that helps us primarily cater to certain parts of eastern India. In addition, we have a small facility in Mumbai to manage our Mumbai restaurant sales. We procure most of our raw materials are sourced from Rajasthan and nearby territories. Any significant social, political or economic disruption, natural calamities or civil disruptions in the region, or changes in the policies of the state or local government of the region or the Government of India, could require us to incur significant capital expenditure, change our business structure or strategy, which could have an adverse effect on our business, results of operations, cash flows and financial condition.

40. We currently avail benefits under certain Government incentive schemes. Any failure in meeting the obligations under such schemes may result in adversely affect our business operations and our financial condition.

We currently avail benefits under certain export promotion schemes, including Duty Free Import Authorization scheme ("**DFIA Scheme**"), Merchandise Exports from India scheme ("**MEIS**"), Refund of Duties and Taxes on Exported Products and Export Promotion Capital Goods ("**EPCG**") license in relation to our operations. As per the licensing requirement under the EPCG scheme, we are required to export goods of a defined amount, under which, we may have to pay the Government, a sum equivalent to the duty benefit enjoyed by us under the EPCG scheme along with interest. If we fail any criteria while availing benefit or later on then benefits may be reversed and we may be liable to even pay interest and penalties as applicable under the relevant scheme.

Pursuant to a letter dated December 3, 2021, the Government of India approved our application for sales-based incentives to our Company for Fiscal 2022 until Fiscal 2027 under the 'Production Linked Incentive Scheme - Category-I, Segment-Ready to Cook/Ready to Eat'. As part of the incentives, our Company from Fiscal 2021 to Fiscal 2023 has committed to spend ₹ 2,568.90 million, the contract manufacturer has committed to spend ₹ 1,628.50 million and our Subsidiary has committed to spend ₹ 190.10 million on plant and machinery, associated infrastructure, technical civil work and ₹ 129.70 million on branding and marketing outside India. By the end of financial year 2023-24, if the committed investment is not completed, our Company will be taken out from scheme by MOFPI. Further, if the Company is not able to achieve CAGR of 10% for a particular year (from FY 2021-22 to FY 2026-27) from base year (2019-20), incentive for that year would also be cancelled.

Expenditure on branding and marketing for the Financial Year 2021-22 and 2022-23 ₹129.70 million has been included in the committed expenditure, delay or non-achievement of expenditure would be subject to reduction in incentive. Bank Guarantee of ₹136.00 million will be invoked in case of failure to make committed investment by financial year 2023-24.

We have also received a letter dated January 5, 2022, wherein the Government of India has approved our application for incentive in relation to branding and marketing expenditure abroad for Fiscal 2022 until Fiscal 2026 under the "Production Linked Incentive (PLI) Scheme" to incentivise our Company. The Company has committed to spend ₹ 464.70 million on brand and marketing expenditure for promotion of Indian brand abroad (excluding trade discounts, expenditure incurred on distribution and overseas logistics expenditure) until the end of Fiscal 2026. The maximum incentive to be received by our Company under the Scheme will be ₹ 232.40 million. The minimum expenditure for incentive shall be ₹ 50.00 million over a period of five years. If Company is not able to make minimum ₹50.00 million of expenditure from year 2022 to 2026, the incentive will be withdrawn.

Cancellation of above scheme due to non-fulfilment of any of above conditions would make the Company less competitive against its competitors who have been received this scheme by complying all conditions.

41. Concerns over obesity or nutritional values of our products may reduce demand for some of our products.

There is growing concern among consumers, public health professionals and government agencies about the health problems associated with obesity. Increasing public concern about obesity; additional governmental regulations concerning the marketing, labelling, packaging or sale of our products; and negative publicity resulting from actual or threatened legal actions against us or other companies in our industry relating to the marketing, labelling or sale of our fried snacks may reduce demand for or increase the cost of our fried snacks, which could adversely affect our profitability.

42. Any inability to accurately manage inventory and forecast demand for particular products in specific markets may have an adverse effect on our business, results of operations and financial condition.

Demand for our products is forecasted through data analysis, distributor feedback and our understanding of anticipated consumer spending, festive seasons and inventory levels with our distribution network. If we underestimate demand or have inadequate capacity due to which we are unable to meet the demand for our products, we may manufacture fewer quantities of products than required, which could result in the loss of business. While we forecast the demand for our products and accordingly plan our manufacturing volumes, any changes in estimates could result in surplus stock, which may not be sold in a timely manner. Though no such event has happened in the past, we cannot assure you that in future we may be able to sold our inventory in the timely manner.

In addition, even if we are able to arrange for the sale of such stock, we cannot ensure that such products are not sold or consumed by consumers after the expiry date, which may lead to health hazards and possible litigation. While we prominently display the shelf life in the packaging of our products, we cannot assure you that we will not face claims for damages or other litigation, if our products are consumed subsequent to the expiry of their shelf life. Any or all of these factors could adversely affect our reputation, and consequently our business, prospects and financial performance.

43. Our inability to adopt new technologies to adhere to our quality product standards could adversely affect our business, results of operations and financial condition.

Currently, all of the machinery in our manufacturing facilities are equipped with modern and automated manufacturing processes, which supports our innovation and product development. However, we cannot assure you that in the future, we will be able to successfully make timely and cost-effective enhancements, additions or replacements to our current technological infrastructures. Our industry is subject to significant technological changes with the constant introduction of new and enhanced processes, machinery and technologies. Our failure to successfully adopt and implement such technological changes may increase our costs, which may adversely affect our business, results of operations and financial condition.

44. Technology failures could disrupt our operations and adversely affect our business operations and financial performance.

IT systems are critical to our ability to manage our manufacturing process, inventory management, distributor management, financial management, data handling, supply chain management, and e-commerce sales and in turn, to maximize efficiencies and optimize costs. Our IT systems enable us to coordinate our operations, from automated manufacturing to logistics and transport, invoicing, customer relationship management and decision support. For details, see "Business – Information Technology" on page 158.

If we do not allocate and effectively manage the resources necessary to implement and sustain the proper IT infrastructure, we could be subject to transaction errors, processing inefficiencies and, in some instances, loss of customers who purchase our products online. Challenges relating to the revamping or implementation of new IT structures can also subject us to certain errors, inefficiencies, disruptions and, in some instances, loss of customers. Our IT systems and the systems of our third party IT service providers may also be vulnerable to a variety of interruptions due to events beyond our control, including, but not limited to, natural disasters, terrorist attacks, telecommunications failures, computer viruses, hackers and other security issues. Although we have security initiatives and disaster recovery plans in place to mitigate its risk to these vulnerabilities, such measures may not have been effectively implemented or may not be adequate to ensure that its operations are not disrupted.

45. If we are unable to protect credit card or debit card data or any data related to any other electronic mode of payment, or any other personal information that we collect, our reputation could be significantly harmed.

The use of electronic payment methods on our e-commerce platform and our in-store credit card payment method exposes us to an increased risk of privacy and security breaches as well as other risks. Even though we utilise third party payment gateway on our e-commerce website and we do not collect any financial data from the consumers, these third parties may or do have the technology or know-how to breach the security of the customer information transmitted in connection with credit and debit card sales and use of e-wallets, and our security measures and those of technology suppliers may not effectively prohibit others from obtaining improper access to this information. If a person is able to circumvent our security measures or otherwise gain access to the confidential information that we collect, they may be able to destroy or steal valuable information or otherwise disrupt our operations. We may become subject to claims for purportedly fraudulent transactions arising out of the actual or alleged theft of credit or debit card information or other confidential information, and we may also be subject to lawsuits or other proceedings relating to these types of incidents. Any such claim or proceeding could cause us to incur significant unplanned expenses, which could have an adverse impact on our financial condition, results of operations and cash flows. Further, adverse publicity resulting from these allegations could significantly harm our reputation and may have a material adverse effect on us and our business.

Moreover, we receive and process certain personal financial and other information about our customers and employees when we accept credit cards for payment. While we do not store customers' credit and debit card payment information, the use and handling of this information are regulated by evolving and increasingly demanding laws and regulations in India.

In India, the Personal Data Protection Bill, 2018 ("PDP Bill") which was cleared by the Union Cabinet on December 4, 2019, and introduced in the lower house of the Indian parliament on December 11, 2019, applies to the processing of personal data, which has been collected, disclosed, shared or processed within India. It imposes restrictions and obligations on data fiduciaries, resulting from dealing with personal data and further, provides for levy of penalties for breach of obligations prescribed under the PDP Bill. In January 2020, a Joint Parliamentary Committee was constituted to study the PDP Bill, which remains under analysis as of the date of this Draft Red Herring Prospectus. The Indian Government has also been considering legislation governing non-personal data. In September 2019, the Ministry of Electronics and Information Technology formed a committee of experts ("NPD Committee") to recommend a regulatory regime to govern non-personal data ("NPD"). The

NPD Committee has released two reports to date, which recommend, among other items, a framework to govern NPD (defined as any data other than personal data), access and sharing of NPD with government and corporations alike and a registration regime and for "data businesses", being business that collect, process or store data, both personal and non-personal. Further, the PDP Bill was tabled in both houses of the Parliament on December 16, 2021 and we may have to adhere to additional compliance checks if this is enacted.

If our security and information systems are compromised as a result of data corruption or loss, cyberattack or a network security incident or our employees, or suppliers fail to comply with these laws and regulations, and this information is obtained by unauthorized persons or used inappropriately, it could subject us to litigation and government enforcement actions, damage our reputation, cause us to incur substantial costs, liabilities and penalties and/or result in a loss of customer confidence, any and all of which could adversely affect our business, financial condition and results of operations.

46. Certain properties occupied by us, including our Registered Office and Corporate Office, are not owned by us and we have only leasehold rights. In the event we lose or are unable to renew such leasehold rights, our business, financial condition and results of operations may be adversely affected.

As at September 30, 2021, we own 35 properties which primarily includes property used for our effluent treatment plant, rooftop solar plant, housing employee and staff and have also taken 22 properties on leased and license basis which includes our manufacturing facilities, godowns and properties used for our staff. Our Registered Office located at F 196-199, F 178 and E 188, Bichhwal Industrial Area, Bikaner - 334 006, Rajasthan, India and our Corporate office located at Plot No. E-558-561, C -569-572, E -573-577, F-585-592, Karni Extension, RIICO Industrial Area, Bikaner – 334004, Rajasthan, India are held by us on a leased basis for a period of 99 years. Our regional office located at Plot No. 39/40/41, Aroon Industrial Estate, Ramchandra Lane, Malad (West) Mumbai 400 064, India is owned by us. Further, all of our manufacturing facilities across India are held by us on lease and license basis. Typically, the term of our leases ranges from 11 months to 99 years for our office space and manufacturing facilities which are subject to lock-in for a certain duration over the respective term of such lease. We are required to pay a security deposit, specified monthly rentals and common area maintenance charges for the duration of our lease agreements, subject to periodic escalations at agreed rates.

47. We may be subject to fraud, theft, employee negligence or similar incidents.

Our operations may be subject to incidents of theft or damage to inventory in transit, prior to or during showroom stocking and display. Our industry typically encounters some inventory loss on account of employee theft, shoplifting, vendor fraud, credit card fraud and general administrative error. We maintain large amounts of inventory at all our manufacturing facilities at all times and had a total inventory of ₹ 838.68 million, as of September 30, 2021. There can be no assurance that we will not experience any fraud, theft, employee negligence, security lapse, loss in transit or similar incidents in the future, which could adversely affect our results of operations and financial condition.

Additionally, in case of losses due to theft, fire, breakage or damage caused by other casualties, there can be no assurance that we will be able to recover from our insurers the full amount of any such loss in a timely manner, or at all. If we incur a significant inventory loss due to third-party or employee theft and if such loss exceeds the limits of, or is subject to exclusion from, coverage under our insurance policies, it could have an adverse effect on our business, results of operations and financial condition. In addition, if we file claims under an insurance policy it could lead to increases in the insurance premiums payable by us or the termination of coverage under the relevant policy.

48. We have certain contingent liabilities that have not been provided for in our financial statements, which if they materialize, may adversely affect our financial condition.

As of September 30, 2021, our contingent liabilities that have not been accounted for in the Restated Financial Statements, were as follows:

Particulars	Amount (₹ million)
Contingent liability towards pending litigations related to disputed dues of:	
In respect of sales tax ^(a)	11.56
In respect of stamp duty charges ^(b)	5.64
In respect other legal matters ^(c)	3.24

Particulars	Amount (₹ million)
Total	20.44

- (a) The Parent Company moved the judicature High Court of Jodhpur challenging the jurisdiction of Assistant Commissioner Commercial Taxes, Anti Evasion, Bikaner and Jaipur who had issued the notice for the levy of RVAT/CST at the rate of 12.50% on the sale of branded namkeen as against 4% charged by the Company under sale of 'Unbranded Namkeen'. The High Court granted stay on the notice relating to financial year 2006-07, 2007-08 and 2008-09.
 - During the financial year 2018-19, Parent Company received notice raising Total tax and interest demand of INR 6.80 million and INR 8.52 million for financial year 2007-08 and 2008-09 respectively. Out of the Total demand the Parent Company has deposited INR 5.13 million. During the year, Parent Company has made additional payment of interest liability of INR 3 million. Further, the amnesty scheme under the RVAT providing for waiver of interest and penalty has been notified wide notification no. F. 12(29) FD/Tax/2021-269 dated February 02, 2021 and Parent Company has filled application under RVAT for waiver of remaining interest liability which has been approved by the government subsequent to year end. Accordingly, the said cases are closed expect financial year 2006-07. Based on the management assessment, there is a possibility that the case may be decided in favour of the Parent Company.
 - (b) There was an agreement for purchase of industrial plot E-578, E-579, F-580 to F-584 at Karni industrial area, Bikaner executed on the non-judicial stamp paper of INR 100/- and duly notarised by a notary public. It was contended by the stamping authorities that the aforesaid document was required to be registered with sub-registrar, Bikaner. Subsequently stamping authorities issued a notice demanding of INR 3.62 million on January 09, 2017 on Company. The High Court of Jodhpur stayed the aforesaid order dated March 22, 2017 by holding the agreement pertaining to the purchase of industrial plots at Karni Industrial Area as a contingent agreement. The aforesaid plots were eventually vested with Hanuman Agrofood Private Limited. Case is pending for hearing. Based on the management assessment, there is a possibility that the case may be decided in favour of the Parent Company.
 - (c) Represents the best possible estimate by the Management, basis available information, about the outcome of various claims against the Parent Company by different parties under Consumer Protection Act and Food Safety and Standard Act. As the possible outflow of resources is dependent upon outcome of various legal processes. Based on the management assessment, there is a possibility that the case may be decided in favour of the Parent Company.

Others

- (1) A writ petition has been filed by the R.P.F. Commissioner, Jaipur against the order passed by the Employee's P.F. Appellate Tribunal passed in the favour of the Company before the Hon'ble High Court Rajasthan, Jaipur about the applicability of the provisions of E.P.F. Act. Further, the Parent Company has voluntarily complied with the provision of the Act with effect from June 2011 by virtue of notification number G.S.R. 1190 (E) dated December 30, 2016 issued by the Ministry of Labour and Employment. Currently, case is pending for hearing.
- (2) Parent Company had sold goods (namkeen) to M/s Matri Stores, Assam at concessional rate of tax against Form-C amounting to INR 29.64 million during the year 2011-12. CTO had made a observation vide order dated September 11, 2012 and amended order dated October 25, 2012 that Form C was not issued by authorised officer, therefore the impugned sale was not eligible for concessional rate of tax and issued demand of INR 9.13 million including interest and penalty. Parent Company then preferred an appeal before the appellate authority, CTO, Bikaner. Appellate authority sustained the demand of tax and interest but deleted the penalty of INR 4.76 million. Being aggrieved and dissatisfied by the order Parent Company again preferred an appeal before Rajasthan Tax Board, Ajmer. The Board rejected the tax and interest demand also on the basis that Form C issued was not bogus and false. Commercial tax officer, Jaipur has filed a Revision petition before High Court on September 05, 2018. During the year, Parent Company has received the protest amount of INR 2.20 million deposited against this case. Case is pending for hearing.

If a significant portion of these liabilities materialize, it could have an adverse effect on our business, financial condition and results of operations. For further information, see "Restated Financial Statements" on page 204.

49. Our business is subject to seasonality. Lower revenues outside of the festive period of any Fiscal may adversely affect our business, financial condition, results of operations and prospects.

We are impacted by seasonal variations, to certain extent, in sales volumes, which may cause our revenues to vary significantly between different quarters in a fiscal year. Typically, we see an increase in our business of packaged sweets category during festive seasons in the markets where we operate. Therefore, our results of operations and cash flows across quarters in a Fiscal may not be comparable and any such comparisons may not be meaningful, or may not be indicative of our annual financial results or our results in any future quarters or periods.

50. The information relating to our indirect distributors included in this Draft Red Herring Prospectus is based primarily on information provided to us by our superstockists. Although we have undertaken certain measures to verify such information, there can be no assurance that such information is accurate or comprehensive.

We rely largely on our superstockists, direct distributors and our indirect distributors associated with the superstockists for the sale of our products to end retailers. We do not have any direct financial transaction with such indirect distributors, who transact directly with the superstockists and direct distributors. As of September 30, 2021, we had five depots, 43 superstockists, 438 direct and 1,644 indirect distributors that work with our superstockists, located across 22 states and three union territories in India. The information relating to our indirect distributors included in the sections "Our Business" and "Management's Discussion and Analysis of Financial Condition and Results of Operations" on pages 133 and 271, respectively, is based primarily on information provided to us by our superstockists. Although we have undertaken certain limited procedures, including through a certification by an independent chartered accountant, to verify such information based on sample invoices raised by such indirect distributors on our superstockists, there can be no assurance that such information is accurate or comprehensive.

51. We are dependent on a number of key personnel, including our Promoter and senior management, and the loss of, or our inability to hire, retain, train, and motivate qualified personnel could adversely affect our business, results of operations and financial condition.

Our ability to compete in the highly competitive FMCG food industry depends upon our ability to attract, motivate, and retain qualified personnel. We are dependent on the continued contributions of our founder, Mr. Shiv Ratan Agarwal, who has spearheaded our growth and market dominance in India. Mr. Deepak Agarwal, our Managing Director and Promoter is actively involved in the business operations of our Company, has been instrumental in managing our rapidly expanding operations, implementing strategic marketing and business initiatives, and focusing on financial performance. We believe that the inputs and experience of our senior management and key managerial personnel are valuable for the growth and development of business and operations and the strategic directions taken by our Company. We cannot assure you that we will be able to retain these employees or find adequate replacements in a timely manner, or at all.

As of September 30, 2021, we are supported by 3,203 committed staff base on our payroll out of which 442 are employees (excluding skilled and unskilled labours) and 2,761 are skilled and unskilled labours. In Fiscal 2019, 2020 and 2021 and in the six months ended September 30, 2021, the attrition rate of our employees (excluding skilled and unskilled labours) was at 35.76%, 18.23%, 17.42 % and 11.12 %, respectively. We may require a long period of time to hire and train replacement personnel when qualified personnel terminates their employment with our Company. We may also be required to increase our levels of employee compensation more rapidly than in the past to remain competitive in attracting employees that our business requires. The loss of the services of such persons may have an adverse effect on our business, our results of operations and our cash flows. For further details, see "Our Management" on page 175.

The continued operations and growth of our business is dependent upon our ability to attract and retain personnel. Competition for qualified personnel with relevant industry expertise in India is intense. A loss of the services of our key personnel may adversely affect our business, results of operations, cash flows and financial condition. In addition, plant managers at each of our manufacturing facilities, who exercise significant oversight over the operations of each facility, change from time to time, which adds to the operational risk at each facility.

52. We may require additional equity or debt in the future in order to continue to grow our business, which may not be available on favorable terms or at all.

Our strategy to grow our business and maintain our market share may require us to raise additional funds or refinance our existing debt for our working capital or long term loans. There can be no assurance that such funds will be available on favorable terms or at all. Additional debt financing may increase our financing costs. Our financing agreements may contain terms and conditions that may restrict our ability to operate and manage our business, such as terms and conditions that require us to maintain certain pre-set debt service coverage ratios and leverage ratios and require us to use our assets, including our cash balances, as collateral for our

indebtedness. If we decide to raise additional funds through the incurrence of debt, our interest and debt repayment obligations will increase, and could have a significant effect on our profitability and cash flows. Any issuance of equity to raise additional funds, on the other hand, would result in a dilution of the shareholding of existing shareholders. If we are unable to raise additional funds on favorable terms or at all as and when required, our business, financial condition, results of operations and prospects could be adversely affected.

53. Certain of our Directors and Key Managerial Personnel are interested in our Company's performance in addition to their remuneration and reimbursement of expenses.

In addition to regular remuneration or benefits and reimbursement of expenses, certain Promoters and Directors of our Company are interested in our Company, to the extent of their shareholding in our Company, their rights to the extent of any dividends, bonuses or other distributions on such Equity Shares. Certain of our Directors (including our Promoters) and Key Managerial Personnel are interested in our Company, in addition to the regular remuneration or benefits and reimbursement of expenses, to the extent of their shareholding or the shareholding of their relatives in our Company.

Our Company has entered into a lease agreement dated April 2, 2021 with our Promoter, Shiv Ratan Agarwal, for the lease of Flat No. 71, Bichhwal Industrial Area, Bikaner and Flat No. 401, Accord Nidhi, Mumbai for a period of 11 months ("Lease Agreement I"). For the year ended March 31, 2019, our Company paid ₹ 0.94 million and for the years ended March 31, 2021 and March 31, 2020, our Company paid ₹ 0.94 million for each year and for the six months ended September 30, 2021 our Company paid ₹ 0.47 million as rent to him pursuant to the Lease Agreement I. Further, our Company has entered into a lease agreement dated April 2, 2021 with our Promoter, Deepak Agarwal, for the lease of Building No. 75, Bichhwal Industrial Area, Bikaner, Flat No. 74, Bichhwal Industrial Area, Bikaner and Building F-19, Samta Nagar, Bikaner for a period of 11 months ("Lease Agreement II"). For the year ended March 31, 2019, our Company paid ₹ 0.72 million and for the years ended March 31, 2021 and March 31, 2020, our Company paid ₹ 0.72 million for each year and for the six months ended September 30, 2021, our Company paid ₹ 0.36 million as rent to him pursuant to the Lease Agreement II. For further information, see "Our Promoters and Promoter Group – Interests of our Promoters – Payment or benefits to Promoters or Promoter Group" on page 196.

There can be no assurance that our Promoters, Directors and our Key Managerial Personnel will exercise their rights as shareholders to the benefit and best interest of our Company. For further information on the interest of our Promoters and Directors of our Company, other than reimbursement of expenses incurred or normal remuneration or benefits, see "Our Management" and "Our Promoters and Promoter Group" on pages 175 and 194, respectively.

54. Failures in internal control systems could cause operational errors which may have an adverse impact on our profitability.

We are responsible for establishing and maintaining adequate internal measures commensurate with the size and complexity of operations. Internal control systems comprising policies and procedures are designed to ensure sound management of our operations, safekeeping of our assets, optimal utilization of resources, reliability of our financial information and compliance. The systems and procedures are periodically reviewed and routinely tested and cover all functions and business areas.

While we believe that we have adequate controls, we are exposed to operational risks arising from the potential inadequacy or failure of internal processes or systems, and our actions may not be sufficient to guarantee effective internal controls in all circumstances. Given the size of our operations, it is possible that errors may repeat or compound before they are discovered and rectified. Our management information systems and internal control procedures that are designed to monitor our operations and overall compliance may not identify every instance of non-compliance or every suspicious transaction. If internal control weaknesses are identified, our actions may not be sufficient to correct such internal control weaknesses. These factors may have an adverse effect on our reputation, business, results of operations, cash flows and financial condition.

55. Our Company may not be able to pay dividends in the future. Our ability to pay dividends in the future will depend upon our future earnings, financial condition, cash flows, working capital requirements and capital expenditures and the terms of our financing arrangements.

Any dividends to be declared and paid in the future are required to be recommended by our Company's Board of Directors and approved by its Shareholders, at their discretion, subject to the provisions of the Articles of

Association and applicable law, including the Companies Act. Our Company's ability to pay dividends in the future will depend upon our future results of operations, financial condition, cash flows, sufficient profitability, working capital requirements and capital expenditure requirements. We cannot assure you that we will generate sufficient revenues to cover our operating expenses and, as such, pay dividends to our Company's shareholders in future consistent with our past practices, or at all. For details pertaining to dividend declared by our Company in the past, see "Dividend Policy" on page 203.

56. Industry information included in this Draft Red Herring Prospectus has been derived from an industry report prepared by Frost & Sullivan (India) Private Limited exclusively commissioned and paid for by us for such purpose.

We have availed the services of an independent third-party research agency, Frost & Sullivan (India) Private Limited appointed by our Company on October 12, 2021, to prepare an industry report titled "Industry report on savouries, sweets and papad in India" dated February 15, 2022, for purposes of inclusion of such information in this Draft Red Herring Prospectus to understand the industry in which we operate. This report is subject to various limitations and based upon certain assumptions that are subjective in nature. Due to possibly flawed or ineffective collection methods or discrepancies between published information and market practice and other problems, the statistics herein may be inaccurate or may not be comparable to statistics produced for other economies and should not be unduly relied upon. Further, there is no assurance that they are stated or compiled on the same basis or with the same degree of accuracy as may be the case elsewhere. Statements from third parties that involve estimates are subject to change, and actual amounts may differ materially from those included in this Draft Red Herring Prospectus.

57. Our Joint Statutory Auditors have included certain emphasis of matters in our Restated Financial Statements.

Our Joint Statutory Auditors have included certain emphasis of matters in their examination report:

For the six months ended September 30, 2021

"Attention is invited to Note 45 to the Special Purpose Interim Consolidated Financial Statements which states that the Management of the Group has made an assessment of the impact of COVID-19 on the Group's operations, financial performance and position as at and for the six months ended September 30, 2021 and has concluded that there is no impact which is required to be recognised in the Special Purpose Interim Consolidated Financial Statements".

For the year ended March 31, 2021

"Attention is invited to Note 45 to the Audited Consolidated Financial Statements which states that the Management of the Group has made an assessment of the impact of COVID-19 on the Group's operations, financial performance and position as at and for the year ended March 31, 2021 and has concluded that there is no impact which is required to be recognised in the Consolidated Financial Statements".

For the year ended March 31, 2020

"Attention is invited to Note 46 to the Audited Consolidated Financial Statements which states that the Management of the Group has made an assessment of the impact of COVID-19 on the Group's operations, financial performance and position as at and for the year ended March 31, 2020 and has concluded that there is no impact which is required to be recognised in the Consolidated Financial Statements."

For the year ended March 31, 2019

"Attention is invited to Note 16 to the Audited Standalone Financial Statements regarding Insurance Claim Receivable in respect of loss damaging property, plant and equipment and also inventory due to fire which occurred on July 09, 2018 in the Company plant located at Karni Industrial area resulting in loss amounting to INR 17.26 million. These assets are secured through insurance. The Company had not lodged the claim regarding loss till March 31, 2019 and got settled in subsequent year." The above Emphasis of Matter did not give rise to any modification."

The opinion of our Joint Statutory Auditors is not modified in respect of these matters. While these emphasis of matters do not require any adjustments to the Restated Financial Statements, there is no assurance that our audit

reports for any future fiscal periods will not contain qualifications, matters of emphasis or other observations which could subject us to additional liabilities due to which our reputation and financial condition may be adversely affected.

58. We have in this Draft Red Herring Prospectus included certain non-GAAP financial measures and certain other industry measures related to our operations and financial performance. These non-GAAP measures and industry measures may vary from any standard methodology that is applicable across the Indian FMCG retail industry, and therefore may not be comparable with financial or industry related statistical information of similar nomenclature computed and presented by other companies.

Certain non-GAAP financial measures and certain other industry measures relating to our operations and financial performance have been included in this Draft Red Herring Prospectus. We compute and disclose such non-GAAP financial measures and such other industry related statistical information relating to our operations and financial performance as we consider such information to be useful measures of our business and financial performance, and because such measures are frequently used by securities analysts, investors and others to evaluate the operational performance of Indian FMCG industry, many of which provide such non-GAAP financial measures and other industry related statistical and operational information. Such supplemental financial and operational information is therefore of limited utility as an analytical tool, and investors are cautioned against considering such information either in isolation or as a substitute for an analysis of our audited financial statements as reported under applicable accounting standards disclosed elsewhere in this Draft Red Herring Prospectus.

These non-GAAP financial measures and such other industry related statistical and other information relating to our operations and financial performance may not be computed on the basis of any standard methodology that is applicable across the industry and therefore may not be comparable to financial measures and industry related statistical information of similar nomenclature that may be computed and presented by other companies. For further information, see "Management's Discussion and Analysis of Financial Condition and Results of Operations – Non-GAAP Measures" on page 285.

59. We may undertake acquisitions, investments, joint ventures or other strategic alliances, which may have a material adverse effect on our ability to manage our business, and such undertakings may be unsuccessful.

In the future, we may undertake acquisitions, investments, joint ventures or other strategic alliances to expand our business operations. These acquisitions may expose us to new operational, regulatory, market and geographic risks as well as risks associated with additional capital requirements as well as other considerable risks, including:

- our inability to integrate new operations, personnel, products, services and technologies;
- unforeseen or hidden liabilities, including exposure to lawsuits associated with newly acquired companies;
- the diversion of resources from our existing businesses;
- failure to comply with laws and regulations as well as industry or technical standards of the overseas markets into which we many expand;
- our inability to generate sufficient revenues to offset the costs and expenses of such acquisitions or strategic investment; and
- potential loss of, or harm to employees or customer relationships.

Any of these events could disrupt our ability to manage our business, which in turn could have a material adverse effect on our financial condition and results of operations. Such risks could also result in our failure to derive the intended benefits of the acquisitions, and we may be unable to recover our investment in such initiatives.

60. Our Subsidiary has incurred losses in the past, which may have an adverse effect on our reputation and business.

Our Subsidiary has incurred losses during Fiscal 2019, 2020 and 2021, and in the six months ended September 30, 2021 as set out below:

	Fiscal		Six months ended	
Subsidiary	2019	2020	2021	September 30, 2021
	(in ₹ million)	(in ₹ million)	(in ₹ million)	(in ₹ million)
Petunt Food Processors	(4.40)	(58.03)	(0.05)	(20.44)
Private Limited*				
TOTAL	(4.40)	(58.03)	(0.05)	(20.44)

^{*} We acquired 51.22 % shareholding of Petunt Foods Processors Private Limited on February 3, 2021. Prior to February 3, 2021, Petunt Food Processors Private Limited was not our Subsidiary.

There can be no assurance that our Subsidiary will not incur losses in the future which may have an adverse effect on our reputation and business.

61. After the completion of the Offer, our Promoters along with the Promoter Group will continue to collectively hold majority of the shareholding in our Company, which will allow them to influence the outcome of matters requiring shareholder approval.

As on the date of this Draft Red Herring Prospectus, our Promoters and members of the Promoter Group collectively held 77.97% of the share capital of our Company on a fully diluted basis. For details of their shareholding pre and post-Offer, see "Capital Structure" on page 88. After the completion of the Offer, our Promoters along with the members of Promoter Group will continue to collectively majority of the shareholding in our Company and will continue to exercise significant influence over our business policies and affairs and all matters requiring Shareholders' approval, including the composition of our Board, the adoption of amendments to our certificate of incorporation, the approval of mergers, strategic acquisitions or joint ventures or the sales of substantially all of our assets, and the policies for dividends, lending, investments and capital expenditures or any other matter requiring special resolution. This concentration of ownership also may delay, defer or even prevent a change in control of our Company and may make some transactions more difficult or impossible without the support of these stockholders. Further, some of our lenders require that our Promoters provide personal guarantees in order to secure debt availed by us. We cannot assure that our Promoters will be amenable to provide such security in future. The interests of the Promoters as our controlling shareholders could conflict with our interests or the interests of our other shareholders. We cannot assure you that the Promoters will act to resolve any conflicts of interest in our favour and any such conflict may adversely affect our ability to execute our business strategy or to operate our business. For further details in relation to the interests of our Promoters in the Company, please see "Our Promoters and Promoter Group", "Our Management" and "Financial Information" on pages 194, 175 and 204 respectively.

62. Some of our Group Companies operate in the same or similar line of business as our Company, which may lead to real or potential conflicts of interest with our business. Further, our Promoters and certain Directors have interests in other companies, which are in businesses similar to ours, which may result in conflicts of interest.

Some of our Group Companies, namely, Babaji Snacks Private Limited, Haldiram Foods International Private Limited, Haldi Ram Products Private Limited, Haldiram Snacks Private Limited, Hanuman Agrofood Private Limited, Oam Industries (India) Private Limited, Haldiram Ethnic Foods Private Limited and Mastkin Foods Private Limited, operate in the same or similar lines of business as our Company. Further, our Promoters and certain Directors have interests in other companies in addition to their directorships, as applicable, in the Group Companies, which are in businesses similar to ours, which may result in conflicts of interest. For example, our Promoter, Deepak Agarwal, and our Whole-time Director, Shweta Agarwal, are also directors in Bikaji Mega Food Park Private Limited. While the main objects, contained in the Memorandum of Association, of the Bikaji Mega Food Park Private Limited are similar to our Company; Bikaji Mega Food Park Private Limited presently does not have any business operations. Our Independent Director, Nikhil Kishorchandra Vora is also a director in Hindustan Foods Limited, Parag Milk Foods Limited and Immaculatebites Private Limited. For further details, see the section titled "Group Companies" on pages 199, respectively. We cannot assure you that our Group Companies, will not compete with our existing business or any future business that we may undertake or that their interests will not conflict with ours. Further, in cases of conflict, there can be no assurance that our Promoters or Directors will not favour any of their interests in such other businesses.

Any such future conflict, or situations where our Promoters decide to divert opportunities or conduct business through their other business interests, could have a material adverse effect on our business, reputation, results of operations, financial condition, and cash flows.

63. We have issued Equity Shares during the preceding 12 months at prices that may be lower than the Offer Price.

We have, in the 12 months preceding the filing of this Draft Red Herring Prospectus, issued Equity Shares at prices that may be lower than the Offer Price. See "Capital Structure – Notes to Capital Structure – Issue of equity shares at a price lower than the Offer Price in the last one year" on page 91. The price at which our Company has issued the Equity Shares in the past is not indicative of the price at which they will be issued or traded.

64. Our Company will not receive any proceeds from the Offer.

The Offer comprises an Offer for Sale aggregating up to up to 29,373,984 Equity Shares by the Selling Shareholders. Our Company will not receive any proceeds of the Offer. However, in the event that the Offer is withdrawn or not completed for any reason whatsoever, all the Offer related expenses will be exclusively borne by our Company. The expenses of the Selling Shareholders will, at the outset, be borne by our Company and each Selling Shareholder will reimburse our Company for such expenses (inclusive of taxes) incurred by our Company on behalf of such Selling Shareholders, in relation to the Offer, upon successful completion of the Offer in the manner as prescribed under applicable law and in a manner as may be mutually agreed among our Company and the Selling Shareholders.

65. We face foreign exchange risks that could adversely affect our results of operations and cash flows.

We have foreign currency payables for costs incurred during our export sales business operations and during our equipment procurement processes, capital goods procurement, and are therefore exposed to foreign exchange risk between the Indian Rupee and U.S. dollars and other foreign currencies. Any significant fluctuation in the value of the Indian Rupee against such currencies including as noticed recently in the case of the US Dollar may adversely affect our results of operations. Any appreciation of foreign currencies against the Indian Rupee may result in reduction of our margins and consequently have an adverse effect on business and result of operations. Also see, "Restated Financial Statements – Annexure VI - Note 42: Financial Risk Management" on page 264.

66. Our operations may involve certain transactions in or with countries or persons that are subject to U.S. and other sanctions.

U.S. law generally prohibits U.S. persons from directly or indirectly investing or otherwise doing business in or with certain countries that are the subject of comprehensive sanctions and with certain persons or businesses that have been specially designated by the OFAC or other U.S. government agencies. Other governments and international or regional organizations also administer similar economic sanctions. Although we believe we have compliance systems in place that are sufficient to block prohibited transactions, there can be no assurance that we will be able to fully monitor all of our transactions for any potential violation. We may enter into transactions with suppliers or logistics providers who may be doing business with countries to which certain OFAC-administered and other sanctions apply. There can be no assurance that we will be able to fully monitor all of our transactions for any potential violation. If it were determined that transactions in which we participate violate U.S. or other sanctions, we could be subject to U.S. or other penalties, and our reputation and future business prospects in the United States or with U.S. persons, or in other jurisdictions, could be adversely affected. We rely on our staff to be up-to-date and aware of the latest sanctions in place. Further, investors in the Equity Shares could incur reputational or other risks as the result of our customers' dealings in or with countries or with persons that are the subject of U.S. sanctions.

External Risk Factors

Risks relating to India

67. Changing regulations in India could lead to new compliance requirements that are uncertain.

The regulatory and policy environment in which we operate are evolving and are subject to change. The GoI may implement new laws or other regulations and policies that could affect our business in general, which could lead to new compliance requirements, including requiring us to obtain approvals and licenses from the Government and other regulatory bodies, or impose onerous requirements.

For instance, the GoI has recently introduced (a) the Code on Wages, 2019; (b) the Code on Social Security, 2020; (c) the Occupational Safety, Health and Working Conditions Code, 2020; and (d) the Industrial Relations Code, 2020 which consolidate, subsume and replace numerous existing central labour legislations. While the rules for implementation under these codes have not been notified, we are yet to determine the impact of all or some such laws on our business and operations which may restrict our ability to grow our business in the future and increase our expenses. In another example, the GoI has made it mandatory for business establishments with turnover above a certain size to offer digital modes of payment from November 2019, with no charges being levied on the customers or the merchants by banks and payment service providers. Such measures could adversely impact our income streams in the future and adversely affect its financial performance.

Uncertainty in the applicability, interpretation or implementation of any amendment to, or change in, governing law, regulation or policy in the jurisdictions in which we operate, including by reason of an absence, or a limited body, of administrative or judicial precedent may be time consuming as well as costly for us to resolve and may impact the viability of our current business or restrict our ability to grow our business in the future. We may incur increased costs and other burdens relating to compliance with such new requirements, which may also require significant management time and other resources, and any failure to comply may adversely affect our business, results of operations, financial condition and prospects. Uncertainty in the applicability, interpretation or implementation of any amendment to, or change in, governing law, regulation or policy, including by reason of an absence, or a limited body, of administrative or judicial precedent may be time consuming as well as costly for us to resolve and may impact the viability of our current businesses or restrict our ability to grow our businesses in the future. For instance, the Supreme Court of India has in a decision clarified the components of basic wages which need to be considered by companies while making provident fund payments, which resulted in an increase in the provident fund payments to be made by companies. Any such decisions in future or any further changes in interpretation of laws may have an impact on our results of operations.

68. Natural or man-made disasters, fires, epidemics, pandemics, acts of war, terrorist attacks, civil unrest and other events could materially and adversely affect our business.

Natural disasters (such as typhoons, flooding and earthquakes), epidemics, pandemics such as COVID-19 and man-made disasters, including acts of war, terrorist attacks and other events, many of which are beyond our control, may lead to economic instability, including in India or globally, which may in turn materially and adversely affect our business, financial condition and results of operations. Our operations may be adversely affected by fires, natural disasters and/or severe weather, which can result in damage to our property or inventory and generally reduce our productivity and may require us to evacuate personnel and suspend operations.

A number of countries in Asia, including India, as well as countries in other parts of the world, are susceptible to contagious diseases and, for example, have had confirmed cases of diseases such as the highly pathogenic H7N9, H5N1 and H1N1 strains of influenza in birds and swine and more recently, the COVID-19. A worsening of the current outbreak of COVID-19 pandemic or future outbreaks of COVID-19 or a similar contagious disease could adversely affect the global economy and economic activity in the region. As a result, any present or future outbreak of a contagious disease could have a material adverse effect on our business and the trading price of the Equity Shares

India has from time-to-time experienced instances of social, religious and civil unrest and hostilities between neighbouring countries. Recently there have been ongoing mass protest by farmers, against three farm acts which were passed by the Parliament of India in September 2020. The introduction of the law caused protests in several parts of the country like Delhi, Haryana and Punjab. In case there are mass protests leading to civil unrest, such incidents could impact both our operations and adversely affect our business, financial condition and results of operations. Present relations between India and Pakistan continue to be fragile on the issues of terrorism, armaments and Kashmir. In April 2019, skirmishes along India's border with Pakistan and the downing of an Indian military jet fighter plane significantly escalated tensions between the two countries. India has also experienced terrorist attacks in some parts of the country. In November 2008, several coordinated shooting and bombing attacks occurred across Mumbai, India's financial capital. These attacks resulted in loss of life, property and business. Military activity or terrorist attacks in the future could influence the Indian economy by disrupting communications and making travel more difficult and such political tensions could create a greater perception that investments in Indian companies involve higher degrees of risk. Events of this nature in the future, as well as social and civil unrest within other countries in Asia, could influence the Indian economy and could have a material adverse effect on the market for securities of Indian companies.

69. A downgrade in ratings of India and other jurisdictions we operate in may affect the trading price of the Equity Shares.

Our borrowing costs and our access to the debt capital markets depend significantly on the credit ratings of India. Any further adverse revisions to credit ratings for India and other jurisdictions we operate in by international rating agencies may adversely impact our ability to raise additional financing. This could have an adverse effect on our ability to fund our growth on favourable terms and consequently adversely affect our business and financial performance and the price of the Equity Shares.

70. We may be affected by competition laws in India, the adverse application or interpretation of which could adversely affect our business.

The Competition Act, 2002, of India, as amended ("Competition Act"), regulates practices having an appreciable adverse effect on competition in the relevant market in India ("AAEC"). Under the Competition Act, any formal or informal arrangement, understanding or action in concert, which causes or is likely to cause an AAEC is considered void and may result in the imposition of substantial penalties. Further, any agreement among competitors which directly or indirectly involves the determination of purchase or sale prices, limits or controls production, supply, markets, technical development, investment or the provision of services or shares the market or source of production or provision of services in any manner, including by way of allocation of geographical area or number of customers in the relevant market or directly or indirectly results in bid-rigging or collusive bidding is presumed to have an AAEC and is considered void. The Competition Act also prohibits abuse of a dominant position by any enterprise. If it is proved that the contravention committed by a company took place with the consent or connivance or is attributable to any neglect on the part of, any director, manager, secretary or other officer of such company, that person shall be also guilty of the contravention and may be punished.

The Competition Act aims to, among other things, prohibit all agreements and transactions, which may have an AAEC on competition in India and all agreements entered into by us could be within the purview of the Competition Act. Further, the CCI has extra-territorial powers and can investigate any agreements, abusive conduct or combination occurring outside India if such agreement, conduct or combination has an AAEC in India. However, the impact of the provisions of the Competition Act on the agreements entered into by us cannot be predicted with certainty at this stage. However, since we pursue an acquisition driven growth strategy, we may be affected, directly or indirectly, by the application or interpretation of any provision of the Competition Act, or any enforcement proceedings initiated by the CCI, or any adverse publicity that may be generated due to scrutiny or prosecution by the CCI or if any prohibition or substantial penalties are levied under the Competition Act, it would adversely affect our business, results of operations, cash flows and prospects.

71. Financial instability in other countries may cause increased volatility in Indian financial markets.

The Indian market and the Indian economy are influenced by economic and market conditions in other countries, including conditions in the United States, Europe and certain emerging economies in Asia. Financial turmoil in the United States, Asia and elsewhere in the world in recent years has adversely affected the Indian economy. Any worldwide financial instability may cause increased volatility in the Indian financial markets and, directly or indirectly, adversely affect the Indian economy and financial sector and us. Although economic conditions vary across markets, loss of investor confidence in one emerging economy may cause increased volatility across other economies, including India.

Financial instability in other parts of the world could have a global influence and thereby negatively affect the Indian economy. Financial disruptions could materially and adversely affect our business, prospects, financial condition, results of operations and cash flows. Further, economic developments globally can have a significant impact on our principal markets. Concerns related to a trade war between large economies may lead to increased risk aversion and volatility in global capital markets and consequently have an impact on the Indian economy. Following the United Kingdom's exit from the European Union ("Brexit"), there remains significant uncertainty around the terms of their future relationship with the European Union including trade agreements between the United Kingdom and European Union and, more generally, as to the impact of Brexit on the general economic conditions in the United Kingdom and the European Union and any consequential impact on global financial markets.

In addition, China is one of India's major trading partners and there are rising concerns of a possible slowdown in the Chinese economy as well as a strained relationship with India, which could have an adverse impact on the trade relations between the two countries. In response to such developments, legislators and financial regulators

in the United States and other jurisdictions, including India, implemented a number of policy measures designed to add stability to the financial markets. However, the overall long-term effect of these and other legislative and regulatory efforts on the global financial markets is uncertain, and they may not have the intended stabilising effects. Any significant financial disruption could have a material adverse effect on our business, financial condition and results of operation. These developments, or the perception that any of them could occur, have had and may continue to have a material adverse effect on global economic conditions and the stability of global financial markets and may significantly reduce global market liquidity, restrict the ability of key market participants to operate in certain financial markets or restrict our access to capital. This could have a material adverse effect on our business, financial condition and results of operations and reduce the price of the Equity Shares.

Since December 2019, the ongoing outbreak of COVID-19 has affected countries globally, with the World Health Organisation declaring the outbreak as a pandemic in March 2020. There have been border controls, lockdowns and travel restrictions imposed by various countries, as a result of the COVID-19 outbreak. Such an outbreak of an infectious disease together with the resulting restrictions on travel and/or imposition of lockdown measures have resulted in protracted volatility in domestic and international markets has resulted in a global slowdown and crisis. In particular, the COVID-19 outbreak has caused stock markets worldwide to fluctuate significantly in value and has impacted global economic activity. A number of governments have revised gross domestic product growth forecasts for 2020 and 2021 downwards in response to the economic slowdown caused by the spread of COVID-19, and it is possible that the outbreak of COVID-19 will cause a prolonged global economic crisis or recession.

If we are unable to successfully anticipate and respond to changing economic and market conditions, our business, results of operations and financial condition and prospects may be adversely affected.

72. The Indian tax regime has undergone substantial changes which could adversely affect our business and the trading price of the Equity Shares.

Any change in Indian tax laws could have an effect on our operations. For instance, the Taxation Laws (Amendment) Act, 2019, prescribes certain changes to the income tax rate applicable to companies in India. According to this Act, companies can henceforth voluntarily opt in favour of a concessional tax regime (subject to no other special benefits/exemptions being claimed), which would ultimately reduce the effective tax rate (on gross basis) for Indian companies from 34.94% to approximately 25.17%. Any such future amendments may affect our ability to claim exemptions that we have historically benefited from, and such exemptions may no longer be available to us.

The Government of India has also implemented two major reforms in Indian tax laws, namely the GST, and provisions relating to general anti-avoidance rules ("GAAR"). The indirect tax regime in India has undergone a complete overhaul. The indirect taxes on goods and services, such as central excise duty, service tax, central sales tax, state value added tax, surcharge and excise have been replaced by Goods and Service Tax with effect from July 1, 2017. The GST regime is relatively new and therefore is subject to amendments and its interpretation by the relevant regulatory authorities. GAAR became effective from April 1, 2017. The tax consequences of the GAAR provisions being applied to an arrangement may result in, among others, a denial of tax benefit to us and our business. In the absence of any precedents on the subject, the application of these provisions is subjective. If the GAAR provisions are made applicable to us, it may have an adverse tax impact on us. Further, if the tax costs associated with certain of our transactions are greater than anticipated because of a particular tax risk materializing on account of new tax regulations and policies, it could affect our profitability from such transactions.

The Finance Act, 2020 has, amongst others things, provided a number of amendments to the direct and indirect tax regime, including, without limitation, a simplified alternate direct tax regime. For instance, dividend distribution tax ("**DDT**") will not be payable by a domestic company in respect of dividends declared, distributed or paid by the company after March 31, 2020, and accordingly, such dividends would not be exempt in the hands of the shareholders, both resident as well as non-resident and are likely be subject to tax deduction at source. The Company may or may not grant the benefit of a tax treaty (where applicable) to a non-resident shareholder for the purposes of deducting tax at source from such dividend. Investors should consult their own tax advisors about the consequences of investing or trading in the Equity Shares.

Further, the Government of India has notified the Finance Act, 2021 ("Finance Act") which has introduced various amendments to taxation laws in India. There is no certainty on the impact that the Finance Act may have on our business and operations or on the industry in which we operate. In addition, unfavourable changes in or

interpretations of existing, or the promulgation of new laws, rules and regulations including foreign investment laws governing our business, operations and group structure could result in us being deemed to be in contravention of such laws or may require us to apply for additional approvals. We may incur increased costs relating to compliance with such new requirements, which may also require management time and other resources, and any failure to comply may adversely affect our business, results of operations and prospects. Uncertainty in the applicability, interpretation or implementation of any amendment to, or change in, governing law, regulation or policy, including by reason of an absence, or a limited body, of administrative or judicial precedent may be time consuming as well as costly for us to resolve and may affect the viability of our current business or restrict our ability to grow our business in the future.

We cannot predict whether any new tax laws or regulations impacting our services will be enacted, what the nature and impact of the specific terms of any such laws or regulations will be or whether if at all, any laws or regulations would have an adverse effect on our business.

Further, any adverse order passed by the appellate authorities/ tribunals/ courts would have an effect on our profitability. Due to COVID -19 pandemic, the Government of India had also passed the Taxation and Other Laws (Relaxation of Certain Provisions) Act, 2020, implementing relaxations from certain requirements under, amongst others, the Central Goods and Service Tax Act, 2017 and Customs Tariff Act, 1975. In addition, we are subject to tax related inquiries and claims. We may be particularly affected by claims from tax authorities on account of income tax assessment and GST that combines taxes and levies by the central and state governments into one unified rate of interest with effect from July 1, 2017. For further details, see "Outstanding Litigation and Other Material Developments" on page 320.

73. If inflation were to rise in India, we might not be able to increase the prices of our products at a proportional rate in order to pass costs on to our customers thereby reducing our margins.

Inflation rates in India have been volatile in recent years, and such volatility may continue in the future. India has experienced high inflation in the recent past. Increased inflation can contribute to an increase in interest rates and increased costs to our business, including increased costs of wages and other expenses relevant to our business.

High fluctuations in inflation rates may make it more difficult for us to accurately estimate or control our costs. Any increase in inflation in India can increase our expenses, which we may not be able to adequately pass on to our customers, whether entirely or in part, and may adversely affect our business and financial condition. In particular, we might not be able to reduce our costs or increase the price of our products to pass the increase in costs on to our customers. In such case, our business, results of operations, cash flows and financial condition may be adversely affected.

Further, the Government of India has previously initiated economic measures to combat high inflation rates, and it is unclear whether these measures will remain in effect. There can be no assurance that Indian inflation levels will not worsen in the future.

74. A third-party could be prevented from acquiring control of us post this Offer, because of anti-takeover provisions under Indian law.

As a listed Indian entity, there are provisions in Indian law that may delay, deter or prevent a future takeover or change in control of our Company. Under the Takeover Regulations, an acquirer has been defined as any person who, directly or indirectly, acquires or agrees to acquire shares or voting rights or control over a company, whether individually or acting in concert with others. Although these provisions have been formulated to ensure that interests of investors/shareholders are protected, these provisions may also discourage a third party from attempting to take control of our Company subsequent to completion of the Offer. Consequently, even if a potential takeover of our Company would result in the purchase of the Equity Shares at a premium to their market price or would otherwise be beneficial to our shareholders, such a takeover may not be attempted or consummated because of Takeover Regulations.

75. Investors may not be able to enforce a judgment of a foreign court against us, our Directors, the BRLMs or any of their directors and executive officers in India respectively, except by way of a lawsuit in India.

Our Company is a company incorporated under the laws of India and all of our Directors are located in India. A majority of our assets, our Key Managerial Personnel and officers are also located in India. As a result, it may not be possible for investors to effect service of process upon our Company or such persons in jurisdictions outside

India, or to enforce judgments obtained against such parties outside India. Furthermore, it is unlikely that an Indian court would enforce foreign judgments if that court was of the view that the amount of damages awarded was excessive or inconsistent with public policy, or if judgments are in breach or contrary to Indian law. In addition, a party seeking to enforce a foreign judgment in India is required to obtain approval from the RBI to execute such a judgment or to repatriate outside India any amounts recovered.

Recognition and enforcement of foreign judgments is provided for under Section 13 and Section 44A of the Code of Civil Procedure, 1908. India is not a party to any international treaty in relation to the recognition or enforcement of foreign judgments. India has reciprocal recognition and enforcement of judgments in civil and commercial matters with only a limited number of jurisdictions, such as the United Kingdom, United Arab Emirates, Singapore and Hong Kong. In order to be enforceable, a judgment from a jurisdiction with reciprocity must meet certain requirements established in the Indian Code of Civil Procedure, 1908. The CPC only permits the enforcement and execution of monetary decrees in the reciprocating jurisdiction, not being in the nature of any amounts payable in respect of taxes, other charges, fines or penalties. Judgments or decrees from jurisdictions which do not have reciprocal recognition with India, including the United States, cannot be enforced by proceedings in execution in India. Therefore, a final judgment for the payment of money rendered by any court in a non-reciprocating territory for civil liability, whether or not predicated solely upon the general laws of the nonreciprocating territory, would not be directly enforceable in India. The party in whose favour a final foreign judgment in a non-reciprocating territory is rendered may bring a fresh suit in a competent court in India based on the final judgment within three years of obtaining such final judgment. However, it is unlikely that a court in India would award damages on the same basis as a foreign court if an action were brought in India or that an Indian court would enforce foreign judgments if it viewed the amount of damages as excessive or inconsistent with the public policy in India. Further, there is no assurance that a suit brought in an Indian court in relation to a foreign judgment will be disposed of in a timely manner. In addition, any person seeking to enforce a foreign judgment in India is required to obtain the prior approval of the RBI to repatriate any amount recovered, and we cannot assure that such approval will be forthcoming within a reasonable period of time, or at all, or that conditions of such approval would be acceptable. Such an amount may also be subject to income tax in accordance with applicable law.

Risks relating to the Equity Shares and this Offer

76. The Offer Price of the Equity Shares may not be indicative of the market price of the Equity Shares after the Offer.

Prior to the Offer, there has been no public market for the Equity Shares, and an active trading market on the Stock Exchanges may not develop or be sustained after the Offer. Listing and quotation does not guarantee that a market for the Equity Shares will develop, or if developed, the liquidity of such market for the Equity Shares. The Offer Price of the Equity Shares will be determined by our Company and the Selling Shareholders in consultation with the BRLMs through the Book Building Process. This price will be based on numerous factors, as described under "Basis for the Offer Price" on page 109 and may not be indicative of the market price of the Equity Shares at the time of commencement of trading of the Equity Shares or at any time thereafter. The market price of the Equity Shares may be subject to significant fluctuations in response to, among other factors, variations in our operating results of our Company, market conditions specific to the industry we operate in, developments relating to India, volatility in securities markets in jurisdictions other than India, problems such as temporary closure, broker default and settlement delays experienced by the Indian Stock Exchanges, strategic actions by us or our competitors, variations in the growth rate of financial indicators, variations in revenue or earnings estimates by research publications, and changes in economic, legal and other regulatory factors. Consequently, the price of our Equity Shares may be volatile, and you may be unable to resell your Equity Shares at or above the Offer Price, or at all.

There has been significant volatility in the Indian stock markets in the recent past, and our Equity Share price could fluctuate significantly because of market volatility. A decrease in the market price of our Equity Shares could cause investors to lose some or all of their investment.

77. Investors may be subject to Indian taxes arising out of income arising on the sale of the Equity Shares.

Under current Indian tax laws, unless specifically exempted, capital gains arising from the sale of equity shares in an Indian company is generally taxable in India. A securities transaction tax ("STT") is levied on and collected by an Indian stock exchange on which equity shares are sold. Any gain realized on the sale of listed equity shares held for more than 12 months may be subject to long-term capital gains tax in India at the specified rates depending

on certain factors, such as STT paid, the quantum of gains and any available treaty exemptions. Accordingly, you may be subject to payment of long-term capital gains tax in India, in addition to payment of STT, on the sale of any Equity Shares held for more than 12 months. STT will be levied on and collected by a domestic stock exchange on which the Equity Shares are sold. Further, any gain realized on the sale of our Equity Shares held for a period of 12 months or less will be subject to short-term capital gains tax in India. While non-residents may claim tax treaty benefits in relation to such capital gains income, generally, Indian tax treaties do not limit India's right to impose tax on capital gains arising from the sale of shares of an Indian company.

Further, the Finance Act, 2020 ("Finance Act 2020"), passed by the Parliament of India. The Finance Act 2020 stipulates the sale, transfer and issue of certain securities through exchanges, depositories or otherwise to be charged with stamp duty. The Finance Act 2020 has also clarified that, in the absence of a specific provision under an agreement, the liability to pay stamp duty in case of sale of certain securities through stock exchanges will be on the buyer, while in other cases of transfer for consideration through a depository, the onus will be on the transferor. The stamp duty for transfer of certain securities, other than debentures, on a delivery basis is currently specified under the Finance Act 2020 at 0.015% and on a non-delivery basis is specified at 0.003% of the consideration amount. These amendments have come into effect from July 1, 2020. Under the Finance Act 2020, any dividends paid by an Indian company will be subject to tax in the hands of the shareholders at applicable rates. Such taxes will be withheld by the Indian company paying dividends. The Government of India announced the union budget for Fiscal 2022, following which the Finance Bill, 2021 ("Finance Bill") was introduced in the Lok Sabha on February 1, 2021. Subsequently, the Finance Bill received assent from the President of India on March 28, 2021 and became the Finance Act, 2021 ("Finance Act 2021"). There is no certainty on the impact of Finance Act 2021 on tax laws or other regulations, which may adversely affect the Company's business, financial condition, results of operations or on the industry in which we operate. Investors are advised to consult their own tax advisors and to carefully consider the potential tax consequences of owning Equity Shares.

78. Investors will not be able to sell immediately on an Indian stock exchange any of the Equity Shares they purchase in the Offer.

The Equity Shares will be listed on the Stock Exchanges. Pursuant to applicable Indian laws, certain actions must be completed before the Equity Shares can be listed and trading in the Equity Shares may commence. Investors' book entry, or 'demat' accounts with depository participants in India, are expected to be credited with the Equity Shares within one working day of the date on which the Basis of Allotment is approved by the Stock Exchanges. The Allotment of Equity Shares in this Offer and the credit of such Equity Shares to the applicant's demat account with depository participant could take approximately six Working Days from the Bid Closing Date and trading in the Equity Shares upon receipt of final listing and trading approvals from the Stock Exchanges is expected to commence within six Working Days of the Bid Closing Date. There could be a failure or delay in the listing of the Equity Shares on the Stock Exchanges. Any failure or delay in obtaining the approval or otherwise any delay in commencing trading in the Equity Shares would restrict investors' ability to dispose of their Equity Shares. There can be no assurance that the Equity Shares will be credited to investors' demat accounts, or that trading in the Equity Shares will commence, within the time periods specified in this risk factor. We could also be required to pay interest at the applicable rates if allotment is not made, refund orders are not dispatched or demat credits are not made to investors within the prescribed time periods.

79. Any future issuance of Equity Shares, or convertible securities or other equity linked instruments by us may dilute your shareholding and sale of Equity Shares by shareholders with significant shareholding may adversely affect the trading price of the Equity Shares.

We may be required to finance our growth through future equity offerings. Any future equity issuances by us, including a primary offering of Equity Shares, convertible securities or securities linked to Equity Shares including through exercise of employee stock options, may lead to the dilution of investors' shareholdings in our Company. Any future equity issuances by us or sales of our Equity Shares by our shareholders may adversely affect the trading price of the Equity Shares, which may lead to other adverse consequences including difficulty in raising capital through offering of our Equity Shares or incurring additional debt. Any disposal of Equity Shares by our major shareholders or the perception that such issuance or sales may occur, including to comply with the minimum public shareholding norms applicable to listed companies in India may adversely affect the trading price of the Equity Shares, which may lead to other adverse consequences including difficulty in raising capital through offering of the Equity Shares or incurring additional debt. There can be no assurance that we will not issue Equity Shares, convertible securities or securities linked to Equity Shares or that our Shareholders will not dispose of, pledge or encumber their Equity Shares in the future. Any future issuances could also dilute the value of your

investment in the Equity Shares.In addition, any perception by investors that such issuances or sales might occur may also affect the market price of our Equity Shares.

80. Under Indian law, foreign investors are subject to investment restrictions that limit our ability to attract foreign investors, which may adversely affect the trading price of the Equity Shares.

Under foreign exchange regulations currently in force in India, transfer of shares between non-residents and residents are freely permitted (subject to certain restrictions), if they comply with the pricing guidelines and reporting requirements specified by the RBI. If the transfer of shares, which are sought to be transferred, is not in compliance with such pricing guidelines or reporting requirements or falls under any of the exceptions referred to above, then a prior regulatory approval will be required. Additionally, shareholders who seek to convert Rupee proceeds from a sale of shares in India into foreign currency and repatriate that foreign currency from India require a no-objection or a tax clearance certificate from the Indian income tax authorities.

In addition, pursuant to the Press Note No. 3 (2020 Series), dated April 17, 2020, issued by the DPIIT, which has been incorporated as the proviso to Rule 6(a) of the FEMA Non-debt Rules, all investments under the foreign direct investment route by entities of a country or where the beneficial owner of the Equity Shares is situated in or is a citizen of any such country, can only be made through the Government approval route, as prescribed in the Consolidated FDI Policy dated October 15, 2020 and the FEMA Rules. While the term "beneficial owner" is defined under the Prevention of Money-Laundering (Maintenance of Records) Rules, 2005 and the General Financial Rules, 2017, neither the foreign direct investment policy nor the FEMA Rules provide a definition of the term "beneficial owner". The interpretation of "beneficial owner" and enforcement of this regulatory change involves certain uncertainties, which may have an adverse effect on our ability to raise foreign capital. Further, there is uncertainty regarding the timeline within which the said approval from the GoI may be obtained, if at all.

We cannot assure investors that any required approval from the RBI or any other governmental agency can be obtained on any particular terms or at all. For further information, see "Restrictions on Foreign Ownership of Indian Securities" on page 376.

81. Significant differences exist between Ind AS and other accounting principles, such as U.S. GAAP and IFRS, which investors may be more familiar with and may consider material to their assessment of our financial condition.

Our Restated Financial Statements for Fiscal 2019, 2020 and 2021 and the six months ended September 30, 2021, have been prepared and presented in conformity with Ind AS. Ind AS differs in certain significant respects from IFRS, U.S. GAAP and other accounting principles with which prospective investors may be familiar in other countries. If our financial statements were to be prepared in accordance with such other accounting principles, our results of operations, cash flows and financial position may be substantially different. Prospective investors should review the accounting policies applied in the preparation of our financial statements, and consult their own professional advisers for an understanding of the differences between these accounting principles and those with which they may be more familiar. Any reliance by persons not familiar with Indian accounting practices on the financial disclosures presented in this Draft Red Herring Prospectus should be limited accordingly.

82. The determination of the Price Band is based on various factors and assumptions and the Offer Price of the Equity Shares may not be indicative of the market price of the Equity Shares after the Offer. Further, the current market price of some securities listed pursuant to certain previous issues managed by the BRLMs is below their respective issue prices.

The determination of the Price Band is based on various factors and assumptions and will be determined by our Company and Selling Shareholders in consultation with the BRLMs. Furthermore, the Offer Price of the Equity Shares will be determined by our Company and Selling Shareholders in consultation with the BRLMs through the Book Building Process. These will be based on numerous factors, including factors as described under "Basis for the Offer Price" on page 109 and may not be indicative of the market price for the Equity Shares after the Offer.

In addition to the above, the current market price of securities listed pursuant to certain previous initial public offerings managed by the BRLMs is below their respective issue price. For further details, see "Other Regulatory and Statutory Disclosures – Price information of past issues handled by the BRLMs" on page 340. The factors that could affect the market price of the Equity Shares include, among others, broad market trends, financial performance and results of our Company post-listing, and other factors beyond our control. We cannot assure you

that an active market will develop or sustained trading will take place in the Equity Shares or provide any assurance regarding the price at which the Equity Shares will be traded after listing.

83. QIBs and Non-Institutional Investors are not permitted to withdraw or lower their Bids (in terms of quantity of Equity Shares or the Bid Amount) at any stage after the submission of their Bid, and Retail Individual Investors are not permitted to withdraw their Bids after closure of the Bid/ Offer Closing Date.

Pursuant to the SEBI ICDR Regulations, QIBs and Non-Institutional Investors are required to pay the Bid Amount on submission of the Bid and are not permitted to withdraw or lower their Bids (in terms of quantity of Equity Shares or the Bid Amount) at any stage after submitting a Bid. Retail Individual Investors can revise their Bids during the Bid/ Offer Period and withdraw their Bids until the Bid/ Offer Closing Date. While we are required to complete all necessary formalities for listing and commencement of trading of the Equity Shares on all Stock Exchanges where such Equity Shares are proposed to be listed, including Allotment, within six Working Days from the Bid/ Offer Closing Date or such other period as may be prescribed by the SEBI, events affecting the investors' decision to invest in the Equity Shares, including adverse changes in international or national monetary policy, financial, political or economic conditions, our business, results of operations, cash flows or financial condition may arise between the date of submission of the Bid and Allotment. We may complete the Allotment of the Equity Shares even if such events occur, and such events may limit the Investors' ability to sell the Equity Shares Allotted pursuant to the Offer or cause the trading price of the Equity Shares to decline on listing.

84. Investors may be restricted in their ability to exercise pre-emptive rights under Indian law and thereby may suffer future dilution of their ownership position.

Under the Companies Act, a company having share capital and incorporated in India must offer its holders of equity shares pre-emptive rights to subscribe and pay for a proportionate number of shares to maintain their existing ownership percentages before the issuance of any new equity shares, unless the pre-emptive rights have been waived by adoption of a special resolution by holders of three-fourths of the equity shares voting on such resolution.

However, if the law of the jurisdiction the investors are in, does not permit them to exercise their pre-emptive rights without our Company filing an offering document or registration statement with the applicable authority in such jurisdiction, the investors will be unable to exercise their pre-emptive rights unless our Company makes such a filing. If we elect not to file a registration statement, the new securities may be issued to a custodian, who may sell the securities for the investor's benefit. The value such custodian receives on the sale of such securities and the related transaction costs cannot be predicted. In addition, to the extent that the investors are unable to exercise pre-emptive rights granted in respect of the Equity Shares held by them, their proportional interest in our Company would be reduced.

85. Rights of shareholders of companies under Indian law may be more limited than under the laws of other jurisdictions.

Our Articles of Association, composition of our Board, Indian laws governing our corporate affairs, the validity of corporate procedures, directors' fiduciary duties, responsibilities and liabilities, and shareholders' rights may differ from those that would apply to a company in another jurisdiction. Shareholders' rights under Indian law may not be as extensive and wide-spread as shareholders' rights under the laws of other countries or jurisdictions. Investors may face challenges in asserting their rights as shareholder of our Company than as a shareholder of an entity in another jurisdiction.

86. Compliance with provisions of Foreign Account Tax Compliance Act may affect payments on the Equity Shares.

The U.S. "Foreign Account Tax Compliance Act" (or "FATCA") imposes a new reporting regime and potentially, imposes a 30% withholding tax on certain "foreign passthru payments" made by certain non-U.S. financial institutions (including intermediaries).

If payments on the Equity Shares are made by such non-U.S. financial institutions (including intermediaries), this withholding may be imposed on such payments if made to any non-U.S. financial institution (including an intermediary) that is not otherwise exempt from FATCA or other holders who do not provide sufficient identifying information to the payer, to the extent such payments are considered "foreign passthru payments". Under current

guidance, the term "foreign passthru payment" is not defined and it is therefore not clear whether and to what extent payments on the Equity Shares would be considered "foreign passthru payments". The United States has entered into intergovernmental agreements with many jurisdictions (including India) that modify the FATCA withholding regime described above. It is not yet clear how the intergovernmental agreements between the United States and these jurisdictions will address "foreign passthru payments" and whether such agreements will require us or other financial institutions to withhold or report on payments on the Equity Shares to the extent they are treated as "foreign passthru payments". Prospective investors should consult their tax advisors regarding the consequences of FATCA, or any intergovernmental agreement or non-U.S. legislation implementing FATCA, to their investment in Equity Shares.

87. U.S. holders should consider the impact of the passive foreign investment company rules in connection with an investment in our Equity Shares.

A foreign corporation will be treated as a passive foreign investment company ("PFIC") for U.S. federal income tax purposes for any taxable year in which either: (i) at least 75% of its gross income is "passive income" or (ii) at least 50% of its gross assets during the taxable year (based on of the quarterly values of the assets during a taxable year) are "passive assets," which generally means that they produce passive income or are held for the production of passive income.

There can be no assurance that our Company will or will not be considered a PFIC in the current or future years. The determination of whether or not our Company is a PFIC is a factual determination that is made annually after the end of each taxable year, and there can be no assurance that our Company will not be considered a PFIC in the current taxable year or any future taxable year because, among other reasons, (i) the composition of our Company's income and assets will vary over time, and (ii) the manner of the application of relevant rules is uncertain in several respects. Further, our Company's PFIC status may depend on the market price of its Equity Shares, which may fluctuate considerably.

SECTION III – INTRODUCTION

THE OFFER

The following table summarizes details of the Offer:

The Offer comprises of:	
Offer of Equity Shares by way of Offer for Sale by the Selling	Up to 29,373,984 Equity Shares, aggregating up to ₹ [•]
Shareholders (1)(2)	million
of which	
Employee Reservation Portion ⁽³⁾⁽⁴⁾	Up to [●] Equity Shares aggregating up to ₹ [●] million
4 P 1	
Accordingly	TI 4 [-] E '4 C1 4' 4 \$(-1 '11'
The Net Offer	Up to [●] Equity Shares aggregating up to ₹ [●] million
which includes:	
A) QIB Portion (5)(6)	Not more than [•] Equity Shares up to ₹ [•] million
of which:	
(i) Anchor Investor Portion	Up to [●] Equity Shares
(ii) Net QIB Portion (assuming Anchor Investor Portion is	[●] Equity Shares
fully subscribed)	
of which:	
(a) Available for allocation to Mutual Funds only (5%	[•] Equity Shares
of the Net QIB Portion)	I I I I I I I I I I I I I I I I I I I
(b) Balance of the Net QIB Portion for all QIBs	[•] Equity Shares
including Mutual Funds	
B) Non-Institutional Portion ⁽⁴⁾	Not less than [•] Equity Shares up to ₹ [•] million
b) ivon-institutionar i ortion	Not less than [•] Equity Shares up to \ [•] minion
C) Retail Portion (7)	Not less than [•] Equity Shares up to ₹ [•] million
0) 1101411 1 0111011	rico rese unum [-] Equity emutes up to v [-] minion
Pre and post-Offer Equity Shares	
• •	
Equity Shares outstanding prior to the Offer (as at the date of this	249,509,880 Equity Shares
Draft Red Herring Prospectus)	- '
Equity Shares outstanding after the Offer	249,509,880 Equity Shares
Use of Offer Proceeds	See "Objects of the Offer" on page 107. Our Company
	will not receive any proceeds from the Offer for Sale.

- The Offer has been authorized by a resolution of our Board dated November 15, 2021 and resolution of shareholders dated November 30, 2021.
- (2) The Offer for Sale has been authorised by the Selling Shareholders as follows:

Selling Shareholder	Aggregate number of Equity Shares being offered in the Offer for Sale	Date of approval	Date of consent letter
Shiv Ratan Agarwal	Up to 2,500,000 Equity Shares	NA	February 19, 2022
Deepak Agarwal	Up to 2,500,000 Equity Shares	NA	February 19, 2022
India 2020 Maharaja, Limited	Up to 12,110,967 Equity Shares	February 18, 2022	February 18, 2022
Intensive Softshare Private Limited	Up to 50,000 Equity Shares	February 19, 2022	February 19, 2022
IIFL Special Opportunities Fund	Up to 3,110,056 Equity Shares	December 8, 2021	February 19, 2022
IIFL Special Opportunities Fund- Series 2	Up to 1,995,552 Equity Shares	December 8, 2021	February 19, 2022
IIFL Special Opportunities Fund- Series 3	Up to 976,179 Equity Shares	December 8, 2021	February 19, 2022
IIFL Special Opportunities Fund- Series 4	Up to 2,753,339 Equity Shares	December 8, 2021	February 19, 2022

Selling Shareholder	Aggregate number of Equity Shares being offered in the Offer for Sale	Date of approval	Date of consent letter
IIFL Special Opportunities Fund- Series 5	<i>Up to 2,162,226 Equity Shares</i>	December 8, 2021	February 19, 2022
Avendus Future Leaders Fund I	Up to 1,215,665 Equity Shares	February 8, 2022	February 19, 2022

Each Selling Shareholder confirms, severally and not jointly that the Offered Shares are eligible for being offered for sale as part of the Offer for Sale in terms of the SEBI ICDR Regulations. Each Selling Shareholder, severally and not jointly, confirms that it has authorized the sale of its portion of the Offered Shares in the Offer for Sale.

- (3) The initial Allotment to an Eligible Employee in the Employee Reservation Portion shall not exceed ₹200,000, however, an Eligible Employee may submit a Bid for a maximum Bid Amount of ₹500,000 under the Employee Reservation Portion. Only in the event of an undersubscription in the Employee Reservation Portion, the unsubscribed portion may be Allotted on a proportionate basis to Eligible Employees Bidding in the Employee Reservation Portion, for a value in excess of ₹200,000, subject to the total Allotment to an Eligible Employee not exceeding ₹500,000. The unsubscribed portion if any, in the Employee Reservation Portion (after allocation up to ₹500,000), shall be added back to the Net Offer.
- (4) Our Company and the Selling Shareholders, in consultation with the BRLMs, may offer an Employee Discount of up to [•]% to the Offer Price (equivalent of ₹[•] per Equity Share), which shall be announced at least two Working Days prior to the Bid/Offer Opening Date.
- (5) Our Company and the Selling Shareholders may, in consultation with the BRLMs, allocate up to 60% of the QIB Portion to Anchor Investors on a discretionary basis. The QIB Portion will accordingly be reduced for the Equity Shares allocated to Anchor Investors. One-third of the Anchor Investor Portion shall be reserved for domestic Mutual Funds, subject to valid Bids being received from domestic Mutual Funds at or above the Anchor Investor Allocation Price. In the event of under-subscription in the Anchor Investor Portion, the remaining Equity Shares shall be added to the QIB Portion. 5% of the Net QIB Portion shall be available for allocation on a proportionate basis to Mutual Funds only, and the remainder of the Net QIB Portion shall be available for allocation on a proportionate basis to all QIB Bidders, including Mutual Funds, subject to valid Bids being received at or above the Offer Price. In the event the aggregate demand from Mutual Funds is less than as specified above, the balance Equity Shares available for Allotment in the Mutual Fund Portion will be added to the Net QIB Portion and allocated proportionately to the QIB Bidders in proportion to their Bids. For details, see "Offer Procedure" on page 357.
- (6) Under-subscription, if any, in the QIB Portion would not be allowed to be met with spill-over from other categories or a combination of categories. Subject to valid Bids being received at or above the Offer Price, under-subscription, if any, in any category except the QIB Portion, would be allowed to be met with spill over from any other category or combination of categories, as applicable, at the discretion of our Company and the Selling Shareholders, in consultation with the BRLMs and the Designated Stock Exchange.
- (7) Allocation to Bidders in all categories, except Anchor Investors, if any and Retail Individual Investors, shall be made on a proportionate basis subject to valid Bids received at or above the Offer Price. The allocation to each Retail Individual Investor shall not be less than the minimum Bid Lot, subject to availability of Equity Shares in the Retail Portion and the remaining available Equity Shares, if any, shall be allocated on a proportionate basis. Allocation to Anchor Investors shall be on a discretionary basis. For details, see "Offer Procedure" on page 357.

For details, including in relation to grounds for rejection of Bids, refer to "Offer Structure" and "Offer Procedure" on page 353 and 357, respectively. For details of the terms of the Offer, see "Terms of the Offer" on page 347.

SUMMARY FINANCIAL INFORMATION

The following table set forth summary financial information derived from the Restated Financial Statements. The summary financial information presented below should be read in conjunction with "Restated Financial Statements" and "Management's Discussion and Analysis of Financial Condition and Results of Operations" on pages 204 and 271, respectively.

[The remainder of this page has intentionally been left blank]

Restated Balance Sheet

	(All amounts in ₹ million, unless otherwise			
Particulars	As at September 30, 2021	As at March 31, 2021	As at March 31, 2020	As at March 31, 2019
ASSETS				
NON-CURRENT ASSETS				
Property, plant and equipment	4,155.34	4,071.18	3,904.03	3,821.47
Capital work-in-progress	591.90	360.77	28.83	131.31
Investment property	37.08	37.08	52.08	28.27
Intangible assets	16.93	19.01	14.93	17.01
Right-of-use asset	281.10	98.54	96.82	101.28
Financial assets				
Investment	1,100.78	687.98	365.01	29.92
Other financial assets	242.10	170.45	49.59	114.62
Other assets	345.17	337.20	160.25	89.45
Income tax assets (net)	32.21	31.42	68.83	38.64
TOTAL NON-CURRENT ASSETS	6,802.61	5,813.63	4,740.37	4,371.97
CURRENT ASSETS				
Inventories	838.68	567.68	364.86	383.27
Financial assets				
Loans	48.93	12.22	60.14	-
Trade receivables	846.80	473.09	417.13	389.78
Cash and cash equivalents	153.69	17.59	44.05	172.42
Bank balances other than cash and cash equivalents	1,359.77	856.48	838.72	789.61
Other financial assets	330.66	190.96	203.13	124.00
Other assets	281.30	239.83	98.03	77.91
TOTAL CURRENT ASSETS	3,859.83	2,357.85	2,026.06	1,936.99
TOTAL ASSETS	10,662.44	8,171.48	6,766.43	6,308.96
EQUITY AND LIABILITIES				
EQUITY				
Equity share capital	249.95	243.13	243.13	243.13
Other equity	7,719.82	5,813.55	5,048.56	4,454.59
Total equity attributable to shareholders of the	7,969.77	6,056.68	5,291.69	4,697.72
Company	0.40	10.20	2.22	
Non-controlling interest	8.49	18.39	0.00	-
TOTAL EQUITY	7,978.26	6,075.07	5,291.69	4,697.72
NON-CURRENT LIABILITIES				
Financial liabilities				
Borrowings	317.23	142.06	169.04	340.54
Lease liabilities	166.45	8.27	4.60	-
Provisions	13.18	19.20	40.64	21.23
Deferred tax liabilities (net)	294.48	293.24	334.79	386.43
Other liabilities	16.40	12.54		-
TOTAL NON-CURRENT LIABILITIES	807.74	475.31	549.07	748.20
CURRENT LIABILITIES				
Financial liabilities		510.15	2.72.00	202.54
Borrowings	750.05	719.47	353.98	382.54
Lease liabilities	24.93	4.54	11.88	12.13
Trade payables	160.22	51.05	10.10	27.02
Total outstanding dues of micro enterprises and	169.33	51.05	12.10	37.82
small enterprises; and	400.54	272.55	120.00	254.72
Total outstanding dues of creditors other than micro	489.54	373.55	130.89	254.73
enterprises and				
small enterprises	206.41	221 77	277.52	101 54
Other financial liabilities	206.41	231.77	277.53	101.54
Other liabilities	145.67	112.05	111.92	58.73
Provisions Control Little (19)	41.56	28.96	27.37	15.55
Current tax Liabilities (net)	48.95	99.71	027.67	-
TOTAL CURRENT LIABILITIES	1,876.44	1,621.10	925.67	863.04
TOTAL LIABILITIES	2,684.18	2,096.41	1,474.74	1,611.24
TOTAL EQUITY AND LIABILITIES	10,662.44	8,171.48	6,766.43	6,308.96

Restated Statement of Profit and Loss

(All amounts ₹ million, unless otherwise stated)

	· · · · · · · · · · · · · · · · · · ·	nounts ₹ millior	ı, unless otherv	vise statea)
Particulars	For the six months period ended September 30, 2021	Year ended March 31, 2021	Year ended March 31, 2020	Year ended March 31, 2019
Revenue:				
Revenue from operations	7,717.32	13,107.49	10,745.51	9,013.62
Other income	53.99	114.63	83.50	92.84
Total income	7,771.31	13,222.12	10,829.01	9,106.46
Expenses:				
Cost of materials consumed	5,666.96	9,092.57	7,208.37	6,279.67
Purchase of stock-in-trade	207.23	311.55	227.42	187.78
Changes in inventories of finished goods	(229.98)	(35.17)	13.37	(24.11)
Employee benefits expense	441.80	698.75	646.13	549.81
Depreciation, amortisation and impairment expenses	179.81	331.20	341.95	227.53
Finance costs	33.12	29.95	51.14	39.46
Other expenses	914.59	1,592.14	1,704.22	1,087.76
Total expenses	7,213.53	12,020.99	10,192.60	8,347.90
	,			
Profit before tax	557.78	1,201.13	636.41	758.56
Tax expense:				
Current tax	149.81	309.75	155.21	180.86
Deferred tax charge / (credit)	(1.33)	(11.98)	(82.51)	66.79
Tax expenses of earlier year	-	_	-	1.62
Profit after tax	409.30	903.36	563.71	509.29
Other comprehensive income				
Items that will not be reclassified to profit or loss				
Net (loss) / gain on equity instrument through other	11.53	(113.43)	132.49	(0.15)
comprehensive income		,		
Remeasurement (loss) on defined benefit plans	(1.48)	(4.99)	(13.75)	(9.55)
Income tax benefit/ (charge) relating to Items that will	(2.57)	29.81	(30.43)	3.39
not be reclassified to profit or loss	` ,		, ,	
Items that will be reclassified to profit or loss				
Exchange difference on translation of foreign	-	0.94	(0.05)	-
operations			, , ,	
Income tax (charge) / benefit relating to Items that	-	(0.24)	0.01	-
will not be reclassified to profit or loss		, ,		
Total other comprehensive (loss) / income for the period / year (net of tax)	7.48	(87.91)	88.27	(6.31)
Total comprehensive income	416.78	815.45	651.98	502.98
Profit after tax is attributable to	710.70	013,43	031.70	302.70
Owners of the holding Company	419.27	902.07	563.71	509.29
Non-controlling interest	(9.97)	1.29	0.00	309.29
Other comprehensive income is attributable to	(3.37)	1.47	0.00	-
Owners of the holding Company	7.55	(87.91)	88.27	(6.31)
Non-controlling interest	(0.07)		0.00	(0.31)
Total comprehensive income is attributable to	(0.07)	-	0.00	-
Owners of the holding Company	426.82	814.16	651.00	502.96
			651.98	302.90
Non-controlling interest	(10.04)	1.29	0.00	-
Earnings per Equity Share (Equity Shares of face value of ₹ 1 each)				
Basic and diluted (adjusted)	1.71	3.71	2.32	2.11

Restated Statement of Cash Flows

(All amounts in ₹ million, unless otherwise stated)

	,	amounts in ₹ m	illion, unless of	therwise stated)
Particulars	For the six months period Ended September 30, 2021	Year ended March 31, 2021	Year ended March 31, 2020	Year ended March 31, 2019
CASH FLOW FROM OPERATING ACTIVITIES				
Net profit before tax	557.78	1,201.13	636.41	758.56
Adjustments for:				
Depreciation, amortisation and impairment expenses	179.81	331.20	341.95	227.53
Foreign exchange loss / (gain), net	1.03	(1.48)	(6.93)	(10.28)
Gain on lease modification	(1.22)	(0.44)	-	-
Interest income	(32.85)	(68.65)	(74.59)	(63.35)
Liabilities written back to the extent no longer required	(15.21)	(42.14)	(0.66)	(2.49)
Amortisation of deferred grant income	(1.50)	(0.26)		-
Finance costs	33.12	29.95	51.14	39.46
Fair value adjustment on investment	(2.66)	11.36	23.90	
Provision for doubtful debts Bad debts/ advances written off	0.99	5.25 0.46	1.83 1.87	5.83
Property, plant and equipment written off	1.02	0.40	1.67	13.59
Security deposits written off	2.00	-	-	1.12
Amortisation of security deposit	0.50	0.42		_
Interest income on security deposit	(0.42)	(1.51)	(0.22)	(0.22)
Provision for slow moving inventory	4.50	11.30	1.12	0.93
Loss due to fire	-	-	2.47	-
Provision for refund liabilities	3.86	5.32	-	-
(Gain) / loss on sale of property, plant and equipments (net)	(0.12)	0.75	6.12	0.53
OPERATING PROFIT BEFORE WORKING CAPITAL CHANGES	731.23	1,482.66	984.41	971.21
Adjustments for:				
(Increase) in trade receivables	(374.83)	(51.67)	(24.12)	(56.07)
(Increase) / decrease in loans	(38.41)	47.92	(60.15)	18.39
(Increase) / decrease in other current financial assets	0.13	10.57	(79.92)	(18.20)
(Increase) in other current assets	(42.49)	(101.28)	(22.61)	(28.01)
(Increase) / decrease in inventories	(275.33)	(212.76)	17.30	(69.44)
(Increase) / decrease in other non-current financial assets	1.62	(19.68)	34.84	(7.53)
(Increase) in other non-current assets	(20.11)	(26.93)	(80.50)	(3.90)
Increase/ (decrease) in trade payables	234.38	266.86	(149.56)	74.40
Increase/ (decrease) in other current financial liabilities	45.16	39.45	(20.17)	(68.12)
Increase/ (decrease) other current liabilities	34.12	(15.76)	53.81	(8.98)
(Decrease) / increase in provisions	20.16	(26.89)	10.12	96.98
CASH GENERATED FROM OPERATIONS	315.63	1,392.49	663.45	900.73
Tax paid (net of refund, including interest) NET CASH GENERATED FROM OPERATING ACTIVITIES (A)	(201.64) 113.99	(172.63) 1,219.86	(116.86) 546.59	(213.68) 687.05
CASH FLOW FROM INVESTING ACTIVITIES:	1		I	ı
Purchase of property, plant and equipments	(513.08)	(744.33)	(411.05)	(751.39)
Consideration paid (net of cash acquired) on business combination (Refer Note 46)	-	32.81	-	-
Sale of Investment in equity instrument	-	0.55	-	
Investment in deposits	(732.38)	(119.80)	(18.08)	(244.34)
Sale of property, plant and equipments	4.27	6.90	5.67	18.77
Interest received	43.14	83.47	74.81	63.35
Investment in equity share	-	-	-	(0.50)
Investment in preference shares	-	-	-	(1.00)
Investment in other instruments	(397.50)	(448.30)	(226.50)	-
NET CASH USED IN INVESTING ACTIVITIES (B)	(1,595.55)	(1,188.69)	(575.15)	(915.11)
CASH FLOW FROM FINANCING ACTIVITIES:	1 4		Г	
Proceed from issue of shares (including security premium)	1,500.00	-	-	1,220.00
Issue expenses paid	(0.75)	-	-	(38.46)
Proceeds from borrowings	238.85	49.00	8.68	263.10
Repayments of borrowings	(83.98)	(234.51)	(152.28)	(767.76)

	For the six months	Year ended	Year ended	Year ended
Particulars	period Ended	March 31,	March 31.	March 31,
- H. W. W. W. W.	September	2021	2020	2019
	30, 2021			
Net change in cash credit	83.81	184.25	(56.79)	(177.76)
Grant received	-	19.89	-	-
Dividend paid (including dividend distribution tax)	-	(48.63)	(58.92)	(58.92)
Principal paid on lease liabilities	(8.55)	(29.97)	(4.14)	(4.63)
Interest paid	(30.15)	(29.17)	(49.09)	(36.54)
Interest paid on lease liabilities	(2.51)	(1.50)	(2.05)	(1.46)
NET CASH (USED IN)/ GENERATED FROM	1,696.72	(90.64)	(314.59)	397.57
FINANCING ACTIVITIES (C)				
NET INCREASE / (DECREASE) IN CASH AND CASH	215.16	(59.47)	(343.15)	169.51
EQUIVALENTS (A+B+C)				
OPENING CASH AND CASH EQUIVALENTS	(229.26)	(170.73)	172.42	2.91
EXCHANGE DIFFERENCE ON TRANSLATION OF	-	0.94	-	-
FOREIGN OPERATIONS				
CLOSING CASH AND CASH EQUIVALENTS	(14.10)	(229.26)	(170.73)	172.42
Reconciliation of cash and cash equivalents with the Balance	e Sheet		Т	T
Cash and bank balances as per balance sheet				
Balance with banks				1=0.01
- On current accounts (refer note 14)	76.48	15.98	42.84	170.81
Cheques on hand (refer note 14)	75.00	-	-	-
In grant escrow account (refer note 15)	-	4.36	-	-
Cash on hand (refer note 14)	2.21	1.61	1.21	1.61
Bank overdraft (refer note 20)	(0.79)	-	-	-
Loans repayable on demand (refer note 20)	(167.00)	(200.00)	-	-
Book overdraft (refer note 24)	-	(51.21)	(214.78)	-
Cash and cash equivalents at the end of the period/ year	(14.10)	(229.26)	(170.73)	172.42
Movement in financial liabilities:				
Non-current and current borrowings				
Opening balance	259.49	306.38	449.98	954.64
Additions through business acquisitions (Refer note 46)	-	138.62	-	-
Repayment of Borrowing - including interest	(83.98)	(234.51)	(152.28)	(767.76)
Proceeds from borrowings	238.85	49.00	8.68	263.10
Closing balance	414.36	259.49	306.38	449.98
Reconciliation of Non-current and current borrowings with			1.00.01	240.74
Secured term loans from banks (refer note 20)	317.23	142.06	169.04	340.54
Current maturities of long term loan (refer note 20)	95.33	67.35	135.12	106.89
Short term loan against fixed deposits (refer note 20)	-	49.00	-	-
Interest payable on borrowings (refer note 24)	1.80	1.08	2.22	2.55
Total Non-current and current borrowings	414.36	259.49	306.38	449.98

(All amounts in INR million, unless otherwise stated)

	(Au amounts in	i IIVK miiiiOn, ur	itess other wise	sinien)
Particular	For the six months period ended September 30, 2021	Year ended March 31, 2021	Year ended March 31, 2020	Year ended March 31, 2019
Movement in lease liabilities				
Opening balance	12.81	16.48	20.62	-
Cash movements				
Payment of lease liabilities	(11.06)	(31.05)	(6.19)	(4.63)
Non cash movements				
Recognition of lease liabilities	189.98	9.72	-	15.30
Additions through business acquisitions (Refer note 46)	-	146.98	-	-
Interest expense for the period / year	7.21	1.50	2.05	1.46
Lease liabilities written back	(6.34)	(130.38)	-	-
Gain on lease modification	(1.22)	(0.44)	-	-
Closing balance of lease liabilities	191.38	12.81	16.48	12.13
Reconciliation of lease liabilities with the balance sheet				
Lease liabilities - non current	166.45	8.27	4.60	-
Lease liabilities - current	24.93	4.54	11.88	12.13
Total Lease liabilities	191.38	12.81	16.48	12.13

GENERAL INFORMATION

Our Company was originally incorporated as "Shivdeep Industries Limited" as a public limited company under the Companies Act, 1956 at Bikaner, pursuant to a certificate of incorporation dated October 6, 1995 issued by the RoC and received a certificate of commencement of business from the RoC on October 27, 1995, following our conversion from the erstwhile partnership firm, "Shivdeep Food Products" to "Shivdeep Industries Limited". Subsequently, the name of our Company was changed from "Shivdeep Industries Limited" to "Bikaji Foods International Limited", to reflect the name of the brand in the name of the Company, pursuant to the Shareholders' resolution dated September 8, 2011 and a fresh certificate of incorporation issued by RoC recording the change in name was issued on October 5, 2011. For further details including in relation to changes in name and registered office of our Company, see "History and Certain Corporate Matters" on page 167.

Registered and Corporate Office of our Company

The address and certain other details of our Registered and Corporate Office are as follows:

Registered Office:

Bikaji Foods International Limited

F 196-199, F 178 and E 188, Bichhwal Industrial Area, Bikaner – 334 006 Rajasthan, India

Corporate Office:

Bikaji Foods International Limited

Plot No. E-558-561, C -569-572, E -573-577, F-585-592, Karni Extension, RIICO Industrial Area, Bikaner – 334 004 Rajasthan, India

For details of the changes in our Registered and Corporate Office, see "History and Certain Corporate Matters-Changes in the registered office" on page 167.

Company Registration Number and Corporate Identity Number

The registration number and corporate identity number of our Company are as follows:

(a) Registration number: 010856

(b) Corporate identity number: U15499RJ1995PLC010856

The Registrar of Companies

Our Company is registered with the Registrar of Companies, Rajasthan at Jaipur, which is situated at the following address:

C/6-7, 1st Floor Residency Area, Civil Lines, Jaipur - 302 001, Rajasthan, India

Board of Directors

The following table sets out the brief details of our Board of Directors as on the date of this Draft Red Herring Prospectus:

Name	Designation	DIN	Address
Shiv Ratan Agarwal	Chairman and Whole-time Director	00192929	Haldiram House, C-57, Sadul Gunj, Bikaner – 334 001, Rajasthan, India
Deepak Agarwal	Managing Director	00192890	Haldiram House, C-57, Sadul Gunj, Bikaner – 334 001, Rajasthan, India
Shweta Agarwal	Whole-time Director	00619052	Haldiram House, C-57, Sadul Gunj, Bikaner – 334 001, Rajasthan, India
Sachin Kumar Bhartiya	Non-Executive Director (Nominee of India 2020 Maharaja, Limited and Lighthouse India Fund III, Limited)	02122147	A-1504, Oberoi Woods, Mohan Gokhale Road, Goregaon East, Mumbai – 400 063, Maharashtra, India
Anshuman Goenka	Non-Executive Director (Nominee of IIFL Special Opportunities Funds)	02276712	D-0604, Ashok Garden, Tokersey Jivaraj Road, Sewri, Sewree, Mumbai – 400 015, Maharashtra, India
Siraj Azmat Chaudhry	Independent Director	00161853	S-12 B, Windsor Court, Galleria, DLF-IV, Gurgaon – 122 009, Haryana, India
Richa Manoj Goyal	Independent Director	00159889	501, Prakruti Apartment, Opposite Uma Bhavan, Bhalar Road, Surat – 395 017, Gujarat, India
Pulkit Anilkumar Bachhawat	Independent Director	07685824	B-13, Shyam Apartment Part-I, Behind Circuit House, Shahibaug, Ahmedabad – 380 004, Gujarat, India
Nikhil Kishorchandra Vora	Independent Director	05014606	1002, Surya Towers, Nathalal Parekh Marg, Opposite Don Bosco School, Matunga East, Mumbai – 400 019, Maharashtra, India
		00380769	House no 402B Hamilton Court, DLF Phase 4, Galleria, Gurugram – 122 009, Haryana, India

For further details of our Board of Directors, see "Our Management - Board of Directors" on page 175.

Company Secretary and Compliance Officer

Divya Navani is the Company Secretary and Compliance Officer of our Company. Her contact details are as follows:

Divya Navani

Plot no E-558-561, C -569-572, E -573-577, F-585-592,

Karni Extension, RIICO Industrial Area, Bikaner – 334 004, Rajasthan, India

Telephone: +91 151 2259914 Email: cs@bikaji.com

Book Running Lead Managers

JM Financial Limited

7th Floor, Cynergy Appasaheb Marathe Marg, Prabhadevi, Mumbai – 400 025 Maharashtra, India

Telephone: +91 22 6630 3030/ 3262

E-mail: bikaji.ipo@jmfl.com Website: www.jmfl.com

Investor grievance e-mail: grievance.ibd@jmfl.com

Contact person: Prachee Dhuri SEBI registration no.: INZ000195834

Axis Capital Limited

1st Floor, Axis House

C-2 Wadia International Center Pandurang Budhkar Marg, Worli Mumbai – 400 025, Maharashtra, India

Telephone: +91 22 4325 2180 E-mail: bikaji.ipo@axiscap.in Website: www.axiscapital.co.in

Investor grievance e-mail: complaints@axiscap.in

Contact person: Harish Patel

SEBI registration no.: INM000012029

IIFL Securities Limited*

10th Floor, IIFL Centre,

Kamala City, Senapati Bapat Marg

Lower Parel (West)

Mumbai – 400 013, Maharashtra, India

Tel: +91 22 4646 4600 **Email:** bikaji.ipo@iiflcap.com

Investor grievance e-mail: ig.ib@iiflcap.com

Website: www.iiflcap.com

Contact person: Pinak Rudra Bhattacharyya/ Nishita

Mody

SEBI registration number: INM000010940

Kotak Mahindra Capital Company Limited

1st Floor, 27 BKC, Plot No. 27 G Block, Bandra Kurla Complex Bandra (East) Mumbai – 400 051

Maharashtra, India

Telephone: +91 22 4336 0000 **Email:** bikaji.ipo@kotak.com

Website: www.investmentbank.kotak.com

Investor grievance e-mail: kmccredressal@kotak.com

Contact person: Ganesh Rane

SEBI registration no.: INM000008704

Intensive Fiscal Services Private Limited*

914, 9th Floor, Raheja Chambers

Free Press Journal Marg

Nariman Point

Mumbai – 400 021, Maharashtra, India

Telephone: + 91 22 2287 0443

Email: bikaji.ipo@intensivefiscal.com

Investor grievance e-mail: ipo@intensivefiscal.com

Website: www.intensivefiscal.com

Contact person: Harish Khajanchi / Anand Rawal

SEBI Registration No.: INM000011112

Syndicate Members

[•]

Statement of inter-se allocation of responsibilities among the Book Running Lead Managers

The responsibilities and coordination by the BRLMs for various activities in the Offer are as follows:

Capital structuring, positioning strategy and due diligence of the Company including its operations/management/business plans/legal etc. Drafting and design of the Draft Red Herring Prospectus and of statutory advertisements including a memorandum containing salient features of the Prospectus. The Managers shall ensure compliance with stipulated requirements and completion of prescribed formalities with the Stock Exchanges, RoC and SEBI including finalisation of Prospectus and RoC filing. Drafting and approval of all statutory advertisement.	and Kotak	JM Financial
Drafting and approval of all statutory advertisement		
Drawing and approval of an statutory advertisement.	JM Financial, Axis Capital and Kotak	JM Financial
Drafting and approval of all publicity material other than statutory advertisement as mentioned above including corporate advertising, brochure, etc. and filing of media compliance report.	JM Financial, Axis Capital and Kotak	Kotak
Appointment of Registrar to the Offer, Advertising Agency and Printer to the Offer including co-ordination for their agreements.	JM Financial, Axis Capital and Kotak	JM Financial
Appointment of all other intermediaries and including co-ordination for all other agreements.	JM Financial, Axis Capital and Kotak	Axis Capital
Preparation of road show presentation and frequently asked questions.	JM Financial, Axis Capital, Kotak, IIFL* and Intensive*	Kotak
International institutional marketing of the Offer, which will cover, inter alia:Finalizing the list and division of international investors for	JM Financial, Axis Capital, Kotak, IIFL* and Intensive*	Axis Capital
F F I I	Appointment of Registrar to the Offer, Advertising Agency and Printer to the Offer including co-ordination for their agreements. Appointment of all other intermediaries and including co-ordination for all other agreements. Preparation of road show presentation and frequently asked questions. International institutional marketing of the Offer, which will cover, internalia: Finalizing the list and division of international investors for	Appointment of Registrar to the Offer, Advertising Agency and Printer to the Offer including co-ordination for their agreements. Appointment of all other intermediaries and including co-ordination for their agreements. Appointment of all other intermediaries and including co-ordination for all other agreements. Preparation of road show presentation and frequently asked questions. Preparation of road show presentation and frequently asked questions. International institutional marketing of the Offer, which will cover, miter alia: JM Financial, Axis Capital, Kotak, IIFL* and Intensive* My Financial, Axis Capital, Kotak, IIFL* and Intensive*

^{*}Role of IIFL Securities Limited and Intensive Fiscal Services Private Limited shall be limited only to marketing of the Offer.

S. No	Activity	Responsibility	Co-ordinator
	Finalizing international road show and investor meeting schedules.		
8.	Domestic institutional marketing of the Offer, which will cover, <i>interalia</i> :	JM Financial, Axis Capital, Kotak, IIFL* and Intensive*	JM Financial
	 Institutional marketing strategy; Finalizing the list and division of domestic investors for one-to-one meetings; and Finalizing domestic road show and investor meeting schedules. 		
9.	 Retail marketing of the Offer, which will cover, inter alia: Formulating marketing strategies, preparation of publicity budget; Finalising media, marketing and public relations strategy; Finalising centres for holding conferences for brokers etc; Finalising collection centers; Arranging for selection of underwriters and underwriting agreement; and Follow-up on distribution of publicity and Offer material 	JM Financial, Axis Capital, Kotak, IIFL* and Intensive*	IIFL
	including form, RHP/Prospectus and deciding on the quantum of the Offer material.		
10.	 Non-Institutional marketing of the Offer, which will cover, inter alia: Finalising media, marketing and public relations strategy; and Finalising centres for holding conferences for brokers, etc. 	JM Financial, Axis Capital, Kotak, IIFL* and Intensive*	Intensive
11.	Managing anchor book related activities and submission of letters to regulators post completion of anchor allocation, book building software, bidding terminals and mock trading, payment of 1% security deposit to the designated stock exchange.	JM Financial, Axis Capital and Kotak	Kotak
12.	Managing the book and finalization of pricing in consultation with the Company.	JM Financial, Axis Capital and Kotak	Kotak
13.	Post bidding activities including management of escrow accounts, coordinate non-institutional allocation, coordination with Registrar, SCSBs and Banks, intimation of allocation and dispatch of refund to Bidders, etc.	JM Financial, Axis Capital	Axis Capital
	Post-Offer activities, which shall involve essential follow-up steps including allocation to Anchor Investors, follow-up with Bankers to the Offer and SCSBs to get quick estimates of collection and advising the Issuer about the closure of the Offer, based on correct figures, finalisation of the basis of allotment or weeding out of multiple applications, listing of instruments, dispatch of certificates or demat credit and refunds and coordination with various agencies connected with the post-Offer activity such as registrar to the Offer, Bankers to the Offer, SCSBs including responsibility for underwriting arrangements, as applicable.		
	Payment of the applicable securities transactions tax on sale of unlisted equity shares by the Selling Shareholders.		
*HEL C	Co-ordination with SEBI and Stock Exchanges for refund of 1% security deposit and submission of final post Offer report to SEBI.		

^{*}IIFL Securities Limited and Intensive Fiscal Services Private Limited are associates of our Company in terms of the SEBI Merchant Bankers Regulations. Accordingly, in compliance with the proviso to Regulation 21A of the SEBI Merchant Bankers Regulations and Regulation 23(3) of the SEBI ICDR Regulations, IIFL Securities Limited and Intensive Fiscal Services Private Limited would be involved only in the marketing of the Offer.

Legal Counsel to our Company as to Indian law

Khaitan & Co

10th & 13th Floors, Tower 1C One World Centre 841, Senapati Bapat Marg Mumbai - 400 013, Maharashtra, India

Telephone: +91 22 6636 5000

Legal Counsel to the Book Running Lead Managers as to Indian law

J. Sagar Associates

Vakils House

18 Sprott Road, Ballard Estate

Mumbai – 400 001, Maharashtra, India

Telephone: +91 22 4341 8600

International Legal Counsel to the Book Running Lead Managers

Hogan Lovells Lee & Lee

50 Collyer Quay #10-01 OUE Bayfront Singapore - 049321

Telephone: +65 6538 0900

Legal Counsel to India 2020 Maharaja, Limited, Avendus Future Leaders Fund I and IIFL Funds

Jerome Merchant + Partners

Free Press House, #83, 8th Floor, Nariman Point, Mumbai – 400021 Maharashtra, India

Telephone: +91223072 2435

Registrar to the Offer

Link Intime India Private Limited

C-101, 1st Floor, 247 Park Lal Bahadur Shastri Marg Vikhroli (West), Mumbai - 400 083

Maharashtra, India

Telephone: +91 022 4918 6200 Email: bikaji.ipo@linkintime.co.in Website: www.linkintime.co.in Contact person: Shanti Gopalkrishnan SEBI registration number: INR000004058

Banker(s) to the Offer

Escrow Collection Bank(s)

[•]

Public Offer Account Bank(s)

[•]

Refund Bank(s)

[•]

Sponsor Bank

[•]

Designated Intermediaries

Self-Certified Syndicate Banks

for of SCSBs notified by SEBI the ASBA process is available http://www.sebi.gov.in/sebiweb/other/OtherAction.do?doRecognised=yes, or at such other website as may be prescribed by SEBI from time to time. A list of the Designated SCSB Branches with which an ASBA Bidder (other than a RII using the UPI Mechanism), not bidding through Syndicate/Sub Syndicate or through a Registered Broker, RTA or CDP may submit the Bid cum Application Forms, is available at https://www.sebi.gov.in/sebiweb/other/OtherAction.do?doRecognisedFpi=yes&intmId=34, or at such other websites as may be prescribed by SEBI from time to time.

SCSBs eligible as Issuer Banks for UPI Mechanism and eligible mobile applications

In accordance with SEBI Circular No. SEBI/HO/CFD/DIL2/CIR/P/2019/76 dated June 28, 2019 and SEBI Circular No. SEBI/HO/CFD/DIL2/CIR/P/2019/85 dated July 26, 2019, Retail Individual Investors using the UPI Mechanism may only apply through the SCSBs and mobile applications using the UPI handles specified on the website of the SEBI (https://www.sebi.gov.in/sebiweb/other/OtherAction.do?doRecognisedFpi=yes&intmId=40) and (https://www.sebi.gov.in/sebiweb/other/OtherAction.do?doRecognisedFpi=yes&intmId=43) respectively, as updated from time to time. A list of SCSBs and mobile applications, which are live for applying in public issues using UPI mechanism is provided as 'Annexure A' for the SEBI circular number SEBI/HO/CFD/DIL2/CIR/P/2019/85 dated July 26, 2019.

Syndicate SCSB Branches

In relation to Bids (other than Bids by Anchor Investors and RIIs) submitted to a member of the Syndicate, the list of branches of the SCSBs at the Specified Locations named by the respective SCSBs to receive deposits of Bid cum Application Forms from the members of the Syndicate is available on the website of the SEBI at http://www.sebi.gov.in/sebiweb/other/OtherAction.do?doRecognised=yes&intmId=35, as updated from time to time or any such other website as may be prescribed by SEBI from time to time. For more information on such branches collecting Bid cum Application Forms from the Syndicate at Specified Locations, see the website of the SEBI at http://www.sebi.gov.in/sebiweb/other/OtherAction.do?doRecognised=yes&intmId=35 or any such other website as may be prescribed by SEBI from time to time.

Registered Brokers

Bidders can submit ASBA Forms in the Offer using the stockbroker network of the stock exchange, i.e., through the Registered Brokers at the Broker Centres. The list of the Registered Brokers eligible to accept ASBA Forms, including details such as postal address, telephone number and e-mail address, is provided on the websites of the Stock Exchanges at www.bseindia.com and www.nseindia.com, as updated from time to time.

Registrar and Share Transfer Agents

The list of the RTAs eligible to accept ASBA Forms at the Designated RTA Locations, including details such as address, telephone number and e-mail address, is provided on the websites of the Stock Exchanges at www.bseindia.com/Static/Markets/PublicIssues/RtaDp.aspx? and www.nseindia.com/products/content/equities/ipos/asba procedures.htm, respectively, as updated from time to time.

Collecting Depository Participants

The list of the CDPs eligible to accept ASBA Forms at the Designated CDP Locations, including details such as their name and contact details, is provided on the websites of the Stock Exchanges at www.bseindia.com/Static/Markets/PublicIssues/RtaDp.aspx? and www.nseindia.com/products/content/equities/ipos/asba_procedures.htm, respectively, as updated from time to time.

Experts

Except as stated below, our Company has not obtained any expert opinions:

Our Company has received written consent dated February 22, 2022 from the Joint Statutory Auditors, holding a valid peer review certificate from ICAI, to include their name as required under Section 26 of the Companies Act, 2013 in this Draft Red Herring Prospectus and as an 'expert' as defined under Section 2(38) of Companies Act, 2013 in respect of the: (i) Restated Financial Statements and their examination report dated February 22, 2022 on the Restated Financial Statements; and (ii) the statement of possible special tax benefits dated February 21, 2022 included in this Draft Red Herring Prospectus. Such consent has not been withdrawn as on the date of this Draft Red Herring Prospectus. However, the term "expert" shall not be construed to mean an "expert" as defined under the U.S Securities Act.

In addition, we have also received written consent dated February 22, 2022 from Dhananjay Diwakar Purandare, to include his name as an "expert" as defined under section 2(38) and 26(5) and other applicable provisions of the Companies Act, 2013 to the extent and in their capacity as the independent chartered engineer and in respect of the certificates issued by him and contents of which have been included in this Draft Red Herring Prospectus. Such consent has not been withdrawn as on the date of this Draft Red Herring Prospectus. However, the term "expert" shall not be construed to mean an "expert" as defined under the U.S Securities Act.

Joint Statutory Auditors to our Company

M Surana & Company

13-14, Surana Building, Industrial Area, Rani Bazar, Bikaner - 334 001, Rajasthan, India

Email: projectmaharaja@msurana.in Telephone: + 91 151 2520754 Firm registration number: 015312C

Peer review number: 010812

MSKA & Associates

The Palm Springs Plaza
Office no. 1501-B, 15th floor
Sector-54, Golf Course Road
Gurugram – 122 001, Haryana, India
Email: projectmaharaja@mska.in
Telephone: +91 124 2819000
Firm registration number: 105047W

Peer review number: 013267

Changes in Auditors

Except as stated below, there has been no change in our statutory auditors in the three years preceding the date of this Draft Red Herring Prospectus:

Particulars	Date of change	Reason for change
M S K A & Associates	September 30, 2019	Joined as Joint Statutory Auditors to our Company
The Palm Springs Plaza		cui compuny
Office no. 1501-B, 15th floor		
Sector-54, Golf Course Road		
Gurugram – 122 001, Haryana, India		
Email: projectmaharaja@mska.in		
Firm registration number: 105047W		
Peer review number: 013267		

Bankers to our Company

Citi Bank, N.A.

293, Dr. D. N. Road, Fort, Mumbai – 400001

Maharashtra, India

Telephone: +91 22 2653 2160 Email: saurabh.singhal@citi.com Website: www.citibank.co.in

Contact person: Saurabh Singhal

Grading of the Offer

HDFC Bank Limited

1st Floor, Plot no. 4, GK Tower Airport road,

Ratanada Circle Jodhpur, 342011

Rajasthan, India

Telephone: +91 995 046 0086 **Email**: mohit.parihar@hdfcbank.com

Website: www.hdfcbank.com Contact person: Mohit Parihar

No credit agency registered with SEBI has been appointed in respect of obtaining grading for the Offer.

Appraising Entity

No appraising entity has been appointed in relation to the Offer.

Monitoring Agency

As the Offer is an offer for sale of Equity Shares, our Company is not required to appoint a monitoring agency for this Offer.

Credit Rating

As this is an Offer of Equity Shares, there is no credit rating for the Offer.

Debenture Trustee

As this is an Offer of Equity Shares, no debenture trustee has been appointed for the Offer.

Filing

A copy of this Draft Red Herring Prospectus is being filed electronically on the SEBI's online portal at https://siportal.sebi.gov.in, in accordance with SEBI circular bearing reference SEBI/HO/CFD/DIL1/CIR/P/2018/011 dated January 19, 2018 and at cfddil@sebi.gov.in, in accordance with the instructions issued by the SEBI on March 27, 2020, in relation to "Easing of Operational Procedure – Division of Issues and Listing – CFD".

A copy of the Red Herring Prospectus, along with the material contracts and documents required to be filed under Section 32 of the Companies Act would be filed with the RoC and a copy of the Prospectus to be filed under Section 26 of the Companies Act, 2013 would be filed with the RoC at its office and through the electronic portal at http://www.mca.gov.in/mcafoportal/loginvalidateuser.do.

Book Building Process

Book building, in the context of the Offer, refers to the process of collection of Bids from investors on the basis of the Red Herring Prospectus and the Bid cum Application Forms. The Price Band and minimum Bid Lot will be decided by our Company and the Selling Shareholders, in consultation with the BRLMs, and if not disclosed in the Red Herring Prospectus, will be advertised in all editions of [•] (a widely circulated English national daily newspaper) and all editions of [•] (a widely circulated Hindi national daily newspaper), Hindi also being the regional language of Rajasthan where our Registered and Corporate Office is located), at least two Working Days prior to the Bid/Offer Opening Date and shall be made available to the Stock Exchanges for the purposes of uploading on their respective websites. Pursuant to the Book Building Process, the Offer Price shall be determined by our Company and the Selling Shareholders, in consultation with the BRLMs after the Bid/Offer Closing Date.

All investors, other than Retail Individual Investors and Anchor Investors, shall only participate in the offer through the ASBA process by providing the details of their respective ASBA Account in which the corresponding Bid Amount will be blocked by the SCSBs and Sponsor bank, as the case may be. Anchor Investors and Retail Individual Investors shall participate through the ASBA process by providing the details of their respective ASBA Account in which the corresponding Bid Amount will be blocked by the SCSBs or using the UPI Mechanism. Anchor Investors are not permitted to participate in the Offer through the ASBA process.

In accordance with the SEBI ICDR Regulations, QIBs and Non-Institutional Investors are not permitted to withdraw or lower the size of their Bids (in terms of the quantity of the Equity Shares or the Bid Amount) at any stage. Retail Individual Investors, subject to the Bid Amount being upto ₹ 200,000, and Eligible Employees Bidding in the Employee Reservation Portion can revise their Bids during the Bid/ Offer Period and withdraw their Bids until the Bid/ Offer Closing Date. Further, Anchor Investors cannot withdraw their Bids after the Anchor Investor Bidding Date. Allocation to QIBs (other than Anchor Investors) and Non-Institutional Investors will be on a proportionate basis, while allocation to Anchor Investors will be on a discretionary basis. For further details, see "Terms of the Offer" and "Offer Procedure" on pages 347 and 357, respectively.

The Book Building Process and the Bidding Process are subject to change from time to time, and the Bidders are advised to make their own judgment about investment through the aforesaid processes prior to submitting a Bid in the Offer.

Bidders should note that the Offer is also subject to (i) filing of the Prospectus by our Company with the RoC; and (ii) our Company obtaining final listing and trading approvals from the Stock Exchanges, which our Company shall apply for after Allotment.

Each Bidder, by submitting a Bid in the Offer, will be deemed to have acknowledged the above restrictions and the terms of the Offer.

For further details on the method and procedure for Bidding, see "Offer Procedure" on page 357.

Underwriting Agreement

After the determination of the Offer Price and allocation of Equity Shares but prior to the filing of the Prospectus with the RoC, our Company and the Selling Shareholders will enter into an Underwriting Agreement with the Underwriters for the Equity Shares proposed to be offered through the Offer. Pursuant to the terms of the Underwriting Agreement, the obligations of the Underwriters will be several and will be subject to certain conditions to closing, as specified therein.

The Underwriting Agreement is dated [•]. The Underwriters have indicated their intention to underwrite the following number of Equity Shares:

(This portion has been intentionally left blank and will be filled in before filing of the Prospectus with the RoC)

(in ₹ million)

Name, address, telephone and e-mail of the Underwriters	Indicative number of Equity Shares to be underwritten	Amount underwritten
[•]	[•]	[•]
[•]	[•]	[•]

The abovementioned underwriting commitment is indicative and will be finalized after determination of the Offer Price and Basis of Allotment and will be subject to the provisions of the SEBI ICDR Regulations.

In the opinion of our Board of Directors, the resources of the Underwriters are sufficient to enable them to discharge their respective underwriting obligations in full. The Underwriters are registered with the SEBI under Section 12(1) of the SEBI Act or registered as brokers with the Stock Exchange(s). Our IPO Committee, at its meeting held on [●], has accepted and entered into the Underwriting Agreement mentioned above on behalf of our Company.

Allocation among the Underwriters may not necessarily be in proportion to their underwriting commitments. Notwithstanding the above table, the Underwriters shall be severally responsible for ensuring payment with respect to Equity Shares allocated to investors procured by them.

Subject to the applicable laws and pursuant to the terms of the Underwriting Agreement, the BRLMs will be responsible for bringing in the amount devolved in the event that the Syndicate Members do not fulfil their underwriting obligations.

CAPITAL STRUCTURE

The Equity Share capital of our Company as on the date of this Draft Red Herring Prospectus is as set forth below:

(in ₹ except share data)

			(in Concept share data)
		Aggregate value at face value	Aggregate value at Offer Price*
A	AUTHORIZED SHARE CAPITAL		
	300,000,000 Equity Shares of face value of ₹1 each	300,000,000	-
В	ISSUED, SUBSCRIBED AND PAID-UP SHARE CAPITA	L BEFORE AND AFTER	THE OFFER
	249,509,880 Equity Shares of face value of ₹1 each	249,509,880	-
		, , , , , , , , , , , , , , , , , , , ,	
C	PRESENT OFFER IN TERMS OF THIS DRAFT RED H	ERRING PROSPECTUS	
	Offer for Sale of up to 29,373,984 Equity Shares aggregating	29,373,984	[•]
	up to ₹ [•] million (1)	, ,	
	Which includes:		
	Employee Reservation Portion of up to [●] Equity Shares^	[•]	[•]
		<u> </u>	<u> </u>
D	NET OFFER		
	Net Offer of up to [●] Equity Shares aggregating up to ₹ [●]	[•]	[•]
	million	2 3	2 3
E	SECURITIES PREMIUM ACCOUNT		
	Before the Offer		3,413,372,990.68
	After the Offer		[•]

^{*}To be updated upon finalization of the Offer Price.

Changes in the authorised share capital of our Company

For details of the changes to the authorised share capital of our Company in the past 10 years, see "History and Certain Corporate Matters - Amendments to our Memorandum of Association" on page 168.

Notes to the Capital Structure

1. Equity Share capital history of our Company

The history of the Equity Share capital of our Company is set forth in the table below.

Date of Allotment/ Buyback	No. of equity shares allotted/ bought back	Face value (₹)	Issue/ buyback price per equity share (₹)	Reason/Nature of Allotment	Form of consideration	Cumulative number of equity shares	Cumulative paid up equity share capital (₹)
October 6, 1995	1,000,000	10	-	the Memorandum of	Pursuant to conversion of M/s Shivdeep Foods Products into our Company under Part IX of the Companies Act, 1956		10,000,000
March 28, 1998	2,000,000	10	10	Further issue (2)	Cash	3,000,000	30,000,000
June 29, 2001	44,000#	10	100	Further issue (3)	Cash	3,044,000	30,440,000
March 10, 2006	64,415	10	-	Allotment pursuant to the Scheme of Amalgamation (4)	Other than cash	3,108,415	31,084,150

⁽¹⁾ The Offer has been authorized by our Board and our Shareholders pursuant to the resolutions passed at their meetings dated November 15, 2021 and November 30, 2021, respectively. The Selling Shareholders, severally and not jointly, confirm that the Equity Shares being offered by the respective Selling Shareholders are eligible for being offered for sale pursuant to the Offer for Sale in terms of the SEBI ICDR Regulations. The Selling Shareholders have, severally and not jointly, confirmed and authorized their respective participation in the Offer for Sale. For further information, see "The Offer" and "Other Regulatory and Statutory Disclosures" on pages 72 and 330, respectively. ^Our Company and the Selling Shareholders, in consultation with the BRLMs, may offer an Employee Discount of up to [•]% to the Offer Price (equivalent of ₹[•] per Equity Share), which shall be announced at least two Working Days prior to the Bid/Offer Opening Date.

Date of Allotment/ Buyback	No. of equity shares allotted/ bought back	Face value (₹)	Issue/ buyback price per equity share (₹)	Reason/Nature of Allotment	Form of consideration	Cumulative number of equity shares	Cumulative paid up equity share capital (₹)
March 10, 2006	(800,000)	10	-	Cancellation pursua Amalgamation (5)	ant to Scheme of	2,308,415	23,084,150
March 28, 2011	18,115,320	10	-	Bonus issue in the ratio of 8:1 ⁽⁶⁾	Bonus issuance	20,423,735	204,237,350
April 11, 2014	2,755,583	10	308.46	Preferential allotment (7)	Cash	23,179,318	231,793,180
May 13, 2014	162,093	10	308.46	Preferential allotment	Cash	23,341,411	233,414,110
May 16, 2018	971,895	10	1,255.28	Private placement (9)	Cash	24,313,306	243,133,060
August 11, 2021	681,682	10	2,200.44	Preferential allotment (10)	Cash	24,994,988	249,949,880

Pursuant to the Shareholder's resolution dated October 22, 2021, the face value of the equity shares of our Company was split from ₹10 each into ₹1 each and consequently the issued and paid-up equity share capital of our Company stood altered from ₹249,949,880 (divided into 24,994,988 equity shares of ₹10 each) to ₹249,949,880 (divided into 249,949,880 Equity Shares of ₹1 each) and the record date was fixed for sub-division of Equity Shares as November 22, 2021.

February 16,	(440,000)	1	280.06	Buyback (11)	Cash	249,509,880	249,509,880
2022							

[#] 44,000 equity shares of face value of ₹10 each were allotted without any voting rights ("Non-voting Shares"). Pursuant to a resolution of the shareholders in their meeting held on March 28, 2011, and consent of all shareholders of equity shares of the Company, the Non-voting Shares were granted rights ranking pari passu with the other Equity Shares of the Company.

- (1) 975,000 equity shares of face value of ₹10 each allotted to Shiv Ratan Agarwal, 20,000 equity shares of face value of ₹10 each allotted to Sushila Devi Agarwal, 3,000 equity shares of face value of ₹10 each allotted to Chuki Devi Agarwal, 500 equity shares of face value of ₹10 each allotted to Kedar Chand Agarwal, 500 equity shares of face value of ₹10 each allotted to Pawan Kumar Saraf, 500 equity shares of face value of ₹10 each allotted to Maniya Devi Saraf and 500 equity shares of face value of ₹10 each allotted to Maniya Devi Saraf. The Board approved the issuance of share certificates to such allottees in its meeting held on October 14, 1995.
- (2) 22,200 equity shares of face value of ₹10 each allotted to Shiv Ratan Agarwal, 190,000 equity shares of face value of ₹10 each allotted to Chuki Devi Agarwal, 38,500 equity shares of face value of ₹10 each allotted to Kedar Chand Agarwal, 38,500 equity shares of face value of ₹10 each allotted to Pawan Kumar Saraf, 25,500 equity shares of face value of ₹10 each allotted to Manju Devi Saraf, 25,300 equity shares of face value of ₹10 each allotted to Shivdeep Food Products Private Limited, 680,000 equity shares of face value of ₹10 each allotted to Shivdeep Food Products of ₹10 each allotted to Dipu's Foods Private Limited and 180,000 equity shares of face value of ₹10 each allotted to Deepak Agarwal.
- (3) 9,000 Non-voting Shares allotted to M/s. Creative World Telefilms Limited, 7,000 Non-voting Shares allotted to M/s. Global Films and Broadcasting Limited, 18,500 Non-voting Shares allotted to M/s. Indocity Infotech Limited, 7,500 Non-voting Shares allotted to M/s. Rupee Investment & Financial Services Limited and 2,000 Non-voting Shares allotted to M/s. Sangam Advisors Private Limited.
- (4) Pursuant to the scheme of amalgamation amongst Bikaji Foods Private Limited, Shivdeep Food Products Private Limited, Bikaji Marketing Limited, Dipu's Foods Private Limited and our Company sanctioned vide order dated February 13, 2006 passed by the High Court of Rajasthan ("Scheme of Amalgamation"), our Company allotted 64,415 equity shares of face value of ₹10 each to the shareholders of Bikaji Foods Private Limited, Shivdeep Food Products Private Limited, Bikaji Marketing Limited and Dipu's Foods Private Limited in the following manner: 38,020 equity shares of face value of ₹10 each allotted to Shiv Ratan Agarwal, 20,270 equity shares of face value of ₹10 each allotted to Depark Agarwal, 38 equity shares of face value of ₹10 each allotted to Madhu Sudan Agarwal, 28 equity shares of face value of ₹10 each allotted to Kedar Chand Agarwal, 28 equity shares of face value of ₹10 each allotted to Manju Devi Saraf, 28 equity shares of face value of ₹10 each allotted to Manju Devi Saraf, 28 equity shares of face value of ₹10 each allotted to Manju Devi Saraf, 28 equity shares of face value of ₹10 each allotted to Gopal Agarwal.
- (5) In terms of the Scheme of Amalgamation, 200,000 equity shares of face value of ₹10 each of our Company held by erstwhile Dipu's Foods Private Limited and 600,000 equity shares of face value of ₹10 each of our Company held by erstwhile Shivdeep Food Products Private Limited were cancelled.
- (6) Existing shareholders of the Company, holding voting equity shares, as on March 27, 2011 were allotted equity shares in the ratio of 8:1 equity shares in the following manner: 8,281,760 equity shares of face value of ₹10 each allotted to Shiv Ratan Agarwal, 322,160 equity shares of face value of ₹10 each allotted to Sushila Devi Agarwal, 4,067,576 equity shares of face value of ₹10 each allotted to Deepak Agarwal, 304 equity shares of face value of ₹10 each allotted to Madhu Sudan Agarwal, 1,024 equity shares of face value of ₹10 each allotted to Fawan Kumar Saraf, 1,024 equity shares of face value of ₹10 each allotted to Manju Devi Saraf, 5,440,224 equity shares of face value of ₹10 each allotted to Shiv Ratan Agarwal HUF and 224 equity shares of face value of ₹10 each allotted to Gopal Agarwal.
- (7) 2,755,583 equity shares of face value of ₹10 each allotted to India 2020 Maharaja, Limited.
- (8) 162,093 equity shares of face value of ₹10 each allotted to India 2020 Maharaja, Limited.

(9) 151,510 equity shares of face value of ₹10 each allotted to IIFL Special Opportunities Fund — Series 3, 427,338 equity shares of face value of ₹10 each allotted to IIFL Special Opportunities Fund — Series 4, 335,593 equity shares of face value of ₹10 each allotted to IIFL Special Opportunities Fund — Series 5, 13,941 equity shares of face value of ₹10 each allotted to IIFL Special Opportunities Fund — Series 6 and 43,513 equity shares of face value of ₹10 each allotted to IIFL Special Opportunities Fund — Series 7.

(10) 674,207 equity shares of face value of ₹10 each allotted to Lighthouse India Fund III, Limited, 7,475 equity shares of face value of ₹10 each allotted to Lighthouse India III Employee Trust.

(11) Cancellation and extinguishment of 440,000 Equity Shares held by Intensive Softshare Private Limited, pursuant to a buyback of Equity Shares.

2. Equity shares issued for consideration other than cash

Except as set forth below, our Company has not issued any Equity Shares for (a) consideration other than cash or (b) bonus issue; or (c) out of revaluation of reserves:

Date of issue	Name of Allottees	Number of equity shares allotted	Face value (₹)	Issue price (₹)	Reason for the issue	Benefits accrued to our Company
October 6, 1995	Shiv Ratan Agarwal, Sushila Devi Agarwal, Chuki Devi Agarwal, Kedar Chand Agarwal, Pawan Kumar Saraf, Manju Devi Saraf and Maniya Devi Saraf	1,000,000	10	-	Initial subscription to the Memorandum of Association and allotment pursuant to conversion of M/s Shivdeep Foods Products into our Company under Part IX of the Companies Act, 1956 (1)	-
March 10, 2006	Shareholders of Bikaji Foods Private Limited, Shivdeep Food Products Private Limited, Bikaji Marketing Limited, Dipu's Foods Private Limited as on the record date	64,415	10	-	Allotment pursuant to Scheme of Amalgamation (2)	To enable more efficient utilization of the resources and to create value through efficiency and synergy which will benefit the shareholders and other stakeholders in the longer run including to facilitate growth and competitiveness.
March 28, 2011	Shiv Ratan Agarwal, Sushila Devi Agarwal, Deepak Agarwal, Madhu Sudan Agarwal, Kedar Chand Agarwal, Pawan Kumar Saraf, Manju Devi Saraf, Shiv Ratan Agarwal HUF and Gopal Agarwal.	18,115,320	10	-	Bonus issue in the ratio of 8:1 ⁽³⁾	-
TOTAL	quity shapes of face value of	19,179,735				

^{(1) 975,000} equity shares of face value of ₹10 each allotted to Shiv Ratan Agarwal, 20,000 equity shares of face value of ₹10 each allotted to Sushila Devi Agarwal, 3,000 equity shares of face value of ₹10 each allotted to Chuki Devi Agarwal, 500 equity shares of face value of ₹10 each allotted to Kedar Chand Agarwal, 500 equity shares of face value of ₹10 each allotted to Pawan Kumar Saraf, 500 equity shares of face value of ₹10 each allotted to Manju Devi Saraf and 500 equity shares of face value of ₹10 each allotted to Maniya Devi Saraf. The Board approved the issuance of share certificates to such allottees in its meeting held on October 14, 1995.

^{(2) 38,020} equity shares of face value of ₹10 each allotted to Shiv Ratan Agarwal, 20,270 equity shares of face value of ₹10 each allotted to Sushila Devi Agarwal, 5,947 equity shares of face value of ₹10 each allotted to Deepak Agarwal, 38 equity shares of face value of ₹10 each allotted to Madhu Sudan Agarwal, 28 equity shares of face value of ₹10 each allotted to Kedar Chand Agarwal, 28 equity shares of face value of ₹10 each allotted to Pawan Kumar Saraf, 28 equity shares of face value of ₹10 each allotted to Manju Devi Saraf, 28 equity shares of face value of ₹10 each allotted to Shiv Ratan Agarwal HUF, 28 equity shares of face value of ₹10 each allotted to Gopal Agarwal.

(3) 8,281,760 equity shares of face value of ₹10 each allotted to Shiv Ratan Agarwal, 322,160 equity shares of face value of ₹10 each allotted to Sushila Devi Agarwal, 4,067,576 equity shares of face value of ₹10 each allotted to Deepak Agarwal, 304 equity shares of face value of ₹10 each allotted to Madhu Sudan Agarwal, 1,024 equity shares of face value of ₹10 each allotted to Kedar Chand Agarwal, 1,024 equity shares of face value of ₹10 each allotted to Pawan Kumar Saraf, 1,024 equity shares of face value of ₹10 each allotted to Manju Devi Saraf, 5,440,224 equity shares of face value of ₹10 each allotted to Gopal Agarwal.

- 3. Our Company does not have any outstanding preference shares as on the date of filing of this Draft Red Herring Prospectus.
- 4. Our Company has not issued any Equity Shares out of revaluation reserves since its incorporation. Further, our Company has not revalued its assets since incorporation.

5. Shares allotted in terms of any scheme approved under Section 391-394 of the Companies Act, 1956 or Section 230-232 of the Companies Act, 2013

Except for 64,415 equity shares (having face value of ₹10 each) issued pursuant to the Scheme of Amalgamation, our Company has not issued any Equity Shares in terms of any scheme approved under Section 391-394 of the Companies Act, 1956 or Section 230-232 of the Companies Act, 2013.

For further details of the Scheme of Amalgamation, see "Capital Structure – Equity Shares issued for consideration other than cash" and "History and Certain corporate matters – Details regarding material acquisition or divestment of business/undertakings, mergers and amalgamations or any revaluation of assets, in the last 10 years" on pages 90 and 170, respectively.

6. Issue of Equity Shares at a price lower than the Offer Price in the last one year

Except for 681,682 equity shares (having face value of ₹10 each) issued pursuant to the preferential allotment dated August 11, 2021, our Company has not issued any Equity Shares or preference shares during a period of one year preceding the date of this Draft Red Herring Prospectus.

7. Our Company shall ensure that all transactions in Equity Shares by our Promoters and members of our Promoter Group between the date of filing of this Draft Red Herring Prospectus and the date of closing of the Offer shall be reported to the Stock Exchanges within 24 hours of such transactions.

8. **Shareholding Pattern of our Company**

The table below presents the shareholding pattern of our Company as on the date of this Draft Red Herring Prospectus.

					No. of		Shareholdi ng as a % of total no.		oting Rights he of securities (D		No. of Equity Shares underlyi	Shareholdin g, as a % assuming full conversion	No. of locked in Equity Shares (XII)	Number of Shares plec otherwise end (XIII	dged or cumbered	
Category (I)	Category of Shareholder (II)	No. of Shar ehold ers (III)	No. of fully paid up Equity Shares held (IV)	No. of Partly paid-up Equity Shares held (V)	shares underlyi ng deposito ry receipts (VI)	Total No. of shares held (VII) = (IV)+(V)+ (VI)	of Equity Shares (calculate as per SCRR) (VIII) As a % of (A+B+C2)	Numbe Class (Equity)	r of Voting Rig		ng outstandi ng convertib le securities (includin g warrants) (X)	of diluted Equity Share	As a % of total . shares held (b)		As a % of total shares held (b)	No. of Equity Shares held in dematerialized form (XIV)
(A)	Promoter and Promoter Group	10	194,543,900	-	-	194,543,900	77.97%	194,543,900	194,543,900	77.97%	-	-	-	-	-	194,543,900
(B)	Public	200	54,965,980	-	-	54,965,980	22.03%	54,965,980	55,405,980	22.03%	-	-	-	-	-	54,965,980
(C)	Non Promoter- Non Public	-	-	-	-	-	-	-	-	-	-	-	-	-	-	-
(C1)	Shares underlying depository receipts	-	-	-	-	-	-	-	-	-	-	-	-	-	-	-
(C2)	Shares held by employee trusts	-	-	=	-	-	-	-	1	-	-	=	-	-	-	-
	Total (A+B+C)	210	249,509,880	-	-	249,509,880	100.00%	249,509,880	249,509,880	100.00%	-	-	-	-	-	249,509,880

9. Other details of Shareholding of our Company

- (a) As on the date of the filing of this Draft Red Herring Prospectus, our Company has 210 Shareholders.
- (b) Set forth below is a list of Shareholders holding 1% or more of the paid-up share capital of our Company, on a fully diluted basis, as on the date of this Draft Red Herring Prospectus.

Sr. No.	Name of the Shareholder	No. of Equity Shares of face value of ₹ 1 each	Percentage of the pre- Offer equity share capital (%)
1.	Shiv Ratan Agarwal	88,243,200	35.37
2.	Shiv Ratan Agarwal (HUF)	61,202,520	24.53
3.	Deepak Agarwal	41,405,880	16.59
4.	India 2020 Maharaja, Limited	18,166,450	7.28
5.	Lighthouse India Fund III, Limited	6,742,070	2.70
6.	Axis New Opportunities AIF-1	6,025,910	2.42
7.	IIFL Special Opportunities Fund	4,827,030	1.93
8.	IIFL Special Opportunities Fund – Series 4	4,273,380	1.71
9.	Sushila Devi Agarwal	3,624,300	1.45
10.	IIFL Special Opportunities Fund – Series 5	3,355,930	1.35
11.	IIFL Special Opportunities Fund - Series 2	3,097,240	1.24
12.	IIFL Special Opportunities Fund – Series 7	2,787,470	1.12
	Total	243,751,380	97.69

(c) Set forth below is a list of Shareholders holding 1% or more of the paid-up share capital of our Company, on a fully diluted basis, as of ten days prior to filing of this Draft Red Herring Prospectus.

Sr. No.	Name of the Shareholder	No. of Equity Shares of face value of ₹ 1 each	Percentage of the pre- Offer equity share capital (%)
1.	Shiv Ratan Agarwal	88,243,200	35.37
2.	Shiv Ratan Agarwal (HUF)	61,202,520	24.53
3.	Deepak Agarwal	41,405,880	16.59
4.	India 2020 Maharaja, Limited	18,166,450	7.28
5.	Lighthouse India Fund III, Limited	6,742,070	2.70
6.	Axis New Opportunities AIF-1	6,025,910	2.42
7.	IIFL Special Opportunities Fund	4,827,030	1.93
8.	IIFL Special Opportunities Fund – Series 4	4,273,380	1.71
9.	Sushila Devi Agarwal	3,624,300	1.45
10.	IIFL Special Opportunities Fund – Series 5	3,355,930	1.35
11.	IIFL Special Opportunities Fund - Series 2	3,097,240	1.24
12.	IIFL Special Opportunities Fund – Series 7	2,787,470	1.12
	Total	243,751,380	97.69

(d) Set forth below is a list of Shareholders holding 1% or more of the paid-up share capital of our Company, on a fully diluted basis, as of one year prior to the date of this Draft Red Herring Prospectus:

Sr. No.	Name of the Shareholder	No. of equity shares of face value of ₹ 10 each	Percentage of the pre- Offer equity share capital (%)
1.	Shiv Ratan Agarwal	8,842,817	35.44
2.	Shiv Ratan Agarwal (HUF)	6,120,252	24.53
3.	Deepak Agarwal	4,198,008	16.83
4.	India 2020 Maharaja, Limited	1,816,645	7.28
5.	Axis New Opportunities AIF-1	602,591	2.42
6.	IIFL Special Opportunities Fund	482,703	1.93
7.	IIFL Special Opportunities Fund – Series 4	427,338	1.71
8.	Sushila Devi Agarwal	362,430	1.45
9.	IIFL Special Opportunities Fund – Series 5	335,593	1.35
10.	IIFL Special Opportunities Fund - Series 2	309,724	1.24
11.	IIFL Special Opportunities Fund – Series 7	278,747	1.12
12.	Avendus Future Leaders Fund I	243,133	0.97
	Total	24,019,981	96.27

(e) Set forth below is a list of Shareholders holding 1% or more of the paid-up share capital of our Company, on a fully diluted basis, as of two years prior to the filing of this Draft Red Herring Prospectus:

Sr. No.	Name of the Shareholder	No. of equity shares of face value of ₹ 10 each	Percentage of the pre- Offer equity share capital (%)
1.	Shiv Ratan Agarwal	8,842,817	35.44
2.	Shiv Ratan Agarwal (HUF)	6,120,252	24.53
3.	Deepak Agarwal	4,198,008	16.83
4.	India 2020 Maharaja, Limited	2,045,477	8.20
5.	IIFL Special Opportunities Fund	482,703	1.93
6.	IIFL Special Opportunities Fund – Series 4	427,338	1.71
7.	Sushila Devi Agarwal	362,430	1.45
8.	IIFL Special Opportunities Fund – Series 5	335,593	1.35
9.	IIFL Special Opportunities Fund - Series 2	309,724	1.24
10.	IIFL Special Opportunities Fund – Series 7	278,747	1.12
11.	Axis New Opportunities AIF-1	259,343	1.04
12.	Avendus Future Leaders Fund I	243,133	0.97
	Total	23,905,565	95.81

- 10. Except for Equity Shares or employee stock options that may be allotted pursuant to the ESOP Plan, our Company presently does not intend or propose to alter its capital structure for a period of six months from the Bid/Offer Opening Date, by way of split or consolidation of the denomination of Equity Shares, or by way of further issue of Equity Shares (including issue of securities convertible into or exchangeable, directly or indirectly for Equity Shares), whether on a preferential basis, or by way of issue of bonus Equity Shares, or on a rights basis, or by way of further public issue of Equity Shares, or otherwise.
- 11. Except for the employee stock options that may be allotted or granted pursuant to the ESOP Plan, there are no outstanding options or convertible securities, including any outstanding warrants or rights to convert debentures, loans or other instruments convertible into our Equity Shares or which would entitle any person any option to receive Equity Shares as on the date of this Draft Red Herring Prospectus.

12. ESOP Plan

Our Company has formulated two employee stock option schemes namely the Bikaji Employees Stock Option Scheme 2021 - Scheme I ("Scheme I") and Bikaji Employees Stock Option Scheme 2021 - Scheme II ("Scheme II") (collectively, the "ESOP Plan").

The ESOP Plan shall be administered by the Company (through direct route) and shall be supervised by the Nomination and Remuneration Committee.

The objective of the ESOP Plan is to (a) enable our Company to attract and retain talented human resources by offering them the opportunity to acquire a continuing equity interest in our Company which will reflect their efforts in building the growth and the profitability of our Company; (b) provide employees an opportunity for investment in our Company's equity in recognition of their efforts to grow and build our Company; and (c) reward our employees on the basis of certain performance criteria.

Our Company has not granted any options during Fiscal 2021, 2020 and 2019. Pursuant to the resolution dated January 7, 2022, of our Nomination and Remuneration Committee, our Company has granted 1,050,550 options to eligible employees. As on the date of this Draft Red Herring Prospectus, a cumulative of 1,050,550 options have been granted pursuant to the ESOP Plan, while no options have vested and none of the options have been exercised.

Scheme I

Scheme I was approved pursuant to the resolutions passed by our Board on September 2, 2021 and by our Shareholders in their extra-ordinary general meeting held on October 22, 2021. Scheme I is in compliance with the Securities and Exchange Board of India (Share Based Employee Benefits and Sweat Equity) Regulations, 2021. Pursuant to Scheme I, a maximum of 4,500,000 options may be granted to eligible employees.

The following table sets forth the particulars of Scheme I, including options granted as on the date of this Draft Red Herring Prospectus:

Particulars		I	Details			
Options granted	845,500					
Exercise price of the options in (₹)		₹165	per option	n		
Options exercised			Nil			
Options vested (including options that have been			Nil			
exercised)						
Options forfeited/lapsed/cancelled			Nil			
Total number of Equity Shares that would arise as a		8	45,500			
result of full exercise of options granted (net of forfeited/						
lapsed/ cancelled options)						
Total number of options outstanding in force		8	45,500			
Variation in terms of options			Nil			
Money realized by exercise of options			Nil			
Employee wise details of options granted to:						
(i) Key Managerial Personnel	Name of		Numb	er of opti	ons	
	Manager			l in Fiscal		
	Personn		9-111100			
	Divya Na			6,750		
	Manoj Ve			26,200		
	Rishabh J			22,050		
	Shambhu I	•		34,500		
	Gupta					
(ii) Any other employee who receives a grant in any one year of options amounting to 5% or more of the options granted during the year			Nil			
(iii) Identified Employees who were granted options			Nil			
during any one year equal to or exceeding 1% of the issued capital (excluding outstanding warrants and conversions) of the Company at the time of grant			1111			
Fully diluted earnings per share on a pre-Offer basis pursuant to the issue of Equity Shares on exercise of options calculated in accordance with IND AS 33 'Earnings Per Share'	Particulars	As at Septe mber 30,	As at Marc h 31,	As at Marc h 31,	As at March 31,	
Lamings 1 ci Share		2021	2021	2020	2019	
	Diluted	1.71	3.71	2.32	2.11	
	Earnings per share					
Difference between employee compensation cost	Not applicable				<u> </u>	
calculated using the intrinsic value of stock options and the employee compensation cost that shall have been recognised if the Company had used fair value of options and impact of this difference on profits and EPS of the	As per the valucomputed as pe	ation reporter Black Scl	t, the fair v holes Mod	value has b lel of valua	een tion.	
Company Description of the pricing formula and the method and	Method of va	aluntion: B	look Soh	oles Onti	on Driging	
significant assumptions used to estimate the fair value of options granted during the year including, weighted	Model	atuationD	Tack Sch	oles Opti	on Fricing	
average information, namely, risk-free interest rate, expected life, expected volatility, expected dividends,	Variables	Factor Range	Par	ameters f	or Grant	
and the price of the underlying share in the market at the	Expected	45.8-46.69		historical	volatility	
time of grant of option	Volatility			the expe		
	(%)			been cons		
	, , ,			ulate the fa		
	Risk free	5.7-6.1%		risk-free		
	Rate (%)			being c		
				he calcula		
				rest rate a		
				a maturity		
				expected 1		
			optio	ons based	on the	

Particulars		Deta	nils
			zero-coupon yield curve for Government Securities.
	Dividend yield (%)	0.91%	Expected dividend yield has been calculated as an average of dividend yields for five financial years preceding the date of the grant.
	Expected Life (In Years)	4.51-5.51	Expected Life of options is the period for which the Company expects the options to be live.
	Share Price (Rs.)	220.04	Share prices based on latest primary allotment transactions
	Exercise Price (Rs.)	165.00	Exercise price as per the offer letter
Impact on the profits and on the Earnings Per Share of the last three years if the accounting policies specified in the Securities and Exchange Board of India (Share Based Employee Benefits) Regulations, 2014 or Securities and Exchange Board of India (Share Based Employee Benefits and Sweat Equity) Regulations, 2021 had been followed, in respect of options granted in the last three years		Not Арр	olicable
Intention of key managerial personnel and whole-time directors who are holders of Equity Shares allotted on exercise of options to sell their shares within three months after the listing of Equity Shares pursuant to the Offer		Ni	il
Intention to sell Equity Shares arising out of the Scheme I or allotted under the Scheme I within three months after the listing of Equity Shares by directors, senior managerial personnel and employees having Equity Shares arising out of the Scheme I, amounting to more than 1% of the issued capital (excluding outstanding warrants and conversions)		Ni	

Note: Pursuant to a resolution of our Shareholders dated October 22, 2021, each equity share of our Company of face value of $\not\in$ 10 was sub-divided into 10 Equity Shares of face value of $\not\in$ 1 each and the record date was fixed for sub-division of Equity Shares as November 22, 2021.

Scheme II

Scheme II was approved pursuant to the resolutions passed by our Board on September 2, 2021 and by our Shareholders in their extra-ordinary general meeting held on October 22, 2021. Scheme II is in compliance with the Securities and Exchange Board of India (Share Based Employee Benefits and Sweat Equity) Regulations, 2021. Pursuant to Scheme II, a maximum of 500,000 options may be granted to eligible employees.

The following table sets forth the particulars of Scheme II, including options granted as on the date of this Draft Red Herring Prospectus:

Particulars	Details
Options granted	205,050
Exercise price of the options in (₹)	₹1 per option
Options exercised	Nil
Options vested (including options that have been	Nil
exercised)	

Particulars				Details		
Options forfeited/lapsed/cancelled				Nil		
Total number of Equity Shares that would arise as a result of full exercise of options granted (net of forfeited/ lapsed/ cancelled options)		205,050				
Total number of options outstanding in force				205,050		
Variation in terms of options				Nil		
Money realized by exercise of options				Nil		
Employee wise details of options granted to:				3.711		
(iv) Key Managerial Personnel				Nil		
(v) Any other employee who receives a grant in any one year of options amounting to 5% or more of the options granted during the year				Nil		
(vi) Identified Employees who were granted options during any one year equal to or exceeding 1% of the issued capital (excluding outstanding warrants and conversions) of the Company at the time of grant				Nil		
Fully diluted earnings per share on a pre-Offer basis pursuant to the issue of Equity Shares on exercise of options calculated in accordance with IND AS 33 'Earnings Per Share'	Particul ars	As Sept ber 202	tem 30,	As at March 31, 2021	As at March 31, 2020	As at March 31, 2019
Difference between employee compensation	Diluted Earnings per share Not applicab	1.7	71	3.71	2.32	2.11
cost calculated using the intrinsic value of stock options and the employee compensation cost that shall have been recognised if the Company had used fair value of options and impact of this difference on profits and EPS of the Company				ort, the fair val		computed as
Description of the pricing formula and the	Variables	F	actor	r Parar	neters for G	Frant
method and significant assumptions used to estimate the fair value of options granted during the year including, weighted average information, namely, risk-free interest rate,	Expected Volatility (%)	4	5.81%	expec	ted life dered to calo	has been culate the fair
expected life, expected volatility, expected dividends, and the price of the underlying share in the market at the time of grant of option	Risk fi Rate (%)	ree 5	5.78%	consider the interpretation that the interpretation that the consideration is the consideration of the consideration that the consideration is the consideration of the consideration that the consideration is the consideration of the consideration that the consideration is the consideration of the consid	lered for the terest rate ap ity equal to f the options	rest rate being calculation is oplicable for a the expected based on the d curve for rities.
	Dividend yield (%)	0).91%	been divide	Expected dividend yield has been calculated as an average of dividend yields for five financial years preceding the date of the	
	Expected Life (In Years)		4.51	period expec	l for which ts the option	
	Share Pri	ice 2	220.04	prima	ry allotment	transactions
	Exercise Price (Rs.)		1.00	letter		per the offer
Impact on the profits and on the Earnings Per Share of the last three years if the accounting policies specified in the Securities and Exchange				Not Applical	ole	

Particulars	Details
Board of India (Share Based Employee Benefits)	
Regulations, 2014 or Securities and Exchange	
Board of India (Share Based Employee Benefits	
and Sweat Equity) Regulations, 2021 had been	
followed, in respect of options granted in the last	
three years	
Intention of key managerial personnel and	Nil
whole-time directors who are holders of Equity	
Shares allotted on exercise of options to sell their	
shares within three months after the listing of	
Equity Shares pursuant to the Offer	
Intention to sell Equity Shares arising out of the	Nil
Scheme II or allotted under the Scheme II within	
three months after the listing of Equity Shares by	
directors, senior managerial personnel and	
employees having Equity Shares arising out of	
the Scheme II, amounting to more than 1% of the	
issued capital (excluding outstanding warrants	
and conversions)	

Note: Pursuant to a resolution of our Shareholders dated October 22, 2021, each equity share of our Company of face value of \mathfrak{T} 10 was sub-divided into 10 Equity Shares of face value of \mathfrak{T} 1 each and the record date was fixed for sub-division of Equity Shares as November 22, 2021.

13. Details of Shareholding of our Promoters and members of the Promoter Group in the Company

As on the date of this Draft Red Herring Prospectus, our Promoters hold 190,869,060 Equity Shares, equivalent to 76.50 % of the issued, subscribed and paid-up Equity Share capital of our Company, as set forth in the table below.

Sr.	Name of the Shareholder	Pre-Offer Equit	y Share Capital	Post-Offer Equity Share Capital *		
No.	Name of the Shareholder	No. of Equity Shares	% of total Shareholding	No. of Equity Shares	% of total Shareholding	
1.	Shiv Ratan Agarwal	88,243,200	35.37	[•]	[•]	
2.	Shiv Ratan Agarwal (HUF)	61,202,520	24.53	[•]	[•]	
3.	Deepak Agarwal	41,405,880	16.59	[•]	[•]	
4.	Deepak Agarwal (HUF)	17,460	0.01	[•]	[•]	
	Total	190,869,060	76.50	[•]	[•]	

^{*} Subject to finalisation of Basis of Allotment.

 All Equity Shares held by our Promoters is in dematerialized form as on the date of this Draft Red Herring Prospectus.

• Build-up of the Promoters' shareholding in our Company

The build-up of the equity shareholding of our Promoters since incorporation of our Company is set forth in the table below:

Name of Promoter	Nature of transaction	Date of Allotment/ Transfer / Transmission	No. of equity shares	Face value per equity share (₹)	Offer Price/ Transfer Price per equity share (₹)	Percentage of pre-Offer equity share capital (%)*^	Percentage of post-Offer equity share capital (%)^
Shiv Ratan	Initial	October 6, 1995	975,000	10	-	3.91	[•]
Agarwal	subscription to						
	the						
	Memorandum of						
	Association (1)						
	Further issue (2)	March 28, 1998	22,200	10	10	0.09	[•]
	Allotment	March 10, 2006	38,020	10	-	0.15	[•]
	pursuant to the						
	Scheme of						

Name of Promoter	Nature of transaction	Date of Allotment/ Transfer / Transmission	No. of equity shares	Face value per equity share (₹)	Offer Price/ Transfer Price per equity share (₹)	Percentage of pre-Offer equity share capital (%)*^	Percentage of post-Offer equity share capital (%)^
	Amalgamation (3)						
	Bonus issue in the ratio of 8:1 (4)	March 28, 2011	8,281,760	10	-	33.19	[•]
		September 29, 2013	(250,000)	10	100	(1.00)	[•]
	Transfer to IIFL Special Opportunities Fund-Series 7	May 16, 2018	(159,327)	10	1,255.28	(0.64)	[•]
	Transfer to Axis New Opportunities AIF-1	October 1, 2019	(64,836)	10	1,542.37	(0.26)	[•]
	Transfer to Hem Parikh	October 19, 2021	(2,199)	10	2,200.44	(0.01)	[•]
	Bindu Parikh	October 19, 2021	(2,199)	10	2,200.44	, ,	[•]
	Parikh	October 19, 2021	(599)	10	2,200.44		[•]
	Renu Devi Gopal Agrawal	October 19, 2021	(250)	10	-	Negligible	[•]
	Transfer* to Gopal Ramkishore Agrawal	October 19, 2021	(250)	10	-	Negligible	[•]
		October 19, 2021	(250)	10	-	Negligible	[•]
		October 19, 2021	(250)	10	-	Negligible	[•]
	Transfer to	November 9, 2021	(2,500)	10	2,200.44	(0.01)	[•]
	Transfer to Singhania System Technologists Private Limited	November 9, 2021	(5,000)	10	2,200.44	(0.02)	[•]
		November 9, 2021	(2,500)	10	2,200.44	(0.01)	[•]
	Transfer to Rawat Kumar Agarwal HUF	November 9, 2021	(400)	10	2,200.44	Negligible	[•]
	Transfer to Dularidevi Sundarlal Agarwal	November 9, 2021	(400)	10	2,200.44	Negligible	[•]
		November 9, 2021	(450)	10	2,200.44	Negligible	[•]
		November 9, 2021	(400)	10	2,200.44	Negligible	[•]

Name of Promoter	Nature of transaction	Date of Allotment/ Transfer / Transmission	No. of equity shares	Face value per equity share (₹)	Offer Price/ Transfer Price per equity share (₹)	pre-Offer equity share capital (%)*^	Percentage of post-Offer equity share capital (%)^
	Transfer to Sundarlal Raghunathi Agarwal	November 9, 2021	(400)	10	2,200.44	Negligible	[•]
	Usharani Rawat Kumar Agarwal		(450)	10	2,200.44		[•]
		ub-division of equity Shar				ce value of ₹ 10	each were sub-
Total shar		+3,200 Equity Sha	88,243,200	ic of v i cac	11.	35.37	
Deepak	Further issue (2)	March 28, 1998	180,000	10	10	0.72	[•]
Agarwal	Transfer from Kedar Chand Agarwal	September 7, 2000	38,900	10	10	0.16	[•]
		September 7, 2000	25,500	10	10	0.10	[•]
		September 7, 2000	400	10	10	Negligible	[•]
		September 7, 2000	193,000	10	10	0.77	[•]
		September 7, 2000	25,800	10	10	0.10	[•]
	Transfer from Pawan Kumar Saraf	September 7, 2000	38,900	10	10	0.16	[•]
	Allotment pursuant to the Scheme of Amalgamation	March 10, 2006	5,947	10	-	0.02	[•]
	Bonus issue in the ratio of 8:1 (4)	March 28, 2011	4,067,576	10	-	16.30	[•]
		September 29, 2013	(250,000)	10	100	(1.00)	[•]
	Transfer to IIFL Special Opportunities Fund-Series 2	May 16, 2018	(19,690)	10	1,255.28	(0.08)	[•]
	Transfer to IIFL Special Opportunities Fund-Series 7		(75,907)	10	1,255.28	(0.30)	[•]
	Transfer to Axis New Opportunities AIF -I	October 1, 2019	(32,418)	10	1,542.37	(0.13)	[•]
	Transfer to Amit Agarwal	April 22, 2021	(4,000)	10	1,800	(0.02)	[•]

Name of Promoter	Nature of transaction	Date of Allotment/ Transfer / Transmission	No. of equity shares	Face value per equity share (₹)	Offer Price/ Transfer Price per equity share (₹)	pre-Offer equity share capital (%)*^	Percentage of post-Offer equity share capital (%)^
	Anurag Mundhra HUF	April 22, 2021	(1,250)	10	1,800	(0.01)	[•]
	Transfer to Saurabh Mundhra HUF	April 22, 2021	(1,250)	10	1,800	(0.01)	[•]
	Rikhab Jalori	April 22, 2021	(1,000)	10	1,800		[•]
	Transfer to Kriti Garg	•	(450)	10	1,800		[•]
	Shilpi Devi Goyal	April 22, 2021	(1,500)	10	1,800	(0.01)	[•]
	Transfer to Nikita Goyal	April 22, 2021	(1,500)	10	1,800	(0.01)	[•]
	Khushboo Vivek Modi	April 22, 2021	(2,220)	10	1,800	(0.01)	[•]
	Transfer to Anita Agarwal	_	(7,500)	10	1,800	(0.03)	[•]
	Transfer to Kirti Jain	April 22, 2021	(1,400)	10	1,800	(0.01)	[•]
	Transfer to Ruchi Diwakar	April 22, 2021	(5,750)	10	1,800	(0.02)	[•]
	Transfer to Arvind Bansal	April 22, 2021	(2,500)	10	1,800	(0.01)	[•]
	Transfer to Vineet Jain	April 22, 2021	(1,400)	10	1,800	(0.01)	[•]
	Chokhany Traders Company Private Limited	April 26, 2021	(6,000)	10	1,800	(0.02)	[•]
	Ruchi Agarwal	April 26, 2021	(1,500)	10	1,800	, ,	[•]
	Transfer to Anuj Pansari	•	(550)	10	1,800	Negligible	[•]
	Neelu Agarwal	May 28, 2021	(1,500)	10	1,800	, ,	[•]
	Reshu Agrawal	May 28, 2021	(600)	10	1,800		[•]
	Transfer to Hari Om Agrawal		(700)	10	1,800		[•]
	Transfer to Vikas Kishanlal Bansal		(600)	10	1,800	Negligible	[•]
	Sharad Kishanlal Bansal	May 28, 2021	(600)	10	1,800	Negligible	[•]
	Sudha Ashok Bhandari	May 28, 2021	(500)	10	1,800		[•]
	Transfer to Sudhir Bhandari	May 28, 2021	(1,100)	10	1,800	Negligible	[•]
		May 28, 2021	(1,400)	10	1,800	(0.01)	[•]
		May 28, 2021	(1,400)	10	1,800	(0.01)	[•]

Name of Promoter	Nature of transaction	Date of Allotment/ Transfer / Transmission	No. of equity shares	Face value per equity share (₹)	Offer Price/ Transfer Price per equity share (₹)	pre-Offer equity share capital (%)*^	post-Offer equity share capital (%)^
	Varsha Khandelwal	October 19, 2021	(1,000)	10	2,200.44		
	Transfer to Pooja Mohta	October 19, 2021	(750)	10	2,200.44	Negligible	[•]
	Transfer to Deepak Jain	November 9, 2021	(450)	10	2,200.44	Negligible	[•]
	Transfer to Nawal Bansal (HUF)	November 9, 2021	(2,000)	10	2,200.44	(0.01)	[•]
	Transfer to Kedar Chand Sandeep Kumar Agarwal (HUF)	November 10, 2021	(1,000)	10	2,200.44	Negligible	[•]
		ib-division of equ				ce value of ₹ 10	each were sub-
		16,380 Equity Sha		ie of ₹1 eac			
	Naveen Gupta	December 22, 2021	(10,000)	l	(220.04)		[•]
	Transfer to Neha Sankhla	2021	(7,500)	1	(220.04)		
	Transfer to Brij Mohan Khandelwal	2021	(7,500)	1	(220.04)		[•]
		December 22, 2021	(7,500)	1	(220.04)	Negligible	[•]
	Transfer to Rishi Purohit	December 24, 2021	(3,000)	1	(220.04)	Negligible	[•]
	Transfer to Reema Bansal	December 30, 2021	(5,000)	1	(220.04)	Negligible	[•]
Total share		ı			41,405,880	16.59	
	Further issue (2)	March 28, 1998	680,000	10	10		
Agarwal (HUF)	Allotment pursuant to the Scheme of Amalgamation	March 10, 2006	28	10	-	Negligible	[•]
	Bonus issue in the ratio of 8:1 (4)		5,440,224	10	-	21.80	L J
	the sub-division of			y shares of t	face value of	₹ 10 each were s	sub-divided into
	Equity Shares of t	ace value of ₹ 1 ea				24.52	T
Total share Deepak		September 29,	61,202,520	10		24.53 Negligible	F 7
Agarwal (HUF)	Kedar Chand Agarwal		1,152	10	-	таевпвівів	[•]
	Transfer* from Gopal Agarwal	September 29, 2013	252	10	-	Negligible	[•]
	Madhu Sudan Agarwal		342		-	Negligible	2.3
	the sub-division o		746 equity shar	es of face va	alue of ₹ 10 ea	ch were sub-div	ided into 17,460
	es of face value of	f₹1 each.	T				T
Total share		of the face value of			7,460	0.01	

[^] As adjusted for the sub-division of the face value of the equity shares of our Company from ₹10 each to ₹1 each.

^{*} Transfer was made as a gift.

(1) 975,000 equity shares of face value of ₹ 10 each allotted to Shiv Ratan Agarwal, 20,000 equity shares of face value of ₹ 10 each allotted to Sushila Devi Agarwal, 3,000 equity -shares of face value of ₹ 10 each allotted to Chuki Devi Agarwal, 500 equity

- (2) 22,200 equity shares of face value of $\[Tilde{\tilde$
- (3) Pursuant to the Scheme of Amalgamation amongst Bikaji Foods Private Limited, Shivdeep Food Products Private Limited, Bikaji Marketing Limited, Dipu's Foods Private Limited and our Company sanctioned vide order dated February 13, 2006 passed by the High Court of Rajasthan, our Company allotted 64,415 equity shares of face value of ₹10 each to the shareholders of Bikaji Foods Private Limited, Shivdeep Food Products Private Limited, Bikaji Marketing Limited and Dipu's Foods Private Limited in the following manner: 38,020 equity shares of face value of ₹10 each allotted to Shiv Ratan Agarwal, 20,270 equity shares of face value of ₹10 each allotted to Sushila Devi Agarwal, 5,947 equity shares of face value of ₹10 each allotted to Deepak Agarwal, 38 equity shares of face value of ₹10 each allotted to Madhu Sudan Agarwal, 28 equity shares of face value of ₹10 each allotted to Favor Kumar Saraf, 28 equity shares of face value of ₹10 each allotted to Manju Devi Saraf, 28 equity shares of face value of ₹10 each allotted to Shiv Ratan Agarwal HUF, 28 equity shares of face value of ₹10 each allotted to Gopal Agarwal.
- (4) Existing shareholders of the Company, holding voting equity shares, as on March 27, 2011 were allotted equity shares in the ratio of 8:1 equity shares in the following manner: 8,281,760 equity shares of face value of ₹10 each allotted to Shiv Ratan Agarwal, 322,160 equity shares of face value of ₹10 each allotted to Sushila Devi Agarwal, 4,067,576 equity shares of face value of ₹10 each allotted to Deepak Agarwal, 304 equity shares of face value of ₹10 each allotted to Madhu Sudan Agarwal, 1,024 equity shares of face value of ₹10 each allotted to Kedar Chand Agarwal, 1,024 equity shares of face value of ₹10 each allotted to Pawan Kumar Saraf, 1,024 equity shares of face value of ₹10 each allotted to Manju Devi Saraf, 5,440,224 equity shares of face value of ₹10 each allotted to Shiv Ratan Agarwal HUF and 224 equity shares of face value of ₹10 each allotted to Gopal Agarwal.
- All Equity Shares held by our Promoters were fully paid-up on the respective dates of allotment of such Equity Shares. Further, none of the Equity Shares held by our Promoters are pledged as on the date of this Draft Red Herring Prospectus.
- The details of the shareholding of the members of the Promoter Group (other than our Promoters) as on the date of filing of this Draft Red Herring Prospectus are set forth in the table below.

		P	re-Offer	Post-Offer*		
Sr. No. Name of the Sharehold		No. of Equity Shares % of the total Equity Share Capital		No. of Equity Shares	% of the total Equity Share Capital	
	Members o	f the Promoter (Group (other than the P	romoters)		
1.	Sushila Devi Agarwal	3,624,300	1.45	[•]	[•]	
2.	Pratishtha Agarwal	11,520	Negligible	[•]	[•]	
3.	Sahnvi Agarwal	11,520	Negligible	[•]	[•]	
4.	Renu Devi Gopal Agarwal	2,500	Negligible	[•]	[•]	
5.	Nikita Goyal	15,000	0.01	[•]	[•]	
6.	Kedar Chand Sandeep Kumar Agarwal HUF	10,000	Negligible	[•]	[•]	
	Total	3,674,840	1.47	[•]	[•]	

^{*} Subject to finalisation of Basis of Allotment.

- Except as disclosed in the "Capital Structure Details of Shareholding of our Promoters and members of the Promoter Group in the Company Build-up of the Promoters' Shareholding in our Company", none of the members of the Promoter Group, the Promoters, our Directors and their relatives have purchased or sold any Equity Shares of our Company during the period of six months immediately preceding the date of this Draft Red Herring Prospectus.
- There have been no financing arrangements whereby our Promoters, members of the Promoter Group, and/or our Directors and their relatives have financed the purchase by any other person of securities of our Company (other than in the normal course of the business of the financing entity) during a period of six months immediately preceding the date of this Draft Red Herring Prospectus.

14. Details of Promoters' contribution and lock-in

- (i) Pursuant to Regulations 14 and 16 of the SEBI ICDR Regulations, an aggregate of at least 20% of the fully diluted post-Offer Equity Share capital of our Company held by the Promoters shall be locked in for a period of eighteen months as minimum promoters' contribution from the date of Allotment ("Promoters' Contribution"), and the Promoters' shareholding in excess of 20% of the fully diluted post-Offer Equity Share capital shall be locked in for a period of six months from the date of Allotment.
- (ii) Details of the Equity Shares to be locked-in for eighteen months from the date of Allotment as Promoters' Contribution are set forth in the table below.

Name of the Promot er	Date of allotment/ acquisitio n of the Equity Shares	Noture of	No. of Equity Shares held**	Face Value (₹)	Issue/ acquisition price per Equity Share (₹)	Equity	Percentage of the post- Offer paid- up capital (%)	Percent age of the post- Offer paid-up capital (%)	Date up to which the Equity Shares are subject to lock- in
[•]	[•]	[•]	[•]	[•]	[•]	[•]	[•]	[•]	[•]
[•]	[•]	[•]	[•]	[•]	[•]	[•]	[•]	[•]	[•]
[•]	[•]	[•]	[•]	[•]	[•]	[•]	[•]	[•]	[•]
[•]	[•]	[•]	[•]	[•]	[•]	[•]	[•]	[•]	[•]
	Total					[•]	[•]	[•]	

^{*}Subject to finalisation of Basis of Allotment.

- (a) Our Promoters have given consent to include such number of Equity Shares held by them as may constitute 20% of the fully diluted post-Offer Equity Share capital of our Company as Promoters' Contribution. Our Promoters have agreed not to sell, transfer, charge, pledge or otherwise encumber in any manner, the Promoters' Contribution from the date of filing this Draft Red Herring Prospectus, until the expiry of the lock-in period specified above, or for such other time as required under SEBI ICDR Regulations, except as may be permitted, in accordance with the SEBI ICDR Regulations.
- (b) Our Company undertakes that the Equity Shares that are being locked-in are not and will not be ineligible for computation of Promoters' Contribution in terms of Regulation 15 of the SEBI ICDR Regulations. In this connection, we confirm the following:
 - (i) The Equity Shares offered for Promoters' Contribution do not include equity shares acquired in the three immediately preceding years (a) for consideration other than cash involving revaluation of assets or capitalisation of intangible assets; or (b) resulting from a bonus issue of Equity Shares out of revaluation reserves or unrealised profits of our Company or from a bonus issuance of Equity Shares against Equity Shares, which are otherwise ineligible for computation of Promoters' Contribution:
 - (ii) The Promoter's Contribution does not include any Equity Shares acquired during the immediately preceding one year at a price lower than the price at which the Equity Shares are being offered to the public in the Offer;
 - (iii) No Equity Shares have been issued in the one year immediately preceding the date of this Draft Red Herring Prospectus pursuant to conversion from a partnership firm; and
 - (iv) The Equity Shares forming part of the Promoters' Contribution are not subject to any pledge or any form of encumbrance.

15. Details of Equity Shares locked-in for six months

In terms of Regulation 17 of the SEBI ICDR Regulations, the entire pre-Offer Equity Share capital of our Company (other than the Promoter's Contribution), will be locked-in for a period of six months from the date of Allotment/Transfer in the Offer, except (i) Equity Shares issued by the Company to eligible employees (or such persons as permitted under the SEBI SBEB Regulations/the ESOP Plan) pursuant to exercise of options

^{**}All the Equity Shares were fully paid-up on the respective dates of allotment or acquisition, as the case may be, of such Equity Shares.

by the eligible employees, whether currently employees or not, in accordance with the ESOP Plan; and (ii) Equity Shares held by a venture capital fund ("VCF") or alternative investment fund of category I or II ("AIF") or a foreign venture capital investor ("FVCI"), provided that such Equity Shares were locked-in for a period of at least six months from the date of purchase by the VCF or AIF or FVCI, and (iii) Offered Shares, which are successfully transferred as part of the Offer for Sale.

Any unsubscribed portion of the Offered Shares would also be locked-in as required under the SEBI ICDR Regulations.

16. Lock-in of Equity Shares Allotted to Anchor Investors

Any Equity Shares Allotted to Anchor Investors in the Anchor Investor Portion shall be locked in for a period of 30 days from the date of Allotment or any other period as per applicable law.

17. Recording on non-transferability of Equity Shares locked-in

As required under Regulation 20 of the SEBI ICDR Regulations, our Company shall ensure that the details of the Equity Shares locked-in are recorded by the relevant Depository.

18. Other requirements in respect of lock-in

Pursuant to Regulation 21 of the SEBI ICDR Regulations, Equity Shares held by our Promoters and lockedin, as mentioned above, may be pledged as collateral security for a loan granted by a scheduled commercial bank, a public financial institution, NBFC-SI or a deposit accepting housing finance company, subject to the following:

- (a) With respect to the Equity Shares locked-in for six months from the date of Allotment, such pledge of the Equity Shares must be one of the terms of the sanction of the loan.
- (b) With respect to the Equity Shares locked-in as Promoters' Contribution for eighteen months from the date of Allotment, the loan must have been granted to our Company for the purpose of financing one or more of the objects of the Offer, which is not applicable in the context of this Offer.

However, the relevant lock-in period shall continue post the invocation of the pledge referenced above, and the relevant transferee shall not be eligible to transfer to the Equity Shares till the relevant lock-in period has expired in terms of the SEBI ICDR Regulations.

In terms of Regulation 22 of the SEBI ICDR Regulations, Equity Shares held by our Promoters and locked-in, may be transferred to any member of the Promoter Group or a new promoter, subject to continuation of lock-in applicable with the transferee for the remaining period and compliance with provisions of the Takeover Regulations. Such transferees are not eligible to transfer such transferred Equity Shares till the expiry of the lock-in period.

Further, in terms of Regulation 22 of the SEBI ICDR Regulations, Equity Shares held by persons other than our Promoter prior to the Offer and locked-in for a period of six months, may be transferred to any other person holding Equity Shares which are locked-in along with the Equity Shares proposed to be transferred, subject to the continuation of the lock-in with the transferred and compliance with the provisions of the Takeover Regulations. Such transferrees are not eligible to transfer such transferred Equity Shares till the expiry of the lock-in period.

- 19. All Equity Shares issued pursuant to the Offer shall be fully paid-up at the time of Allotment and there are no partly paid-up Equity Shares as on the date of this Draft Red Herring Prospectus.
- 20. Except as disclosed in the table below, the BRLMs and their respective associates, as defined under the Securities and Exchanges Board of India (Merchant Bankers) Regulations, 1992, as amended do not hold any Equity Shares of our Company as on the date of this Draft Red Herring Prospectus. The BRLMs and their affiliates may engage in transactions with and perform services for our Company in the ordinary course of business or may in the future engage in commercial banking and investment banking transactions with our Company for which they may in the future receive customary compensation. While neither IIFL nor its associates hold Equity Shares in the Company, the AIFs wherein the associate entities of IIFL act as sponsor or investment manager to the funds, hold Equity Shares in the Company.

S. No.	Name of the Merchant Bank/Associates	Number of Equity Shares of face value of ₹ 1 each held	Percentage of the total Equity Share capital
1.	Axis New Opportunities AIF-1	6,025,910	2.42
2.	IIFL Special Opportunities Fund	4,827,030	1.93
3.	IIFL Special Opportunities Fund –Series 4	4,273,380	1.71
4.	IIFL Special Opportunities Fund –Series 5	3,355,930	1.35
5.	IIFL Special Opportunities Fund –Series 2	3,097,240	1.24
6.	IIFL Special Opportunities Fund –Series 7	2,787,470	1.12
7.	IIFL Special Opportunities Fund –Series 3	1,515,100	0.61
8.	Intensive Softshare Private Limited	798,240	0.32
9.	IIFL Special Opportunities Fund –Series 6	139,410	0.06

- 21. Our Company, the Selling Shareholders, the Promoters, the Directors and the BRLMs have no existing buyback arrangements for the purchase of Equity Shares being offered through the Offer.
- 22. Except Shiv Ratan Agarwal and Deepak Agarwal, none of our Directors or Key Managerial Personnel of our Company hold any Equity Shares as on the date of this Draft Red Herring Prospectus. For details, see "Our Management-Shareholding of Directors in our Company" on page 182.
- 23. None of our other Promoters or members of our Promoter Group will participate in the Offer, except to the extent of participation in the Offer for Sale by the Promoter Selling Shareholders.
- 24. Except for allotment of Equity Shares upon any exercise of options vested pursuant to the ESOP Plan, there will be no further issue of Equity Shares whether by way of issue of bonus shares, preferential allotment, rights issue or in any other manner during the period commencing from filing of the Draft Red Herring Prospectus with SEBI until the Equity Shares are listed on the Stock Exchanges.
- 25. No person connected with the Offer, including, but not limited to, the BRLMs, the Syndicate Members, our Company, the Selling Shareholders, our Subsidiary, the Directors, the Promoters or the members of our Promoter Group and Group Companies, shall offer in any manner whatsoever any incentive, whether direct or indirect, in cash, in kind or in services or otherwise to any Bidder for making a Bid.
- 26. There shall be only one denomination of the Equity Shares, unless otherwise permitted by law.

SECTION IV – PARTICULARS OF THE OFFER

OBJECTS OF THE OFFER

The objects of the Offer are to (i) achieve the benefits of listing the Equity Shares on the Stock Exchanges; and (ii) carry out the Offer for Sale of up to 293,73,984 Equity Shares by the Selling Shareholders. Further, our Company expects that the proposed listing of its Equity Shares will enhance our visibility and brand image as well as provide a public market for the Equity Shares in India. The Selling Shareholders will be entitled to the entire proceeds of the Offer after deducting the Offer expenses and relevant taxes thereon. Our Company will not receive any proceeds from the Offer.

The Offer expenses are estimated to be approximately ₹ [●] million. The Offer expenses comprise, among other things, the listing fee, underwriting fee, selling commission and brokerage, fees payable to the Book Running Lead Managers, legal counsels, Registrar to the Offer, Escrow Collection Bank, processing fee to the SCSBs for processing ASBA Forms submitted by ASBA Bidders procured by the Syndicate and submitted to SCSBs, brokerage and selling commission payable to Registered Brokers, CRTAs and CDPs, fees payable to the Sponsor Banks for Bids made by RIIs using UPI mechanism, printing and stationery expenses, advertising and marketing expenses, auditor's fee and all other incidental expenses for listing the Equity Shares on the Stock Exchanges. All Offer related expenses will be borne by the Selling Shareholders in accordance with applicable law, including Section 28(3) of the Companies Act, 2013, other than the listing fees which will be borne by the Company and the fee for the legal counsel of each Selling Shareholder, which will be borne by the respective Selling Shareholder.

The break-up for the Offer expenses is as follows:

Activity	Estimated expenses ⁽¹⁾ (in ₹ million)	As a % of total estimated Offer expenses ⁽¹⁾	As a % of the total Offer size ⁽¹⁾
Book Running Lead Managers fees and commissions (including any	[•]	[●]	[●]
underwriting commission, brokerage and selling commission)			
Commission/processing fee for SCSBs, Sponsor Bank and Bankers to	[•]	[•]	[•]
the Offer. Brokerage and selling commission and bidding charges for			
Members of the Syndicate, Registered Brokers, CRTAs and CDPs ⁽²⁾			
Fees payable to Registrar to the Offer	[•]	[•]	[•]
Others			
(a) regulatory filing fees, including SEBI, BSE and NSE fees, book building software fees, listing fees, etc.	[•]	[•]	[•]
(b) printing and stationery	[•]	[•]	[•]
(c) fee payable to legal counsels	[•]	[•]	[•]
(d) advertising and marketing	[•]	[•]	[•]
(e) other advisors to the Offer	[•]	[•]	[•]
(f) miscellaneous	[•]	[•]	[•]
Total estimated Offer expenses	[•]	[•]	[•]

⁽¹⁾ Offer expenses include applicable taxes, where applicable. Offer expenses will be incorporated at the time of filing of the Prospectus. Offer expenses are estimates and are subject to change.

Selling commission payable to the SCSBs on the portion for RIIs and NIIs which are directly procured by the SCSBs, would be as follows:

Portion for RIIs*	[●]% of the Amount Allotted (plus applicable taxes)
Portion for Non-Institutional Investors*	[•]% of the Amount Allotted (plus applicable taxes)

^{*} Amount Allotted is the product of the number of Equity Shares Allotted and the Offer Price.

(3) No processing fees shall be payable by our Company and the Selling Shareholders to the SCSBs on the applications directly procured by them.

Processing fees payable to the SCSBs on the portion for RIIs and Non-Institutional Investors which are procured by the members of the Syndicate/sub-Syndicate/Registered Broker/CRTAs/ CDPs and submitted to SCSB for blocking, would be as follows:

Portion for RIIs	₹[•] per valid application (plus applicable taxes)
Portion for Non-Institutional Investors	₹[•] per valid application (plus applicable taxes)

Selling Commission payable to the SCSBs will be determined on the basis of the bidding terminal id as captured in the Bid Book of BSE or NSE.

(4) Selling commission on the portion for RIIs, Non-Institutional Investors which are procured by members of the Syndicate (including their sub-Syndicate Members), Registered Brokers, CRTAs and CDPs would be as follows:

Portion for RIIs	[●]% of the Amount Allotted* (plus applicable taxes)
Portion for Non-Institutional Investors	[●]%of the Amount Allotted* (plus applicable taxes)

^{*} Amount Allotted is the product of the number of Equity Shares Allotted and the Offer Price.

The Selling Commission payable to the Syndicate / Sub-Syndicate Members will be determined on the basis of the application form number / series, provided that the application is also bid by the respective Syndicate / Sub-Syndicate Member. For clarification, if a Syndicate ASBA application on the application form number / series of a Syndicate / Sub-Syndicate Member, is bid by an SCSB, the selling commission will be payable to the SCSB and not the Syndicate / Sub-Syndicate Member.

Bidding Charges payable to members of the Syndicate (including their sub-Syndicate Members), CRTAs and CDPs on the portion for RIIs and Non-Institutional Investors which are procured by them and submitted to SCSB for blocking, would be as follows: ₹[•] plus applicable taxes, per valid application bid by the Syndicate (including their sub-Syndicate Members), CRTAs and CDPs.

The selling commission and bidding charges payable to Registered Brokers the CRTAs and CDPs will be determined on the basis of the bidding terminal id as captured in the Bid Book of BSE or NSE.

Bidding charges payable to the Registered Brokers, CRTAs/CDPs on the portion for RIIs and Non-Institutional Investors which are directly procured by the Registered Broker or CRTAs or CDPs and submitted to SCSB for processing, would be as follows:

Portion for RIIs*	₹[•] per valid application (plus applicable taxes)
Portion for Non-Institutional Investors*	₹[•] per valid application (plus applicable taxes)

^{*} Based on valid applications

Processing fees for applications made by RIIs using the UPI Mechanism would be as under:

Members of the Syndicate / CRTAs / CDPs	₹[•] per valid application (plus applicable taxes)
Sponsor Bank	₹[•] per valid application (plus applicable taxes)
	The Sponsor Bank shall be responsible for making payments
	to the third parties such as remitter bank, NPCI and such other
	parties as required in connection with the performance of its
	duties under applicable SEBI circulars, agreements and other
	Applicable Laws

All such commissions and processing fees set out above shall be paid as per the timelines in terms of the Syndicate Agreement and Escrow and Sponsor Bank Agreement.

The processing fees for applications made by Retail Individual Bidders using the UPI Mechanism may be released to the remitter banks (SCSBs) only after such banks provide a written confirmation on compliance with SEBI Circular No: SEBI/HO/CFD/DIL2/CIR/P/2021/570 dated June 02, 2021 read with SEBI Circular No: SEBI/HO/CFD/DIL2/CIR/P/2021/2480/1/M dated March 16, 2021.

Monitoring Utilization of Funds

Since the Offer is an Offer for Sale and our Company will not receive any proceeds from the Offer, our Company is not required to appoint a monitoring agency for the Offer.

Other Confirmations

Except to the extent of any proceeds received pursuant to the sale of Equity Shares proposed to be sold by the Selling Shareholders, none of our Promoters, Directors, KMPs, Promoter Group or Group Companies will receive any portion of the Offer Proceeds.

BASIS FOR THE OFFER PRICE

The Price Band, Floor Price and Offer Price will be determined by our Company and the Selling Shareholder, in consultation with the Book Running Lead Managers, on the basis of assessment of market demand for the Equity Shares offered through the Book Building Process and on the basis of the quantitative and qualitative factors described below. Investors should also refer to "Our Business", "Risk Factors", "Restated Financial Statements" and "Management's Discussion and Analysis of Financial Condition and Results of Operations" on pages [•], 133, 29 and 271, respectively, to have an informed view before making an investment decision.

Qualitative factors

Some of the qualitative factors which form the basis for computing the Offer Price are:

- Well-established brand with pan-India recognition;
- Diversified product portfolio focused on various consumer segments and markets;
- Strategically located, large scale sophisticated manufacturing facilities with stringent quality standards;
- Extensive pan-India and global distribution network, arrangements with reputed retail chains and growing e-commerce and exports channel;
- Extensive distribution network in India;
- Strategic arrangements with retail chains in India and international markets;
- Growing e-commerce channel;
- Significant multi-product export sales;
- Consistent financial performance; and
- Experienced Promoters and management team.

For further details, see "Our Business -Our Strengths" on page 136.

Quantitative factors

Some of the information presented below relating to our Company is derived from the Restated Financial Statements.

Some of the quantitative factors which may form the basis for calculating the Offer Price are as follows:

1. Basic and Diluted Earnings/Loss per Share ("EPS") as adjusted

As derived from the Restated Financial Statements:

Year/Period ended	Basic EPS (₹)	Diluted EPS (₹)	Weight
March 31, 2021	3.71	3.71	3
March 31, 2020	2.32	2.32	2
March 31, 2019	2. 11	2.11	1
Weighted Average (See Note iv below)	2.98	2.98	1
For the six months period ended September 30, 2021*	1.71	1.71	-

^{*} Not annualised

Notes:

(i) The face value of each Equity Share is ₹1 each

- (ii) Basic Earnings per share = Net profit after tax / Weighted average number of equity shares outstanding during the period/year.
- (iii) Diluted Earnings per share = Net profit after tax / Weighted average number of potential equity shares outstanding during the period/year.
- (iv) Weighted average = Aggregate of year-wise weighted EPS divided by the aggregate of weights i.e. (EPS x Weight) for each year /Total of weights.
- (v) Pursuant to a resolution of our shareholders dated October 22, 2021, each equity share of our Company of face value of ₹ 10 each was sub-divided into 10 Equity Shares of face value of ₹ 1 each. The above sub-division is retrospectively considered for the computation of weighted average number of equity shares outstanding during the period, in accordance with Ind AS 33.

2. Price/Earning ("P/E") ratio in relation to price band of ₹ [•] to ₹ [•] per Equity Share:

Particulars	P/E at the Floor Price (no. of times)	P/E at the Cap Price (no. of times)
Based on basic EPS for Fiscal 2021	[•]	[•]
Based on diluted EPS for Fiscal 2021	[•]	[•]

3. Industry Peer Group P/E ratio

Based on the peer group information (excluding our Company) given below in this section, the highest P/E ratio is 122.8, the lowest P/E ratio is 44.9 and the average P/E ratio is 75.0.

Particulars	Industry peers	P/E ratio	
Highest	Prataap Snacks Limited	122.8	
Lowest	Britannia Industries Limited	44.9	
Industry composite	Average of the peer group	75.0	

Notes:

- (i) The highest and lowest industry P/E shown above is based on the peer set provided below under "Comparison with listed industry peers". The industry average has been calculated as the arithmetic average P/E of the peer set provided below.
- (ii) P/E figures for the peer are computed based on closing market price as on February 18, 2022, divided by Basic EPS (Prataap Snacks Limited and Britannia Industries Limited are on consolidated basis and DFM Foods Limited and Nestle India Limited are on standalone basis) based on the financial results declared by the peers available on website of www.bseindia.com for Financial Year ending March 2021 (except Nestle India Limited which is for the Financial Year ending December 2020).

4. Return on Net Worth (RoNW)

Return on net worth derived from the Restated Financial Statements:

Period/Year ended	RONW (%)	Weight
March 31, 2021	14.93	3
March 31, 2020	10.65	2
March 31, 2019	10.84	1
Weighted Average	12.82	-
For the six months period ended September 30, 2021*	5.27	-

* Not annualised

Notes:

- (i) Weighted average = Aggregate of year-wise weighted Net Worth divided by the aggregate of weights i.e. [(Net Worth x Weight) for each year] / [Total of weights]
- (ii) Return on Net Worth (%) = Net profit after tax as restated, attributable to the owners of the Company / Net worth as restated as at period/year end.

- (iii) "Net worth" means the aggregate value of the paid-up share capital and all reserves created out of the profits and securities premium account and debit or credit balance of profit and loss account, after deducting the aggregate value of the accumulated losses, miscellaneous expenditure not written off, as per the restated balance sheet, but does not include reserves created out of revaluation of assets, capital reserve, foreign currency translation reserve, write-back of depreciation as on September 30, 2021, March 31, 2021, 2020 and 2019.
- (iv) Pursuant to a resolution of our shareholders dated October 22, 2021, each equity share of our Company of face value of ₹ 10 was sub-divided into 10 Equity Shares of face value of ₹ 1 each. The above sub-division is retrospectively considered for the computation of weighted average number of equity shares outstanding during the period, in accordance with Ind AS 33.

5. Net Asset Value (NAV) per Equity Share on a consolidated basis

NAV	Consolidated (₹)
As on March 31, 2021	24.85
As on September 30, 2021	31.83
After the Offer	[•]

Notes:

- (i) Offer Price per Equity Share will be determined on conclusion of the Book Building Process.
- (ii) Net asset value per share= Net worth as restated / Number of Equity Shares as at period/year end
- (iii) Pursuant to a resolution of our shareholders dated October 22, 2021, each equity share of our Company of face value of ₹ 10 each was sub-divided into 10 Equity Shares of face value of ₹ 1 each. The above sub-division is retrospectively considered for the computation of weighted average number of equity shares outstanding during the period, in accordance with Ind AS 33.

6. Comparison with listed industry peers

Following is the comparison with our peer group companies listed in India:

Name of the Company	Revenue from operations (₹ in million)	Face Value (₹)	P/E	EPS (Basic) (₹)	Return on Net Worth (%)	NAV per share (₹)
Bikaji Foods International Limited	13,107.49	1.00	NA	3.71	14.93	24.85
Peer Group						
Prataap Snacks Limited	11,710.89	5.00	122.8	6.04	2.3	265.69
DFM Foods Limited	5,240.60	2.00	49.3	5.72	17.7	35.42
Nestle India Limited	1,33,500.30	10.00	83.2	215.98	105.8	209.44
Britannia Industries Limited	1,31,361.40	1.00	44.9	77.43	46.6	147.29

Source: All the financial information for listed industry peer mentioned above is on a consolidated basis (except DFM Foods Limited and Nestle India Limited which are on standalone) and is sourced from the filings made with stock exchanges available on www.bseindia.com for the Financial Year ending March 2021 (except Nestle India Limited which is for the Financial Year ending December 2020).

Source for Bikaji Foods International Limited: Based on the Audited Consolidated Financial Statements for the year ended March 31, 2021.

Notes:

- (i) P/E Ratio has been computed based on the closing market price of equity shares on February 18, 2022, divided by the Basic EPS.
- (ii) Return on Net Worth (%) = Net profit after tax as restated, attributable to the owners of the Company / Net worth as restated as at period/year end.
- (iii) "Net worth" means the aggregate value of the paid-up share capital and all reserves created out of the profits and securities premium account and debit or credit balance of profit and loss account, after deducting the aggregate value of the accumulated losses, miscellaneous expenditure not written off, as per the restated balance sheet, but does not include reserves created out of revaluation of assets, capital reserve, foreign currency translation reserve, write-back of depreciation as on September 30, 2021, March 31, 2021, 2020 and 2019.
- (iv) NAV is computed as the closing net worth divided by the closing outstanding number of equity shares.

STATEMENT OF POSSIBLE SPECIAL TAX BENEFITS

To,

The Board of Directors
Bikaji Foods International Limited
F 196-199, F 178 & E 188
Bichhwal Industrial Area,
Bikaner, Rajasthan, 334006

Sub: Statement of possible special tax benefits available to Bikaji Foods International Limited, its shareholders and the material subsidiaries under the direct and indirect tax laws, prepared in accordance with the requirements under Schedule VI (Part A)(9)(L) of the Securities and Exchange Board of India (Issue of Capital and Disclosure Requirements) Regulations, 2018 as amended ('SEBI ICDR Regulations').

- 1. We, MSKA & Associates ("the Firm"), Chartered Accountants, the statutory auditors of Bikaji Foods International Limited ("the Company") hereby confirm the enclosed statement in the Annexure prepared and issued by the Company, which provides the possible special tax benefits under direct tax and indirect tax laws presently in force in India, including the Income-tax Act, 1961, the Central Goods and Services Tax Act, 2017, the Integrated Goods and Services Tax Act, 2017, the Union Territory Goods and Services Tax Act, 2017, respective State Goods and Services Tax Act, 2017, Customs Act, 1962 and the Customs Tariff Act, 1975 (collectively the "Taxation Laws"), the rules, regulations, circulars and notifications issued thereon, as applicable to the assessment year 2022-2023 relevant to the financial year 2021-2022, available to the Company and its shareholders. There is no material subsidiary of the Company identified as per the Securities and Exchange Board of India (Listing Obligations and Disclosure Requirements) Regulations, 2015. Several of these benefits are dependent on the Company and its shareholders, as the case may be, fulfilling the conditions prescribed under the relevant provisions of the statute. Accordingly, the ability of the Company and its shareholders to derive the special tax benefits is dependent upon their fulfilling such conditions, which based on business imperatives the Company and its shareholders face in the future, the Company and its shareholders may or may not choose to fulfil.
- 2. This statement of possible special tax benefits is required as per Schedule VI (Part A)(9)(L) of the Securities and Exchange Board of India (Issue of Capital and Disclosure Requirements) Regulations, 2018 as amended ('SEBI ICDR Regulations'). While the term 'special tax benefits' has not been defined under the SEBI ICDR Regulations, it is assumed that with respect to special tax benefits available to the Company, the same would include those benefits as enumerated in the statement. The benefits discussed in the enclosed statement cover the possible special tax benefits available to the Company and its Shareholders and do not cover any general tax benefits available to them. Any benefits under the Taxation Laws other than those specified in the statement are considered to be general tax benefits and therefore not covered within the ambit of this statement. Further, any benefits available under any other laws within or outside India, except for those specifically mentioned in the statement, have not been examined and covered by this statement.
- 3. The benefits discussed in the enclosed statement cover the possible special tax benefits available to the Company and its Shareholders and do not cover any general tax benefits available to them.
- 4. The benefits stated in the enclosed statement are not exhaustive and the preparation of the contents stated is the responsibility of the Company's management. We are informed that this statement is only intended to provide general information to the investors and is neither designed nor intended to be a substitute for professional tax advice. In view of the distinct nature of the tax consequences and the changing tax laws, each investor is advised to consult their own tax consultant with respect to the specific tax implications arising out of their participation in the issue and we shall in no way be liable or responsible to any shareholder or subscriber for placing reliance upon the contents of this statement. Also, any tax information included in this written communication was not intended or written to be used, and it cannot be used by the Company or the investor, for the purpose of avoiding any penalties that may be imposed by any regulatory, governmental taxing authority or agency.
- 5. In respect of non-residents, the tax rates and the consequent taxation shall be further subject to any benefits available under the applicable Double Taxation Avoidance Agreement, if any, between India and the country in which the non-resident has fiscal domicile.

- 6. Our views are based on the existing provisions of law and its interpretation, which are subject to change from time to time. We do not assume responsibility to update the views consequent to such changes.
- 7. We do not express any opinion or provide any assurance whether:
 - The Company, its shareholders will continue to obtain these benefits in future;
 - The conditions prescribed for availing the benefits have been/would be met;
 - The revenue authorities/courts will concur with the views expressed herein.
- 8. The contents of the enclosed statement are based on information, explanations and representations obtained from the Company and on the basis of our understanding of the business activities and operations of the Company. We have relied upon the information and documents of the Company being true, correct and complete and have not audited or tested them. Our view, under no circumstances, is to be considered as an audit opinion under any regulation or law.

No assurance is given that the revenue authorities/ courts will concur with the views expressed herein. Our Firm or any of partners or affiliates, shall not be responsible for any loss, penalties, surcharges, interest or additional tax or any tax or non-tax, monetary or non-monetary, effects or liabilities (consequential, indirect, punitive or incidental) before any authority / otherwise within or outside India arising from the supply of incorrect or incomplete information of the Company.

9. This Statement is addressed to Board of Directors and issued at specific request of the Company. The enclosed Exhibit 1 to this Statement is intended solely for your information and for inclusion in the red herring prospectus, the prospectus and any other material in connection with the proposed initial public offering of equity shares of the Company, and is not to be used, referred to or distributed for any other purpose without our prior written consent. Accordingly, we do not accept or assume any liability or any duty of care for any other purpose or to any other person to whom this certificate is shown or into whose hands it may come without our prior consent in writing. Any subsequent amendment / modification to provisions of the applicable laws may have an impact on the views contained in our statement. While reasonable care has been taken in the preparation of this certificate, we accept no responsibility for any errors or omissions therein or for any loss sustained by any person who relies on it.

For M Surana & Company **Chartered Accountants** Firm Registration No. 015312C For M S K A & Associates **Chartered Accountants** Firm Registration No. 105047W

Manish Surana Partner

UDIN: 22077597ADHJCF5958

Place: Bikaner

Date: February 21, 2022

UDIN: 22116349ADHJQQ1853

Jiger Saiya

Partner

Place: Mumbai

Date: February 21, 2022

Enclosure: Annexure

Annexure:

Statement of possible special tax benefits available to Bikaji Foods International Limited ('the Company') and its Shareholders

This statement of possible special income-tax benefits is required as per Schedule VI (Part A)(9)(L) of the Securities and Exchange Board of India (Issue of Capital and Disclosure Requirements) Regulations, 2018 as amended ("SEBI ICDR Regulations").

1. Special Income tax benefits available to the Company in India under the Income tax Act, 1961 ('Act')

- Section 115BAA of the Act, as inserted vide The Taxation Laws (Amendment) Act, 2019, provides that domestic company can opt for a corporate tax rate of 22% (plus applicable surcharge and education cess) for the financial year 2019-20 onwards, provided the total income of the company is computed without claiming certain specified incentives/deductions or set-off of losses, depreciation etc. and claiming depreciation determined in the prescribed manner. In case a company opts for section 115BAA, provisions of Minimum Alternate Tax ('MAT') would not be applicable and unutilized MAT credit will not be available for set-off. The option needs to be exercised on or before the due date of filing the tax return. Option once exercised, cannot be subsequently withdrawn for the same or any other tax year. The Company may claim such beneficial tax rate in future years subject to giving away any other income-tax benefits under the Act (other than the deduction available under section 80JJAA and 80M of the Act) and fulfilling the then prevailing provisions under the Act.
- Subject to the fulfilment of prescribed conditions, for the Year, the Company is entitled to claim deduction under section 80JJAA of the Act with respect to an amount equal to 30% of additional employee cost (relating to specified category of employees) incurred in the course of business in the Year, for three assessment years including the assessment year relevant to the Year in which such employment is provided. Further, where the Company wishes to claim such possible tax benefit, it shall obtain necessary certification from Chartered Accountant on fulfilment of the conditions under the extant provisions of the Act.

2. Special Income tax benefits available to the Shareholders of Company under the Act

There are no special tax benefit available to the Shareholders of Company for investing in the shares of the Company. However, such shareholders shall be liable to concessional tax rates on certain incomes under the extant provisions of the Act.

- Section 112A of the Act provides for concessional rate of tax on long term capital gain arising on transfer of equity shares with effect from April 1, 2019 (i.e., Assessment Year 2019-20) subject to conditions. Any long term capital gain, exceeding INR 1,00,000 arising from the transfer of a long-term capital asset (i.e., capital asset held for the period of 12 months or more) being an Equity Share in a company wherein Securities Transaction Tax ('STT') is paid on both acquisition and transfer, income tax is charged at a rate of 10% without giving effect to indexation.
- Section 111A of the Act provides for concessional rate of tax @ 15% in respect of short-term capital gains (provided the short-term capital gains exceed the basic threshold limit of income exemption, where applicable) arising from the transfer of a short term capital asset (i.e., capital asset held for the period of less than 12 months) being an Equity Share in a company or wherein STT is paid on both acquisition and transfer.

In respect of non-residents, the tax rates and the consequent taxation shall be further subject to any benefits available under the applicable Double Taxation Avoidance Agreement, if any, between India and the country in which the non-resident shareholder has fiscal domicile.

3. Special Tax Benefits under the Central Goods and Services Tax Act, 2017 / the Integrated Goods and Services Tax Act, 2017 and applicable State Goods and Services Tax Act, 2017 ("GST Acts"), The Customs Act, 1962 ("Customs Act"), the Customs Tariff Act, 1975 ("Tariff Act"), as amended by the Finance Act 2021 including the relevant rules, notifications and circulars issued there under and Foreign Trade (Development Regulation) Act, 1992 ("FTDR Act"), applicable for the Financial Year 2021-22, presently in force in India.

The Company is primarily engaged in the business of manufacturing and sale of Bhujia, Papad, Sweets and Namkeens. There are no significant changes in which the entity operates or in competition. The FMCG sector is not seasonal, so the Company does not have any cyclical or seasonal activity. The final product is primarily sold to its Customers (Distributors). The Company is registered under GST in 10 States/UTs.

I. Special tax benefits available to the Company

- (i) The Company exports goods without payment of GST under a Letter of Undertaking and no Customs duty is applicable on such exports.
- (ii) The said goods are also supplied by the Company in domestic market which attract GST at the prescribed rates.
- (iii) Further, the Company supplies "Papad" having HSN Code 19059040 which is exempted under GST and accordingly reverses the proportionate input tax credit on account of exempt supplies.
- (iv) Given that the Company is engaged in exports of ready to eat food products such as Namkeen, Papad, Bhujia, Sweets etc, the Company will apply for benefit under the Remission of Duties and Taxes on Exported Products (RoDTEP) Scheme under Foreign Trade Policy.
- (v) The company also avails Duty drawback benefits on Export of ready to eat food products such as Namkeen, Papad, Bhujia, Sweets etc.
- (vi) The company also avails benefit under Duty Free Import Authorization Scheme under Foreign Trade Policy.
- (vii) The company has applied for Production Linked Incentive Scheme with the Ministry of Food Processing Industries on account of the following:
 - Sales Based Incentive + Incentive on Branding & Marketing abroad
 - Branding & Marketing
- (viii) Apart from the above, no other special Indirect tax benefits are available to the Company under the Indirect Tax Regulations in India.

II. Special Tax Benefits available to the Shareholders of the Company

No special tax benefit available to the Shareholders of Company. This Statement does not discuss any tax consequences in the country outside India of an investment in the shares. The Shareholders / investors in the country outside India are advised to consult their own professional advisors regarding possible Income tax consequences that apply to them. The benefits discussed above cover only possible special tax benefits available to the Company and the Shareholders and do not cover any general tax benefits. The above Statement sets out the provisions of law in a summary manner only and is not a complete analysis or listing of all potential tax consequences of the purchase, ownership and disposal of shares.

For Bikaji Foods International Limited

Deepak Agarwal Managing Director

Place: Bikaner

Date: February 21, 2022

SECTION V - ABOUT OUR COMPANY

INDUSTRY OVERVIEW

Unless otherwise indicated, the information in this section is obtained or extracted from "Industry Report On Savouries, Sweets And Papad In India" dated February 15, 2022 prepared and released by Frost & Sullivan (India) Private Limited (the "F&S Report") appointed by us on October 12, 2021 and exclusively commissioned by and paid for by us. A copy of the F&S Report is available on website of our Company at www.bikaji.com. The data included herein includes excerpts from the F&S Report and may have been re-classified by us for the purposes of presentation. There are no parts, data or information (which may be relevant for the proposed issue), that has been left out or changed in any manner. Industry sources and publications are also prepared based on information as of specific dates and may no longer be current or reflect current trends. Industry sources and publications may also base their information on estimates, projections, forecasts and assumptions that may prove to be incorrect. Accordingly, investors must rely on their independent examination of, and should not place undue reliance on, or base their investment decision solely on this information. Financial information used herein is based solely on the audited financials of the Company and other peers. The recipient should not construe any of the contents in this report as advice relating to business, financial, legal, taxation or investment matters and are advised to consult their own business, financial, legal, taxation, and other advisors concerning the transaction. See also, "Risk Factors - Industry information included in this Draft Red Herring Prospectus has been derived from an industry report prepared by Frost & Sullivan (India) Private Limited exclusively commissioned and paid for by us for such purpose." on page 59.

Definition And Scope of Deliverables

Geographic scope is India. The base year is considered as 2021. Forecast is until Calendar Year 2025. An overview of the snacks, sweets and papad market in India has been provided.

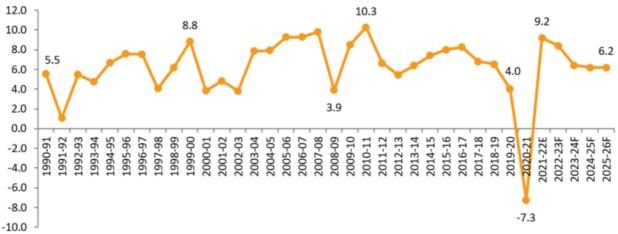
India Macroeconomic Trends And Outlook

GDP and GDP Growth

Real GDP Growth

The past two decades have been a high-growth period of the Indian economy, with India having achieved the status of the fastest growing major economy in the 2010's. In 2019-2020 however, gross domestic product ("GDP") growth had slowed down to 4.0% in 2019-2020, restrained by factors such as private demand weakness and a liquidity crunch. Similar to the global trend, India entered into a deep recession with the onset of the pandemic, with growth contracting by 7.3% in 2020-2021.

Real GDP Growth, India, 1990-1991 to 2025-2026 (%)



Note: Data stands updated as on October 26, 2021. Data is presented for Indian fiscal years. Data until 2010-2011 is based on 2004-2005 constant prices, with 2011-2012 constant prices thereafter. E indicates estimate and F indicates forecast.

Source: Ministry of Statistics and Programme Implementation; International Monetary Fund (IMF) World Economic Outlook Database ("WEO") October 2021; Frost & Sullivan Analysis

For 2021-2022, while India was initially expected to cross double-digit growth levels, the estimate has been pulled back to 9.2%, especially constrained by the second COVID-19 wave. Growth rates for both 2021-2022 and 2022-2023 are expected to be much higher than normal, partially reflective of growth rebound. GDP growth is expected to thereafter normalize to 6.2% by 2025-2026. Some medium-term growth drivers include India's increasing middle class, on-going and expected structural reforms, and an anticipated manufacturing sector boost.

Key macroeconomic trends impacting the Indian packaged food and savoury snack and sweets market

Growing, Young, Working-Age Population

India enjoys a favorable demographic profile, as evidenced by the increasing share of its overall working-age and young working-age population. According to the United Nations Population Prospect, the young working-age population (20-34 years) share in the country's total population has steadily risen from 24.2% in 1990 to 25.5% in 2020 and the share of the working-age population (15-64 years of age) is also on the rise, expecting to near 70.0% towards 2030.

Rising Middle-Class Population

According to Statista, World Resources Institute, India's middle class constitutes approximately 60.0% of total households. As of 2016, more than 12 crore Indian households belonged to the middle-income class (earning a gross annual income between 500,000 to 1 million rupees). The number of households in this bracket is expected to increase to ₹ 14 Million by 2025-2026. The growing presence of a large middle-class population will be pivotal in driving higher packaged foods, and savoury snacks and sweets expenditure.

Rising Disposable Income

According to the Ministry of Statistics and Programme Implementation's National Accounts Statistics 2021, net national disposable income, a key determinant of consumer demand, is expected to rise from ₹ 185.3 trillion in 2019-2020 to ₹ 319.2 trillion by 2025-2026. An increase in disposable income levels, indicative of a higher standard of living, will help improve affordability and demand for packaged foods and savoury snacks and sweets.

Increasing Nuclearisation of Families

Over 60.0% of the households in India are said to be nuclear. (*The National Family Health Survey (NFHS), 2015-2016*) Official data suggests that, over the last decade, there has been a considerable rise in the number of one-member and two-member households in India. According to the International Monetary Fund, between 2001 and 2015, the share of persons living alone grew from 3.6% to 4.1% and the share of households with two members from 8.2% to 11.5% respectively. (*Census Data 2001; Statista; RBI Database; World Resources Institute*) These numbers are expected to rise during the forecast period as well. A pandemic-induced shift towards smaller, less-crowded living spaces will further support this trend. Intensifying nuclearisation will drive changes in lifestyle patterns, with an increased inclination towards more convenient consumption.

Increasing Female Participation in the Workforce

Growing trends of higher female educational qualification attainment and rising labour force participation, giving rise to two-income nuclear families, are a key factor driving convenience and packaged food demand in India. Noteworthy, between 2017-2018 and 2019-2020, the share of urban working females among graduates and post-graduates combined increased from 29.3% to 32.1%, according to the Press Information Bureau.

Growing E-commerce Sales

The growth of the online grocery segment, which was already on an upward pre-pandemic growth trajectory, received a huge boost from the pandemic and the resultant changes in lifestyle and demand preferences. Strong growth of the online grocery segment is expected to remain in place during the forecast period as well, driving ecommerce demand for packaged, ready-to-eat foods.

Consumer Preference for Packaged Food

The pandemic caused changes in buying patterns of customer. Packaged food segments such as spices, salty snacks, noodles saw rise in sale post pandemic. Many of these segments had gradual or stagnant penetration

growth rate pre-COVID, which was reversed as sudden demand for the products such as hygiene and packaged food took precedence during lockdown.

Top 5 India Macroeconomic Takeaways

From -7.3% Growth in 2020-2021 to 6.2% Growth by 2025-2026

India's real GDP growth had contracted by over 7% in 2020-2021. This is to be followed by 9.2% growth rebound in 2021-2022. Following rebound-driven growth extending into 2021-2022 as well, growth is expected to thereafter normalize. Medium-term growth drivers include India's growing middle class and an expected boost in infrastructure investments.

Manufacturing Sector Growth Supported by Supply-Chain Shifts and Government Policies

Acceleration of manufacturing growth is vital to put India on an accelerated growth trajectory. Recent China +1 production diversification strategies bode well for India's manufacturing sector, especially supported by the government's recently launched production-linked incentive ("PLI") scheme. Government efforts to enhance infrastructure development and slash logistics costs will also help boost India's manufacturing competitiveness.

Strong Post-Pandemic Private Consumption Expenditure Revival

Overall private final consumption expenditure ("PFCE") and PFCE per capita took a major hit following the onset of the pandemic. Strong revival is expected over the forecast period, supported by drivers such as post-pandemic consumption rebound, a growing middle-class, and higher spending in Tier-2 and Tier-3 cities. PFCE per capita will touch ₹ 148,281 by 2025-2026.

Combined Advantage of Younger Median Age and Growing Working Age Population

The median age of the Indian population in 2030 will be 31.7 years, compared to 42.6 years for China, 52.1 years for Japan, 37.6 years for Brazil, and 39.9 years for the US. India can also reap the benefits of a growing working age population (15-64 years) size and proportion, compared to a decline in China.

Packaged Foods and Savoury and Sweets Market to Benefit from Economic and Demographic Advantages and Consumer Preference Shifts

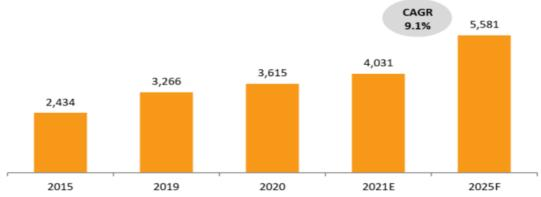
Rising disposable income levels and a growing middle-class will enhance consumer demand potential for these products. Social trends such as the growing nuclearisation of Indian families as well as increasing female workforce participation will drive lifestyle pattern changes and lead to demand for more convenient consumption. The food segment also stands to receive a boost from growing e-commerce sales and increased consciousness of nutritious eating.

Overview of the Packaged Food in India

Packaged Food

India's packaged food business is currently valued at ₹ 3,615 billion. It has grown significantly in last five years on account of changing lifestyles, rising incomes and urbanization. In Fiscal 2015, the packaged food retail revenue was worth ₹ 2,434 billion and has registered a CAGR of approximately 8.2% from Fiscal 2015 to Fiscal 2020. It is estimated to grow at CAGR of 9.1% in next five years to reach at ₹ 5,581 billion.

Packaged food market, India, ₹ Billion, 2015-2025



Source: Retailers association, Frost & Sullivan Analysis

Category-wise Packaged Food Market

In 2020, the packaged food industry was valued at approximately ₹ 3.61 trillion. Dairy products contribute to 38% i.e., ₹ 1.38 trillion followed by snacks and sweets and biscuits segments at 33.2% and 14.5% respectively.

Category wise packaged food retail market, India, 2020: ₹ 3.6 Trillion

1.0%

7.8%

Dairy

Snacks & Sweets

Biscuit & Snack bar

Baked Products

Ready to eat meals

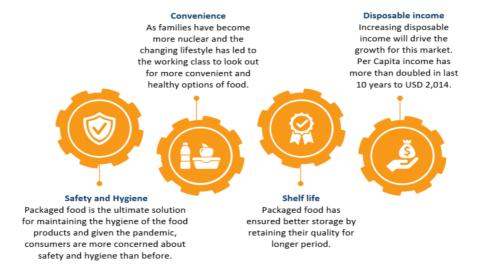
Others

Source: Statista, Frost & Sullivan Analysis

Increasing product and packaging innovation, emphasis on healthy foods and increasing demand for convenience foods will continue to drive the demand for packaged foods at over 31% over the next few years, as well.

Key Drivers of Packaged Food Industry:

Some of the key drivers for the Indian packaged food industry include:

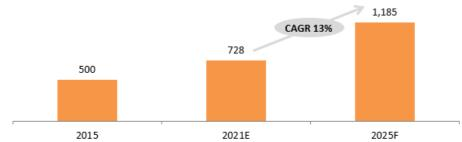


Overview of Indian Savoury Snacks and Sweets Market

Savoury Snacks and Sweets Market in India

Indian Savoury Snacks market is valued at ₹ 728 billion in 2021 and is expected to reach ₹ 1,186 billion by 2025 at CAGR 13%. Indian savoury snacks market can be broadly segmented into western snacks and traditional snacks. Traditional snacks market which is valued at ₹ 348 billion, contributes around 48% to the total savoury snacks market. Traditional snacks market comprises of namkeens, bhujia and ethnic snacks such as dry samosa, kachori, chakli, etc. Western snacks market is valued at ₹ 380 billion in 2021 and consists of chips, extruders and a new variety of snacks called as "bridges" which has local taste but western look.

Indian Savoury Snacks Market in India, ₹ Billion



Source: Frost & Sullivan Analysis

Snacking in between the meals has always been traditional in Indian culture. Further the COVID-19 forced lockdown has increased this habit of snacking multi-fold and is the driving the growth of this industry. This trend seems to continue in Indian market. The Indian savoury snacks market is estimated to reach ₹ 1,185 billion (as per above) by 2025 with the organized players capturing major market share due to increased concerns of hygiene and safety.

Packaged Savoury Snacks Market in India

India Overall Snacks Market – Market Share by Type, 2021

Organised

INR 728 Billion

56.6%

Unorganised

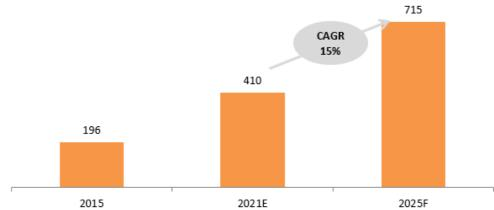
Source: Frost & Sullivan Analysis, Industry experts

The ₹ 728 billion Indian savoury and snacks market is characterized by a large number of unorganized players across the product segments. Traditionally each type of snack is very specific to each region; hence, many small companies cater to this market. These players have a slim portfolio of products, usually of a single category and in many cases only provide traditional snacks items. They also operate in a small geographic range confined to a single state or city and primarily ride on the lower price and the traditional taste.

However, with time, large fast-moving consumer goods ("FMCG") companies understood the potential of the snacks market and entered it in a big way, using their existing supply chain to their advantage. These companies are typically characterized by a large product portfolio across multiple product categories, aggressive advertisements and promotions, active research and development, etc. Due to demonetization, goods and services ("GST") rules and the COVID-19 pandemic many small and regional unorganized players were forced to shut down business which has resulted in providing impetus to organized players.

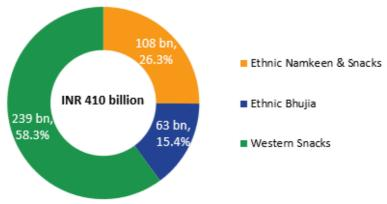
Despite 43.4% of packaged savoury snacks market being unorganized, organized players such as Haldiram, Pepsico-Lays, Balaji, Bikaji have strong foothold across the country and major market share in regional pockets.

Growth trajectory of Organized Indian Savoury Snacks market, ₹ Billion



The organized segment has been strengthening its position in the market over the last few years, with new product launches and product innovations that have been largely targeted at the urban as well as rural consumer. The organized savoury snacks market was valued at ₹ 196 billion in 2015 and is estimated at ₹ 410 billion in 2021. It is further expected to grow at CAGR 15% till 2025. The role of advertisement and promotions cannot be overlooked when we talk about the growth of organized sector. With deep pockets, the organized segment can afford celebrity endorsements and engagements with mega events in India. This has also been instrumental to success of the organized sector.

Organized Indian Savoury Snacks market- Market size by Type, 2021



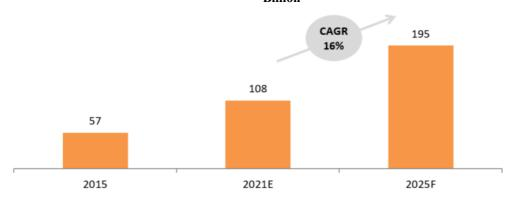
Source: Frost & Sullivan Analysis

Western snacks still dominate the organized market with 58.3% of market share in the Indian savoury snacks segment. Ethnic namkeen and snacks contribute to 26.3% of the organized savoury market followed by ethnic bhujia which is at 15.4% in overall savoury snacks market in 2021.

Ethnic namkeen and snack items typically include namkeen, chaklis, a variety of masala or fried nuts, etc. and they are very region-specific even within India. But now, with urbanization and working population migration to different regions the demand for regional snacks is increasing in pan-India. This has led to domestic expansion of many regional players like Bikaji, Chitale, etc.

Another trend in the foods market is the packaging and sales of products that were previously not sold as packaged item. Typical examples are Bhakarwadi, samosas, Bhel Puri by Haldiram's Aam Panna by Paperboat, packaged coconut water, etc. This trend is expected to continue as companies discover processes to increase the shelf life while retaining the authentic taste of traditional foods. Haldiram's, Bikaji, Balaji Wafers Private Limited, and Bikanerwala are some of the biggest players in the traditional snacks space with larger presence, while other players have more regional coverage.

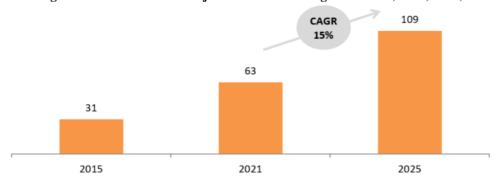
Organized Indian Ethnic Namkeen and Snacks market - Market growth-2015, 2021, 2025, ₹
Billion



Currently the ethnic namkeen and snacks market is valued at ₹ 108 billion. This segment has grown immensely since last few years and majorly since pandemic because of increase in number of consumers buying branded namkeen instead of loose products from local stores due to the hygiene issues. Alternatively, the boom in branded or organized namkeen is driven by consumers who are upgrading from unbranded segment rather than consumers of western snacks shifting to ethnic segment. Today, ethnic namkeen is the fastest gaining opportunity in Indian Savoury snacks market offering benefits of good margins, broad range of products. In response, many companies are adding more namkeen in their product portfolio.

While the overall snacks market is witnessing healthy growth, the ethnic namkeen and snacks market stands out. The growth in this segment is the highest across the segments, offering higher margins resulting in more competitors. As companies compete for share of market, new tastes, new products, and new variations of traditional products, attractive packaging and flexible price points are fuelling the high growth in the namkeen market. A high growth of nearly 16% over the next four to five years is forecast. The growth is also supported by the large presence of the unorganized segment, catering to unique taste-requirement in each region and ensuring reach to even the most rural markets. In the long run, consolidation of the unorganized sector is expected.

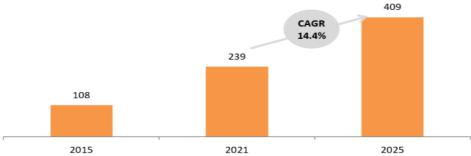
Organized Indian Ethnic Bhujia market - Market growth-2015, 2021, 2025, ₹ Billion



Source: Frost & Sullivan Analysis

Ethnic Bhujia is another specialty of traditional Indian savoury market. It is a crispy snack prepared with besan and moth dal (gram flour / dew beans) and variety of spices. Origin of Bhujia can be traced backed to Bikaner a city in northern part of Rajasthan, India. This delicious delicacy has not only reached various parts of India but is also popular internationally. Though today, numerous regions in India make Bikaneri bhujia, the one made in Bikaner will always remain distinct due to the geographical indication tag received by Bikaner in 2010. Apart from Bikaneri bhujia, one can find Aloo bhujia, Pudina bhujia, etc. Current organized market size of ethnic bhujia is ₹ 63 billion and it is growing at 15% CAGR.

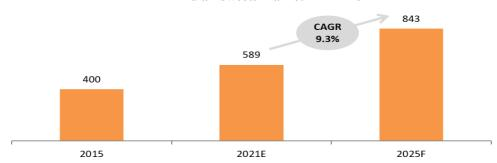
Organized Indian Western Snacks market - Market growth-2015, 2021, 2025, ₹ billion



Organized western snacks with ₹ 239 billion market value, is expected to grow at 14.4% CAGR till 2025. Within western snacks we have chips, extruders and bridges-others which contribute to 52%, 34% and 14% respectively in 2021. Companies such as PepsiCo with Lay's chips and Kurkure, ITC with Bingo, Pratap snack's Yellow Diamond and DFM food's Crax are the major players in this segment with a variety of snacks offering, easy accessibility, and a variety of SKUs. There are multiple medium-sized companies, as well, such as Maiyas, Balaji Wafers, Laxmi snacks which are gaining popularity across India. A variety of branded and unbranded chips, extruders are also available in the market which are usually restricted to a city or even a locality within a city. Further, consumer preferences in India are shifting towards packed western snacks where Bikaji's current market share is low.

Sweets Market in India

Indian Sweets Market in ₹ Billion

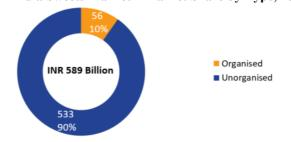


Source: Frost & Sullivan Analysis

Sweets have been very traditional and popular cultural aspect in Indian households. Not only traditional sweets is indispensable and staple part of religious and festive occasions and family functions within the country, but they also appeal Indians and NRIS on foreign shores which is sort of an emotional-cultural bonding with the motherland.

The Indian sweet market is valued at ₹ 589 Billion with major share coming from unorganized players. The market is predicted to reach ₹ 843 billion by 2025 owing to the sweet tooth Indians. Based on fruits, dairy, pulses and cereals or different combinations of different ingredients, the traditional Indian sweets, boast of a nearly inconceivable range. Adding to this diversity, majority of the sweets have been nurtured and relished for ages in different regions of the country signifying regional specialties and tastes.

India Sweets Market – Market Share by Type, 2021

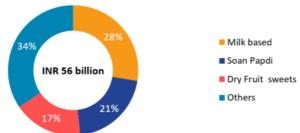


Source: Frost & Sullivan Analysis

Indian sweets market is largely unorganized with ₹ 533 Billion market value and share of almost 90%. Standalone mithai shops are spread across the geography in India which sale regional as well as traditional sweets such as Gulab Jamun, Rasgulla and plethora of Barfis. Organized players in sweet market have product offerings such as tinned Gulab Jamun, Rasgulla, Bengali mithai etc. Gradually there has been increase in demand of packed sweets owing to the pressed issues of hygiene and safety because of COVID-19 pandemic.

The popularity of traditional sweets coupled with increasing consumer awareness of cleanliness and hygiene has assured that the packaged sweets have acquired good amount of traction. Moreover the open sweets or unorganized market constantly faces the threat of rising prices of milk and other raw products leading the seller to resort to adulteration. Shelf life increasing is only possible with packaged sweets. Also, neat packaging with all the ingredients mentioned on label for packaged sweet has gained trust of consumers. Authorities such as Food Safety and Standards Authority of India ("FSSAI") are also tightening the norms related to food labelling and general safety.

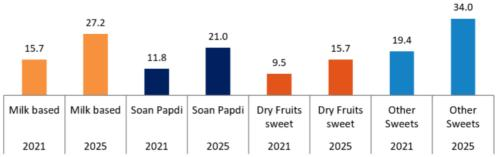
Organized Indian Sweet - Market size by Type, 2021



Source: Frost & Sullivan Analysis

The ₹ 56.4 billion organized sweet market is segmented into milk based sweets, Soan Papdi a, dry fruit sweets and other sweets such as ladoos, etc. Haldiram, Bikaji, Bikano are the major players in organized sweet industry which offer a wide range of packed sweets.

Organized Indian Sweet - Market Growth by Type, ₹ billion



Source: Frost & Sullivan Analysis

Milk based sweets is growing at CAGR of 14.7% and is expected to reach at ₹ 27.2 billion by 2025. Similarly Soan Papdi and Dry fruits sweet segments are growing at CAGR of 15.6% and 13.2% respectively.

Papad Market in India

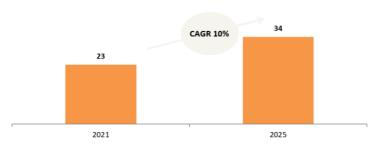
Papad is ready to cook product which is consumed as snacks or during the meals by frying in oil or roasting it. Papad is generally made from cereal flour, pulses flours, potato, sabudana, etc. and can be handmade or machine made. Generally, papad are round in shape, but triangle and square shaped papad are also available in market. Indian markets offer largest varieties of products in papad category which include, Surti papad, Chilli garlic papad, Bikaner papad, appalam papad, kali mirch papad etc.

Papad is very popular in Indian markets. It is available widely from mom and pop stores to e-commerce platforms. In some states of India, meal is incomplete without addition of papad to the serving. Papad are simple, cost-friendly and convenient which has led to growing demand in Indian as well as overseas market. The major traction for this industry is the increased demand from hotel/restaurants and institutional segment internationally as well as domestically. Also the variety, taste and quality are the factors determining the growth of papad segment.



Papad segment has majority of the unorganized players some of which are in form of women self-help groups which gives a means of earning to women across the geographies in India. There are some organized players such as Lijjat papad, Bikaji, Agarwal 420, Shree ram papad to name a few. Companies adapting to changing taste, technology and trends will grow in this segment. Bikaji continues to focus on handmade papad to retain the original authentic taste of the product along with automation to some extent. The overall market is expected to reach ₹ 99 billion by 2025 with a CAGR of 7.58%. The organized market in papad segment is valued at ₹ 23 billion and is growing at CAGR of 10%.

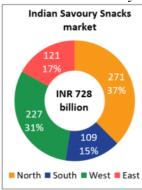
Organized Indian Papad market growth, ₹ billion

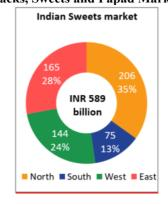


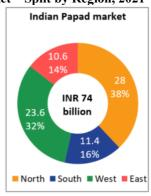
Source: Frost & Sullivan Analysis

Split of the industry by Region

1. India Savoury Snacks, Sweets and Papad Market – Split by Region, 2021







Source: Frost & Sullivan Analysis

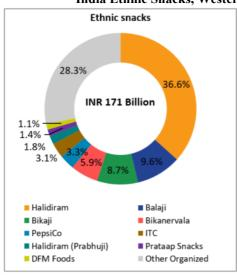
Demand for savoury snacks is high in North India followed by West India. These regions are the major consumers of namkeen, especially in Rajasthan and Gujarat where namkeen forms an integral part of food habits. Hence, majority of the namkeen varieties originate from these regions. Further, increasing popularity and availability of numerous options in ethnic namkeen and bhujia segments are the driving the growth across the regions for this segment. Consumption of savoury snacks is considerable in East India along with street food in between the meals, travels, etc. Trend shows that consumption of ethic savouries is about to increase gradually as companies such as Bikaji, Haldiram looking to penetrate the market with their wide product offerings.

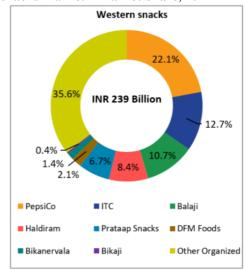
Sweets market is driven by North India with 35% share owing to Uttar Pradesh, Delhi NCR, Punjab and Haryana. It is followed by East India with Bengali mithais dominating the market. South India and West India contribute around 13% and 24% to sweets industry. Papad is eaten with every meal and as snacks in states like Rajasthan,

Gujarat and Madhya Pradesh. North contributes to around 38%, followed by West and South India at 32% and 16% (as per exhibit above) respectively.

Estimated Market share in Pan India

India Ethnic Snacks, Western snacks Market – Market Share, 2021





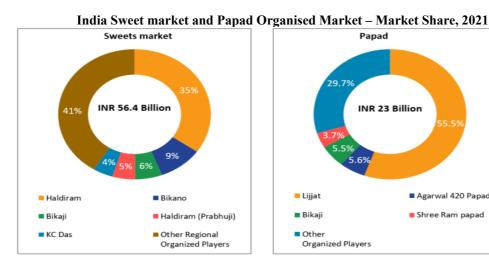
Source: Frost & Sullivan Analysis

Bikaji is among the top three Indian ethnic snack manufacturers in India. Haldiram is the market leader in Ethnic Namkeen and snacks market has always been associated with packaged traditional snacks and sweets in India and abroad. With a long heritage it is expected to dominate the market over the next 4-5 years. A large product portfolio, products to suit individual palettes, attractive price points, robust supply chain, and attractive margins are some of the key factors that attribute to this leading position. Bikaji and Bikanerwala Foods are other companies that have always been associated with the namkeen market. Bikaji foods have strong presence in North and Eastern Indian markets with a wide assortment of ethnic snacks and namkeens. Bikaji is the market leader in Bikaneri bhujia market. Balaji Wafers has also established itself in namkeen market and is competing for top position. Then there are other players such as Prataap snacks, DFM foods, Pepsi and ITC in who have forayed into ethnic namkeen and snacks market.

In western snacks category, PepsiCo, with its "Lay's" and "Kurkure" brand, is the market leader with more than 20% share. A large product portfolio, strong distribution, products of Indian and international flavours available at various price points, and aggressive promotion has enabled the company to remain the dominant player. ITC with its "Bingo" brand holds close second place in western snacks market with about 11% market share.

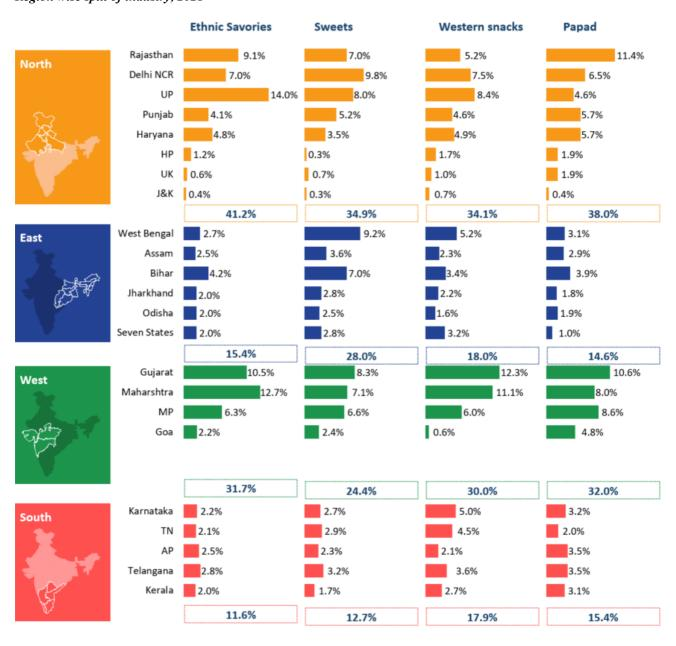
Market dominance of these top players has been eroded over the last few years with mid-sized companies such as Balaji Wafer and DFM chipping away the market share from PepsiCo. Aggressive pricing, more product for the same price, and increasing availability across various types of outlets have aided these companies challenge PepsiCo.

All the major food companies such as PepsiCo and ITC have pan-India presence in western snacks market. Their broader foods portfolio has ensured that their costs are optimized and, hence, they are capable of supplying pan India. They have presence in both rural as well as urban markets, stressing on the criticality of distribution to become a leading player in the market. The presence of multiple products in their portfolio having synergy with snacks further plays a role in distribution cost optimization. While DFM Foods also has presence across India, their market is mostly restricted to the urban regions with little penetration in the rural areas.





Region wise split of industry, 2021



Key growth drivers for the industry



Key restraints for Indian Savoury Snacks and sweets industry



Strategic Positioning for Bikaji Foods International Limited

The company is one of India's largest FMCG brands with an international footprint, selling Indian snacks and sweets, and are among the fastest growing companies in the Indian organised snacks market. Bikaji founder and promoter Mr. Shiv Ratan Agarwal is one of the pioneers in the Indian snack industry and has more than three decades of experience in this industry.

To ensure production of superior quality products in snacks and sweets segment, the company has given paramount importance by significantly investing in strengthening the brand recall and consumer goodwill over the years. The company is one of the pioneers in the Indian packaged snacks industry which has given a novel twist to classic Indian snacks with a contemporary taste along with maintaining the regional flavours to address the evolving consumer preferences in India and internationally.

Diversified product portfolio

The company has a growing domestic and global presence with a well-diversified product basket of more than 250 products that ranges from wholesome bites to indulgent treats, such as namkeen, sweets, papad, western snacks, chips and cookies. Namkeen is the highest selling category followed by Bhujia, Sweets, Papad and Others contributing to 37%, 36%, 12%, 7% and 8% of the total sales in Fiscal 2021. The diversified products basket comprises of the following:



Largest producer of Bikaneri bhujia

In Fiscal 2021, Bikaji was the largest manufacturer of Bikaneri bhujia with annual production of 26,690 tonnes. The facility of manufacturing Bikaneri bhujia is largely automated one ensuring the consistency in quality and taste. The Bikaneri bhujia was given the Geographical Identification ("GI") tag in 2010 since it is a popular cottage industry of Bikaner, providing employment to a large group of people in the region. None other than the registered users are allowed to use the name of "Bikaneri bhujia" as generic product.



The company is amongst the first to introduce convenient pouch packaging for Bhujia. The company was instrumental in transitioning and adapting to the packaging innovations by starting packaging Bikaneri bhujia in single-layered pouches and soon shifting to 4-layer coloured packaging to retain the freshness of the product, avoid contamination, increase its shelf life and appeal. User-friendly and attractive packaging has helped enhance the brand identity of Bikaji in the product segment.

One of the largest manufacturer of packaged sweets

Bikaji is one of the largest manufacturers of packaged rasgulla with the annual capacity of 24,000 tonnes and one of the largest manufacturers of Soan Papdi and Gulab Jamun with annual capacity of 23,040 tonnes and 12,000 tonnes respectively.



To leverage upon emerging innovations in sweets packaging, Bikaji introduced easy-open lid can for sweets, such as Rasgulla, Gulab Jamun and Rajbhog since the inception to ensure ease of opening and handling the packages.

The company is also proud to be the first in the industry to manufacture Rasgulla on a highly automated manufacturing line and best-in-class automated softwares. The advantages of using automated manufacturing line ensure uniform weight, shape, quality of Rasgulla balls, large scale production, and consistent quality of the finished product. Soan Papdi is available in five diverse variants under Sadabahar, Manbhavan, Cashewnut, Coconut and Orange flavors. Though the product is handmade in nature involving human intensive operations, high quality production is achieved due to automated backend nature of operations. These packaged sweets business witness significant spurt during the festive seasons with year round demand.

Second largest manufacturer of handmade papad

Majority of the papad produced by the company is handmade and is well-known as their specialty product with focus on unmatched taste. However, they also manufacture machine made Papads. The company is the second largest manufacturer of handmade papad with an annual production capacity of 9,000 tonnes in Fiscal 2021. The company produces diverse range of papads ranging in size from small disco papads of 1.5 inch to big 9-inch papads and popular variants such as Baat Cheet Papad, Aas Pass papad and Dil Khush Papad.



Strong presence in Family Pack segment sales

Amongst their competitors, the company is the market leader in family pack segment and recorded highest share of 63% amongst its other SKUs of ₹ 5 and ₹ 10 packs during Fiscal 2021. This reflects their brand resilience, driven by taste and the brand preference. The products in the family pack segment are considered as trustworthy with consumption at multiple occasions by families who believe in superior quality and consistency.



Bikaji has offered their products in pouches of various sizes – from a small pack of 14-18 grams to a family party pack of 1 kg to serve wide range of consumers across all SECs' in rural and urban markets. The snack products are available in different price points to cater to the entire spectrum of mass and niche markets. Similarly, for sweets the company offers various packaging

spectrum of mass and niche markets. Similarly, for sweets, the company offers various packaging for respective occasions in various sizes.

Family Pack segment dominates the SKU Wise Sales, 2021







Enhancing brand equity by roping celebrity as brand ambassador

To further enhance its brand equity, the company has chosen Amitabh Bachchan as its brand ambassador who is one of the most popular celebrities across all age, socio economic groups, gender, rural and urban regions with tag line "Amitji Loves Bikaji" since 2019. Bikaji is amongst one of the few Indian ethnic snacks company to have a celebrity brand ambassador of such stature. While conceptualizing the campaign the key objective was to further induct youth segment into re-subscribing to ethnic snacking and in the process make Bikaji the cool and family preferred ethnic snack brand. The aim is to widen Bikaji's appeal among millennial and customers who prefer modern snacks over ethnic ones. Bikaji is the only company to rope a celebrity as brand ambassador like him for endorsement of their sweets and papad products range. The "Amitji



Loves Bikaji" campaign helps the brand in creating awareness, expanding its distribution network, encouraging new channel partners and consumers to come on board and connect with the brand. Bikaji's advertisement expenses percentage to sales are the highest across the Indian traditional snacks product category. Bikaji reported approximately 2.34% of advertisement expenses in Fiscal 2021 which is by far the highest amongst its competitors in traditional snacks product category.

Strengthening presence in e-commerce, new generation and institutional channels

The importance of consuming packaged snacks and sweets with focus on quality and hygiene assumed paramount significance during COVID-19 pandemic. The pandemic had also encouraged the consumers to look for contactless ways to get their favourite packaged sweets and snacks for in home consumption. These change in consumption behaviours benefited Bikaji who undertook various initiatives in strengthening their presence across e-commerce, new generation and institutional channels by way of upgrading their already existing website to a one-of-a-kind online shopping portal - www.bikaji.com. The company also created their own shopping app that is available on both Android and iOS



platforms, collaborated with leading e-commerce giants such as Amazon, Grofers, Swiggy, Milkbasket, Big Basket etc to sell their products, and actively made sales across other e-commerce platforms such as Udaan, Shop Kirana, Store King, Deal Share etc which are primarily B2B platforms to help the company increase their reach and penetration deeper in the market. The growth strategy across the above accounts is as below:

Growth Strategy across E-comm and New Age Channels



EXPANSION

Geographical and account expansion

Strengthen of assortment expansion

PROGRAM ADOPTION

- Tools and processes interfere with their selling game
- Use Loyalty and CRM programs

SELLER ANALYTICS

- Seller's data engage to elevate sales and increase ticket value
- Strengthen Just-intime delivery of account

ADVERTISEMENT

- Increase frequency of advertisement on digital media
- Increase frequency of popups

Bikaji has a strong presence in Railway stations across India which gives immense visibility and major purchase space. The company is also under process of getting listed in Canteen Stores Department ("CSD"), having more than 30,000 stores.

From concentrated player to becoming pan India dominant player

The company's vision is to expand across geographies and emerge as a dominant panIndia player. Apart from its home turf of Rajasthan, the company has a very strong
presence in the states such as Bihar and Assam. The company has over the years
established market leadership in the ethnic snacks market in its core three states and have
gradually expanded their footprint across India, with operations across 22 states and 3
union territories serviced through 2,130 distributors. Their pan-India distribution network
and well established brand has enabled them to effectively and cost efficiently increase
market penetration and expand their footprint across India. In their core markets
Rajasthan, Assam and Bihar, the company has established deep penetration in Fiscal 2021
and enjoys approximately 44.5%, approximately 58.1% and approximately 29.2%
respectively, of the market share of total organized Indian ethnic snack category in such states.



The current annual production capacity for ethnic and western snacks, sweets and papad in Rajasthan is 2,150,000 tonnes and 12,000 tonnes for western snacks in Karnataka. A contract manufacturing unit has been set up in Kolkata for manufacturing chips, corn rings and fingers. New facilities are also being planned in the states including Bihar, Uttar Pradesh and Rajasthan.

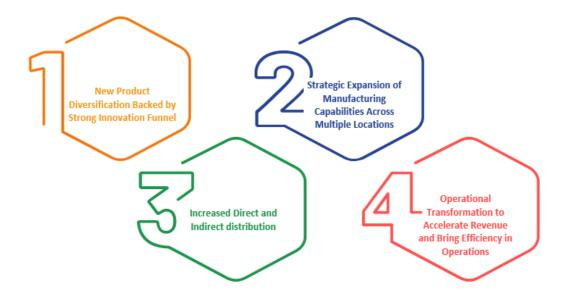
Apart from strong domestic presence, the company is a leading exporter of Indian ethnic snacks, sweets, frozen food besides savouries from India with exports in 35 countries of North America, Asia Pacific, Middle East, EU, Africa and UK regions. Exports contributed approximately 5.09% of the total sales predominantly in North America and Asia Pacific regions during Fiscal 2021.

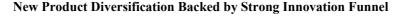
Strong financial metrics

The company has registered good revenue growth over the recent years (5-year CAGR of 18.97% over Fiscal 2016 – Fiscal 2021) and a growth of 18.42% in EBITDA over the same period, while maintaining healthy profitability. The company has been continuing to report healthy cash flow from operations, with strong liquidity and credit metrics supported by strengthening of their distribution network and launching new products.

Strategic initiatives to ensure company's future readiness

To ensure that the company stays more global, accessible and future-oriented brand in future, the company will be taking the following broader initiatives across the value chain:







The company has developed a strong product innovation pipeline with the aid of Innovation funnel to ensure new product development and launch. The company plans to introduce new products such as Roasted multigrain-mix, Jowar mix, Bajra Mix, Cheese Balls, Corn Puffs,

Soya katori, fingers, Pasta and Snacks, French Fries, Twisteez, Cones in bridge and extruded under brand name of Bikaji Funkeen. Multigrain chips, popcorn, nachos, fillows, under Brand name of Bikaji Café and few region specific namkeens as part of their product diversification initiatives.



Strategic Expansion of Manufacturing Capabilities Across Multiple Locations

The company aspires to set up state of the art product manufacturing facilities across various strategic locations in the country to ensure ease of product serviceability across different zones, retain freshness of the products achieved through reduction in lead times and efficiency of

operations. This would ensure the company to deepen their pan-India presence. The key initiatives planned in this direction include setting up state of the art manufacturing plants in the states of Assam, Bihar, Rajasthan, and Uttar Pradesh thereby establishing manufacturing presence across more locations in India, and penetrating into their stronger and focused markets through Contract Manufacturing Units ("CMU") to ensure wider presence, diversified product manufacturing, freshness and quality of the products and utilization of capital more efficiently for growth initiatives.

Increased direct and indirect distribution



As strategic intervention organization has planned to increase feet on the ground to further strengthen the sales force with the stated objective of adding more outlets in the direct coverage and leverage WS for indirect distribution. The task is to strengthen the distribution network

which would ensure better service and reach in the market place. Investment made behind the sales automation is to enable the sales team, both at back-end and front-end to drive efficiencies and effectiveness. In the newer geographies, efforts are to increase the company's foot prints which is the part of seeding operations initially and eventually build the market. The company plans to further leverage new age and e-commerce channels for deeper reach both to the consumer and the retailers; this is not only cost effective but efficient too.

Operational Transformation to Accelerate Revenue and Bring Efficiency in Operations



Bikaji is at the cusp of a significant value creation opportunity that may be meaningfully enhanced by a focused transformation program over the next few years. Bikaji wishes to conduct an operational transformation program which would include process transformation and

organization restructuring across production, finance, sales and marketing, supply chain and accounts, IT and HR functions to make the processes efficient, transparent and system oriented, induction of professional experts to further strengthen the management team, structured demand and supply planning process across organization, and as-is assessment of internal capabilities, sales strategy, operating model, external assessment of selected markets across ethnic and western snacks, competition landscape and identification of sales enhancement opportunities.

OUR BUSINESS

Some of the information in this section, including information with respect to our plans and strategies, contain forward-looking statements that involve risks and uncertainties. You should read "Forward-Looking Statements" on page 16 for a discussion of the risks and uncertainties related to those statements and also "Risk Factors", "Restated Financial Statements" and "Management's Discussion and Analysis of Financial Condition and Results of Operations" on pages 29, 204 and 271, respectively, for a discussion of certain factors that may affect our business, financial condition or results of operations. Our actual results may differ materially from those expressed in or implied by these forward-looking statements.

Unless otherwise indicated, the financial information included herein is based on our Restated Financial Statements included in this Draft Red Herring Prospectus, which includes (i) the restated standalone financial statements of the Company as at and for the year ended March 31, 2019; and (ii) the restated consolidated financial statements of the Company as at and for the years ended March 31, 2020 and 2021, respectively and as at and for the six months ended September 30, 2021. For further information, see "Financial Information" on page 204. Unless the context otherwise requires, in this section, references to "we", "us", or "our" refers to Bikaji Foods International Limited on a consolidated basis and references to "the Company" or "our Company" refers to Bikaji Foods International Limited on a standalone basis.

Unless otherwise indicated, industry and market data used in this section has been derived from industry publications, in particular, the report titled "Industry report on savouries, sweets and papad in India" dated February 15, 2022 (the "F&S Report") prepared and issued by Frost & Sullivan (India) Private Limited appointed on October 12, 2021, and exclusively commissioned and paid for by us to understand the industry in which we operate in connection with the Offer. The F&S Report is available on the website of the Company at www.bikaji.com. There are no parts, data or information (which may be relevant for the proposed issue), that has been left out or changed in any manner. Unless otherwise indicated, financial, operational, industry and other related information derived from the F&S Report and included herein with respect to any particular year refers to such information for the relevant calendar year. For more information, see "Risk Factors — Industry information included in this Draft Red Herring Prospectus has been derived from an industry report prepared by Frost & Sullivan (India) Private Limited exclusively commissioned and paid for by us for such purpose." on page 59.

Overview



We are one of India's largest fast-moving consumer goods ("FMCG") brands with an international footprint, selling Indian snacks and sweets, and are among the fastest growing companies in the Indian organised snacks market. (Source: F&S Report) In Fiscal 2021, we were largest manufacturer of Bikaneri bhujia with annual production of 26,690 tonnes, and we were the second largest manufacturer of handmade papad with an annual production capacity of 9,000 tonnes in Fiscal 2021. (Source: F&S Report) We are also one of the largest manufacturers of packaged rasgulla with the annual capacity of 24,000 tonnes and one of the largest manufacturers of soan papdi and gulab jamun with annual capacity of 23,040 tonnes and 12,000 tonnes respectively. (Source: F&S Report) We are one of the pioneers in the Indian packaged snacks industry which has given a novel twist to classic Indian snacks with a contemporary taste along with maintaining the regional flavours to address the evolving consumer preferences in India and internationally. (Source: F&S Report)

Our history and lineage traces back to Mr. Gangabishan Agarwal, founder of Haldiram brand. His grandson, Mr. Shiv Ratan Agarwal, our founder and one of our Promoters, continued his legacy and developed extensive experience in the Indian ethnic snacks industry. Mr. Shiv Ratan Agarwal launched the *Bikaji* brand in the year 1993 with an in-depth understanding of Indian tastes and preferences. We have over the years established market leadership in the ethnic snacks market in our core states of Rajasthan, Assam and Bihar with extensive reach, and have gradually expanded our footprint across India, with operations across 22 states and three union territories as of September 30, 2021. In the six months ended September 30, 2021, we have exported our products to 35 international countries, including countries in North America, Europe, Middle East, Africa, and Asia Pacific, representing 4.60% of our sales of food products in such period.

Our product range includes six principal categories: bhujia, namkeen, packaged sweets, papad, western snacks as well as other snacks which primarily includes gift packs (assortment), frozen food, mathri range and cookies. In the six months ended September 30, 2021, we sold more than 250 products under the Bikaji brand. The following table sets forth information on our product mix in the periods indicated:

	Fiscal							Six months ended	
	20	2019		20	20	21	September	CAGR	
Category	Amount (₹ million)	Percenta ge of Sale of Food Products (%)	Amount (₹ million)	Percenta ge of Sale of Food Products (%)	Amount (₹ million)	Percentag e of Sale of Food Products (%)	Amount (₹ million)	Percentag e of Sale of Food Products (%)	(Fiscal 2019 through Fiscal 2021) (%)
Bhujia	2,962.36	32.99%	3,479.96	32.46%	4,641.10	35.51%	2,794.23	36.43%	25.17%
Namkeen	3,337.10	37.16%	4,016.94	37.47%	4,805.66	36.77%	2,767.92	36.08%	20.00%
Packaged sweets	1,125.09	12.53%	1,297.84	12.10%	1,605.82	12.29%	1,028.14	13.40%	19.47%
Papad	698.82	7.78%	822.36	7.67%	914.12	6.99%	429.80	5.60%	14.37%
Western snacks ⁽¹⁾	402.88	4.49%	561.28	5.23%	657.69	5.03%	399.17	5.20%	27.77%
Other snacks ⁽²⁾	250.43	2.79%	330.63	3.08%	295.61	2.26%	154.64	2.02%	8.65%
Others ⁽³⁾	204.15	2.27%	212.80	1.98%	149.10	1.14%	96.71	1.26%	(14.54)%
Total	8,980.82	100.00%	10,721.80	100.00%	13,069.10	100.00%	7,670.61	100.00%	20.63%

- (1) Western snacks include extruded products, pellets and chips.
- (2) Other snacks include gift packs (assortment), frozen food, mathri range and cookies.
- (3) Others include primarily sales at our Mumbai restaurant.

We believe that we have established our brand as the preferred home consumption snacking brand for families. In Fiscal 2019, 2020, 2021 and in the six months ended September 30, 2021, sales of our family pack products (i.e. packs priced at more than ₹ 10) was ₹ 5,430.74 million, ₹ 6,407.36 million, ₹ 8,185.86 million and ₹ 4,646.32 million, respectively, and represented 60.47%, 59.76%, 62.64% and 60.57% of our sale of food products, respectively, in such periods. Amongst our competitors, we are the market leaders in the family pack segment with 63% share of business coming from SKUs other than ₹ 5 and ₹ 10 packs during Fiscal 2021. (Source: F&S Report) We believe this reflects the strength of our brand as a planned purchase product while most of our competition in the packaged snacks industry in India has significantly higher contribution from small packs that primarily cater to the impulse purchase market. We also cater to the on-the-go (impulse) consumption market through our product packs available at established price points of ₹ 5 and ₹ 10.

The table below sets forth certain information relating to contribution from our impulse purchase packs and family packs (ie. SKUs priced above ₹ 10) in the periods indicated:

			Fis	Six months ended						
	2019		202	20	20	21	Septembe	r 30, 2021		
Price range	Amount (₹ million)	Percent age of Sale of Food Produc ts (%)	Amount (₹ million)	Percent age of Sale of Food Product s (%)	Amount (₹ million)	Percenta ge of Sale of Food Product s (%)	Amount (₹ million)	Percenta ge of Sale of Food Product s(%)	(Fiscal 2019 through Fiscal 2021) (%)	
Impulse purchase packs ⁽¹⁾	3,345.92	37.26%	4,101.64	38.26%	4,734.13	36.22%	2,927.58	38.17%	18.95%	
Family packs ⁽²⁾	5,430.74	60.47%	6,407.36	59.76%	8,185.86	62.64%	4,646.32	60.57%	22.77%	
Others ⁽³⁾	204.15	2.27%	212.80	1.98%	149.10	1.14%	96.71	1.26%	(14.54%)	

- (1) Impulse purchase packs means product packs available at established price points of \mathfrak{F} 5 and \mathfrak{F} 10.
- (2) We categorize all SKUs priced above ₹ 10 as family packs.
- (3) Others include primarily sales at our Mumbai restaurant.

Over the years, we have developed a large pan-India distribution network. As of September 30, 2021, we had five depots, 43 superstockists, 438 direct and 1,644 indirect distributors that work with our superstockists, located across 22 states and three union territories in India. In our core markets of Rajasthan, Assam and Bihar, we have established deep penetration in Fiscal 2021 and enjoys approximately 44.5%, approximately 58.1% and approximately 29.2% respectively, of the market share of total organized Indian ethnic snack category in such states. (Source: F&S Report) Our pan-India distribution network and well-established brand has enabled us to

effectively and cost efficiently increase market penetration and expand our footprint across India. (Source: F&S Report) We believe that our industry leading position, strength of the Bikaji brand, our pan-India distribution network and logistics arrangements have further consolidated our position leading to significant business growth and consistent financial performance.

We have six operational manufacturing facilities that are operated by us, with four facilities located in Bikaner (Rajasthan), one in Guwahati (Assam), one facility in Tumakuru (Tumkur) (Karnataka) held through our subsidiary Petunt Food Processors Private Limited to cater to the southern markets in India. In addition, we have entered into a contract manufacturing agreement on a non-exclusive basis with a contract manufacturing unit in Kolkata (West Bengal), that helps us primarily cater to certain parts of eastern India. In addition, we have a small facility in Mumbai to manage our Mumbai restaurant sales. We intend to operationalise five additional manufacturing facilities, of which one facility in Rajasthan will be owned and operated by us and will manufacture our frozen snacks and sweets products, and we have entered into contract manufacturing agreements with four manufacturing facilities in Rajasthan, Bihar and Uttar Pradesh for the manufacture of namkeen and western snacks.

Our manufacturing facilities are generally equipped with modern and automated production processes, with specialized custom-made manufacturing equipment obtained from national and international suppliers. In particular, the production process for bhujia, namkeen snacks and packaged tin-based sweets are almost fully automated. We have also started manufacturing of papad through automation. However, most of our papad products are handmade, and we indirectly work with a large number of rural women through independent contractors for the production of papad. Our erstwhile Director, Mrs. Sushila Devi Agarwal, has been awarded the President's Award for women empowerment.

Over the years, we have invested heavily in strengthening the brand recall and consumer goodwill of our brand *Bikaji*. We have engaged Mr. Amitabh Bachchan, a well-known celebrity in India, as our brand ambassador. Mr. Amitabh Bachchan is popular across all socio-economic demographics in India and abroad and appeals to our wide consumer base. We have recently launched *Bikaji Café* and *Bikaji Funkeen* brands to promote our western snack segment. We also launched our online retail platform www.bikaji.com in February 2020, and introduced a mobile application in June 2020 which allow consumers to browse our selection of products. Our pan India marketing initiatives include advertisements in television, radio, print, social media, digital and outdoor promotional campaigns, and sponsorship of sports and cultural events in India. In 2008, we also set up a restaurant-cum-retail store *Bikaji Food Junxon* in Mumbai.

Mr. Deepak Agarwal, our Managing Director and Promoter, has been instrumental in managing our rapidly expanding operations, implementing strategic marketing and business initiatives, and focusing on financial performance. Our Board of Directors also includes individuals who carry wide industry experience across sectors with significant business expertise in consumer, legal, sales and marketing and finance matters. We have a well-qualified senior management team with extensive experience in the consumer goods and food and beverages industry, which we believe enable us to capitalize on future growth opportunities. We are also supported by several marquee private equity funds and investors, including Avendus Future Leaders Fund I ("Avendus"), Axis Asset Management Company Limited ("Axis Asset Management"), Lighthouse Funds ("Lighthouse Funds"), IIFL Asset Management Limited ("IIFL Asset Management") and Intensive Softshare Private Limited ("Intensive Softshare").

We have a successful track record of over three decades in the Indian snacks industry which has enabled us to develop an effective business model with stringent control over processes, including raw ingredient procurement, manufacturing operations, inventory management across our large range of products and SKUs, management of distribution logistics across India, as well as managing export sales. We also have an information technology system that enables us to coordinate our operations from automated manufacturing to logistics and transport, inventory management, invoicing, customer relationship management, distributor management, cost management which help in making effective and meaningful decisions. We adhere to stringent product quality standards and closely track consumer preferences across segments from cross-section of markets in India and abroad.

We have established a track of consistent revenue growth and profitability, even during periods impacted by the COVID-19 pandemic. We recorded an increase in sales of food products at a CAGR of 20.63% between Fiscal 2019 and Fiscal 2021, and our EBITDA and profit after tax increased at a CAGR of 24.58% and 33.18%, respectively, in such period. The following table sets forth certain key performance indicators for the periods indicated:

	As of	for the years ended	d March 31,	As of / for	CAGR					
Particulars	2019	2020	2021	the six months ended September 30, 2021	(Fiscal 2019 to Fiscal 2021)					
Total Volume Sold (tonnes)										
Bhujia	22,392.51	23,793.22	29,694.41	16,096.54	15.16%					
Namkeen	25,166.25	27,480.96	30,551.48	16,252. 23	10.18%					
Packaged sweets	10,225.29	11,164.30	13,193.00	8,000.23	13.59%					
Papad	4,681.92	4,931.54	5,148.73	2,295.34	4.87%					
Western snacks ⁽¹⁾	2,643.91	3,619.79	4,218.31	2,233 .34	26.31%					
Other snacks ⁽²⁾	1,454.87	1,944.74	1,551.35	701.27	3.26%					
Key Perform	nance Indicators									
		(₹ million, e	xcept percentages)							
Revenue from Operations	9,013.62	10,745.51	13,107.49	7,717.32	20.59%					
Gross Profit ⁽³⁾	2,570.28	3,296.35	3,738.54	2,073.11	20.60%					
Gross Margin ⁽⁴⁾	28.52%	30.68%	28.52%	26.86%	NA					
EBITDA ⁽⁵⁾	932.71	946.00	1,447.65	716.72	24.58%					
EBITDA Margin ⁽⁶⁾	10.35%	8.80%	11.04%	9.29%	NA					
Profit After Tax for the Year / Period	509.29	563.71	903.36	409.30	33.18 %					
PAT Margin ⁽⁷⁾	5.65%	5.25%	6.89%	5.30%	NA					
ROE ⁽⁸⁾	10.84%	10.65%	14.89%	5.26%	NA					
ROCE ⁽⁹⁾	16.55%	12.79%	20.88%	7.98%	NA					
Debt / Equity ⁽¹⁰⁾	0.15	0.10	0.14	0.13	NA					

Notes:

- (1) Western snacks include extruded products, pellets and chips.
- (2) Other snacks include gift packs (assortment), frozen food, mathri range and cookies.
- (3) Gross Profit is calculated as revenues from operations less cost of goods sold.
- (4) Gross margin is calculated as revenue from operation less cost of goods sold divided by revenues from operations.
- (5) EBITDA means Earnings before interest, taxes, depreciation and amortisation expense, which has been arrived at by obtaining the profit before tax/ (loss) for the year / period and adding back finance costs, total tax expense, depreciation, and amortisation and impairment expense and reducing other income.
- (6) EBITDA Margin is calculated as EBITDA as a percentage of revenue from operations.
- (7) PAT Margin is calculated as restated profit after tax for the year / period as a percentage of revenue from operations.
- (8) ROE is calculated as Net profit after tax, as restated, attributable to the owners of the Company for the year/period divided by total equity (total equity excludes non-controlling interest). The ROE is not annualised for the six months ended September 30, 2021.
- (9) ROCE is calculated as EBIT divided by capital employed (capital employed calculated as total assets minus current liabilities, cash and cash equivalents, bank balances other than cash and cash equivalents, and bank deposits). The ROCE is not annualised for six months ended September 30, 2021.
- (10) Debt consist of total borrowings including short term and long term borrowings and equity excludes non-controlling interest.

Our Strengths

Well-established brand with pan-India recognition

We sell all of our products under our well-established *Bikaji* brand, focusing on a diverse range of quality products, authentic ethnic Indian taste, innovative packaging, and effective pricing strategies covering all key price points. We believe that these qualities have enabled us to develop strong brand recognition and consumer loyalty in our key markets in India and abroad. According to the F&S Report, we are among the top three Indian ethnic snack manufacturers in India.

A significant part of our sale of food products is derived from sales of family packs (i.e., SKUs priced above \ge 10), which accounted for 60.47%, 59.76%, 62.64% and 60.57% of our sale of food products in Fiscal 2019, 2020 and 2021, and in the six months ended September 30, 2021, respectively. We believe this reflects the strength of our brand as a home consumption and planned purchase product. Amongst our competitors, we are the market leader in family pack segment, with family pack segment constituting 63% of our sale of food products in Fiscal 2021, as compared to our other SKUs of \ge 5 and \ge 10 packs. (Source: F&S Report)

We have strategically undertaken brand-building initiatives to increase brand recall through prudent use of resources and increasing branding and marketing expenses as we grow our business. Our advertisement expenses represented 1.62%, 3.43%, 2.34% and 1.06% of our sales of food products in Fiscal 2019, 2020 and 2021 and in the six months ended September 30, 2021, respectively. We have over the years consistently invested in developing strong brand recall and consumer preference. We have engaged Mr. Amitabh Bachchan, a well-known celebrity in India, as our brand ambassador. Mr. Amitabh Bachchan enjoys strong brand equity amongst all socioeconomic classes across India and abroad. We are amongst one of the few Indian ethnic snacks company to have a celebrity brand ambassador of such stature. (Source: F&S Report) We believe our Bikaji brand has, and continues to, benefit significantly from the goodwill of our brand ambassador, which will enable us to further penetrate markets where we are relatively new entrants. In addition to working closely with our brand ambassador, we also promote our brand through in-film integration, co-branded advertisements, social media campaigns and on-product pack promotions. We have also launched our online platform, www.bikaji.com to access a wider and more direct consumer base and have also introduced mobile apps. Our brand-building initiatives spike during the festive seasons which helps us to get more customer engagements.

Diversified product portfolio focused on various consumer segments and markets

We believe that our understanding of the Indian taste palate complements our product development capabilities, which has allowed us to develop a comprehensive portfolio of a variety of Indian snack foods and sweets. As of September 30, 2021, our diversified product portfolio included more than 250 products across all our product segments. We have launched packages of various sizes for our products. For example, our namkeen products are available in packages as small as a pouch that is 14-25 grams for ₹ 5 to a one (1) kilogram pouch for ₹ 300.

We generally maintain a consistent product pipeline at our manufacturing facilities and our relationship with our raw ingredient suppliers enable us to ensure that our manufacturing facilities operate efficiently. We believe that our focus on developing quality and diversified Indian snacks allows us to differentiate our offering from our competitors, as well as offering market and consumer-relevant products. For example, we have entered into the frozen foods segment particularly frozen sweets and snacks, which we believe are fast-growing segments in packaged foods. We are in the process of setting up a facility in Bikaner to manufacture frozen products. We use a range of raw ingredients for our wide portfolio of products thereby reducing our dependence on any particular raw ingredient, resulting in our results of operations being less susceptible to price fluctuations or disruptions on account of supply of a single raw ingredient.

The following infographic sets forth our principal product categories with respective sales contribution as at September 30, 2021:



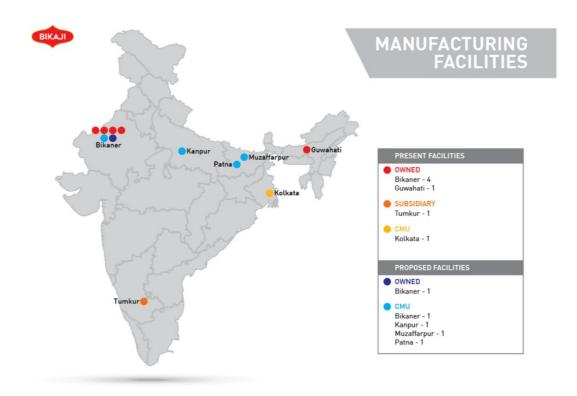




Strategically located, large scale sophisticated manufacturing facilities with stringent quality standards

Our existing manufacturing facilities are built for large scale operations and are strategically located in proximity to (i) our key raw ingredient supplies; and (ii) improve our distribution and supply of finished products, which results in reduced freight and logistics related time and cost. Our facilities in Bikaner are located with easy access to cow milk, dew bean (moth dal) and moong dal, which are primary ingredients for our bhujia, sweets and namkeen products. Our manufacturing facility in Guwahati (Assam) commissioned recently on January 14, 2022 with capacity to produce namkeen and western snacks is strategically located in our core market which will help us to reduce logistic costs and build sales in our western snacks category. We own one facility at Tumakuru (Tumkur) (Karnataka) held through our subsidiary Petunt Food Processors Private Limited to cater to the southern markets in India. We also have a contract manufacturing unit in Kolkata (West Bengal) for which we have entered into a contract manufacturing agreement on a non-exclusive basis that helps us primarily cater to certain parts of eastern India. In addition, we have one small facility in Mumbai to manage our Mumbai restaurant sales.

We also intend to establish additional manufacturing facilities to ensure optimization of our logistical costs. We intend to operationalise five additional manufacturing facilities, of which one in Rajasthan will be owned and operated by us and will manufacture our frozen snacks and sweets products, and for the remaining four manufacturing facilities in Rajasthan, Bihar and Uttar Pradesh, we have entered into contract manufacturing agreements for the manufacture of namkeen and western snacks. The map below sets forth the locations of our existing and proposed manufacturing facilities across India, including the proposed contract manufacturing facilities:



We maintain stringent quality control across the entire production chain, including sourcing, processing, manufacturing, packaging and distribution. The raw ingredients used in our products are of premium quality. We are focused on stringent quality standards throughout our manufacturing process in our own facilities as well as at our contract manufacturing facilities. Our Karni manufacturing facility and unit-I of our Bichhwal manufacturing facility located at F-196-199, F-178, Bichhwal Industrial Area, Bikaner 334 006 ("Unit-I Bichhwal") have obtained the ISO 9001:2015 and the ISO 22000:2018 certification, for quality management system and food safety management system respectively. Our manufacturing facility located at Karni, Bikaner has also received an "A" Grade by the BRC Global Standard for Food Safety Issue 8. Our products are Halal certified, EIC approved for milk-products processing, and APEDA approved for peanut-based products processing. We also ensure the consistency of the taste of our products by supplying requisite seasonings to our contract manufacturing facilities. Stringent quality control processes have been introduced, including for products that involve manual production, such as our handmade soan papdi and our papad products.



Extensive pan-India and global distribution network, arrangements with reputed retail chains and growing e-commerce and exports channel

We sell our products primarily through general trade, modern trade, and e-commerce platform, as well as exports. The table below provides a channel-wise breakdown of our sales of food products in Fiscal 2019, 2020 and 2021, and in the six months ended September 30, 2021:

	2	019		Fiscal 2020	20	021	Six mor Septemb	CAGR	
Channel	Amount (₹ million)	Percentage of Sale of Food Products (%)	Amount (₹ million)	Percentage of Sale of Food Products(%)	Amount (₹ million)	Percentage of Sale of Food Products (%)	Amount (₹ million)	Percentage of Sale of Food Products (%)	(Fiscal 2019 to Fiscal 2021)
General Trade ⁽¹⁾	7,770.38	86.52%	9,156.23	85.40%	11,288.00	86.37%	6,535.11	85.20%	20.53%
Modern Trade ⁽²⁾	513.59	5.72%	716.35	6.68%	776.38	5.94%	503.08	6.56%	22.95%
Exports	369.04	4.11%	460.23	4.29%	664.57	5.09%	353.17	4.60%	34.19%
E- commerce Platform ⁽³⁾	2.25	0.03%	29.81	0.28%	102.12	0.78%	114.56	1.49%	573.98%
Others ⁽⁴⁾	325.55	3.62%	359.18	3.35%	238.03	1.82%	164.69	2.15%	(14.49%)
Total	8,980.82	100.00%	10,721.80	100.00%	13,069.10	100.00%	7,670.61	100.00%	20.63%

- (1) Includes superstockists and distributors.
- (2) Includes large supermarkets, hypermarkets and retail chains.
- (3) Includes B2B and B2C distribution platforms and start-ups.
- (4) Includes other distribution and institutional channels such as the Indian railways, and also includes Mumbai restaurant sales.

• Extensive distribution network in India

Over the years, we have developed a large pan-India distribution network. As of September 30, 2021, we had five depots, 43 superstockists, 438 direct and 1,644 indirect distributors that work with our superstockists, located across 22 states and three union territories in India. We have developed longstanding relationships with most of our superstockists and direct distributors and they play a key role in ensuring that our products reach the end retailer in an efficient manner. We consistently engage with our superstockists and direct distributors as well as end retailers to collect product feedback and insights on market trends to drive our product development initiatives. We implement an integrated inventory and distribution management systems and sales force automation solutions to further improve the efficiency in our supply chain. We believe that the market knowledge, financial resources and time required to develop such a distribution network present significant entry barrier for competition. We have also focused on developing strategic distribution channels, such as sale of our products at railway stations across India. We have also applied for approval of our products for sale in Indian army canteens.

• Strategic arrangements with retail chains in India and international markets

We have entered into arrangements with various modern retail channels including supermarkets, hypermarkets and retail store chains either directly or through superstockists. Within India, we have entered into arrangements with multiple retail chains. Sales through these modern retail channels contributed 5.72%, 6.68%, 5.94% and 6.56% of our total sale of food products in Fiscal 2019, 2020 and 2021 and in the six months ended September 30, 2021, respectively. We have over the years developed robust export sales either through distributors or through direct arrangement with international retail chains; our products are available at various international retail chains. These arrangements with retail chains are critical to increase our footprint across India, further strengthening our brand and driving increased sales of our products.

• Growing e-commerce channel

E-commence platform channels include listing of our products on various large popular ecommerce platforms, distribution start-ups as well as our own ecommerce platform, www.bikaji.com. Sales through ecommerce channels contributed 0.03%, 0.28%, 0.78% and 1.49% of our total sales of food products in Fiscal 2019, 2020 and 2021 and in the six months ended September 30, 2021, respectively.

• Significant multi-product export sales

In Fiscal 2019, 2020 and 2021, and in the six months ended September 30, 2021, our export sales represented 4.11%, 4.29%, 5.09% and 4.60% of our sale of food products. In Fiscal 2019, 2020 and 2021, and in the six months ended September 30, 2021, our products were exported to 22, 29, 31 and 35 countries, respectively. Our revenues from exports also increased at a CAGR of 34.19% from ₹ 369.04 million in Fiscal 2019 to ₹ 664.57 million in Fiscal 2021 and was ₹ 353.17 million in the six months ended September 30, 2021. We have also entered into certain supply arrangements with certain international retail chains, primarily in the Middle East. Our export sales help to grow our geographical footprint and brand internationally.

Consistent financial performance

Our continued focus on efficiency, productivity and cost rationalization has enabled us to deliver consistent financial performance, despite the recent increase in the cost of certain of our raw ingredients, and packaging material. For example, despite the price of palm oil increasing significantly in Fiscal 2021 and in the six months ended September 30, 2021, we have managed to maintain consistent EBITDA margins by passing on the increase in raw ingredients cost to our consumers, which we believe reflects the strength of our brand. Our sales of food products has grown at a CAGR of 20.63% from ₹ 8,980.82 million in Fiscal 2019 to ₹ 13,069.10 million in Fiscal 2021 and was ₹ 7,670.61 million in the six months ended September 30, 2021 despite the impact of the COVID-19 pandemic since the beginning of Fiscal 2021. We believe that our strong operational and financial performance will allow us to capitalize on significant growth opportunities in the Indian snacks industry in India. The following charts set forth certain information relating to certain key financial performance metrics in the periods indicated:

Particulars	As of a	and for the year ended	As of and for the six months ended	
r ar ticular s	2019	2020	2021	September 30, 2021
		(₹ million,	except percentages)	
Revenue from Operations	9,013.62	10,745.51	13,107.49	7,717.32
Gross Margin ⁽¹⁾	28.52%	30.68%	28.52%	26.86%
EBITDA ⁽²⁾	932.71	946.00	1,447.65	716.72
EBITDA Margin ⁽³⁾	10.35%	8.80%	11.04%	9.29%
Profit After Tax for the Year / Period	509.29	563.71	903.36	409.30
PAT Margin ⁽⁴⁾	5.65%	5.25%	6.89%	5.30%
Current Assets Ratio ⁽⁵⁾	2.24	2.19	1.45	2.06
Inventory turnover ratio ⁽⁶⁾	16.38	19.76	16.02	6.76
Trade receivables turnover ratio ⁽⁷⁾	23.13	25.76	27.71	9.11
ROE ⁽⁸⁾	10.84%	10.65%	14.89%	5.26%
ROCE ⁽⁹⁾	16.55%	12.79%	20.88%	7.98%

- (1) Gross margin is calculated as revenue from operation less cost of goods sold divided by revenues from operations.
- (2) EBITDA means Earnings before interest, taxes, depreciation and amortisation expense, which has been arrived at by obtaining the profit before tax/ (loss) for the year / period and adding back finance costs, total tax expense, depreciation, and amortisation and impairment expense and reducing other income.
- (3) EBITDA Margin is calculated as EBITDA as a percentage of revenue from operations.
- (4) PAT Margin is calculated as restated profit after tax for the year as a percentage of revenue from operations.
- (5) Current assets ratio is calculated as current assets divided by current liability.
- (6) Inventory turnover ratio is calculated as cost of material consumed divided by inventory for respective period. Inventory turnover is not annualised for six month ended September 30, 2021.
- (7) Trade receivables turnover ratio is calculated as revenue from operations divided by trade receivable for respective period. Trade receivables turnover ratio is not annualised for six months ended September 30, 2021.
- (8) ROE is calculated as Net profit after tax, as restated, attributable to the owners of the Company for the year/period divided by total equity (total equity excludes non-controlling interest). The ROE is not annualised for the six months ended September 30, 2021.
- (9) ROCE is calculated as EBIT divided by capital employed (capital employed calculated as total assets minus current liabilities, cash and cash equivalents, bank balances other than cash and cash equivalents, and bank deposits). The ROCE is not annualised for six months ended September 30, 2021.

Experienced Promoters and management team

Our founder and Promoter, Shiv Ratan Agarwal has more than three decades of experience in this industry. Our Managing Director and Promoter, Deepak Agarwal, has been instrumental in managing our rapidly expanding operations, implementing strategic marketing and business initiatives, and focusing on financial performance.

We are also supported by several marquee investors including Avendus, Axis Asset Management, Lighthouse Funds, IIFL Asset Management and Intensive Softshare. Our Board of Directors also includes individuals who carry wide industry experience across sectors with significant business expertise in consumer, legal, sales and marketing and finance matters. For further information, see "Our Management" on page 175. We have a well-qualified senior management team with extensive experience in the consumer goods and food and beverages industry, which positions us well to capitalize on future growth opportunities. The heads of functional groups enhance the quality of our management with their specific and extensive industry experience.

As of September 30, 2021, we are supported by 3,203 committed staff base on our payroll out of which 442 are employees (excluding skilled and unskilled labours) and 2,761 are skilled and unskilled labours. In Fiscal 2019, 2020 and 2021 and in the six months ended September 30, 2021, the attrition rate of our employees (excluding skilled and unskilled labours) was at 35.76%, 18.23%, 17.42 % and 11.12 %, respectively.

Business Strategies

Implement distinctive growth strategies for our core markets, focus markets and other markets

Our strengths and presence in various markets are distinct from one another, and are correspondingly split into core markets, focus markets and other markets. Each market requires different inputs and support and as such we intend to implement differentiated strategic priorities for the respective geographies:

• Core market strategic intervention

Our core markets are Rajasthan, Assam and Bihar, where we continue to gain market share and strengthen our leadership position. In Fiscal 2021, we enjoyed a market share of approximately 44.5%, approximately 58.1% and approximately 29.2% respectively, of the market share of total organized Indian ethnic snack category in Rajasthan, Assam and Bihar respectively. (*Source: F&S Report*) We will continue to invest into these markets to further consolidate our leading position in these states. Sales of food products in our core markets represented 74.91%, 72.57%, 71.43% and 71.87% in Fiscal 2019, 2020 and 2021, and in the six months ended September 30, 2021. We delivered a CAGR of 17.81% in sales of food products in our core markets between Fiscal 2019 and Fiscal 2021.

In these core markets, we intend leverage growth from the stores where we are already present by enhancing our sales efficiency and productivity enabled by automation tools. The key task would be to drive premiumization and up-trading which would help gaining weighted distribution and share amongst handlers, driving deeper penetration and complete sales automation which would help us to maintain and further gain market shares in these geographies. Given our extensive distribution network in these markets, including our direct distributor arrangements in Rajasthan, we continue to focus on driving category share in stores in these markets by leveraging the strength of our diversified product portfolio and on the ground, best-in-class execution. We will leverage our sales automation tool to drive effective coverage and efficiency and increase through-put per store by tracking and driving lines per call as key operational and business metrics, to increase direct reach. Specific shopper marketing program (below-the-line activations) with focus on "point of buying" solutions for "category top end stores" will be implemented, which would help us grow our weighted distribution and range availability on shelves. We would continue to leverage wholesale distributors and hawkers' channel, which are two critical and important business channels in these core markets. We are in the process of digitalizing our superstockist and distributor network by providing them with comprehensive distribution management systems and sales force automation solutions so that we are able to seamlessly coordinate with them and implement effective centralised control over our distribution network through our Enterprise Resource Planning ("ERP") operational framework. These measures will also help us to better implement future focused investment plans in these markets. In these markets, we have also identified other growth drivers, including up-sizing and premiumisation by focusing on existing products with new categories and western snacks. Our new manufacturing facilities will give immense opportunity to play aggressively in western categories, better turnaround timelines, and ensure logistic efficiency to help further funding growth.

Drive growth in focus markets leveraging existing and proposed facilities

The focus markets are states identified basis the proximity of markets and opportunity to expand in the size of the products we offer. In these states there are immense growth opportunities and we have already made some inroads, started making our presence felt and started gaining market share. The strategic lever will be to strengthen our distribution network and increase direct and indirect reach in these states. Our focus markets include Uttar Pradesh, Punjab, Haryana and Delhi in north India and Karnataka and Telangana in south India. Our marketing investments and the national media has supported in enhancing brand awareness and helps in getting the acceptance amongst the trade and consumers. These focus markets are typically in proximity to our core markets where we have already established a strong brand equity and have accordingly committed investments. We are in the process of strengthening our distribution base in these markets by adding more superstockists and distributors in more cities and towns. We entered in this geography by initially focusing on our top selling products and now we are expanding our category, both western and ethnic which would further help in gaining presence and market share.

We have experienced significant growth in recent years in states such as Uttar Pradesh, Punjab, Haryana and Delhi in north India and Karnataka and Telangana in south India. Sales of food products from these markets increased at a CAGR of 33.93% between Fiscal 2019 and Fiscal 2021. We expect these focus markets to contribute disproportionate growth for the next several years and eventually move into the set of core states.

We intend to leverage certain of our products such as bhujia, namkeen and drive western snacks categories to develop products to cater to local tastes. For example, in the southern focus markets, we have introduced products with regional tastes such as the Mangalore mix and Southern mix. In addition, we also intend to prioritize our focus on building our distribution network in the large metropolitan markets and cities with significant growth opportunities, before further expanding into smaller cities and rural areas in these states. We intend to leverage modern trade channels (such as e-commerce) in these markets to ensure consumer awareness and reach. We plan to increase our feet on the ground to strengthen our sales team in these regions which will drive and assist in managing our distribution network and increase reach.

• Expansion into other markets

In such other markets, as seeding operations, we intend to build the experienced superstockist distribution network with exposure of same categories to leverage their distribution strength in the respective markets. Continued ATL (above-the-line) spends for example on primetime shows, national news channels amongst others and advertisement is to create demand and strengthen the brand recall which is to complement the product acceptance resulting to enhanced trade and consumer traction. In these other markets, we intend to focus on large cities and driving our popular products. We will leverage e-commerce B2B platforms and national modern trade retail chains to increase our presence and brand in these markets. As we generate the threshold business volumes, we would invest behind the full-fledged infrastructure to expand into deeper markets and proliferation of categories and product SKUs.

Establish strategically located new manufacturing facilities to pursue growth in our focus and other markets

We have six operational manufacturing facilities, with four facilities located in Bikaner (Rajasthan), one in Guwahati (Assam), one facility in Tumakuru (Tumkur) (Karnataka) held through our subsidiary Petunt Food Processors Private Limited to cater to the southern markets in India that are operated by us. We also have a contract manufacturing unit in Kolkata (West Bengal) for which we have entered into a contract manufacturing agreement on a non-exclusive basis that helps us primarily cater to certain parts of eastern India. In addition, we have one small facility in Mumbai to manage our Mumbai restaurant sales. For further information, see "- *Our Manufacturing Facilities*" on page 149. In order to support our growth strategy in our focus and other markets, we also intend to operationalise five additional manufacturing facilities, of which one in Rajasthan will be owned and operated by us and will manufacture our frozen snacks and sweets products, and for the remaining four manufacturing facilities in Rajasthan, Bihar and Uttar Pradesh, we have entered into contract manufacturing agreements for the manufacture of namkeen and western snacks, which are expected to commence commercial operations over the next two years.

Freight costs for western snacks are significantly higher than traditional ethnic snacks, as packaging of western snacks involve significant packaging volume. In order to ensure freshness of products and optimize freight costs, we intend to manage production and supply of our western snacks from our facilities located

in close proximity to our target markets. We believe this will allow us to optimise our freight costs and delivery efficiency to these markets. The following table sets forth further information relating to the proposed manufacturing facility and the proposed contract manufacturing facilities for which we have entered into agreements on an exclusive basis with third party contract manufacturers.

Locations	Bhujia Snacks	Namkeen Snacks	Papad	Western snacks ⁽¹⁾	Packaged Sweets	Other ⁽²⁾	Estimated Scheduled Commercial Production Date
Metric tonnes per annum							
Owned							
Karni, Bikaner	Not applicable	Not applicable	Not applicable	Not applicable	Not applicable	9,600	End of Fiscal 2023
Contract Manufacturing Facilities							
Hanuman, Bikaner ⁽³⁾	Not applicable	3,600	Not applicable	5,700	Not applicable	Not applicable	End of Fiscal 2022
Muzaffarpur, Bihar ⁽⁴⁾	Not applicable	3,000	Not applicable	1,800	Not applicable	Not applicable	End of Fiscal 2022
Patna, Bihar ⁽⁵⁾	Not applicable	6,000	Not applicable	3,000	Not applicable	Not applicable	End of Fiscal 2023
Kanpur, Uttar Pradesh ⁽⁶⁾	Not applicable	6,000	Not applicable	4,800	Not applicable	Not applicable	End of Fiscal 2023
Total Additional Capacity	Not applicable	18,600	Not applicable	15,300	Not applicable	9,600	-

- (1) Western snacks include extruded products, pellets and chips.
- (2) Other include frozen products.
 (3) This contract manufacturing f
- (3) This contract manufacturing facility will be operated by one of our Group Company, Hanuman Agrofood and our Company has entered into a contract manufacturing agreement on an exclusive basis dated April 1, 2020. Further, we have the option of early conversion of the compulsory convertible debentures and compulsory convertible preference shares after commencement of commercial production date. As on the date of this Draft Red Herring Prospectus, the compulsory convertible debentures and compulsory convertible preference shares in Hanuman Agrofood have not been converted into equity shares. Also see, "Risk Factors Our proposed capacity expansion plans relating to our manufacturing facility and proposed contract manufacturing facilities are subject to the risk of unanticipated delays in implementation and cost overruns." on page 33.
- (4) Our Company has entered into a contract manufacturing agreement on an exclusive basis dated April 1, 2020 with Vindhyawasini Sales Private Limited which will operate the facility at Muzaffarpur to manufacture our products. We have the option of early conversion of the optionally convertible debentures in Vindhyawasini Sales Private Limited which will operate this contract manufacturing facility after commencement of commercial production date. As on the date of this Draft Red Herring Prospectus, the optionally convertible debentures in Vindhyawasini Sales Private Limited have not been converted into equity shares. Also see "Risk Factors We have made investments in debt instruments that are not secured" on page 47.
- (5) Our Company has entered into a contract manufacturing agreement on an exclusive basis dated April 1, 2021 with Dadiji Snacks Private Limited which will operate the facility in Patna to manufacture our products. We have the option of early conversion of the optionally convertible debentures in Dadiji Snacks Private Limited which will operate this contract manufacturing facility after commencement of commercial production date. As on the date of this Draft Red Herring Prospectus, the optionally convertible debentures in Dadiji Snacks Private Limited have not been converted into equity shares. Also see "Risk Factors We have made investments in debt instruments that are not secured" on page 47.
- (6) Our Company has entered into a contract manufacturing agreement on an exclusive basis dated April 1, 2021 with Raadhey Namkeen Private Limited which will operate the facility at Kanpur to manufacture our products.

Continue to use advanced technology to further optimise our operations

The Indian snacks industry is rapidly evolving, and we have implemented various advanced technology driven production and distribution processes to drive and track our operational productivity, supply chain management and consumer engagement. We believe that these technological initiatives implemented by us will continue to assist in increasing efficiency and productivity. Almost all our production operations are fully automated, controlled and managed by our robust ERP system, which allows us to align demand with production, ensuring optimal use of technologies with best practices.

We continue to make significant investment to support our superstockists and distributors and further scale our distribution network which includes additional cities, towns and rural areas that increase market penetration across India. We are also in the process of digitalizing our superstockist and distributors by providing them with comprehensive distribution management system and sales force automation solutions so that we are able to seamlessly coordinate with them and implement effective centralised control over our distribution network. We have also recently commenced work for implementation of our distribution management system, and various measures to achieve operational technology and storage excellence. We are in the process of implementing an automated storage retrieval system to optimize floor space in our warehouses and streamline the goods movement. We believe that this will allow us to further increase our sales fill rate, reduce sales loss and thereby improving customer satisfaction and grow sales.

Further strengthen our brand

We have consistently allocated significant resources to establish and strengthen the *Bikaji* brand and increase our brand recall as one of India's leading snacks brands through various marketing initiatives. We have consciously developed our product portfolio under the *Bikaji* brand, allowing customers to associate with one brand. We have engaged Mr. Amitabh Bachchan, one of the most popular celebrities in India and abroad, as our brand ambassador. Our pan India marketing initiatives include advertisements in television, radio, print, social media, digital and outdoor promotional campaigns, and sponsorship of sports and cultural events in India. Going forward, we intend to roll out special programmes and enter into arrangements with our "category top end stores", which will help us in enhancing our brand visibility, premiumization thus delivering same store growth and enhance brand equity. We intend to increase the visibility of our products in other states with our current branding efforts.

Impact of COVID-19

The novel coronavirus, COVID-19, was recognised as a pandemic by the WHO in March 2020. In response to the COVID-19 outbreak, the governments of many countries, including India, took preventive or protective actions. This included imposing country and regional lockdowns and restricting travels and business operations in the office. The impact of the COVID-19 pandemic on our business, included temporary shutdowns of certain of our manufacturing facilities, including our Bikaner and Mumbai facilities for few weeks in March and April 2020; regulatory restrictions relating to the pandemic also affected our ability to effectively manage our product inventory. There was a temporary closure of our office and decline in availability of workforce due to employees contracting the virus, rationalization of workforce, and restrictions on travel and movement due to lockdowns imposed by various state governments, which affected commute of employees to their places of work. There were also disruptions of the services we receive from third-parties including our suppliers and transportation and logistics partners for few weeks in March and April 2020, due to sporadic availability of raw ingredients, fluctuating and unpredictable demands, and disruptions in supply chain, and compliance with evolving government regulations, including with respect to social distancing measures and sanitization practices. Although we are currently in compliance with such guidelines, any failure in the future to fully comply or adhere to the measures and guidelines or any other similar regulations could lead to the imposition of penalties, fines or other sanctions, which could have an adverse impact on our business. We also incurred and may continue to incur additional expenses in complying with evolving government regulations, including with respect to social distancing measures and sanitization practices. Also see "Risk Factors - The current and continuing impact of the COVID-19 pandemic on our business and operations, including its impact on the ability or desire of consumers to purchase our products, may have an adverse effect on our business prospects and future financial performance." on page 31.

We have taken proactive steps to improve the general hygiene and health levels of employees in our manufacturing facilities. This included deep cleaning of the different parts of the manufacturing facilities every day, temperature checks for all employees twice a day, and adequate social distancing amongst employees. We have implemented strict procedures at all our manufacturing facilities, including staggered work shifts, safe distancing protocols, daily temperature screening and regular health checks. Further, we did not terminate the services of any of our employees or any contractual arrangements with our superstockists and direct distributors during the lockdown period.

In the short to medium-term, we expect that our revenues from operations will remain consistent due to market demand for our products, as post-pandemic, there is a sudden demand for the products such as hygiene and packaged food took precedence during lockdown. (Source: F&S Report) However, the impact of subsequent waves of the virus on our business cannot be ascertained at this time and we cannot currently estimate the duration or future negative impact of the COVID-19 pandemic on our ability to continue expanding our business, or improve our revenues. We are significantly exposed to the public health and economic effects of the COVID-19 pandemic and there can be no assurance that our business will not be adversely affected if the COVID-19 pandemic was to worsen or last for an extended period, or if subsequent waves and more restrictive measures were to be implemented.

Our Product Portfolio

We have a diversified portfolio of products split largely into six categories: Bhujia, Namkeen, Packaged Sweets, Papad, Western Snacks and other snacks. The tables below show our product portfolio in the various categories.

Product Type	Number of Products ⁽¹⁾
Bhujia	13
Namkeen	61
Packaged sweets	34
Papad	8
Western snacks ⁽²⁾	21
Other snacks ⁽³⁾	119

- (1) SKUs may vary for different product flavours / variants.
- (2) Western snacks include extruded products, pellets and chips.
- (3) Other snacks include gift packs (assortment), frozen food, mathri range and cookies.

The following table sets forth certain information on the relative sales contribution of our product categories in the periods indicated:

			F	iscal			Six mor	iths ended	CAGR
	2	019	20	020	20	021	Septemb	er 30, 2021	(Fiscal
Category	Amount (₹ million)	Percentage of Sale of Food Products (%)	2019 through Fiscal 2021) (%)						
Bhujia	2,962.36	32.99%	3,479.96	32.46%	4,641.10	35.51%	2,794.23	36.43%	25.17%
Namkeen	3,337.10	37.16%	4,016.94	37.47%	4,805.66	36.77%	2,767.92	36.08%	20.00%
Packaged sweets	1,125.09	12.53%	1,297.84	12.10%	1,605.82	12.29%	1,028.14	13.40%	19.47%
Papad	698.82	7.78%	822.36	7.67%	914.12	6.99%	429.80	5.60%	14.37%
Western snacks ⁽¹⁾	402.88	4.49%	561.28	5.23%	657.69	5.03%	399.17	5.20%	27.77%
Other snacks ⁽²⁾	250.43	2.79%	330.63	3.08%	295.61	2.26%	154.64	2.02%	8.65%
Others ⁽³⁾	204.15	2.27%	212.80	1.98%	149.10	1.14%	96.71	1.26%	(14.54)%
Total	8,980.82	100.00%	10,721.80	100.00%	13,069.10	100.00%	7,670.61	100.00%	20.63%

- (1) Western snacks include extruded products, pellets and chips.
- (2) Other snacks include gift packs (assortment), frozen food, mathri range and cookies.
- (3) Others include primarily sales at our Mumbai restaurant.

Bhujia

We manufacture Bikaneri bhujia, a traditional crispy snack which is made using dew bean (moth dal), gram flour (besan), edible oil, salt, and various spices, and is light yellow in colour. It is famously known to have been first prepared in Bikaner and enjoys geographical indication tagging and has grown over years from being a cottage industry product to being manufactured in large scale in state of art manufacturing units. In Fiscal 2021, we were the largest manufacturer of Bikaneri bhujia with annual production of 26,690 tonnes (Source: F&S Report). We manufacture Bikaneri bhujia at our manufacturing facility in Bikaner using the traditional furnaces (where bhujia is made by hand) and automated furnaces which are then blended and packed in a state-of-the-art automated packaging plant, which gives our Bikaneri bhujia a distinctive, authentic and exclusive taste.

Our current portfolio of bhujia varieties include Bikaneri Bhujia, Tana Tan Aloo Bhujia, Ratlami Chatpata Sev Bhujia, Sidha Sadha Bhujia, Makhan Malai Bhujia, Dankoli, Special Marwari Sev, Boondi Bhujia, Bikaneri Bhujia No. 3 and Krorepati Khokha Mota Bhujia, amongst others. We have 13 different kinds of Bhujia to cater to various regional and international tastes.

In Fiscal 2019, 2020, 2021 and in the six months ended September 30, 2021, we sold 331.34 million, 384.15 million, 486.20 million and 297.06 million packets of bhujia, respectively. Sale of bhujia in these periods was ₹ 2,962.36 million, ₹ 3,479.96 million, ₹ 4,641.10 million and ₹ 2,794.23 million, and accounted for 32.99%, 32.46%, 35.51%, and 36.43% of our total sale of food products in such periods. Our key export regions for our Bhujia outside India include Asia Pacific, North America and Middle East.

Namkeen

Namkeen refers to a type of traditional savoury Indian snack (other than bhujia) which are typically a mixture of one or more ingredients including moong dal, dry fruits and fried nuts, amongst others. We have an extremely diversified selection of namkeen, and several of our products like kuch kuch, moong dal, soya stick, nut cracker, sab kuch, panchratna, amongst others, are our best-selling products across India. We have a wide, diversified

portfolio of namkeen snacks, and as of September 30, 2021, we have 61 snacks classified under the namkeen category.

In Fiscal 2019, 2020, 2021 and the six months ended September 30, 2021, we had sold 468.13 million, 539.16 million, 611.21 million and 339.62 million packets of namkeen respectively. Sale of namkeen was ₹ 3,337.10 million, ₹ 4,016.94 million, ₹ 4,805.66 million and ₹ 2,767.92 million in such periods, and accounted for 37.16%, 37.47%, 36.77%, and 36.08% of our total sale of food products in such periods.

Packaged Sweets

We manufacture more than 30 varieties of dry and wet sweets using ingredients such as milk, gram flour, sugar, dry fruits, mawa and paneer (cottage cheese). Dry sweets include soan papdi, dry fruit barfi and ladoo, amongst others; and wet sweets include rasgulla, rajbhog, gulab jamun, amongst others. Our selection of sweets is very diversified and are popular across India. Some of our popular sweet brands are Gol-Matol (Rasgulla), Manbhavan (Soan Papdi), Sadabahar (Soan Papdi), Gol-M-Gol (Gulab Jamun), Rajbhog, amongst others. As of September 30, 2021, we had 34 products classified under packaged sweets.

In Fiscal 2019, 2020, 2021 and in the six months ended September 30, 2021, we had sold 14.10 million, 15.22 million, 19.35 million and 11.50 million packets of packaged sweets respectively. Sale of packaged sweets was ₹ 1,125.09 million, ₹ 1,297.84 million, ₹ 1,605.82 million and ₹ 1,028.14 million in such periods, and accounted for 12.53%, 12.10%, 12.29%, and 13.40% of our total sale of food products in such periods. Our key export regions for our packaged sweets are Asia Pacific, North America and Middle East.

Papad

Papad is a traditional Indian snack made from dried lentils, including peeled black gram, green gram, chickpeas and other spices. Papad is one of our specialty products, as almost all of our Papad snacks are handmade, and we are the second largest manufacturer of handmade papad in India with an annual production capacity of 9,000 tonnes in Fiscal 2021. (Source: F&S Report). We currently have eight different kinds of papad, and our papad varieties include Dil Khush Papad, Baat Cheet Papad, Premium Papad, Aas Paas Papad, Chana Papad, Super Papad and Chote Chote Mini Papad.

In Fiscal 2019, 2020, 2021 and in the six months ended September 30, 2021, we had sold 15.84 million, 16.97 million, 17.46 million and 7.61 million packets of papad respectively. Sale of papad was ₹ 698.82 million, ₹ 822.36 million, ₹ 914.12 million and ₹ 429.80 million in such periods, and accounted for 7.78%, 7.67%, 6.99%, and 5.60% of our total sale of food products in such periods.

Western Snacks

Our western snack category primarily consists of chips, extruded products and pellets. Our selection of western snacks is developed to cater for the changing tastes of Indians domestically and internationally and are rapidly gaining popularity across India. As of September 30, 2021, we had 21 products classified under western snacks.

In Fiscal 2019, 2020, 2021 and in the six months ended September 30, 2021, we had sold 99.00 million, 125.77 million, 148.38 million and 78.61 million packets of western snacks respectively. Sale of western snacks was ₹ 402.88 million, ₹ 561.28 million, ₹ 657.69 million and ₹ 399.17 million in such periods, and accounted for 4.49%, 5.23%, 5.03%, and 5.20% of our total sale of food products in such periods. Our key export regions for our western snacks are Asia Pacific, North America and Middle East.

Other Snacks

Other snacks primarily include gift packs (assortment), frozen food, mathri range and cookies.

Our Business Operations

Our Production Process

Bhujia

The main ingredients used to make bhujia are dew bean (moth flour), gram, (chana dal) edible oil and various whole spices, such as, *inter-alia*, edible common salt, chilli, ginger, black pepper, cardamom, clove and nutmeg. Firstly, the raw ingredients are subject to thorough quality checks and de-stoning. Thereafter, they are mixed, pulverised, ground and added to the meal mixer to be mixed, per the desired recipe. Once the raw ingredients are crushed, the spices are mixed to prepare the dough. Once the dough is made, bhujia is made by passing the dough through extruder and subsequently frying, either in traditional furnaces by skilled labour, or in a state-of-the-art furnace.

Traditionally, the skilled labourer presses the dough through a sieve and deep fries the dough in edible oil. In automated processers, the dough is discharged into the extruder from a homogenizer. Extrusion is done by mechanical fraction inside a food grade (SS304) stainless steel silo. The extruded material is then passed through a stainless steel sieve to remove any undesired particles and thereafter, the desired extruded material is fitted into the fryer.

The fryer consists of a batch type filter with hot oil circulation pump to maintain oil quality. The product is fried on a submerging conveyor and taken out by the same belt on an inclined plane. This conveyor receives the fried extruded product from the fryer while cooling it down and thus removing the excess surface oil. The bhujia, once cooled, are then crushed into desired shape and size and sent for packing.

At the packing stage, the traditional handmade and machine made bhujia are mixed in proportionate basis and packed into film packs using packaging machines that are fitted with multi heads sensitive weighing machines that operate at optimum speed so as to get variable quantity packs as and when required.

Namkeen

The main ingredients used to make namkeen snacks in general are chana besan, moong dal, edible oil and various spices and seasonings. The raw ingredients are subject to chemical, and physical quality checks. Thereafter, they are fed to the pulveriser where they are pulverised, washed, soaked and uniformly mixed with the selected spices, per the desired recipe. The resultant mixture is fried or roasted on a fryer, furnace or roaster, depending on the Namkeen that is being manufactured. When done, they are taken out by the same belt on an inclined plane. This conveyor receives the fried/baked product from the fryer/oven while cooling it down, removing the excess surface oil

As per our quality norms, once the products' temperature cools down as per our quality standard operating procedures, the desired seasonings are applied on the product by an overhead pipe equipped with a spraying head. The tumbling action of the drum ensures a thorough and even application of flavour on each piece of the product. The finished product is then packed into film packs weighing 14 to 1,000 grams, using packaging machines that are fitted with multi heads sensitive weighing machines that operate at optimum speed to get varied quantity packs when required. This step is applicable for any single item product such as moong dal, nutcrackers or soya sticks. For other namkeen, different fried items are mixed in a predefined proportion as the desired recipe along with spices/seasoning to get the final product.

Packaged Sweets

The main ingredients used to make our packaged sweets in general are gram flour, milk, sugar and mawa. For dry sweets, the raw ingredients like dry fruits, nuts, flour, chocolate, milk solids and fruit pulp are cooked, mixed and shaped into the desired form to be rolled and thereafter cooled and packed. For our milk based wet sweets, the raw cow milk is collected from areas in and around Bikaner, and thereafter checked for quality, and then coagulated. Whey is added to the coagulated milk to produce cottage cheese, or '*Chenna*'. The *Chenna* is then kneaded thoroughly to drain out excess and free water and obtain even consistency and texture. The raw rasgulla/rajbhog balls are boiled in sugar syrup. The ready product is then packed in sterilised tin cans along with the sugar syrup it was boiled in whilst it is hot, sealed, and immediately passed through the cooling tunnel.

To manufacture gulab jamun, the raw ingredients consisting of khoa, refined wheat flour and cardamom powder, are mixed and kneaded. The balls of gulab jamun are formed through an automated ball formation machine that ensures a consistent ball weight. These balls are then fried in clarified milk fat, and dipped into stock syrup which consists of reverse-osmosis water and sugar. Finally, the balls and syrup are then filled into sterilised tin cans

whilst they are hot, seamed, and passed through a cooling tunnel. Thereafter, they are stored for five to seven days, and subsequently weighed and distributed.

For the manufacturing of soan papdi, raw ingredients like refined wheat flour, gram flour, clarified butter (ghee), edible vegetable oil are mixed and cardamom powder is added to form a besan mix. Sugar and water is separately mixed to prepare the sugar syrup, which is then allowed to semi-solidify and constantly stretched until thin fibre forms on working tray. The besan mix is then added and the syrup and the product is further stretched. Nuts like almonds and pistachios are added and allowed to set, forming the soan papdi lachha. The lachha is then cut into cubes, set in plastic boxes and packed before distribution.

Papad

The main ingredients used to make papad are moong dal, urad dal, spices and edible oil. There are two separate processes wherein we produce the papad: traditionally and in a semi-automated manner. Traditionally, the raw ingredients are subject to chemical, and physical quality checks, and thereafter fed to the pulveriser where they are ground and added to the meal mixer per the desired recipe. Once the raw materials are crushed, the spices are mixed and fed through the machinery to prepare the dough. The dough is then split into dough balls for rolling. The dough balls are then distributed to the contractors and made into papad. The rolled papad received from the contractor is inspected and packed into packets weighing 100 to 1,000 grammes.

A portion of our papad is also machine made in our Karni facility, where the dough-making, flattening, cutting, drying and packing of the raw ingredients and finished products are done through a largely automated process. The raw ingredients consisting of various flours and spices are pulverised, ground and mixed. Edible vegetable oil and water are then added to make the dough through the machine. The papad is then sheeted and cut, and subsequently dried in the hot air dryer. The finished product is then subject to inspection and sorting and fed into the packing machine for pouch filling and sealing.

Western Snacks

The main ingredients used to make our western snacks in general are potatoes, corn flour, rice grit, edible oil and various seasonings. The raw ingredients are processed (ie. Peeled, sliced, extruded, fried, baked or roasted) according to the desired processes and recipes. As per our quality norms, once the products' temperature is cooled down as per our quality standard operating procedures, the desired seasonings are applied on the product by an overhead pipe equipped with a spraying head. The tumbling action of the drum ensures a thorough and even application of seasoning on each piece of the product. The finished product is then packed into film packs and weighed using the multi heads sensitive weighing machines that operate at optimum speed to get varied quantity packs when required.

Our Manufacturing Facilities

Existing facilities

We have six existing manufacturing facilities, with four facilities located in Bikaner (Rajasthan), one in Guwahati (Assam), one facility in Tumakuru (Tumkur) (Karnataka) held through our subsidiary Petunt Food Processors Private Limited to cater to the southern markets in India that are operated by us. We also have one contract manufacturing unit in Kolkata (West Bengal) for which we have entered into a contract manufacturing agreement on a non-exclusive basis that helps us primarily cater to certain parts of eastern India. In addition, we also have a small facility in Mumbai to manage our Mumbai restaurant sales. The table below shows certain information regarding the products manufactured at the various existing manufacturing facilities owned by us as well as the contract manufacturing facility with which we have entered into an agreement on a non-exclusive basis as of the date of this Draft Red Herring Prospectus:

Manufacturing Facility	Bhujia	Namkeen	Papad	Western Snacks	Packaged Sweets
		O w	ned ⁽¹⁾		
Karni, Bikaner	$\sqrt{}$	$\sqrt{}$	V		V
Bichhwal, Bikaner-I	-	-	V	-	V
Bichhwal, Bikaner-	-	$\sqrt{}$	-	$\sqrt{}$	-
II					
Bichhwal, Bikaner-	-	-	-	-	-
III					

Manufacturing Facility	Bhujia	Namkeen	Papad	Western Snacks	Packaged Sweets
Tumakuru	-	$\sqrt{}$	-	$\sqrt{}$	-
(Tumkur),					
Karnataka ⁽²⁾					
Guwahati, Assam ⁽³⁾	-	$\sqrt{}$	-	$\sqrt{}$	-
Contract manufactur	ing facility				
Kolkata, West	-	-	-	V	-
Bengal ⁽⁴⁾					

- (1) In addition, we have one small facility in Mumbai to manage our Mumbai restaurant sales.
- (2) Manufacturing facility owned by our subsidiary Petunt Food Processing Private Limited, where we have a 51.22% shareholding. The Tumakuru (Tumkur) manufacturing facility primarily manufactures our western snacks and namkeen and also carries out contract manufacturing activities for third parties. Therefore, the entire average estimated annual capacity is not utilized for the production of our products.
- (3) Commissioned on January 14, 2022.
- (4) Facility is not owned by us, and our contract manufacturing arrangement with the facility is on a non-exclusive basis.

Additions to property, plant and equipment and intangible assets were ₹ 1,071.06 million, ₹ 419.72 million, ₹ 510.12 million and ₹ 270.51 million, in Fiscal 2019, 2020 and 2021, and in the six months ended September 30, 2021, respectively. These additions were primarily in connection with factory building, plant and equipment, to increase production capacities and modernise our manufacturing facilities. Our increasing levels of automation coupled with our continuous production process enhancement enables us to enhance our manufacturing efficiency. Our sophisticated and technologically advanced production capabilities provide cost and operational efficiencies, and our scale of operations offers market knowledge, operational best practices, economies of scale, optimal investment planning, and capital expenditure.

All our manufacturing facilities, including the contract manufacturing facility we engage, use standardized production and management systems on product formulation, processing, and quality control. Quality managers ensure quality standard for our products, enabling us to manufacture products with consistent taste and quality.

• Production Capacity and Capacity Utilisation

The information relating to the estimated annual installed capacities of our manufacturing facilities are based on various assumptions and estimates made by our management and Dhananjay Diwakar Purandare, independent chartered engineer, as certified by him pursuant to a certificate dated February 22, 2022. These assumptions and estimates may vary significantly from the assumptions or estimates taken into account by other snacks manufacturing companies in calculating the estimated annual installed capacities of their manufacturing facilities. As such, undue reliance should not be placed on the estimated annual installed capacity information of our facilities, and consequently on the utilization rates of these facilities indicated below. The following table sets forth certain information relating to the estimated annual installed capacities at our manufacturing facilities as of the date of this Draft Red Herring Prospectus, for the specified products:

Facility	Estimated Annual Installed Capacity (annualized) (in metric tonnes) ⁽¹⁾									
racinty	Bhujia	Namkeen	Machine made Papad ⁽²⁾	Western Snacks ⁽³⁾	Packaged Sweets	Other Snacks ⁽⁴⁾				
Karni, Bikaner	57,600	50,520	2,400	4,800	24,000	Not available				
Bichhwal, Bikaner - I	Not applicable	Not applicable	Not available	Not applicable	36,480	Not available				
Bichhwal, Bikaner - II	Not applicable	24,000	Not available	6,000	Not applicable	Not available				
Bichhwal, Bikaner - III	Not applicable	Not applicable	Not available	Not applicable	Not applicable	Not available				
Tumakuru (Tumkur), Karnataka ⁽⁵⁾	Not applicable	6,000	Not available	6,000	Not applicable	Not available				
Guwahati, Assam ⁽⁶⁾	Not applicable	12,000	Not available	6,000	Not applicable	Not available				
Total	57,600	92,520	2,400	22,800	60,480	Not available				

(1) Please note that estimated annual installed capacity of a manufacturing facility as of a particular date may vary from the average estimated annual available capacity in a relevant fiscal year or period (calculated on basis of the estimated daily available capacity for the relevant period, taking into account adjustments for scheduled and unscheduled downtime during the relevant period) as discussed below and elsewhere in this Draft Red Herring Prospectus. Further, the information relating to the estimated annual installed capacity of our manufacturing facilities as included in this Draft Red Herring Prospectus are based on various assumptions and estimates that have been taken into account by the Chartered Engineer, including standard capacity calculation practice used in the Indian snack foods industry, including assumptions and estimates relating to the period during which the relevant facility operates in a year, availability of raw ingredients, expected utilization levels, downtime resulting from scheduled maintenance

- activities, unscheduled breakdowns, as well as expected operational efficiencies. These assumptions and estimates may vary significantly from the assumptions or estimates taken into account by other snacks manufacturing companies in calculating the estimated annual installed capacities of their manufacturing facilities.
- (2) We are unable to present the estimated annual installed capacity for hand-made papad as it is prepared through job-work, and therefore capacity information cannot be calculated and presented. Hence, we have only included the estimated annual installed capacity information for machine made papad.
- (3) Western snacks include extruded products, pellets and chips.
- (4) We are unable to present the estimated annual installed capacity for our other products category due to the nature and range of products included in our other products category.
- (5) The Tumakuru (Tumkur) manufacturing facility is owned by our subsidiary Petunt Food Processing Private Limited, where we have a 51.22% shareholding. This facility primarily manufactures our western snacks and namkeen, and also carries out contract manufacturing for third parties. Therefore, the entire estimated annual installed capacity at such facility is not utilized for the manufacture of our own products.
- (6) Commissioned on January 14, 2022.

Information relating to our production capacities and the historical capacity utilization of our manufacturing facilities included in this Draft Red Herring Prospectus is based on various assumptions and estimates of our management that have been taken into account by the chartered engineer in the calculation of our capacity. The information relating to the estimated annual installed capacity of our manufacturing facilities as included in this Draft Red Herring Prospectus are based on various assumptions and estimates that have been taken into account by the Chartered Engineer for calculation of our estimated annual installed capacity. These assumptions and estimates include certain standard capacity calculation assumptions and estimates used in the Indian snack foods industry, including those relating to the period during which the manufacturing facilities operate in a year, availability of raw ingredients, expected utilization levels, downtime resulting from scheduled maintenance activities, unscheduled breakdowns, as well as expected operational efficiencies. These assumptions and estimates may vary significantly from the assumptions or estimates taken into account by other snacks manufacturing companies in calculating the estimated annual installed capacities of their manufacturing facilities. As such, undue reliance should not be placed on the estimated annual installed capacity information of our facilities. Actual production levels and utilization rates may differ significantly from the estimated annual installed capacities or the historical capacity utilization information of our manufacturing facilities, and undue reliance should therefore not be placed on such information included in this Draft Red Herring Prospectus.

Our capacity utilisation is determined on the basis of the actual aggregate production of the relevant product during the relevant period, divided by the average estimated annual available capacity of such product in such period. The average estimated annual available capacity for a fiscal period takes into account daily adjustments for scheduled and unscheduled downtime during the relevant period. The following table sets forth the average estimated annual available capacity for each of our product categories in the relevant periods:

		Fiscals / Period											
		2019			2020			2021		Six ı	Six months ended September 30, 2021		
Products	Average Estimated Annual Available Capacity (metric tonnes) ⁽¹⁾	Actual Production (metric tonnes)	Capacity Utilisation (%) ⁽²⁾	Average Estimated Annual Available Capacity (metric tonnes) ⁽¹⁾	Actual Production (metric tonnes)	Capacity Utilisation (%) ⁽²⁾	Average Estimated Annual Available Capacity (metric tonnes) ⁽¹⁾	Actual Production (metric tonnes)	Capacity Utilisation (%) ⁽²⁾	Average Estimated Available Capacity (metric tonnes) ⁽¹⁾	Actual Production (metric tonnes)	Capacity Utilisation (%) ⁽²⁾	
Bhujia	45,600.00	22,320.95	48.95%	45,600.00	23,801.30	52.20%	52,372.60	29,672.17	56.66%	28,800.00	16,365.23	56.82%	
Namkeen	64,825.48	25,219.57	38.90%	67,938.08	27,504.27	40.48%	71,133.70	30,442.03	42.80%	37,260	16,327.05	43.82%	
Machine made Papad ⁽⁴⁾	1,200.00	316.75	26.40%	1,200.00	317.66	26.47%	1,896.99	449.89	23.72%	1,200.00	165.27	13.77%	
Western snacks ⁽⁵⁾	8,255.34	2,103.02	25.47%	10,800.00	2,902.64	26.88%	10,800.00	3,232.13	29.93%	5,400.00	1,513.60	28.03%	
Packaged sweets	23,943.29	10,338.22	43.18%	38,173.48	11,061.39	28.98%	47,572.60	13,384.48	28.13%	26,505.21	8,821.42	33.28%	

- Average estimated annual available capacity has been calculated on the basis of the estimated daily available capacity for the (1) relevant periods, as certified by Dhananjay Diwakar Purandare, Chartered Engineer pursuant to certificate dated February 22, 2022. Please note that average estimated annual available capacity of a manufacturing facility in a relevant fiscal period as discussed above may vary from the estimated annual installed capacity in such relevant fiscal period, as the average estimated annual available capacity takes into account adjustments for actual scheduled and unscheduled downtime during such period. The information relating to the estimated annual installed capacity and the average estimated annual available capacity of our manufacturing facilities included above and elsewhere in this Draft Red Herring Prospectus are based on various assumptions and estimates of our management that have been taken into account by the chartered engineer in the calculation of our capacity. These assumptions and estimates include the standard capacity calculation practice of Indian food snacks industry after examining the installed capacity, calculations and explanations provided by our management, the period during which the facility operates in a year, availability of raw ingredients, expected utilization levels, estimated downtime resulting from scheduled maintenance activities, assumptions relating to unscheduled breakdowns, as well as expected operational efficiencies. Actual production levels and capacity utilization rates may therefore vary significantly from the estimated annual installed capacity and the average estimated annual available capacity information of our facilities. Undue reliance should therefore not be placed on our capacity information or historical capacity utilization information for our existing facilities included in this Draft Red Herring Prospectus. See "Risk Factors - Our proposed capacity expansion plans relating to our manufacturing facilities are subject to the risk of unanticipated delays in implementation and cost overruns." on page 33.
- (2) Capacity utilization (on an annualized basis) has been calculated on the basis of actual production of the relevant product in the relevant fiscal year or period divided by the average estimated annual available capacity for the relevant product during such period.
- (3) We are unable to present the average estimated annual capacity for hand-made papad as it is prepared through job-work, and therefore capacity information cannot be calculated and presented. Hence, we have only included the capacity utilization for machine made papad.
- (4) Western snacks include extruded products, pellets and chips.

Proposed owned and contract manufacturing facilities

We intend to operationalise five additional manufacturing facilities, of which one in Rajasthan will be owned and operated by us and will manufacture our frozen snacks and sweets products, and for the remaining four manufacturing facilities in Rajasthan, Bihar and Uttar Pradesh, we have entered into contract manufacturing agreements on an exclusive basis for the manufacture of namkeen and western snacks. The following table sets forth further information relating to our proposed manufacturing facility and the proposed contract manufacturing facilities including expected date of commencement of commercial operations for which we have entered into agreements with third party contract manufacturers as certified by Dhananjay Diwakar Purandare, Chartered Engineer, pursuant to certificate dated February 22, 2022.

Locations	Bhujia Snacks	Namkeen Snacks	Papad	Western snacks ⁽¹⁾	Packaged Sweets	Other ⁽²⁾	Estimated Scheduled Commercial Production Date ⁽³⁾
			Volume in m	etric tonnes			
Owned							
Karni, Bikaner	Not	Not	Not	Not	Not	9,600	End of Fiscal
	applicable	applicable	applicable	applicable	applicable		2023
Contract Manuj	facturing Facil	lities					
Hanuman,	Not	3,600	Not	5,700	Not	Not	End of Fiscal
Bikaner ⁽⁴⁾	applicable		applicable		applicable	applicable	2022
Muzaffarpur,	Not	3,000	Not	1,800	Not	Not	End of Fiscal
Bihar ⁽⁵⁾	applicable		applicable		applicable	applicable	2022
Patna, Bihar ⁽⁶⁾	Not	6,000	Not	3,000	Not	Not	End of Fiscal
	applicable		applicable		applicable	applicable	2023
Kanpur, Uttar	Not	6,000	Not	4,800	Not	Not	End of Fiscal
Pradesh ⁽⁷⁾	applicable		applicable		applicable	applicable	2023
Total	Not	18,600	Not	15,300	Not	9,600	-
Additional	applicable		applicable		applicable		
Capacity							

- (1) Western snacks include extruded products, pellets and chips.
- (2) Other include frozen products.
- (3) For risks associated with the estimated schedule commercial date of our contract manufacturing facilities, see "Risk Factors Our proposed capacity expansion plans relating to our manufacturing facility and proposed contract manufacturing facilities are subject to the risk of unanticipated delays in implementation and cost overruns." on page 33.
- (4) This contract manufacturing facility will be operated by one of our Group Company, Hanuman Agrofood and our Company has entered into a contract manufacturing agreement on an exclusive basis dated April 1, 2020. Further, we have the option of early conversion of the compulsory convertible debentures and compulsory convertible preference shares after commencement of commercial production date. As on the date of this Draft Red Herring Prospectus, the compulsory convertible debentures and compulsory convertible preference shares in Hanuman Agrofood have not been converted into equity shares. Also see, "Risk Factors Our proposed capacity expansion plans relating to our manufacturing facility and proposed contract manufacturing facilities are subject to the risk of unanticipated delays in implementation and cost overruns." on page 33.

- (5) Our Company has entered into a contract manufacturing agreement on an exclusive basis dated April 1, 2020 with Vindhyawasini Sales Private Limited which will operate the facility at Muzaffarpur to manufacture our products. We have the option of early conversion of the optionally convertible debentures in Vindhyawasini Sales Private Limited which will operate this contract manufacturing facility after commencement of commercial production date. As on the date of this Draft Red Herring Prospectus, the optionally convertible debentures in Vindhyawasini Sales Private Limited have not been converted into equity shares. Also see "Risk Factors We have made investments in debt instruments that are not secured" on page 47.
- (6) Our Company has entered into a contract manufacturing agreement on an exclusive basis dated April 1, 2021 with Dadiji Snacks Private Limited which will operate the facility in Patna to manufacture our products. We have the option of early conversion of the optionally convertible debentures in Dadiji Snacks Private Limited which will operate this contract manufacturing facility after commencement of commercial production date. As on the date of this Draft Red Herring Prospectus, the optionally convertible debentures in Dadiji Snacks Private Limited have not been converted into equity shares. Also see "Risk Factors We have made investments in debt instruments that are not secured" on page 47.
- (7) Our Company has entered into a contract manufacturing agreement on an exclusive basis dated April 1, 2021 with Raadhey Namkeen Private Limited which will operate the facility at Kanpur to manufacture our products.

Our proposed owned and proposed contract manufacturing facilities are also expected to play a significant role in lowering our freight costs particularly for our western snacks due to these snacks' significant packaging volume. These new facilities, being in close proximity to our target markets, will allow us to make freight gain and faster delivery to these markets. In the long run, we expect to achieve further economies of scale and significant cost savings with these new facilities.

We will, and we will ensure that our contract manufacturers continue to adopt best practices and standards across our manufacturing facilities, drawing on our management's expertise and experience. The management team closely oversees our operational performance against established and target metrics and take appropriate action as required. With the commissioning of additional owned and contract manufacturing facilities, we expect to achieve further economies of scale. Finally, we continue to realize cost savings through centralized deployment and management of engineering, maintenance, accounting and other support functions by applying our ERP system and control mechanisms at our six manufacturing facilities owned and operated by us.

Power and Water

Given the scale of our manufacturing operations, we require a significant amount of power and water. We also have particular power requirements due to the need to process raw ingredients to get final products and for packing of different products within a particular range of temperatures. We depend on state electricity supply for our power requirements and utilise diesel generators to ensure that our facilities are operational during power failures or other emergencies. The power supply systems at our facilities are equipped with an express feeder connection to ensure the continuous availability of power. Our Karni, Bikaner facility is also partially solar-powered.

We source our water requirements from state and municipal corporations and local body water supply where our manufacturing facilities are located. In the case of our Karni facility, we are sourcing ground water as per approvals granted by Central Ground Water Authority. For the portfolio of products that we manufacture, our water requirement is minimal, mainly for processing of raw ingredients, sanitation, and air-conditioning and firefighting purposes.

Government Incentives

We currently avail benefits under certain export promotion schemes issued by the Government of India, including Duty Free Import Authorization scheme ("DFIA Scheme"), Merchandise Exports from India scheme ("MEIS"), Refund of Duties and Taxes on Exported Products and Export Promotion Capital Goods ("EPCG") license in relation to our operations. As per the licensing requirement under the EPCG scheme, we are required to export goods of a defined amount, under which, we may have to pay the Government, a sum equivalent to the duty benefit enjoyed by us under the EPCG scheme along with interest. Further, pursuant to a letter dated December 3, 2021, the Government of India approved our application for sales-based incentives to our Company for Fiscal 2022 until Fiscal 2027 under the 'Production Linked Incentive Scheme - Category-I, Segment-Ready to Cook/Ready to Eat'. As part of the incentives, our Company from Fiscal 2021 to Fiscal 2023 has committed to spend ₹ 2,568.90 million, the contract manufacturer has committed to spend ₹ 1,628.50 million and our Subsidiary has committed to spend ₹ 190.10 million on plant and machinery, associated infrastructure, technical civil work and ₹ 129.70 million on branding and marketing outside India. We have also received a letter dated January 5, 2022, wherein the Government of India has approved our application for incentive in relation to branding and marketing expenditure abroad for Fiscal 2022 until Fiscal 2026 under the "Production Linked Incentive (PLI) Scheme to incentivise manufacturing of four major food product segment viz. Ready to Cook/ Ready to Eat (RTC/ RTE) including millet based foods, Processed Fruits and Vegetables, Marine Products & Mozzarella Cheese in *India*". As part of the incentive, our Company has committed to spend ₹ 464.70 million on brand and marketing expenditure for promotion of Indian brand abroad (excluding trade discounts, expenditure incurred on distribution and overseas logistics expenditure) until the end of Fiscal 2026. The maximum incentive to be received by our Company under the Scheme will be ₹ 232.40 million. The minimum expenditure for incentive shall be ₹ 50.00 million over a period of five years. For more details, see "Risk Factors - We currently avail benefits under certain government incentive schemes. Any failure in meeting the obligations under such schemes, may result in adversely affect our business operations and our financial condition." on page 52.

In addition, in certain of our agreements with third party contract manufacturers, it is mentioned that in the event these contract manufacturing facilities are granted any indirect tax exemptions or concessions, up to 90% of such exemptions or concessions will be passed on to our Company. Further, if there are any additional subsidy or benefits announced that are announced by the Central or the relevant state government, up to 90% of these incentives as well will be also be passed on to our Company, excluding any capital investment subsidy.

Our Raw Materials

Our raw material requirements include ingredients required for production of snack foods, as well as packaging and labelling materials. Our primary required raw ingredients for the manufacturing of our products are various flours, oil, spices, seasonings and others. We presently procure all these raw materials from our particular suppliers handpicked based on a standard operating procedure for evaluation of suppliers which includes on-site audits and supplier verifications, and our procurement based on our requirements on an on-going basis, through purchase orders at an "as needed" basis.

<u>Pulses and Flour.</u> We use various different types of pulses and flour for different types of snacks. As a whole, the cost of pulses and flour represented 24.14%, 25.16%, 27.53% and 26.77% respectively of our sale of food products, in Fiscal 2019, 2020 and 2021, and in the six months ended September 30, 2021, respectively.

<u>Oil.</u> The cost of oil we used represented 14.20%, 13.12%, 15.44% and 20.83% of our sale of food products in Fiscal 2019, 2020, 2021, and in the six months ended September 30, 2021, respectively.

<u>Spices and seasoning.</u> Spices are generally used in our products to enhance the taste and texture of the product, and includes cinnamon, star anise, cumin seeds, black pepper, cardamom and garlic powder, amongst others. The cost of spices we used represented 5.13%, 4.89%, 4.38% and 4.23% of our sale of food products in Fiscal 2019, 2020, 2021, and in the six months ended September 30, 2021, respectively.

<u>Sugar.</u> Sugar is used in our product to provide flavour for our sweets and certain namkeen snacks. The cost of sugar we used represented 2.48%, 2.40%, 2.18% and 2.57% of our sale of food products in Fiscal 2019, 2020, 2021, and in the six months ended September 30, 2021, respectively.

<u>Milk and other Dairy Products</u>. Dairy products like milk and butter are used for certain of our sweets, including for rasgulla, gulab jamun, soan papdi and burfi amongst others, and is procured through milk farmers and chilling centres, sent to our facilities, and tested for fat and solid non-fat content protein and mineral content, bacterial organisms, antibiotics, pesticides, toxins and other contaminants prior to use. These dairy-based raw ingredients are also subject to extensive testing, including laboratory tests and organoleptic tests to check for odours, freshness of milk, the general consistency, colour and taste of milk and any water or oil contaminations. The cost of dairy products we used represented 3.07%, 3.28%, 2.50% and 2.75% of our sales of food products in Fiscal 2019, 2020, 2021, and in the six months ended September 30, 2021, respectively.

In the process, we also require packing materials for packaging, which includes laminates, metal tins and cardboard boxes with our brand printed on them. The cost of packing materials as a whole that we used, represented 12.94%, 11.89%, 11.35% and 11.52% of sales of food products in Fiscal 2019, 2020, 2021, and in the six months ended September 30, 2021, respectively.

Quality Control

From start to end of the manufacturing process, strict measures are put in place to emphasise on quality and product safety. From the procurement of raw ingredients and materials to the packaging and shipping of products, we have a team of 20 personnel dedicated to ensuring that each manufactured product adheres to our internal and external quality control standards and regulations. In order to ensure that such policies, standards and regulations are complied with, the quality control team has been trained to impart such knowledge of quality, regulatory and statutory standards and their various updates, to the manufacturing staff in general. Occupational health and safety

standards and policies have also been implemented and communicated to all staff at our manufacturing facilities as well as our contract manufacturing facility, and compliance with these standards is consistently ensured.

Product Development

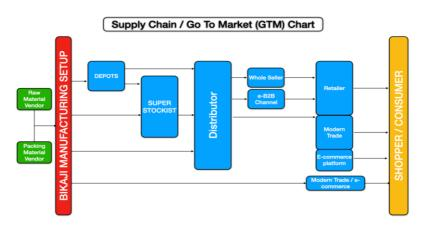
Our product development team continuously focuses on market research and analysis into evolving customer trends and preferences, for the purposes of introducing new products in the market to maintain our competitive position in the industry. Such product development work is manifested through changes in product composition, launching of new flavours and varieties of existing snacks, amongst others.

Packaging

The primary packaging material used by us are laminates for packed dry snacks, and tin cans for other wet products, like rasgulla, gulab jamun and other sweets. This enables the product to have the shelf life of two to six months. We use automated packaging machines to pack our products into their different pack sizes. For the secondary packaging for shipping and distribution purposes, we use corrugated carton boxes and bags to protect the primary packs in different stages of sales and distribution. For the procurement of the same, please see "— Our Raw Materials" on page 154.

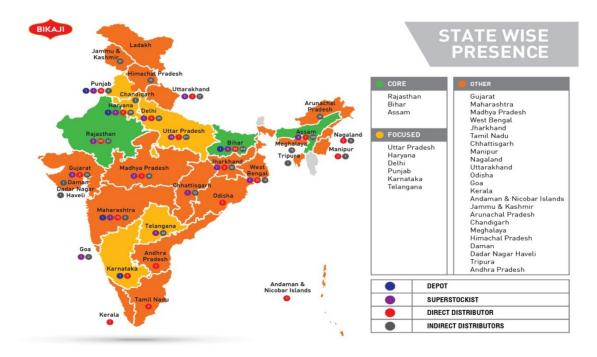
Distribution Network and Infrastructure

We ride on our extensive distribution network for the distribution and sale of our products with strong network of sales team on ground to ensure market service and business hygiene. Within Rajasthan, we operate on a direct distribution model where majority of our products are serviced directly through distributors. Outside of Rajasthan, we majorly operate a hub-and-spoke model, where most of our sales is through superstockists or depots appointed for defined territories to ensure distribution in its area through sub-distributors and dealers. The combination of the two models enables us to effectively respond to market demand, evolving consumer preferences, and competitive pressures. We have entered into standard distribution agreements with superstockists for the distribution of our products in various territories, as well as with direct distributors in Rajasthan. Under the terms of such distribution agreements the superstockist or distributor is primarily responsible for securing and executing orders of our products and for arranging for adequate warehousing and storage facilities for the products. Upon receiving the orders from our superstockists or distributors, we deliver our products to the warehouse of the party and the title of our inventory is transferred to such parties. The following chart describes our distribution network and process:



Our sales team manages our superstockists and maintains distributor relationships and works closely with them to understand consumer preferences and obtain feedback on our products to further align our sales, marketing and pricing strategies with market demand. As of September 30, 2021, our sales and marketing team includes 162 employees. We also leverage our technology to increase productivity of our superstockists and distributors by allowing them access to strategic information about product and sales trends on a real-time basis. We have made significant investment in terms of training, resources and support provided to our superstockists and distributors over the years. We believe that our distribution network, market knowledge, strong infrastructure and time required to build such an extensive distribution network present significant entry barrier for competition. We have also focused on developing strategic distribution channels, such as sale of our products at railway stations across India, which caters to substantial impulse purchases. We have also applied for approval of our products for sale in Indian army canteens.

We believe that our large product portfolio, effective distribution, strong brand and extensive marketing campaigns have enabled us to further strengthen our relationship with our superstockists and distributors. We consistently engage with our superstockists and distributors as well as ultimate retailers to collect product feedback and insights on market trends to drive our product development initiatives. We implement an integrated inventory and distribution management systems and sales force automation solutions to further improve the efficiency in our supply chain.



Domestic Network

As of September 30, 2021, we had five depots, 43 superstockists, 438 direct and 1,644 indirect distributors that work with our superstockists, located across 22 states and three union territories in India.

Region ⁽¹⁾	Depots	Superstockists	Distributors	Indirect Distributors	Total
East ⁽²⁾	1	9	126	931	1,067
North ⁽³⁾	2	26	267	556	851
South ⁽⁴⁾	1	1	17	44	63
West ⁽⁵⁾	1	7	28	113	149
Total	5	43	438	1,644	2,130

- (1) Region refers to regions in India.
- (2) East includes Arunachal Pradesh, Assam, Bihar, Chhattisgarh, Jharkhand, Manipur, Nagaland, Odisha and West Bengal.
- (3) North includes Chandigarh, Delhi, Haryana, Himachal Pradesh, Jammu and Kashmir, Punjab, Rajasthan, Uttar Pradesh and Uttarakhand.
- (4) South includes Telangana, Tamil Nadu, Kerala, Karnataka, Andhra Pradesh and Andaman Nicobar Islands.
- (5) West includes Goa, Gujarat, Madhya Pradesh and Maharashtra.

The table below shows a breakdown of our sale of food products in India by regions in Fiscal 2019, 2020 and 2021, and in the six months ended September 30, 2021.

			F	iscal			In the s	In the six months				
	2	2019	20)20	20	2021 en		ptember 30, 2021	CAGR (Fiscal			
Regional breakdown	Amount (₹ million)	Percentage of Sale of Food Products (%)	Amount(₹ million)	Percentage of Sale of Food Products (%)	Amount(₹ million)	Percentage of Sale of Food Products (%)	Amount (₹ million)	Percentage of Sale of Food Products (%)	2019 through Fiscal 2021) (%)			
East ⁽¹⁾	2,701.68	30.08%	3,309.69	30.87%	4,119.94	31.52%	2,375.81	30.97%	23,49%			
North ⁽²⁾	5,182.75	57.71%	5,969.30	55.67%	7,146.64	54.68%	4,316.92	56.28%	17.43%			
South ⁽³⁾	58.94	0.66%	105.82	0.99%	202.48	1.55%	132.64	1.73%	85.35%			
West ⁽⁴⁾	668.39	7.44%	876.77	8.18%	935.47	7.16%	492.07	6.42%	18.30%			
Total	8,611.77	95.89%	10,261.58	95.71%	12,404.53	94.91%	7,317.44	95.40%	20.02%			

- (1) East includes Arunachal Pradesh, Assam, Bihar, Chhattisgarh, Jharkhand, Manipur, Nagaland, Odisha and West Bengal.
- (2) North includes Chandigarh, Delhi, Haryana, Jammu and Kashmir, Punjab, Rajasthan, Uttar Pradesh and Uttarakhand.
- (3) South includes Telangana, Tamil Nadu, Kerala, Karnataka, Andhra Pradesh and Andaman Nicobar Islands.
- (4) West includes Goa, Gujarat, Madhya Pradesh and Maharashtra.

Distribution network outside India

Export of our products outside India helps to grow our geographical footprint and brand internationally. Our export sales are primarily done through distributors. We have also entered into certain supply arrangements with certain international retail chains, primarily in the Middle East. We believe that our ability to adapt and develop products to cater to international consumer tastes and preferences has allowed us to increase our export of products sold outside India. In September 30, 2021, we exported our products to 35 countries. In Fiscal 2019, 2020 and 2021, and in the six months ended September 30, 2021, our revenue from operations outside India were ₹ 369.04 million, ₹ 460.23 million, ₹ 664.57 million and ₹ 353.17 million respectively, and accounted for 4.11%, 4.29%, 5.09% and 4.60% of our sale of food products in the stated periods respectively. Our most significant markets outside of India were North America, Middle East and Asia Pacific. The table below shows a breakdown of our sale of food products for each of the export regions, in Fiscal 2019, 2020 and 2021, and in the six months ended September 30, 2021, respectively:

			Fi	iscal				ix months	CAGR
Internationa	2019 2020 2021		021	ended S	(Fiscal 2019				
l regions	Amoun t (₹ million)	Percentag e of Exports (%)	Amoun t (₹ million)	Percentag e of Exports (%)	Amoun t (₹ million)	Percentag e of Exports (%)	Amoun t (₹ million)	Percentag e of Exports (%)	through Fiscal 2021) (%)
North	128.02	34.69%	203.32	44.18%	278.74	41.94%	154.24	43.67%	47.55%
America ⁽¹⁾									
Asia Pacific ⁽²⁾	180.75	48.98%	196.63	42.72%	265.53	39.95%	137.19	38.85%	21.20%
Middle East(3)	42.76	11.59%	37.76	8.20%	88.83	13.37%	44.63	12.64%	44.13%
Europe ⁽⁴⁾	6.34	1.72%	9.33	2.03%	14.22	2.14%	12.65	3.58%	49.75%
Africa ⁽⁵⁾	4.01	1.09%	8.26	1.79%	8.92	1.34%	2.82	0.80%	49.18%
United Kingdom	7.16	1.94%	4.93	1.07%	8.34	1.26%	1.64	0.46%	7.96%
Total	369.04	100.00%	460.23	100.00%	664.57	100.00%	353.17	100.00%	34.19 %

- (1) North America includes Canada, Panama, USA, California, Florida and New Jersey.
- (2) Asia Pacific includes Australia, Hong Kong, Indonesia, Japan, Nepal, Madagascar, New Zealand, the Philippines, Singapore, South Korea and Thailand.
- (3) Middle East includes Bahrain, Israel, Kuwait, Oman, Qatar, Saudi Arabia and the UAE.
- (4) Europe includes Cyprus, France, Germany, Greece, Ireland, Italy, Netherlands, Poland, Portugal, Spain and Sweden.
- (5) Africa includes Congo, Mauritius, Seychelles and South Africa.

Marketing and Brand Building

The strategic planning of our marketing and brand building activities are crucial to drive our product growth. The importance of brand recognition may become greater as our competitors offer products similar to ours. The ability to differentiate our brand and our products from our competitors through our branding, marketing and advertising programs is an important factor in attracting consumers and cementing brand loyalty. Creating and maintaining public awareness of our brand is crucial to our business and accordingly we invest in various marketing and advertising campaigns. As a part of our marketing strategy, we have launched commercials across various advertising mediums, including television, cinemas, radio, newspapers nationwide, due to the wider audience of

consumers our commercials and advertisements will attract, leading to a significant opportunity to grow our business. We believe that the scale of our business provides us the ability to focus on branding and promotion to further increase our visibility and market share.

To strengthen our marketing and brand-building, we have engaged Amitabh Bachchan, as our brand ambassador. Mr. Amitabh Bachchan is one of the most well-known celebrities in India. We believe he has the ability to influence customers to purchase our products across various segments. His name is known not just within India, but he is also popular amongst the Indian diaspora in our international markets. We believe our Bikaji brand has, and continues to, benefit significantly from the goodwill of our brand ambassador, and will enable us to further penetrate markets where we are a relatively new entrant. Other branding and marketing initiatives include assisting certain of our largest distributors to set up flagship Bikaji stores in key cities across India. In order to build brand visibility and recall, and engagement with distributors, retailers and consumers, we liaise with retailers to display boards and carry out in-shop branding at their outlets. In television advertising, we intend to use a cost-efficient mix of primetime and non-primetime programs on various national and regional channels in domestic as well as international regions. We also intend to increase our targeted marketing approach with monthly visibility campaigns on popular general entertainment channels, news channels and movies channels. In digital marketing, we intend to selectively create presence across social media platforms and targeted marketing through search engines. Other marketing initiatives undertaken by our Company include celebrity-led television shows sponsorships with in-between integration, in-film product placements, radio ad campaigns, and sponsoring prominent social, cultural and sports events in India.

Additionally, to cater to our tech-savvy customers, we have also launched our online retail platform, www.bikaji.com, in February 2020 to access a wider customer base and enhancing our presence across India and in our international markets. We have also introduced mobile apps to allow customers to browse our selection of products on-the-go.

Health, Safety and Certifications

As a manufacturing company, our activities are subject to various legislation and regulations which govern, among others, air emissions, wastewater discharges, the handling, storage and disposal of hazardous substances and wastes, the remediation of contaminated sites, natural resource damages, and employee health and safety. For further details, see "Key Regulations and Policies in India" on page 161.

We consistently and continue to ensure compliance with applicable regulations and other requirements in our operations. Our manufacturing facilities have received quality certifications, confirmed through annual audits by independent consultants. In light of our quality standards and supply chain management strategies, we have managed to obtain certain independent certifications for our Karni manufacturing facility and Unit-I Bichhwal manufacturing facilities, like the ISO 9001:2015 and the ISO 22000:2018 certification, for quality management system and food safety management system respectively. Our manufacturing facility located at Karni, Bikaner has also received an "A" Grade by the BRC Global Standard for Food Safety Issue 8. Our products have received Halal certification, Export Inspection Council ("EIC") approval for milk-products processing, BRC Global Standards for Food Safety and Agricultural and Processed Food Products Export Development Authority ("APEDA") approval for peanut-based products processing.

Information Technology

As majority of our manufacturing machinery are automated, we use compatible software systems to assist us in operating our manufacturing process efficiently. Our IT infrastructure enables us to track the movement of the products from end-to-end. We make use of various other software like a distribution management system and SFA Mobile App to integrate demand and production to improve and track sales team and for coordination between us and the superstockists or direct distributors. Our daily business operations activities are performed with Enterprise Resource Planning softwares that is integrated with our production systems, and assists us in other operational areas like finance, sales, purchase, inventory maintenance and production.

Competition

We face intense competition in the Indian snack food market, from various domestic and multinational companies in India. We have a very diverse portfolio of traditional Indian snacks catered for the varying tastes and preferences of Indians across the globe. Some of our key competitors include Haldiram Foods International Private Limited, Bikanerwala, Prataap Snacks Limited, Balaji Wafers Private Limited, ITC, Pepsico India

Holdings Private Limited and DFM Foods Limited. (Source: F&S Report) For further details, see "Risk Factors - We operate in a competitive market and any increase in competition may adversely affect our business and financial condition.".

Intellectual Property

As of September 30, 2021, our Company has 237 registered trademarks in India under various classes, including classes 5, 16, 29, 30, 32 and 34 of the Trade Marks Act, 1999. These include registrations in respect of certain of our key brands, including 'Bikaji', our logo. Further, our Company has also obtained registrations for 22 trademarks across several jurisdictions, including Australia, Germany, Japan, South Africa, Nepal, Canada, Malaysia, USA, Singapore, UK, UAE, and China, for trademark registrations in respect of our logo 'Bikaji'. Further, as of September 30, 2021, our Company has made applications for an additional 79 trademarks in India. For details, see "Government and Other Approvals" on page 327.

Human Resources

Our employees are critical in assisting us in maintaining our competitive position in the market. Our human resource policies focus on training and retaining our employees. As of September 30, 2021, we (including our subsidiary) had 3,203 staff based on our payrolls. The following table sets forth information on the number of our staff in various departments of our business (including employees under the payroll of our subsidiary), as of

September 30, 2021.

Department	Number of Employees
Operation	119
Sales and Marketing*	162
Maintenance and Quality Control	59
Finance and Accounts	36
Procurement and Store	33
Human Resources, Legal and Administrative	22
Information Technology	11
Labours**	2,761
TOTAL	3,203

^{*}Out of this, we have 121 sales team on ground to manage sales and distribution.

Further, as on September 30, 2021, our Company had 46 and our Subsidiary had 219 contract labours.

In addition, we conduct training for our employees to understand our internal compliance and control processes, our food and health safety and quality control regulations, promote teamwork and personal growth of employees. Our human resource practices are aimed at recruiting talented individuals, ensuring continuous development and addressing their grievances, if any, in a timely manner. We currently have options granted under our ESOP Schemes and may in the future grant further options or establish other employee stock option schemes or plans, under which eligible employees may participate, subject to the requisite approvals having been obtained. For details, see "Capital Structure" on page 88.

Corporate Social Responsibility

Our Company has a corporate and social responsibility ("CSR") committee consisting of our Board of Directors (the "CSR Committee") comprising of Mr. Deepak Agarwal, who is the chairperson, Mr. Sachin Kumar Bhartiya, Mr. Anshuman Goenka and Ms. Richa Goyal which was reconstituted during a Board meeting on December 30, 2021. Further, we also have a CSR policy, the main objective of which is to lay down guidelines for our Company's corporate social responsibility and make it a key business process for sustainable development. We intend to use our business to make a positive impact on society and enhance our image as a credible and reliable business partner. These CSR activities may include, amongst others, efforts to eradicate hunger, healthcare, poverty, promoting education, environment sustainability, and rural development, protection and development of arts, culture, human rights, and animal and social welfare.

Insurance

We have comprehensive insurance to protect our company against various hazards, like equipment failure, work accidents, burglary, fire, earthquakes, flood and other *force majeure* events, acts of terrorism and explosions,

^{**}Labours include 543 skilled and 2,218 unskilled labours.

including hazards that may cause loss of life, severe damage to and the destruction of property and equipment and environmental damage.

Our principal types of insurance coverage include motor vehicle insurance, marine cargo open policy, boiler policy and business interruption policies, standard fire and special perils insurance, erection all risk insurance, machinery insurance, directors and officers' liability insurance, and burglary insurance. Further, we also hold employees' health insurance which covers employees working for our Company.

Property

As at September 30, 2021, we own 35 properties which primarily include property used for our effluent treatment plant, rooftop solar plant, housing employee and staff and have also taken 22 properties on a leased and license basis which includes our manufacturing facilities, godowns and properties used by our staff. Our Registered Office located at F 196-199, F 178 and E 188, Bichhwal Industrial Area, Bikaner - 334 006, Rajasthan, India and our Corporate office located at Plot No. E-558-561, C -569-572, E -573-577, F-585-592, Karni Extension, RIICO Industrial Area, Bikaner - 334004, Rajasthan, India are held by us on a leased basis for a period of 99 years. Our regional office located at Plot No. 39/40/41, Aroon Industrial Estate, Ramchandra Lane, Malad (West) Mumbai -400 064, India is owned by us. Further, all of our manufacturing facilities across India are held by us on lease and license basis. Typically, the term of our leases ranges from 11 months to 99 years for our office space and manufacturing facilities which are subject to lock-in for a certain duration over the respective term of such lease. We are required to pay a security deposit, specified monthly rentals and common area maintenance charges for the duration of our lease agreements, subject to periodic escalations at agreed rates.

KEY REGULATIONS AND POLICIES IN INDIA

The following description is a summary of certain key statutes, rules, regulations, notifications, memorandums, circulars and policies which are applicable to our Company and the business undertaken by our Company.

The information detailed in this chapter, is based on the current provisions of key statutes, rules, regulations, notifications, memorandums, circulars and policies, as amended, and are subject to future amendments, changes and/or modifications. The information detailed in this chapter has been obtained from sources available in the public domain. The regulations set out below may not be exhaustive and are only intended to provide general information to the investors and are neither designed nor intended to substitute professional legal advice. The statements below are based on the current provisions of Indian law, and remain subject to judicial and administrative interpretations thereof, which are subject to change or modification by subsequent legislative, regulatory, administrative or judicial decisions.

Taxation statutes such as the Income Tax Act, 1961, the relevant goods and services tax legislation and applicable shops and establishments' statutes apply to us as it does to any other company. For details of government approvals obtained by our Company, see "Government and Other Approvals" on page 327.

Industry Specific Regulations

The Food Safety and Standards Act, 2006 ("FSSA") and the regulations framed thereunder

The FSSA was enacted on August 23, 2006 repealing and replacing the Prevention of Food Adulteration Act, 1954. The FSSA pursues to consolidate the laws relating to food and establish the Food Safety and Standards Authority of India ("FSSAI") for laying down scientific standards for articles of food and to regulate their manufacture, storage, distribution, sale and import to ensure availability of safe and wholesome food for human consumption, and for matters connected therewith or incidental thereto. The standards prescribed by the FSSAI include specifications for food additives, flavourings, processing aids and materials in contact with food, ingredients, contaminants, pesticide residue, biological hazards and labels. Under the provisions of the FSSA, no person may carry on any food business except under a license granted by the FSSAI. The FSSA sets forth the requirements for licensing and registering food businesses in addition to laying down the general principles for safety, responsibilities and liabilities of food business operators.

In exercise of powers under the FSSA, the FSSAI has also framed the Food Safety and Standards Rules, 2011 ("FSSR"). The FSSR sets out the enforcement structure of 'commissioner of food safety', 'the food safety officer' and 'the food analyst' and procedures of taking extracts, seizure, sampling and analysis. The FSSA also lays down penalties for various offences, including recall procedures. The Food Safety and Standards (Licensing and Registration of Food Businesses) Regulations, 2011 provides for the conditions and procedures for registration and licensing process for food business and lays down general requirements to be fulfilled by various food business operators ("FBOs"), including petty FBOs as well as specific requirements to be fulfilled by businesses dealing with certain food products.

In terms of the Food Safety and Standards (Food Recall Procedure) Regulations, 2017, every FBO engaged in manufacture, importation or wholesale supply of food is required to have a food recall plan. The packaging done by a FBO is required to comply with the Food Safety and Standards (Packaging) Regulations, 2018, while labelling and display of pre-packaged food items must comply with the Food Safety and Standards (Labelling and Display) Regulations 2020.

According to the Food Safety and Standards (Licensing and Registration of Food Business) Amendment Regulations, 2018, an e-commerce FBO (which includes sellers and brand owner who display or offer their food products, through e-commerce, and providers of transportation services for the food products and/or providing last mile delivery transportation to the end consumers), is required to obtain central license from the concerned central licensing authority.

Legal Metrology Act, 2009 ("Legal Metrology Act")

The Legal Metrology Act came into effect on January 13, 2010 and has repealed and replaced the Standards of Weights and Measures Act, 1976 and the Standards of Weights and Measures (Enforcement) Act, 1985. The Legal Metrology Act seeks to establish and enforce standards of weights and measures, regulate trade and commerce in weights, measures and other goods which are sold or distributed by weight, measure or number and for matters connected therewith or incidental thereto. The Legal Metrology Act provides that for prescribed specifications for

all weights and measures used by an entity to be based on metric system based on the international system of units only.

Legal Metrology (Packaged Commodities) Amendment Rules, 2017 ("Packaged Commodity Rules")

The Packaged Commodity Rules have amended the Legal metrology (Packaged Commodities) Rules, 2011, and lays down specific provisions applicable to packages intended for retail sale, whole-sale and for export and import. Pursuant to the packaged Commodity Rules, any pre-packaged commodity sold for use and consumption by the citizens must properly mention several details such as, the description and quantity of ingredients, date of manufacturing, date of expiry (for items prone to expiration), weight, statutory warnings, manufacturer address, contact and some other info like consumer care details, country of origin, etc.

Export (Quality Control and Inspection) Act, 1963 ("EQCI Act")

The EQCI Act provides for the development of the export trade of India by ensuring quality control by conducting inspection. Food products are notified commodities under the EQCI Act and require pre-shipment inspection and certification by Export Inspection Agencies, as identified under the EQCI Act.

The approval of establishment for processing & packing of milk products for exports is mandatory under the Export of Milk Products (Quality Control, Inspection and Monitoring) Rules, 2020. The Export Inspection Agency issues a 'Certificate for Export' for every consignment of milk products under the Export of Milk Products (Quality Control, Inspection and Monitoring) Rules, 2020. The permission to export the milk products to "European Union" is granted only after permission of Export Inspection Council of India in this regard.

Export of Milk Products (Quality Control, Inspection and Monitoring) Rules, 2020 (the "Export of Milk Products Rules")

The Export of Milk Products Rules was framed under section 17 of the Export (Quality Control and Inspection) Act, 1963 and supersedes the Export of Milk Products (Quality Control, Inspection and Monitoring) Rules, 2000. The Export of Milk Products Rules prohibits the export in the course of international trade of milk and milk products unless it conforms to the standards applicable to it. A standing committee under the Chairman, Export Inspection Council ("EIC") has been set up to formulate the standards. The consignment has to be mandatorily accompanied by a certificate of export worthiness. This certificate will be issued by EIC and will be valid for a period of three years.

The Agricultural and Processed Foods Products Export Development Authority Act, 1985 (the "APEDA Act")

The APEDA Act provides for establishment of Agricultural and Processed Food Products Export Development Authority (the "APEDA") for the development and promotion of export of certain agriculture and processed food products. Persons exporting any one or more of the products specified in the schedules to the APEDA Act are required to be registered under the APEDA Act and are required to adhere to specified standards and specifications. The APEDA Act provides for imprisonment and monetary penalties for breach of its provisions.

Further, the Agricultural and Processed Food Products Export Development Authority Rules, 1986 have been framed for effective implementation of the APEDA Act and provides for the application, grant and cancellation of registration to be obtained by exporters of agricultural produce.

Bureau of Indian Standards Act, 1986 (the "BIS Act")

The BIS Act provides for the establishment of a bureau for the standardisation, marking and quality certification of goods. The BIS Act provides for the functions of the Bureau of Indian Standards which includes, among others (a) recognize as an Indian standard, any standard established for any article or process by any other institution in India or elsewhere; (b) specify a standard mark to be called the, Bureau of Indian Standards Certification Mark, which shall be of such design and contain such particulars as may be prescribed to represent a particular Indian standard; and (c) make such inspection and take such samples of any material or substance as may be necessary to see whether any article or process in relation to which the standard mark has been used conforms to the Indian Standard or whether the standard mark has been improperly used in relation to any article or process with or without a license.

Consumer Protection Act, 2019 ("CPA") and rules framed thereunder

The CPA, which repeals the Consumer Protection Act, 1986, was enacted to provide simpler and quicker access to redress consumer grievances. It seeks to protect and promote the interests of consumers against deficiencies and defects in goods or services and secure the rights of a consumer against unfair trade practices, which may be practiced by manufacturers, service providers and traders. Further, the definition of "consumer" has been expanded under the CPA to include persons engaged in online and offline transactions through electronic means or by tele-shopping, or direct-selling or multi-level marketing.

In line with the CPA, the Ministry of Consumer Affairs, Food and Public Distribution, Government of India has also notified the Consumer Protection (E-Commerce) Rules, 2020 ("E-Commerce Rules") which provides a framework to regulate the marketing, sale and purchase of goods and services online. The E-Commerce Rules govern e-commerce entities which own, operate, or manage, a digital or electronic facility or platform for electronic commerce.

Sale of Goods Act, 1930 (the "Sale of Goods Act")

The Sale of Goods Act governs contracts relating to sale of goods in India. The contracts for sale of goods are subject to the general principles of the law relating to contracts. A contract of sale may be an absolute one or based on certain conditions. The Sale of Goods Act contains provisions in relation to the essential aspects of such contracts, including the transfer of ownership of the goods, delivery of goods, rights and duties of the buyer and seller, remedies for breach of contract and the conditions and warranties implied under a contract for sale of goods.

The Information Technology Act, 2000 (the "IT Act") and the rules made thereunder

The IT Act seeks to: (i) provide legal recognition to transactions carried out by various means of electronic data interchange and other means of electronic communication, commonly referred to as "electronic commerce", involving use of alternatives to paper-based methods of communication and storage of information; (ii) facilitate electronic filing of documents; and (iii) create a mechanism for the authentication of electronic documentation through digital signatures. The IT Act provides for extraterritorial jurisdiction over any offence or contravention under the IT Act committed outside India by any person, irrespective of their nationality, if the act or conduct constituting the offence or contravention involves a computer, computer system or computer network located in India. The IT Act also facilitates electronic commerce by recognizing contracts concluded through electronic means, protects intermediaries in respect of third-party information liability and subjects us to civil liability for failure to protect sensitive personal data.

Labour Law Legislations

The employment of workers, depending on the nature of activity, is regulated by a wide variety of generally applicable labour laws, including the Payment of Wages Act, 1936, the Minimum Wages Act, 1948, the Employee's State Insurance Act, 1948, the Employees' Provident Funds and Miscellaneous Provisions Act, 1952, Payment of Gratuity Act, 1972, the Payment of Bonus Act, 1965, Contract Labour (Regulation and Abolition) Act, 1970, the Shops and Establishments Act, 1953, the Maternity Benefit Act, 1961 and the Sexual Harassment of Women at Workplace (Prevention, Prohibition and Redressal) Act, 2013.

In order to rationalize and reform labour laws in India, the Government has enacted the following codes:

- (a) Code on Wages, 2019, which regulates and amalgamates wage and bonus payments and subsumes four existing laws namely the Payment of Wages Act, 1936, the Minimum Wages Act, 1948, the Payment of Bonus Act, 1965 and the Equal Remuneration Act, 1976. It regulates, *inter alia*, the minimum wages payable to employees, the manner of payment and calculation of wages and the payment of bonus to employees.
- (b) **Industrial Relations Code, 2020**, which consolidates and amends laws relating to trade unions, the conditions of employment in industrial establishments and undertakings, and the investigation and settlement of industrial disputes. It subsumes the Trade Unions Act, 1926, the Industrial Employment (Standing Orders) Act, 1946 and the Industrial Disputes Act, 1947.
- (c) Code on Social Security, 2020, which amends and consolidates laws relating to social security, and subsumes various social security related legislations, *inter alia* including the Employee's State Insurance Act, 1948, the Employees' Provident Funds and Miscellaneous Provisions Act, 1952, the Maternity Benefit Act, 1961 and the Payment of Gratuity Act, 1972. It governs the constitution and functioning of social security

organisations such as the Employee's Provident Fund and the Employee's State Insurance Corporation, regulates the payment of gratuity, the provision of maternity benefits and compensation in the event of accidents that employees may suffer, among others.

(d) **The Occupational Safety, Health and Working Conditions Code, 2020**, consolidates and amends the laws regulating the occupational safety and health and working conditions of the persons employed in an establishment. It replaces 13 old central labour laws including the Contract Labour (Regulation and Abolition) Act, 1970 and received the presidential assent on September 28, 2020.

These provisions of these codes shall become effective on the day that the Government shall notify for this purpose.

Factories Act, 1948 (the "Factories Act")

The Factories Act defines a "factory" to cover any premises which employs 10 or more workers and in which manufacturing process is carried on with the aid of power and any premises where there are at least 20 workers, even while there may not be an electrically aided manufacturing process being carried on. State Governments have the authority to formulate rules in respect of matters such as prior submission of plans and their approval for the establishment of factories and registration and licensing of factories. The Factories Act provides that the person who has ultimate control over the affairs of the factory and in the case of a company, any one of the directors, must ensure the health, safety and welfare of all workers. It provides such safeguards of workers in the factories as well as offers protection to the exploited workers and improve their working conditions.

Shops and Establishments Acts of various States

Under the provisions of local shops and establishments legislations applicable in the states in which such establishments are set up, establishments are required to be registered. Such legislations regulate the working and employment conditions of the workers employed in shops and establishments including commercial establishments and provide for fixation of working hours, rest intervals, overtime, holidays, leave, termination of service, maintenance of shops and establishments and other rights and obligations of the employers and employees. Our offices, stores, warehouses and distribution centres have to be registered under the shops and establishments legislations of the states where they are located.

Intellectual Property

Certain laws relating to intellectual property rights applicable to us are as follows:

The Trade Marks Act, 1999 ("Trade Marks Act")

The Trade Marks Act governs the law pertaining to the protection of trademarks in India. It provides for the application and registration of trademarks in India for granting exclusive rights to marks such as a brand, label and heading and obtaining relief in case of infringement. Once a mark is registered, it is valid in India only for a period of 10 years and can be renewed from time to time in perpetuity. The Trade Marks Act also prohibits any registration of deceptively similar trademarks or compounds, among others. It also provides for infringement, falsifying and falsely applying for trademarks.

The Copyright Act, 1957 ("Copyright Act")

The Copyright Act serves to create property rights for certain kinds of intellectual property, generally called works of authorship. The intellectual property protected under the Copyright Act includes copyrights subsisting in original literary, dramatic, musical or artistic works, cinematograph films, and sound recordings, including computer programmes, tables and compilations including computer databases. While copyright registration is not a prerequisite for acquiring or enforcing a copyright in an otherwise copyrightable work, registration under the Copyright Act acts as prima facie evidence of the particulars entered therein and may help expedite infringement proceedings and reduce delay caused due to evidentiary considerations. Upon registration, the copyright protection for a work exists for a period of 60 years following the demise of the author. Reproduction of a copyrighted work for sale or hire and issuing of copies to the public, among others, without consent of the owner of the copyright are acts which expressly amount to an infringement of copyright.

Environmental Laws

The Environment (Protection) Act, 1986 ("EPA")

The EPA has been enacted for the protection and improvement of the environment. It stipulates that no person carrying on any industry, operation or process shall discharge or emit or permit to be discharged or emitted any environmental pollutant in excess of such standards as may be prescribed. Further, no person shall handle or cause to be handled any hazardous substance except in accordance with such procedure and after complying with such safeguards as may be prescribed. The EPA empowers the Central Government to take all measures necessary to protect and improve the environment such as laying down standards for emission or discharge of pollutants, providing for restrictions regarding areas where industries may operate and generally to curb environmental pollution. Penalties for violation of the EPA include fines up to ₹100,000 or imprisonment of up to five years, or both.

Water (Prevention and Control of Pollution) Act, 1974 ("Water Act")

The Water Act aims to prevent and control water pollution as well as restore water quality by establishing and empowering the relevant state pollution control boards. Under the Water Act, any individual, industry or institution discharging industrial or domestic waste into water must obtain the consent of the relevant state pollution control board, which is empowered to establish standards and conditions that are required to be complied with.

Air (Prevention and Control of Pollution) Act, 1981 ("Air Act")

Under the Air Act, the relevant state pollution control board may inspect any industrial plant or manufacturing process and give orders, as it may deem fit, for the prevention, control and abatement of air pollution. Further, industrial plants and manufacturing processes are required to adhere to the standards for emission of air pollutants laid down by the relevant state pollution control board, in consultation with the Central Pollution Control Board. The relevant state pollution control board is also empowered to declare air pollution control areas. Additionally, consent of the state pollution control board is required prior to establishing and operating an industrial plant. The consent by the state pollution control board may contain provisions regarding installation of pollution control equipment and the quantity of emissions permitted at the industrial plant.

Hazardous and Other Wastes (Management and Transboundary Movement) Rules, 2016

Hazardous and Other Wastes (Management and Transboundary Movement) Rules, 2016, requires that every occupier of a facility who is engaged in handling of 'hazardous waste' and other wastes to obtain an authorization from the respective pollution control board. It places an obligation on the occupier to prevent, minimize, reuse, recycle, recover, utilize including co-processing, and safe disposal of the waste. It also makes the occupier responsible for safe and environmentally sound management of hazardous and other wastes. It makes the occupier liable for damages caused to environment or third parties. It also prescribes financial penalties for violation of provisions of the rules.

Foreign Investment Regulations

Foreign investment in India is governed by the provisions of Foreign Exchange Management Act, 1999 ("FEMA") along with the rules, regulations and notifications made by the Reserve Bank of India thereunder, and the consolidated FDI Policy ("FDI Policy") issued by the Department of Industrial Policy and Promotion, Ministry of Commerce and Industry, Government of India from time to time. Under the current FDI Policy (effective from October 15, 2020), foreign direct investment in companies engaged in the manufacturing sector is permitted up to 100% of the paid-up share capital of such company under the automatic route, i.e. without requiring prior government approval, subject to compliance with certain prescribed pricing guidelines and reporting requirements.

Foreign Trade (Development and Regulation) Act, 1992 ("FTA")

In India, the main legislation concerning foreign trade is the FTA. The FTA read along with relevant rules provides for the development and regulation of foreign trade by facilitating imports into, and augmenting exports from, India and for matters connected therewith or incidental thereto.

As per the provisions of the Act, the Government:- (i) may make provisions for facilitating and controlling foreign trade; (ii) may prohibit, restrict and regulate exports and imports, in all or specified cases as well as subject them to exceptions, if any; (iii) is authorized to formulate and announce an export and import policy and also amend the same from time to time, by notification in the Official Gazette; (iv) is also authorized to appoint a Director General of Foreign Trade for the purpose of the Act, including formulation and implementation of the Export-Import (EXIM) Policy.

FTA read with the Indian foreign trade policy provides that no export or import can be made by a company without an importer-exporter code number unless such company is specifically exempt. An application for an importer exporter code number has to be made to the office of the Joint Director General of Foreign Trade, Ministry of Commerce.

Other laws

In addition to the above, our Company is also required to comply with the provisions of the Companies Act and rules framed thereunder, tax related legislations and other applicable statutes imposed by the Centre or the State Government and authorities for our day-to-day business and operations.

HISTORY AND CERTAIN CORPORATE MATTERS

Brief history of our Company

Our Company was originally incorporated as "Shivdeep Industries Limited" as a public limited company under the Companies Act, 1956 at Bikaner, pursuant to a certificate of incorporation dated October 6, 1995 issued by the RoC and received a certificate of commencement of business from the RoC on October 27, 1995, following our conversion from the erstwhile partnership firm, "Shivdeep Food Products" to "Shivdeep Industries Limited". Subsequently, the name of our Company was changed from "Shivdeep Industries Limited" to "Bikaji Foods International Limited", to reflect the name of the brand in the name of the Company, pursuant to the Shareholders' resolution dated September 8, 2011 and a fresh certificate of incorporation issued by RoC recording the change in name was issued on October 5, 2011.

Change in the Registered Office

The details of the change in our registered office since incorporation are detailed below:

Effective date of change	Details of Change	Reason(s) for change
April 1, 2012	The registered office of our Company was changed from 196-197, Bichwal Industrial Area, Bikaner – 334 006, Rajasthan, India to F 196-199, F 178 & E 188, Bichhwal Industrial Area, Bikaner – 334 006, Rajasthan, India	Administrative convenience and to include additional factory areas in the registered office address of the Company.

Main Objects of our Company

The main objects contained in the Memorandum of Association of our Company are as mentioned below:

- 1. "On conversion of the partnership firm into a company limited by shares under these presents to acquire by operation of Law under part IX of the Companies Act, 1956 as going concern and continue the partnership business now being carried on under the name and style of SHIVDEEP INDUSTRIES including all its assets movable and immovable, rights debts and liabilities in connection therewith.
- 2. To manufacture and deal in Bhujia, Namkeen, Papad, deshi sweet meats, residuary snacks, rasgulla, food products, bakery products; biscuits, confectioneries, edible oils, pulses, cereals and their products, tinning of food stuffs, fruits, vegetable, pickles, cold drinks, all kinds of sharbat, syrups, thandai, soft drinks, squashes, ketchup, soda and spices and condiments etc.
- 3. To purchase, acquire, take on lease or in exchange or in any other lawful manner any area land, building structures and to turn the same into account develop the same and sale or dispose of or maintain the same and to build township, markets or other buildings on conveniences thereon and to equip the same or any part thereof with all or any amenities or conveniences, drainage facility, electric, telegraphic, telephonic, television installations and to deal with the same in any manner whatsoever.
- 4. To amalgamate, merge or acquire the running business of the companies incorporated under companies act, 1956 namely M/s Shivdeep Food Products Private Limited and Bikaji Foods Private Limited directly to the benefit of the company.
- 5. To carry on the business as manufacturers, developers, assemblers, dealers, importers, exporters, traders, purchasers, sellers, hire purchasers, hires, repairs, of power generating, and distributing plants, equipment, operating specially using power from renewable energy sources such as solar, wind, biogas, solar products like solar penal, solar lights, solar cookers, solar geysers and all other products which may come out of research and to carry on the business as to do research and development, data collection, analysis, publishing of research and study material, efficient supply of quality inputs and technical guidance Customized Training & Development solutions in the field of solar energy and solar products.
- 6. To do Research, design and develop the concept in the field of renewable energy, patenting and publishing the novel concept design, develop and manufacture the innovative energy generation and consumption products, design develop and install on-grid or off-grid power plants using renewable energy sources, become the intermediate party of the energy generation, conversion and effective consumption products in the form of dealers/distributors/franchisee/importers/exporters design, develop and construct the energy

efficient buildings and architecture, provide training, workshop and seminars provide consultancy for the energy generation and efficient consumption of the energy, market analysis and preparing reports "

The main objects as contained in the Memorandum of Association enables our Company to carry on the business presently being carried out.

Amendments to our Memorandum of Association

The following amendments have been made to our Memorandum of Association in the 10 years preceding the date of this Draft Red Herring Prospectus:

Date of Shareholders' Resolution	Particulars		
March 15, 2013	Clause III A of the main objects of our Memorandum of Association was amended to reflect the changes in the main objects by addition of the following sub-clauses 5 and 6 after sub-clause 4: "5. To carry on the business as manufacturers, developers, assemblers, dealers, importers, exporters, traders, purchasers, sellers, hire purchasers, hires, repairs, of power generating, and distributing plants, equipment, operating specially using power from renewable energy sources such as solar, wind, biogas, solar products like solar penal, solar lights, solar cookers, solar geysers and all other products which may come out of research and to carry on the business as to do research and development, data collection, analysis, publishing of research and study material, efficient supply of quality inputs and technical guidance Customized Training & Development solutions in the field of solar energy and solar products. 6. To do Research, design and develop the concept in the field of renewable energy, patenting and publishing the novel concept design, develop and manufacture the innovative energy generation and consumption products, design develop and install ongrid or off-grid power plants using renewable energy sources, become the intermediate party of the energy generation, conversion and effective consumption products in the form of dealers/distributors/franchisee/importers/exporters design, develop and construct the energy efficient buildings and architecture, provide training, workshop and seminars provide consultancy for the energy generation and efficient consumption of the energy, market analysis and preparing reports."		
November 30, 2013	Clause V of our Memorandum of Association was amended to reflect the increase in the authorised share capital of our Company from ₹ 210,000,000 comprising of 21,000,000 equity shares of ₹ 10 each to ₹ 250,000,000 comprising of 25,000,000 equity shares of ₹ 10 each.		
October 22, 2021	Clause V of our Memorandum of Association was amended to reflect the increase in the authorised share capital of our Company from ₹ 250,000,000 comprising of 25,000,000 equity shares of ₹ 10 each to ₹ 300,000,000 comprising of 30,000,000 equity shares of ₹ 10 each.		
October 22, 2021	Clause V of our Memorandum of Association was amended to reflect the sub-division of 30,000,000 equity shares of ₹ 10 each to 300,000,000 Equity Shares of ₹1 each.		

Major events and milestones of our Company

The table below sets forth the key events and milestones in the history of our Company:

Calendar year	Particulars	
1986	Establishment of co-partnership business under the name and style of Shivdeep Food Products	
1993	Inception of the brand "Bikaji"	
1994	Initiated exports to UAE	
1995	Conversion of Shivdeep Food Products (partnership) to a public limited company	
1996	Initiated exports to Australia	
2006	Amalgamation of four group companies, i.e., Bikaji Foods Private Limited, Shivdeep Food Products Private Limited, Bikaji Marketing Limited, and Dipu's Foods Private Limited with our	
	Company for consolidate business.	
2008	2008 Opened its first restaurant Bikaji Food Junxon in Mumbai	
2014	Raised funds through private equity investment from India 2020 Maharaja, Limited	
2016	Commissioned new facility at Karni Industrial Area, Bikaner	

Calendar year	Particulars	
2018	Raised funds through private equity by a mix of primary and secondary investment from IIFL	
2019	Appointment of Amitabh Bachchan as the brand ambassador of Bikaji	
2021	Acquired Petunt Food Processors Private Limited	
2021	Raised funds through private equity investment from Lighthouse India Fund III, Limited	

Awards, accreditations or recognitions

Our Company has received the following awards, accreditation and recognitions:

Year of award	Awards, Accreditations and Recognitions	
2008	Rajasthan State Award for Export Excellence	
2009	Government of Rajasthan State Award for Export Excellence	

Our Holding Company

As on the date of this Draft Red Herring Prospectus, our Company does not have a holding company.

Our Subsidiary, associates or joint ventures

As on the date of this Draft Red Herring Prospectus, our Company does not have any joint venture or associates. Our Company had a subsidiary, Bikaji Foods (London) Limited, which was dissolved on July 20, 2021.

As on the date of this Draft Red Herring Prospectus, our Company has one subsidiary, Petunt Food Processors Private Limited ("PFPPL"), which was acquired by our Company pursuant to the share purchase agreement dated February 3, 2021. For further details, see "-Details regarding material acquisition or divestment of business/undertakings, mergers and amalgamations or any revaluation of assets, in the last 10 years" on page 170. The details of PFPPL are as set forth below:

Corporate Information

PFPPL was incorporated as a private limited company on September 14, 2017 under the Companies Act, 2013. Its CIN is U15549KA2017PTC106402 and its registered office is situated at Vasanthanarasapura Industrial Area, Phase III, Kora Hobli, Tumakuru (Tumkur) – 572 138, Karnataka, India.

Nature of Business

PFPPL is currently engaged in the business of manufacturing, processing, preparing, preserving, refining, buying, selling, packing, re-packing, labeling, sorting, grading directly or sub-contracting and otherwise dealing in any manner in all type of food and food related products including cereals, spices, masalas, beverages, vegetables, fruits, edibles, vegetarian and non-vegetarian food products, dairy products, milk products, frozen foods, packed food, canned or tinned convenience foods, ready to eat foods and processed foods of all kind and every description, all kind of fast moving consumer goods and products and providing or availing incidental and ancillary services and in relation thereto construct, build, establish, erect, promote, undertake, acquire, own, operate, transport, equip, manage, renovate, reconstruct, develop, set up, turn to account, maintain, keep, operate and run or engage into multiple food processing units, establishments, factories and to act as buyer, seller, stockiest, distributor, dealer, importer, exporter, labeler, packer, service provider, contract manufacturer, warehouser or otherwise, within and outside India.

Capital Structure

The capital structure of PFPPL as on the date of this Draft Red Herring Prospectus is as follows:

Particulars	No. of equity shares of face value of ₹10 each
Authorised share capital	8,000,000
Issued, subscribed and paid-up share capital	7,378,098

Shareholding Pattern

The shareholding pattern of PFPPL as on the date of this Draft Red Herring Prospectus is as follows:

Sr. No.	Name of the shareholder	Number of equity shares (of ₹ 10 each) held	Percentage of total capital (%)
1.	Bikaji Foods International Limited	3,779,100	51.22
2.	Vishrut Rangwala	1,861,625	25.23
3.	Dolphin Communications Private Limited	770,715	10.45
4.	Sulabh Bhandari	428,500	5.81
5.	Leela Bhandari	268,158	3.63
6.	Sudhir Bhandari	245,000	3.32
7.	Siddharth Bhandari	20,000	0.27
8.	Vikas Pincha	5,000	0.07
Total		7,378,098	100.00

Accumulated profits or losses

As on the date of this Draft Red Herring Prospectus, there are no accumulated profits or losses of PFPPL which have not been accounted for by our Company in the Restated Financial Information.

Time/cost overrun

Our Company has not experienced any time or cost overruns in respect of our business operations, as at the date of this Draft Red Herring Prospectus.

Launch of key products or services, capacity/ facility creation, location of our plants and entry into new geographies or exit from existing markets

For details of key products or services launched by our Company, capacity/ facility creation, location of our plants and entry into new geographies or exit from existing markets, see "Our Business" on page 133.

Defaults or rescheduling/restructuring of borrowings with financial institutions/banks

Our Company has not defaulted on repayment of any loan availed from any banks or financial institutions. The tenure of repayment of any loan availed by our Company from banks or financial institutions has not been rescheduled or restructured.

Details regarding material acquisition or divestment of business/undertakings, mergers and amalgamations or any revaluation of assets, in the last 10 years

Except as mentioned below, our Company has not acquired or divested any material business or undertaking, and has not undertaken any material merger, demerger or amalgamation or revaluation of assets in the 10 years immediately preceding the date of this Draft Red Herring Prospectus.

Share Purchase Agreement dated February 3, 2021 amongst Nice Texcot Trading and Agency Private Limited, Petunt Food Processors Private Limited and our Company ("SPA")

Nice Texcot Trading and Agency Private Limited ("Seller"), Petunt Food Processors Private Limited ("Company") and our Company ("Buyer") entered into this SPA for purchase of 3,779,100 equity shares of the Company, along with the board and management control of the Company, for a total consideration of ₹ 11,800,000, constituting 51.22% of the entire issued, subscribed, paid-up and allotted share capital of the Company. Subsequently, Petunt Food Processors Private Limited became a subsidiary of our Company with effect from February 3, 2021.

Financial and/or Strategic Partners

Our Company does not have any financial and/or strategic partners as of the date of this Draft Red Herring Prospectus.

Details of subsisting shareholders' agreements

Except as disclosed below, as on the date of this Draft Red Herring Prospectus, there are no other subsisting shareholders' agreements amongst our Shareholders *vis-a-vis* our Company, which our Company is aware of:

Share Subscription, Share Purchase and Shareholders' Agreement dated May 7, 2018 amongst Shiv Ratan Agarwal, Deepak Agarwal, Shiv Ratan Agarwal (HUF), Sushila Devi Agarwal, Deepak Agarwal (HUF), Pratishtha Agarwal, Sahnvi Agarwal, our Company, India 2020 Maharaja, Limited, India 2020 Fund II Limited, Intensive Softshare Private Limited, IIFL Special Opportunities Fund, IIFL Special Opportunities Fund - Series 2, IIFL Special Opportunities Fund - Series 3, IIFL Special Opportunities Fund - Series 4, IIFL Special Opportunities Fund - Series 5, IIFL Special Opportunities Fund - Series 6 and IIFL Special Opportunities Fund - Series 7 ("Shareholders Agreement"), read with DOA I, DOA II, DOA III, and DOA IV, (together with the Shareholders Agreement, the "Agreement"), along with amendment agreement dated February 11, 2022 to the Shareholders Agreement amongst Shiv Ratan Agarwal, Deepak Agarwal, Shiv Ratan Agarwal (HUF), Sushila Devi Agarwal, Deepak Agarwal (HUF), Pratishtha Agarwal, Sahnyi Agarwal, our Company, India 2020 Maharaja, Limited, India 2020 Fund II Limited, Intensive Softshare Private Limited, IIFL Special Opportunities Fund, IIFL Special Opportunities Fund - Series 2, IIFL Special Opportunities Fund - Series 3, IIFL Special Opportunities Fund - Series 4, IIFL Special Opportunities Fund - Series 5, IIFL Special Opportunities Fund - Series 6 and IIFL Special Opportunities Fund - Series 7, Lighthouse India Fund III, Limited, Lighthouse India III Employee Trust, Axis New Opportunities AIF-I and Avendus Future Leaders Fund I ("Amendment Agreement")

Shiv Ratan Agarwal, Deepak Agarwal, Shiv Ratan Agarwal (HUF), Sushila Devi Agarwal, Deepak Agarwal (HUF), Pratishtha Agarwal, Sahnvi Agarwal (Shiv Ratan Agarwal, Deepak Agarwal, Shiv Ratan Agarwal (HUF) and Deepak Agarwal (HUF) together, the "Promoters" and Sushila Devi Agarwal, Pratishtha Agarwal and Sahnvi Agarwal together, the "Promoter Family Members"), India 2020 Maharaja, Limited ("Investor1"), India 2020 Fund II Limited ("Investor1- Parent"), Intensive Softshare Private Limited ("Other Shareholder"), IIFL Special Opportunities Fund, IIFL Special Opportunities Fund – Series 2, IIFL Special Opportunities Fund – Series 3, IIFL Special Opportunities Fund - Series 4, IIFL Special Opportunities Fund - Series 5, IIFL Special Opportunities Fund - Series 6 and IIFL Special Opportunities Fund - Series 7 (IIFL Special Opportunities Fund and IIFL Special Opportunities Fund - Series 2-7 together referred to as, "Investor2") have entered into the Shareholders Agreement inter alia, for (a) private placement of 971,895 equity shares to Investor2 (b) purchase of 1,027,661 equity shares by Investor2 in aggregate from Investor1, Other Shareholder, Shiv Ratan Agarwal and Deepak Agarwal; and (c) recording their rights and obligations with regard to the business relation between them inter-se to the extent related to the Company. As per the terms of the Shareholders Agreement, the Investor1 and Investor 2 have information rights and are entitled to receive from the Company, inter alia information in relation to financial statements, material litigation, annual budget etc. Pursuant to the terms of the Shareholders Agreement, the Investor1 and Investor2 (together, the "Investors") are entitled to appoint one director each on the board of the Company as long as the Investor1 and Investor2 hold at least 972,559 equity shares and 666,519 equity shares of the Company (adjusted for bonus and/or stock-split etc), respectively ("Threshold Stake"). Further, so long as the Investors hold the Threshold Stake and without prejudice to their right to appoint one director each on the Board, the Investors shall also have the right to appoint an observer to the Board ("Observer"). However, the Observer shall not be entitled to vote or discuss any matter at any meetings of the Board or committee thereof or at any meetings of the Shareholders. After the successful completion of the initial public offering and until the Investor1 first ceases to hold the securities in the Company above the Threshold Stake, the Investor1 will retain its right to appoint one nominee on the Board of the Company.

As per the terms of the Shareholders Agreement, the Company is required to obtain written consent of:

- (i) Investor1 for matters that are considered Investor1 reserved matters under the Shareholders Agreement, *inter alia*, amalgamation, merger, demerger, spin off, consolidation, divestment, any amendment, alteration, repeal or addition to any provisions of the charter documents or any action that may alter or change the designations, powers, rights, preferences or privileges, or the qualifications, limitations or restrictions of any securities of the Company, any creation, authorisation (by reclassification, stock-splits or otherwise), issue any security other than as required under the Shareholders Agreement, any change, sale or pledge of the 'Bikaji' brand, trademarks of the Company, any decision with respect to an initial public offering, etc.; and
- (ii) Investor2 for matters that are considered Investor2 reserved matters under the Shareholders Agreement, *inter alia*, payment of any dividend, either in cash, property or any securities of the company or otherwise exceeding 20% of the face value, amalgamation, merger, acquisition, demerger, spin off, consolidation,

divestment or any arrangement that results in change of control or entering into new business ventures by the Company, any change in the capital table/structure of the Company including issue of employees stock option plans, new encumbrances and/or guarantees other than initial public offering, any approval of, or amendment to the annual budget of the Company exceeding 20% of the face value, any transfer of the 'Bikaji' brand, trademarks, service marks and/or any other intellectual property rights of the Company, any change in the board composition, etc.

Further, as per the terms of the Shareholders Agreement, the Investors are entitled to certain tag-along rights and the Investors, each of the Promoter and Promoter Group Shareholders and the Other Shareholder are entitled to certain pre-emptive rights in proportion to their respective shareholding in our Company. Further, there are certain restrictions on the transfer of the shareholding of the Promoter and Promoter Group Shareholders as long as the Investors hold the Threshold Stake in our Company. Pursuant to the Shareholders Agreement, our Company shall cause an initial public offering for the equity shares of the Company, by May 15, 2021 or such later date as may be mutually agreed between the parties at a valuation as agreed between the parties.

Subsequently, our Company entered into (i) DOA I to include Avendus Future Leaders Fund I, Avendus Capital Private Limited as parties to the Shareholders Agreement pursuant to their purchase of 139,396 and 16,209 equity shares, respectively, of our Company; (ii) DOA II to include Axis New Opportunities AIF-I as parties to the Shareholders Agreement pursuant to its purchase of 259,343 equity shares of our Company; (iii) DOA III to include Amit Agarwal, Anurag Mundhra HUF, Saurabh Mundhra HUF, Rikhab Jalori, Kriti Garg, Shilpi Devi Goyal, Nikita Goyal, Khushboo Vivek Modi, Anita Agarwal, Kirti Jain, Ruchi Diwakar, Arvind Bansal, Vineet Jain, S L Chokhany Traders Company Private Limited, Ruchi Agarwal, Anuj Pansari, Neelu Agarwal, Reshu Agarwal, Hari Om Agarwal, Vikash Kishanlal Bansal, Sharad Kishanlal Bansal, Sudhir Bhandari, Sudha Ashok Bhandari, Rajudevi G Jhawar and Babita Dilip Bohra as parties to the Shareholders Agreement pursuant to their purchase of 48,170 equity shares of our Company and (iv) DOA IV to include Lighthouse India Fund III, Limited ("Investor 5A") and Lighthouse India III Employee Trust ("Investor 5B", and together with Investor5A, the "Investor5") as parties to the Shareholders Agreement, Investor5 had been granted certain rights under the Shareholders Agreement, including the right to appoint one investor director jointly with Investor1 so long as the Investor1 and Investor5 collectively held at least 4% of the share capital of the Company as on the date of the execution of the DOA IV.

Pursuant to the Amendment Agreement, the parties have agreed to (i) amend certain terms of the Shareholders Agreement in terms of the provisions mentioned in the Amendment Agreement; (ii) waive certain rights and consent to certain matters under the Shareholders Agreement from the execution date until the date of listing of the equity shares on Stock Exchanges pursuant to the initial public offering (the "Listing Date"); and (iii) terminate the Shareholders Agreement, in the manner set out in the Amendment Agreement, on and from the Listing Date. Further, as per the terms of the Amendment Agreement, each party (to the extent that such party is entitled to rights under the relevant Clause) agrees to waive its rights under the following provisions of the Shareholders Agreement, tag along right, exit rights, and rights and covenants of the Other Shareholder of the Shareholders Agreement, to the extent that the provisions of such clause shall not be required to be complied with in relation to the equity shares offered for sale and transfer by any party pursuant to the Offer for Sale component of the initial public offering or the offering of new equity shares pursuant to the initial public offering. Further, as long as the Investor1 continues to hold securities in the Company above the Threshold Stake, the Investor1 will retain its right to appoint one nominee director on the Board of the Company. This surviving right is subject to the approval of the Shareholders of the Company in the first general meeting convened after listing, in accordance with the applicable regulatory requirements. Pursuant to the sub-division of the Equity Shares of our Company, the Threshold Stake is 9,725,590 Equity Shares for Investor1.

Share Purchase Agreement dated May 23, 2019 amongst India 2020 Maharaja, Limited, Avendus Future Leaders Fund I and our Company (such agreement, the "SPA-I")

India 2020 Maharaja, Limited ("Seller"), Avendus Future Leaders Fund I ("Purchaser") and our Company entered into SPA-I for the purchase of 139,396 equity shares by the Purchaser from the Seller. Shiv Ratan Agarwal, Deepak Agarwal, Shiv Ratan Agarwal (HUF), Sushila Devi Agarwal, Deepak Agarwal (HUF), Pratishtha Agarwal, Sahnvi Agarwal have granted a written waiver waiving their right to purchase the equity shares under the provisions of the Shareholders Agreement.

Share Purchase Agreement dated May 23, 2019 amongst India 2020 Maharaja, Limited, Avendus Capital Private Limited and our Company (such agreement, the "SPA-II")

India 2020 Maharaja, Limited ("Seller"), Avendus Capital Private Limited ("Purchaser") and our Company entered into SPA-II for the purchase of 87,528 equity shares by the Purchaser from the Seller. Shiv Ratan Agarwal, Deepak Agarwal, Shiv Ratan Agarwal (HUF), Sushila Devi Agarwal, Deepak Agarwal (HUF), Pratishtha Agarwal, Sahnvi Agarwal have granted a written waiver waiving their right to purchase the equity shares under the provisions of the Shareholders Agreement.

Share Purchase Agreement dated May 23, 2019 amongst Intensive Softshare Private Limited, Avendus Future Leaders Fund I and our Company (such agreement, the "SPA-III")

Intensive Softshare Private Limited ("Seller"), Avendus Future Leaders Fund I ("Purchaser") and our Company entered into SPA-III for the purchase of 16,209 equity shares by the Purchaser from the Seller. Shiv Ratan Agarwal, Deepak Agarwal, Shiv Ratan Agarwal (HUF), Sushila Devi Agarwal, Deepak Agarwal (HUF), Pratishtha Agarwal, Sahnvi Agarwal have granted a written waiver waiving their right to purchase the equity shares under the provisions of the Shareholders Agreement.

Share Purchase Agreement dated October 1, 2019 amongst Intensive Softshare Private Limited, Axis New Opportunities AIF-I and our Company ("Share Purchase Agreement I")

Intensive Softshare Private Limited ("Seller"), Axis New Opportunities AIF-I ("Purchaser") and our Company entered into this Share Purchase Agreement I for the purchase of 162,089 equity shares by the Purchaser from the Seller. Shiv Ratan Agarwal, Deepak Agarwal, Shiv Ratan Agarwal (HUF), Sushila Devi Agarwal, Deepak Kumar Agarwal (HUF), Pratishtha Agarwal, Sahnvi Agarwal have granted a written waiver waiving their right to purchase the equity shares under the provisions of the Shareholders Agreement.

Share Purchase Agreement dated October 1, 2019 amongst Shiv Ratan Agarwal, Deepak Agarwal, Axis New Opportunities AIF-I and our Company ("Share Purchase Agreement II")

Shiv Ratan Agarwal ("Seller I"), Deepak Agarwal ("Seller II"), Axis New Opportunities AIF-I ("Purchaser") and our Company entered into this Share Purchase Agreement II for the purchase of 64,836 Seller I equity shares and 32,418 Seller II equity shares, aggregating to 97,254 equity shares by the Purchaser from the Seller. Shiv Ratan Agarwal, Deepak Agarwal, Shiv Ratan Agarwal (HUF), Sushila Devi Agarwal, Deepak Kumar Agarwal (HUF), Pratishtha Agarwal, Sahnvi Agarwal have granted a written waiver waiving their right to purchase the Equity Shares under the provisions of the Shareholders Agreement.

Share Subscription Agreement dated June 29, 2021 amongst Lighthouse India Fund III, Limited, Lighthouse India III Employee Trust and our Company ("Share Subscription Agreement")

Lighthouse India Fund III, Limited ("Investor 5A"), Lighthouse India III Employee Trust ("Investor 5B") (collectively referred to as "Investors") and our Company entered into this Share Subscription Agreement for investment in our Company by the Investors by subscribing to 674,207 equity shares by Investor 5A and 7,475 Equity Shares by Investor 5B.

Share Purchase Agreement dated February 28, 2020 amongst Intensive Softshare Private Limited, Axis New Opportunities AIF-I and our Company ("Share Purchase Agreement III")

Intensive Softshare Private Limited ("Seller"), Axis New Opportunities AIF-I ("Purchaser") and our Company entered into this Share Purchase Agreement III for the purchase of 114,416 equity shares by the Purchaser from the Seller. Shiv Ratan Agarwal, Deepak Agarwal, Shiv Ratan Agarwal (HUF), Sushila Devi Agarwal, Deepak Kumar Agarwal (HUF), Pratishtha Agarwal, Sahnvi Agarwal have granted a written waiver waiving their right to purchase the Equity Shares under the provisions of the Shareholders Agreement.

Share Purchase Agreement dated February 28, 2020 amongst India 2020 Maharaja, Limited, Axis New Opportunities AIF-I and our Company ("Share Purchase Agreement IV")

India 2020 Maharaja, Limited ("Seller"), Axis New Opportunities AIF-I ("Purchaser") and our Company entered into this Share Purchase Agreement IV for the purchase of 228,832 equity shares by the Purchaser from the Seller. Shiv Ratan Agarwal, Deepak Agarwal, Shiv Ratan Agarwal (HUF), Sushila Devi Agarwal, Deepak Kumar

Agarwal (HUF), Pratishtha Agarwal, Sahnvi Agarwal have granted a written waiver waiving their right to purchase the Equity Shares under the provisions of the Shareholders Agreement.

Other material agreements

Our Company has not entered into any subsisting material agreement, other than in the ordinary course of business.

Details of guarantees given to third parties by our Promoters, participating in the Offer for Sale

As on the date of this Draft Red Herring Prospectus, Shiv Ratan Agarwal and Deepak Agarwal, our Promoter Selling Shareholders, have issued the following guarantees to third parties. These guarantees are in the nature of personal guarantees and have been issued towards contractual obligations in respect of loans availed by our Company and our Subsidiary.

(in ₹ million)

	Name of lender	Name of borrower(s)	Type of borrowing	Amount outstanding as on September 30, 2021	Obligations on our Company	Consideration
ĺ	State Bank of	Bikaji Foods	Credit Facilities	793.28	N.A.	Nil
	India ⁽¹⁾	International	availed by the			
		Limited	Company			

As certified by M Surana & Company, Chartered Accountants, pursuant to their certificate dated February 22, 2022

The abovementioned guarantees are typically effective for a period till the underlying loan is repaid by the respective borrower. The financial implications in case of default by the relevant borrower would entitle the lenders to invoke the personal guarantees given by Shiv Ratan Agarwal and Deepak Agarwal to the extent of outstanding loan amount. For details of security provided by the borrowers, see, "Financial Indebtedness" on page 316.

Other confirmations

Neither our Promoters nor any of the Key Managerial Personnel, Directors or employees of our Company have entered into an agreement, either by themselves or on behalf of any other person, with any Shareholder or any other third party with regard to compensation or profit sharing in connection with the dealings of the securities of our Company.

Our Company has not entered into any other subsisting material agreement, other than in the ordinary course of business.

⁽¹⁾ This guarantee was issued by Shiv Ratan Agarwal and Deepak Agarwal, along with another member of the Promoter Group, Sushila Devi Agarwal.

OUR MANAGEMENT

Board of Directors

The Articles of Association of our Company require that the maximum number of Directors on our Board not exceed 12 Directors.

As on date of this Draft Red Herring Prospectus, our Board comprises of 10 Directors including three Executive Directors, two Nominee Directors, and five Independent Directors (including one woman Director). Our Company is in compliance with the corporate governance norms prescribed under the SEBI Listing Regulations and the Companies Act, 2013 in relation to the composition of our Board and constitution of committees thereof.

The following table sets forth the details of our Board as on the date of this Draft Red Herring Prospectus with SEBI:

Name, designation, date of birth, address, occupation, current term, period of directorship and DIN	Age (years)	Other directorships
Shiv Ratan Agarwal Designation: Chairman and Whole-time Director Date of birth: May 4, 1951 Address: Haldiram House, C-57, Sadul Gunj, Bikaner – 334 001, Rajasthan, India Occupation: Business Current term: With effect from September 1, 2021 to April 30, 2025. Liable to retire by rotation Period of directorship: Since incorporation of the Company DIN: 00192929 Deepak Agarwal Designation: Managing Director Date of birth: January 11, 1981 Address: Haldiram House, C-57, Sadul Gunj, Bikaner – 334 001, Rajasthan, India Occupation: Business Current term: With effect from September 1, 2021 to January 31, 2024. Liable to retire by rotation Period of directorship: Since January 25, 2002 DIN: 00192890	70	 Indian Companies Basant Vihar Hotels Private Limited; Beechhwal Eco-Friendly Foundation; and Mastkin Foods Private Limited. Foreign Companies Nil Basant Vihar Hotels Private Limited; Bikaji Mega Food Park Private Limited; Hanuman Agrofood Private Limited; Petunt Food Processors Private Limited; and Mastkin Foods Private Limited. Foreign Companies Nil
Shweta Agarwal Designation: Whole-time Director Date of birth: March 5, 1981 Address: Haldiram House, C-57, Sadul Gunj, Bikaner – 334 001, Rajasthan, India Occupation: Business	40	Indian Companies 1. Bikaji Mega Food Park Private Limited; and 2. Petunt Food Processors Private Limited. Foreign Companies Nil

Name, designation, date of birth, address, occupation, current term, period of directorship and DIN	Age (years)	Other directorships
Current term: For three years with effect from February 1, 2021. Liable to retire by rotation Period of directorship: Since November 20, 2006 DIN: 00619052 Sachin Kumar Bhartiya Designation: Non-Executive Director (Nominee of India 2020 Maharaja, Limited and Lighthouse India Fund III, Limited)	43	Indian Companies 1. Bombay Central Holdings and Trading Company Private Limited; 2. Dhanuka Agritech Limited;
Date of birth: March 1, 1978 Address: A-1504, Oberoi Woods, Mohan Gokhale Road, Goregaon East, Mumbai – 400 063, Maharashtra, India Occupation: Service Current term: Since April 11, 2014 Period of directorship: Since April 11, 2014 DIN: 02122147		 3. Indian Herbs Specialities Private Limited; 4. Lighthouse Advisors (India) Private Limited; 5. Ploutus Advisors India Private Limited; and 6. Stylam Industries Limited. Foreign Companies Nil
Anshuman Goenka	47	Indian Companies
Designation: Non-Executive Director (Nominee of IIFL Special Opportunities Funds) Date of birth: August 22, 1974 Address: D-0604, Ashok Garden, Tokersey Jivaraj Road, Sewri, Sewree, Mumbai – 400 015, Maharashtra, India Occupation: Service Current term: Since November 15, 2021 Period of directorship: Since November 15,2021 DIN: 02276712		 RN Chidakashi Technologies Private Limited; D2C Consulting Services Private Limited; Smart Express Private Limited; and Nephrocare Health Services Private Limited. Foreign Companies Nil
Siraj Azmat Chaudhry	55	Indian Companies
Designation: Independent Director Date of birth: January 8, 1967 Address: S-12 B, Windsor Court, Galleria, DLF-IV, Gurgaon – 122 009, Haryana, India Occupation: Business Current term: For a period of five years with effect from August 24, 2021 upto August 23, 2026. Period of directorship: Since August 24, 2021 DIN: 00161853		 Arboreal Bioinnovations Private Limited; Dhanuka Agritech Limited; Carrier Airconditioning and Refrigeration Limited; Jubilant Ingrevia Limited; National Collateral Management Services Limited; NCML Agribusiness Consultants Private Limited; NCML Mktyard Private Limited; Tata Coffee Limited; and Tata Consumer Products Limited. Foreign Companies Consolidated Coffee Inc; Eight O'Clock Holding Inc; and

Address: 501, Prakruti Apartment, Opposite Uma Bhavan, Bhatar Road, Surat – 395 017, Althan, Gujarat, India Occupation: Practising company secretary Current term: For five years with effect from December 8, 2021 DiN: 00159889 Pulkit Anilkumar Bachhawat Designation: Independent Director Date of birth: August 6, 1989 Address: B-13, Shyam Apartment Part-I, Behind Circuit House, Shahibaug, Ahmedabad – 380 004, Gujarat, India Occupation: Professional Current term: For five years with effect from December 8, 2021 DiN: 07685824 Nikhi Kishorchandra Vora Designation: Independent Director Date of birth: October 24, 1971 Address: 1002, Surya Towers, Nathalal Parekh Marg. Opposite Dom Bosco School, Matunga East, Mumbai – 400 019, Maharashtra, India Occupation: Business Current term: For five years with effect from December 8, 2021 DiN: 07685824 Nikhi Kishorchandra Vora Designation: Independent Director Date of birth: October 24, 1971 Address: 1002, Surya Towers, Nathalal Parekh Marg. Opposite Dom Bosco School, Matunga East, Mumbai – 400 019, Maharashtra, India Occupation: Business Current term: For five years with effect from December 8, 2021 DiN: 05014606	Name, designation, date of birth, address, occupation, current term, period of directorship and DIN	Age (years)	Other directorships
2. Shahlon Silk Industries Limited; 3. Shree Ambaji Fibres Private Limited and 4. Waaree Energies Limited. 5. Shree Ambaji Fibres Private Limited and 4. Waaree Energies Limited. 6. Waaree Energies Limited. 7. Waaree Energies Limited. 7. Waaree Energies Limited. 8. Shree Ambaji Fibres Private Limited and 4. Waaree Energies Limited. 8. Waaree Energies Limited. 9. Waaree Energies Limited. 9. Waaree Energies Limited. 1. Waaree Energies Limited. 9. Waaree Energies Limited. 1. Right Pillar Advisors Private Limited. 1. Hindustan Foods Limited; 2. Parag Milk Foods Limited; 3. Shree Ambaji Fibres Private Limited; 4. Waaree Energies Limited. 1. Right Pillar Advisors Private Limited; 1. Right Pillar Advisors Private Limited; 2. Parag Milk Foods Limited; 3. Shree Ambaji Fibres Private Limited; 4. Waaree Energies Limited. 5. Nil 6. Indian Companies 7. Right Pillar Advisors Private Limited; 7. Parag Milk Foods Limited; 7. Wahdam Teas Private Limited; 7. Wahdam Teas Private Limited; 7. Khanal Foods Private Limited; 8. Gooddet Enterprises Private Limited; 9. Fullifie Healthcare Private Limited; 10. Visage Lines Personal Care Private Limited; 11. Right Pillar Advisors Private Limited; 12. Wonderchef Home Appliances Private Limited; 13. Swmabhan Commerce Private Limited; 14. Wyhealthcare Technologies Private Limited; 15. Proficiency Learning Solutions Private Limited; 16. Proficiency Learning Solutions Private Limited; 17. Right Pillar Advisors Private Limited; 18. Wyhealthcare Technologies Private Limited; 19. Proficiency Learning Solutions Priv			Indian companies
Pulkit Anilkumar Bachhawat Designation: Independent Director Date of birth: August 6, 1989 Address: B-13, Shyam Apartment Part-I, Behind Circuit House, Shahibaug, Ahmedabad – 380 004, Gujarat, India Occupation: Professional Current term: For five years with effect from December 8, 2021 DIN: 07685824 Nikhil Kishorchandra Vora Designation: Independent Director Date of birth: October 24, 1971 Address: 1002, Surya Towers, Nathalal Parekh Marg. Opposite Don Bosco School, Matunga East, Mumbai – 400 019, Maharashtra, India Occupation: Business Current term: For five years with effect from December 8, 2021 DIN: 05014606 32 Indian Companies Foreign Companies Nil Foreign Companies Nil Indian Companies Nil Indian Companies Nil Indian Companies Nil Standar Companies Nil Foreign Companies Nil Indian Companies Nil Occupanies Nil Standar Companies Nil Indian Companies Nil Occupanies Nil Occupanies Indian Companies Nil Standar Companies Nil Indian Companies Nil Occupanies Indian Companies Nil Indian Companies Nil Occupanies Nil Occupanies Indian Companies	Date of birth: January 8, 1975 Address: 501, Prakruti Apartment, Opposite Uma Bhavan, Bhatar Road, Surat – 395 017, Althan, Gujarat, India Occupation: Practising company secretary Current term: For five years with effect from December 8, 2021 Period of directorship: Since December 8,2021		 Shahlon Silk Industries Limited; Shree Ambaji Fibres Private Limited; and Waaree Energies Limited. Foreign companies
### Date of birth: August 6, 1989 ### Address: B-13, Shyam Apartment Part-I, Behind Circuit House, Shahibaug, Ahmedabad – 380 004, Gujarat, India #### Occupation: Professional #### Current term: For five years with effect from December 8, 2021 ### Div. 07685824 **Nikhil Kishorchandra Vora ### Designation: Independent Director ### Date of birth: October 24, 1971 ### Address: 1002, Surya Towers, Nathalal Parekh Marg, Opposite Don Bosco School, Matunga East, Mumbai – 400 019, Maharashtra, India ### Occupation: Business ### Current term: For five years with effect from December 8, 2021 ### DIN: 05014606 ### Date of birth: October 24, 1971 ### Designation: Independent Director ### Designation: Independ		32	Indian Companies
Designation: Independent Director	Date of birth: August 6, 1989 Address: B-13, Shyam Apartment Part-I, Behind Circuit House, Shahibaug, Ahmedabad – 380 004, Gujarat, India Occupation: Professional Current term: For five years with effect from December 8, 2021 Period of directorship: Since December 8,2021		Foreign Companies
Designation: Independent Director Date of birth: October 24, 1971 Address: 1002, Surya Towers, Nathalal Parekh Marg, Opposite Don Bosco School, Matunga East, Mumbai – 400 019, Maharashtra, India Occupation: Business Current term: For five years with effect from December 8, 2021 DIN: 05014606 1. Hindustan Foods Limited; 2. Parag Milk Foods Limited; 3. JHS Svendgaard Laboratories Limited; 4. Vahdam Teas Private Limited; 5. VNF Ideas Private Limited; 6. Immaculatebites Private Limited; 7. Khanal Foods Private Limited; 8. Gooddot Enterprises Private Limited; 9. Fullife Healthcare Private Limited; 10. Visage Lines Personal Care Private Limited; 11. G S E-Commerce Private Limited; 12. Wonderchef Home Appliances Private Limited; 13. Swmabhan Commerce Private Limited; 14. Myhealthcare Technologies Private Limited; 15. Proficiency Learning Solutions Private Limited;		50	L. J C
17. Neemans Private Limited. Foreign Companies	Designation: Independent Director Date of birth: October 24, 1971 Address: 1002, Surya Towers, Nathalal Parekh Marg, Opposite Don Bosco School, Matunga East, Mumbai – 400 019, Maharashtra, India Occupation: Business Current term: For five years with effect from December 8, 2021 Period of directorship: Since December 8,2021	30	 Hindustan Foods Limited; Parag Milk Foods Limited; JHS Svendgaard Laboratories Limited; Vahdam Teas Private Limited; VNF Ideas Private Limited; Immaculatebites Private Limited; Khanal Foods Private Limited; Gooddot Enterprises Private Limited; Fullife Healthcare Private Limited; Visage Lines Personal Care Private Limited; G S E-Commerce Private Limited; Wonderchef Home Appliances Private Limited; Swmabhan Commerce Private Limited; Myhealthcare Technologies Private Limited; Proficiency Learning Solutions Private Limited; Soothe Healthcare Private Limited; and Neemans Private Limited.
Vipul PrakashNil54Indian Companies	Vipul Prakash	54	

Name, designation, date of birth, address, occupation, current term, period of directorship and DIN	Age (years)	Other directorships
Designation: Independent Director		Nil
Date of birth: January 19, 1968		Foreign Companies
Address: House no 402B Hamilton Court, DLF Phase 4, Galleria, Gurugram – 122 009, Haryana, India		Nil
Occupation: Employed		
Current term: For five years with effect from December 30, 2021		
Period of directorship: Since December 30, 2021		
DIN: 00380769		

Brief profiles of our Directors

Shiv Ratan Agarwal is the Chairman and Whole-time Director of our Company. He has been a director in our Company since its incorporation. He has not completed his formal education. He is currently serving as a director on the board of several companies, including Basant Vihar Hotels Private Limited and Mastkin Foods Private Limited. He has over 30 years of experience in the food industry, including ethnic snacks and sweets.

Deepak Agarwal is the Managing Director of our Company. He has been a director in our Company since January 25, 2002. He has completed a post graduate programme in management (family managed business) from S.P. Jain Institute of Management & Research, Mumbai. He is currently serving as a director on the board of several companies, including Hanuman Agrofood Private Limited, Petunt Food Processors Private Limited and Mastkin Foods Private Limited. He has approximately 20 years of experience in the food industry, including ethnic snacks and sweets.

Shweta Agarwal is the Whole-time Director of our Company. She has been a director in our Company since November 20, 2006. She holds a bachelor's degree in arts and a master's degree in arts (English) from Maharshi Dayanand Saraswati University, Ajmer. She is currently serving as a director on the board of Bikaji Mega Food Park Private Limited and Petunt Food Processors Private Limited. She has approximately 16 years of experience in the food industry, including ethnic snacks and sweets.

Sachin Kumar Bhartiya is a Non-Executive Director (*Nominee of India 2020 Maharaja*, *Limited and Lighthouse India Fund III*, *Limited*) of our Company and has been jointly nominated by India 2020 Maharaja, Limited and Lighthouse India Fund III, Limited, pursuant to the Shareholders Agreement and the subsequent DOA IV. He holds a bachelor's degree of commerce from the University of Calcutta. He has been a director in our Company since April 11, 2014. He is also a member of the Institute of Chartered Accountants of India. He is also one of the cofounders of Lighthouse Advisors India Private Limited, a private equity firm. He has over 13 years of experience in private equity and portfolio management services.

Anshuman Goenka is a Non-Executive Director (*Nominee of IIFL Special Opportunities Funds*) of our Company and has been nominated by IIFL Special Opportunities Funds, pursuant to the Shareholders Agreement. He has been a director in our Company Since November 15,2021. He holds a bachelor's degree in arts (honours course) from the University of Delhi. He has also completed a post graduate programme in management from the Indian School of Business. He also holds a master's degree in arts from the Wolfson College, University of Cambridge. Further, he has also been designated as a chartered financial analyst by the CFA Institute. In the past, he was associated with Investcorp India Asset Managers Private Limited, IDFC Alternatives Limited, Standard Chartered Bank, BCP Advisors Private Limited, Rabo Indian Finance Private Limited, The Boston Consulting Group (India) Private Limited, Accenture India Private Limited and Andersen Consulting Private Limited in various capacities. He has significant experience in private equity and banking sector.

Siraj Azmat Chaudhry is an Independent Director of our Company. He has been a director in our Company since August 24, 2021. He holds a bachelor's degree in commerce (honours course) from the University of Delhi and a master's degree of international business from the Indian Institute of Foreign Trade, New Delhi. In the past, he was associated with Cargill India Pvt. Ltd. in the capacity of business unit leader. Further, he has been awarded

with business leader with a vision award by FIIB in 2018, LMA pride of Uttar Pradesh award (agriculture) 2020 by the Lucknow Management Association, son of the soil award by Jaipuria Institute of Management, Lucknow in 2021 and global leader with a vision award by the Institute of Marketing and Management, New Delhi, in 2021. He has over 24 years of experience in agriculture and food processing industry.

Richa Manoj Goyal is an Independent Director of our Company. She holds a bachelor's degree in commerce from H.A. Commerce College, Gujarat University and a bachelor's degree in law from Gujarat University and is a member of the Institute of the Company Secretaries of India. She has been associated with our Company since December 8, 2021. She is a certified trademarks agent and is currently the proprietor of the law firm 'Richa Goyal and Associates'. She has approximately 20 years of experience in the field of trademark law, patent law, copyright law and other allied laws.

Pulkit Anilkumar Bachhawat is an Independent Director of our Company. He has been a director in our Company since December 8, 2021. He holds a bachelor's degree in commerce from the University of Mumbai. He is also a member of the Institute of Chartered Accountants of India. Further, he has also cleared all three levels of chartered financial analyst program by CFA Institute. He is the founder of Right Pillar Advisors Private Limited. In the past, he was associated with Intensive Fiscal Services Private Limited in the capacity of manager and senior manager. He has over 7 years of experience in investment banking, including private equity and venture capital.

Nikhil Kishorchandra Vora is an Independent Director of our Company. He has been a director in our Company since December 8, 2021. He holds a bachelor's degree in commerce from the R. A Podar College of Commerce and Economics, University of Mumbai. He is also a qualified cost and works accountant. He is the founder and chief executive officer of Sixth Sense Ventures Advisors LLP. He has significant experience in venture capital.

Vipul Prakash is an Independent Director of our Company. He has been a director in our Company since December 30, 2021. He holds a bachelor's degree of technology in mechanical engineering from the Indian Institute of Technology, Delhi. He also holds a post graduate diploma in management from the Indian Institute of Management, Ahmedabad. He is currently also associated with MakeMyTrip (India) Private Limited in the capacity of chief operating officer - India. In the past, he was associated with PepsiCo India Holdings Pvt. Ltd. in the capacity of marketing senior vice president- category beverages. He has over 23 years of experience in the field of operations and management.

Confirmations

None of our Directors is or was a director of any company listed on any stock exchange, whose shares have been or were suspended from being traded during the five years preceding the date of this Draft Red Herring Prospectus, during the term of his/her directorship in such company.

None of our Directors is, or was a director of any listed company, which has been or was delisted from any stock exchange, during the term of his/her directorship in such company.

No sum or consideration, either in cash or shares or in any other form have been paid or agreed to be paid to any of our Directors or to the firms, trusts or companies in which they have an interest in, by any person, either to induce any of our Directors to become or to help any of them qualify as a director, or otherwise for services rendered by them or by the firm, trust or company in which they are interested, in connection with the promotion or formation of our Company.

Further, none of our Directors have been identified as Wilful Defaulters or Fraudulent Borrowers as defined under the SEBI ICDR Regulations.

Relationships amongst our Directors

Except as disclosed below, none of our other Directors are related to each other:

S. No.	Name of Directors	Nature of Relationship
1.	Shiv Ratan Agarwal and Deepak Agarwal	Father and son
2.	Deepak Agarwal and Shweta Agarwal	Husband and wife
3.	Shiv Ratan Agarwal and Shweta Agarwal	Father-in-law and daughter-in-law

Arrangement or understanding with major Shareholders, customers, suppliers or others

Except Sachin Kumar Bhartiya and Anshuman Goenka, who have been appointed as Nominee Directors on our Board pursuant to the Share subscription, Share Purchase and Shareholders' Agreement ("Shareholders Agreement") dated May 7, 2018 entered amongst our Company, Shiv Ratan Agarwal, Deepak Agarwal, Shiv Ratan Agarwal (HUF), Sushila Devi Agarwal, Deepak Agarwal (HUF), Pratishtha Agarwal, Sahnvi Agarwal (Shiv Ratan Agarwal, Deepak Agarwal, Shiv Ratan Agarwal (HUF) and Deepak Agarwal (HUF) together, the "Promoters" and Sushila Devi Agarwal, Pratishtha Agarwal and Sahnvi Agarwal together, the "Promoter Family Members"), India 2020 Maharaja, Limited, India 2020 Fund II Limited, Intensive Softshare Private Limited, IIFL Special Opportunities Fund, IIFL Special Opportunities Fund – Series 2, IIFL Special Opportunities Fund – Series 5, IIFL Special Opportunities Fund – Series 6 and IIFL Special Opportunities Fund – Series 7, none of our Directors have been appointed either as a director or a member of the senior management, pursuant to any arrangement or understanding with our major Shareholders, customers, suppliers or others.

Service contracts with Directors

Our Company has not entered into any service contracts with any Director, which provide for benefits upon termination of employment.

Terms of appointment of our Executive Directors

Shiv Ratan Agarwal

Shiv Ratan Agarwal was re-designated as our Chairman and Whole-time Director with effect from September 1, 2021 upto April 30, 2025, pursuant to the resolution passed by our Board on September 2, 2021, which was approved by the shareholders at the EGM held on October 22, 2021. Our Company has also entered into an agreement dated September 1, 2021 with Shiv Ratan Agarwal with respect to the terms and conditions of the appointment. The following table sets forth the terms of appointment of Shiv Ratan Agarwal, pursuant to a resolution of our board dated December 30, 2020 as approved by our Shareholders at their meeting held on December 31, 2020:

Sr. No.	Category	Particulars	
1.	Salary	₹ 3.36 million per month effective from April 1, 2021 with increments as may be decided	
		by the Board, subject to a ceiling on increment of 20% in one year	
2.	Perquisites and allowances	 perquisites as per the applicable rules of the Company. leave encashment as per the rules of the Company. gratuity of half month's salary for every completed year of service. 	

Deepak Agarwal

Deepak Agarwal was re-designated as our Managing Director with effect from September 1, 2021 upto January 31, 2024, pursuant to the resolution passed by our Board on September 2, 2021, which was approved by the shareholders at the EGM held on October 22, 2021. Our Company has also entered into an agreement dated September 1, 2021 with Deepak Agarwal with respect to the terms and conditions of the appointment. The following table sets forth the terms of appointment of Deepak Agarwal, pursuant to a resolution of our board dated December 30, 2020 as approved by our Shareholders at their meeting held on December 31, 2020:

Sr. No.	Category	Particulars
1.	Salary	₹ 3.36 million per month effective from April 1, 2021 with increments as may be decided by the Board, subject to a ceiling on increment of 20% in one year
2.	Perquisites and allowances	 perquisites as per the applicable rules of the Company. leave encashment as per the rules of the Company. gratuity of half month's salary for every completed year of service.

Shweta Agarwal

Shweta Agarwal was re-appointed as our Whole-time Director for a period of three years with effect from February 1, 2021, pursuant to the resolution passed by our Board on December 30, 2020, which was approved by the shareholders at the AGM held on December 31, 2020. Our Company has also entered into an agreement dated February 1, 2021 with Shweta Agarwal with respect to the terms and conditions of the appointment. The following table sets forth the terms of appointment of Shweta Agarwal, pursuant to a resolution of our board dated December 30, 2020 as approved by our Shareholders at their meeting held on December 31, 2020:

Sr. No.	Category	Particulars	
1.	Salary	₹ 1.08 million per month effective from April 1, 2021 with increments as may be decided	
		by the Board, subject to a ceiling on increment of 20% in one year	
2.	Perquisites and	perquisites as per the applicable rules of the Company.	
	allowances	leave encashment as per the rules of the Company.	
		gratuity of half month's salary for every completed year of service.	

Terms of appointment of our Nominee Directors

Our Nominee Directors are not entitled to any remuneration or sitting fees for attending meetings of our Board and committees thereof.

Terms of appointment of our Independent Directors

Pursuant to the resolution passed by our Board at their meeting held on November 15, 2021, our Independent Directors shall be entitled to sitting fees of: (a) ₹ 50,000 for each meeting of our Board; and (b) ₹ 25,000 for each committee meeting, with effect from September 2, 2021.

Further, pursuant to resolutions passed by our Board on August 24, 2021 and our Shareholders on October 22, 2021, our Board has been authorised to pay Siraj Azmat Chaudhry, our Independent Director, commission as may be determined by it, provided that the aggregate commission does not exceed 1% of the net profit of our Company in accordance with Section 197 of the Companies Act, computed in accordance with Section 198 of the Companies. Further, in case of inadequacy of profits or loss, up to a sum of ₹ 2.5 million may be paid as commission and sitting fees to Siraj Azmat Chaudhry, for a period not exceeding three years. Additionally, pursuant to the resolution passed by our Board dated December 30, 2021, Vipul Prakash is also entitled to commission as may be determined by the Board, within the overall limits of 1% of the net profits of the Company during any financial year.

Payments or benefits to Directors by our Company

Other than as disclosed below, our Company has not paid any compensation or granted any benefit to any of our Directors (including contingent or deferred compensation) in all capacities in Fiscal 2021.

Remuneration paid to our Directors

Except as stated above in "Terms of appointment of our Executive Directors", our Company has not entered into any contract appointing or fixing the remuneration of a Director in the last two years.

(a) Executive Directors

(in ₹ million)

Name of Director	Designation	Remuneration paid in Fiscal 2021
Shiv Ratan Agarwal	Chairman and Whole-time Director	33.60
Deepak Agarwal	Managing Director	33.60
Shweta Agarwal	Whole-time Director	10.80

(b) Nominee Directors

Our Nominee Directors have not received any remuneration in Fiscal 2021.

(c) Independent Directors

Our Independent Directors were not paid any sitting fees for attending board or committee meetings for Fiscal 2021.

Remuneration paid by our Subsidiary

None of our Directors have received or were entitled to receive any remuneration, sitting fees or commission from our Subsidiary in Fiscal 2021.

Shareholding of Directors in our Company

The table below sets forth details of Equity Shares held by the Directors as on date of this Draft Red Herring Prospectus:

Sr. No.	Name of the Director	Number of Equity Shares held
1.	Shiv Ratan Agarwal	149,445,720*
2.	Deepak Agarwal	41,423,340**

^{*}includes 61,202,520 Equity Shares held by him in the capacity of the karta of Shiv Ratan Agarwal (HUF)

Our Articles of Association do not require our Directors to hold qualification shares.

Borrowing Powers

Pursuant to a resolution passed by our Shareholders at their EGM held on February 4, 2014, our Board has been authorised to borrow money from time to time up to a limit not exceeding in aggregate ₹ 5,000 million notwithstanding that the money to be borrowed, together with money already borrowed by the Company (apart from temporary loans obtained from the Company's bankers in the ordinary course of business), will exceed the aggregate of the paid-up share capital of the Company and its free reserves.

Bonus or profit-sharing plan for our Directors

Our Company does not have any performance linked bonus or a profit-sharing plan for our Directors.

Contingent and deferred compensation payable to Directors

There is no contingent or deferred compensation payable to our Directors, which does not form part of their remuneration.

Interest of Directors

All of our Directors may be deemed to be interested to the extent of remuneration and sitting fees payable to them for attending meetings of our Board and/or committees thereof, the reimbursement of expenses payable to them and to the extent of commission payable to them, if any, each as approved by our Board and/or the relevant committees thereof.

Shiv Ratan Agarwal and Deepak Agarwal may also be interested to the extent of their respective shareholding in our Company, if any, and to the extent of any dividend payable to them and other distributions in respect of such shareholding.

Other than Shiv Ratan Agarwal and Deepak Agarwal, none of our Directors are interested in the promotion or formation of our Company.

Our Nominee Directors, Sachin Kumar Bhartiya and Anshuman Goenka, pursuant to the SSPA, may be deemed to be interested in the contracts, agreements/arrangements entered into or to be entered into by our Company with any company which is promoted by him or in which he hold directorships or any partnership firm in which he is partner.

Our Directors do not have any interest in any property acquired or proposed to be acquired of or by our Company as on the date of this Draft Red Herring Prospectus.

^{**}includes 17,460 Equity Shares held by him in the capacity of the karta of Deepak Agarwal (HUF)

Further, our Directors do not have any interest in any transaction by our Company for acquisition of land, construction of building or supply of machinery since incorporation.

Except as stated in "Restated Financial Statements - Note 36 - Related Party Transactions" and "Our Promoters and Promoter Group" on page 253 and 194 respectively, and to the extent of shareholding in our Company, our Directors do not have any other business interest in our Company.

Changes to our Board in the last three years

Except as stated below, there have been no changes to our Board of Directors in the last three years:

Name	Date of appointment/ cessation	Designation (at the time of appointment/cessation)	Reason
Vipul Prakash	December 30, 2021	Independent Director	Appointment
Nikhil Kishorchandra Vora	December 8, 2021	Independent Director	Appointment
Pulkit Anilkumar Bachhawat	December 8, 2021	Independent Director	Appointment
Richa Manoj Goyal	December 8, 2021	Independent Director	Appointment
Anshuman Goenka	November 15, 2021	Non-Executive Director (Nominee of IIFL Special Opportunities Funds)	Appointment
Vikrant Balbir Singh	November 2, 2021	Non-Executive Director (Nominee of IIFL Special Opportunities Funds)	Resignation
Sangeeta Devi Jaisanseriya	December 30, 2021	Independent Director	Resignation
Kedar Chand Agarwal	December 30, 2021	Independent Director	Resignation
Sushila Devi Agarwal	September 1, 2021	Whole-time Director	Resignation
Siraj Azmat Chaudhry	August 24, 2021	Independent Director	Appointment

Note: This table does not include details of regularisations of additional Directors and changes in designation.

Corporate Governance

The provisions of the Companies Act, 2013 along with the SEBI Listing Regulations, with respect to corporate governance, will be applicable to our Company immediately upon the listing of the Equity Shares on the Stock Exchanges. Our Company is in compliance with the requirements of the applicable regulations in respect of corporate governance in accordance with the SEBI Listing Regulations, and the Companies Act, 2013, pertaining to the constitution of the Board and committees thereof.

As on the date of this Draft Red Herring Prospectus, we have ten Directors including three Executive Directors, two Nominee Directors, and five Independent Directors (including one woman Director).

Committees of our Board

Our Board may constitute committees to delegate certain powers as permitted under the Companies Act, 2013.

In terms of the SEBI Listing Regulations and the provisions of the Companies Act, 2013, our Company has constituted the following Board-level committees:

A. Audit committee

Our Audit Committee was constituted by a resolution of our Board dated January 17, 2011 and last reconstituted by a resolution of our Board dated December 30, 2021 and is in compliance with Section 177 of the Companies Act and Regulation 18 of the SEBI Listing Regulations. The current constitution of the Audit committee is as follows:

Name of Director	Position in the Committee	Designation on the Board
Nikhil Kishorchandra Vora	Chairman	Independent Director
Siraj Azmat Chaudhry	Member	Independent Director
Pulkit Anilkumar Bachhawat	Member	Independent Director
Vipul Prakash	Member	Independent Director

Name of Director	Position in the Committee	Designation on the Board
Sachin Kumar Bhartiya	Member	Non-Executive Director (Nominee of India 2020
		Maharaja Limited and Lighthouse India Fund III,
		Limited)
Anshuman Goenka	Member	Non-Executive Director (Nominee of IIFL Special
		Opportunities Funds)

The scope and function of the Audit Committee is in accordance with Section 177 of the Companies Act and the SEBI Listing Regulations and its terms of reference, *inter alia*, includes the following:

- (a) Oversight of the Company's financial reporting process, examination of the financial statement and the auditors' report thereon and the disclosure of its financial information to ensure that the financial statement is correct, sufficient and credible:
- (b) Recommendation for appointment, re-appointment and replacement, remuneration and terms of appointment of auditors, including the internal auditor, cost auditor and statutory auditor, of the Company and the fixation of audit fee;
- (c) Approval of payments to statutory auditors for any other services rendered by the statutory auditors of the Company and the fixation of the audit fee;
- (d) Examining and Reviewing, with the management, the annual financial statements and auditor's report thereon before submission to the Board for approval, with particular reference to:
 - (i) Matters required to be included in the Director's Responsibility Statement to be included in the Board's report in terms of clause (c) of sub-section 3 of section 134 of the Companies Act;
 - (ii) Changes, if any, in accounting policies and practices and reasons for the same;
 - (iii) Major accounting entries involving estimates based on the exercise of judgment by the management of the Company;
 - (iv) Significant adjustments made in the financial statements arising out of audit findings;
 - (v) Compliance with listing and other legal requirements relating to financial statements;
 - (vi) Disclosure of any related party transactions; and
 - (vii) Qualifications / modified opinion(s) in the draft audit report.
- (e) Reviewing, with the management, the quarterly, half-yearly and annual financial statements before submission to the Board for approval;
- (f) Reviewing, with the management, the statement of uses/application of funds raised through an issue (public issue, rights issue, preferential issue, etc.), the statement of funds utilised for purposes other than those stated in the offer document/prospectus/notice and the report submitted by the monitoring agency monitoring the utilisation of proceeds of a public or rights issue, and making appropriate recommendations to the Board to take up steps in this matter;
- (g) Reviewing and monitoring the auditor's independence and performance, and effectiveness of audit process;
- (h) Formulating a policy on related party transactions, which shall include materiality of related party transactions;
- (i) Approval or any subsequent modification of transactions of the Company with related parties and omnibus approval for related party transactions proposed to be entered into by the Company subject to such conditions as may be prescribed;

Explanation: The term "related party transactions" shall have the same meaning as provided in Regulation 2(1)(zc) of the SEBI Listing Regulations and/or the applicable Accounting Standards and/or the Companies Act.

- (j) Review, at least on a quarterly basis, the details of related party transactions entered into by the Company pursuant to each of the omnibus approvals given;
- (k) Scrutiny of inter-corporate loans and investments;

- (1) Valuation of undertakings or assets of the company, wherever it is necessary;
- (m) Evaluation of internal financial controls and risk management systems;
- (n) Reviewing, with the management, performance of statutory and internal auditors, adequacy of the internal control systems;
- (o) Reviewing the adequacy of internal audit function, if any, including the structure of the internal audit department, staffing and seniority of the official heading the department, reporting structure coverage and frequency of internal audit;
- (p) Discussion with internal auditors of any significant findings and follow up there on;
- (q) Reviewing the findings of any internal investigations by the internal auditors into matters where there is suspected fraud or irregularity or a failure of internal control systems of a material nature and reporting the matter to the Board:
- (r) Discussion with statutory auditors before the audit commences, about the nature and scope of audit as well as post-audit discussion to ascertain any area of concern;
- (s) Looking into the reasons for substantial defaults in the payment to the depositors, debenture holders, shareholders (in case of non-payment of declared dividends) and creditors;
- (t) Recommending to the board of directors the appointment and removal of the external auditor, fixation of audit fees and approval for payment for any other services;
- (u) Reviewing the functioning of the whistle blower mechanism;
- (v) Approval of the appointment of the Chief Financial Officer of the Company ("CFO") (i.e., the whole-time finance director or any other person heading the finance function or discharging that function) after assessing the qualifications, experience and background, etc., of the candidate;
- (w) Carrying out any other functions as provided under the Companies Act, the SEBI Listing Regulations and other applicable laws;
- (x) To formulate, review and make recommendations to the Board to amend the Audit Committee charter from time to time:
- (y) Monitoring the end use of funds through public offers and related matters;
- (z) Overseeing a vigil mechanism established by the Company, providing for adequate safeguards against victimisation of employees and directors who avail of the vigil mechanism and also provide for direct access to the Chairperson of the Audit Committee for directors and employees to report their genuine concerns or grievances; and
- (aa) Carrying out any other function as is mentioned in the terms of reference of the Audit Committee.
- (bb) Reviewing the utilization of loans and/or advances from/investment by the holding company in the subsidiary exceeding rupees 100 crore or 10% of the asset size of the subsidiary, whichever is lower including existing loans/ advances/ investments existing as on the date of coming into force of this provision;
- (cc) Considering and commenting on rationale, cost-benefits and impact of schemes involving merger, demerger, amalgamation etc., on the Company and its shareholders; and
- (dd) Such roles and functions as may be prescribed under the Companies Act and SEBI Listing Regulations.

B. Nomination and Remuneration Committee

Our Nomination and Remuneration committee was constituted by a resolution passed by our Board at their meeting held on February 4, 2008 and was last reconstituted by a resolution of our Board dated December 30, 2021. The current constitution of the Nomination and Remuneration committee is as follows:

Name of Director	Position in the Committee	Designation on the Board
Siraj Azmat Chaudhry	Chairman	Independent Director
Nikhil Kishorchandra Vora	Member	Independent Director
Sachin Kumar Bhartiya	Member	Non-Executive Director (<i>Nominee of India 2020</i> Maharaja Limited and Lighthouse India Fund III, Limited)
Anshuman Goenka	Member	Non-Executive Director (Nominee of IIFL Special Opportunities Funds)

The scope and function of the Nomination and Remuneration committee is in accordance with Section 178 of the Companies Act, 2013 read with Regulation 19 of the SEBI Listing Regulations and its terms of reference are as follows:

- (a) To be responsible for identifying and nominating, for the approval of the Board and ultimately the shareholders, candidates to fill Board vacancies as and when they arise as well as putting in place plans for succession, in particular with respect to the Chairman of the Board and the Chief Executive Officer;
- (b) Formulation of the criteria for determining qualifications, positive attributes and independence of a director and recommend to the Board a policy, relating to the remuneration of the directors, key managerial personnel and other employees;

The Nomination and Remuneration Committee, while formulating the above policy, should ensure that

- (i) the level and composition of remuneration be reasonable and sufficient to attract, retain and motivate directors of the quality required to run our Company successfully;
- (ii) relationship of remuneration to performance is clear and meets appropriate performance benchmarks; and
- (iii) remuneration to directors, key managerial personnel and senior management involves a balance between fixed and incentive pay reflecting short and long term performance objectives appropriate to the working of the Company and its goals.
- (c) Formulation of criteria for evaluation of performance of independent directors and the Board;
- (d) Devising a policy on Board diversity;
- (e) Identifying persons who are qualified to become directors of the Company and who may be appointed in senior management in accordance with the criteria laid down, and recommend to the Board their appointment and removal. The Company shall disclose the remuneration policy and the evaluation criteria in its annual report;
- (f) Analysing, monitoring and reviewing various human resource and compensation matters;
- (g) Determining the Company's policy on specific remuneration packages for executive directors including pension rights and any compensation payment, and determining remuneration packages of such directors;
- (h) Recommending the remuneration, in whatever form, payable to the senior management personnel and other staff (as deemed necessary);
- (i) Reviewing and approving compensation strategy from time to time in the context of the then current Indian market in accordance with applicable laws;
- (j) Determining whether to extend or continue the term of appointment of the independent director, on the basis of the report of performance evaluation of independent directors;
- (k) Perform such functions as are required to be performed by the compensation committee under the Securities and Exchange Board of India (Share Based Employee Benefits and Sweat Equity) Regulations, 2021 (the "SBEB Regulations") as may be amended from time to time;
- (l) For every appointment of an independent director, evaluate the balance of skills, knowledge, and experience on the board and on the basis of such evaluation, prepare a description of the role and capabilities required of an independent director. The person recommended to the board for appointment as

an independent director shall have the capabilities identified in such description. For the purpose of identifying suitable candidates, the committee may (a) use the services of an external agencies, if required; (b) consider candidates from a wide range of backgrounds, having due regard to diversity; and (c) consider the time commitments of the candidates;

- (m) Administering the employee stock option scheme/plan approved by the Board and shareholders of the Company in accordance with the terms of such scheme/plan ("ESOP Scheme") including the following:
 - (i) Determining the eligibility of employees to participate under the ESOP Scheme;
 - (ii) Determining the quantum of option to be granted under the ESOP Scheme per employee and in aggregate;
 - (iii) Date of grant;
 - (iv) Determining the exercise price of the option under the ESOP Scheme;
 - (v) The conditions under which option may vest in employee and may lapse in case of termination of employment for misconduct;
 - (vi) The exercise period within which the employee should exercise the option and that option would lapse on failure to exercise the option within the exercise period;
 - (vii) The specified time period within which the employee shall exercise the vested option in the event of termination or resignation of an employee;
 - (viii) The right of an employee to exercise all the options vested in him at one time or at various points of time within the exercise period;
 - (ix) Re-pricing of the options which are not exercised, whether or not they have been vested if stock option rendered unattractive due to fall in the market price of the equity shares;
 - (x) The grant, vest and exercise of option in case of employees who are on long leave;
 - (xi) Allow exercise of unvested options on such terms and conditions as it may deem fit;
 - (xii) Formulate the procedure for funding the exercise of options;
 - (xiii) The procedure for cashless exercise of options;
 - (xiv) Forfeiture/ cancellation of options granted;
 - (xv) Formulate the procedure for buy-back of specified securities issued under the SBEB Regulations, if to be undertaken at any time by the Company, and the applicable terms and conditions, including:
 - permissible sources of financing for buy-back;
 - any minimum financial thresholds to be maintained by the Company as per its last financial statements; and
 - limits upon quantum of specified securities that the Company may buy-back in a financial year.
 - (xvi) Formulating and implementing the procedure for making a fair and reasonable adjustment to the number of options and to the exercise price in case of corporate actions such as rights issues, bonus issues, merger, sale of division and others. In this regard following shall be taken into consideration:
 - the number and the price of stock option shall be adjusted in a manner such that total value of the option to the employee remains the same after the corporate action;
 - for this purpose, global best practices in this area including the procedures followed by the derivative markets in India and abroad may be considered; and
 - the vesting period and the life of the option shall be left unaltered as far as possible to protect the rights of the employee who is granted such option.
- (n) Construing and interpreting the ESOP Scheme and any agreements defining the rights and obligations of the Company and eligible employees under the ESOP Scheme, and prescribing, amending and/or rescinding rules and regulations relating to the administration of the ESOP Scheme;
- (o) Framing suitable policies, procedures and systems to ensure that there is no violation of securities laws, as amended from time to time, including:
 - (a) the Securities and Exchange Board of India (Prohibition of Insider Trading) Regulations, 2015, as amended: and
 - (b) the Securities and Exchange Board of India (Prohibition of Fraudulent and Unfair Trade Practices Relating to the Securities Market) Regulations, 2003, as amended, by the Company and its employees, as applicable.

- (p) Performing such other activities as may be delegated by the Board and/or are statutorily prescribed under any law to be attended to by the Nomination and Remuneration Committee.
- (q) Such terms of reference as may be prescribed under the Companies Act and SEBI Listing Regulations.
- (r) To make available its terms of reference and review annually those terms of reference and its own effectiveness and recommend any necessary changes to the Board.

C. Stakeholders' Relationship Committee

The Stakeholder Relationship Committee was constituted by a resolution of our Board dated December 30, 2021. The constitution of the Stakeholder Relationship Committee is as follows:

Name of Director	Position in the Committee	Designation on the Board
Sachin Kumar Bhartiya	Chairman Non-Executive Director (Nominee	
		2020 Maharaja Limited and Lighthouse
		India Fund III, Limited)
Deepak Agarwal	Member	Managing Director
Anshuman Goenka	Member	Non-Executive Director (Nominee of IIFL
		Special Opportunities Funds)
Richa Manoj Goyal	Member	Independent Director

The scope and function of the Stakeholder Relationship Committee is in accordance with Regulation 20 of the SEBI Listing Regulations and its terms of reference are as follows:

- (a) Considering and looking into various aspects of interests of shareholders, debenture holders and other security holders;
- (b) Redressal of all security holders' and investors' grievances such as complaints related to transfer of shares or debentures, including non-receipt of share certificates or debenture certificates, issue of new/duplicate certificates and review of cases for refusal of transfer/transmission of shares and debentures, non-receipt of balance sheet, non-receipt of declared dividends, non-receipt of annual reports, general meetings, etc., and assisting with quarterly reporting of such complaints;
- (c) Reviewing of measures taken for effective exercise of voting rights by shareholders;
- (d) Investigating complaints relating to allotment of shares, approval of transfer or transmission of shares, debentures or any other securities;
- (e) Giving effect to all allotment, transfer/transmission of shares and debentures, dematerialisation of shares and re-materialisation of shares, split and issue of duplicate/consolidated share certificates, compliance with all the requirements related to shares, debentures and other securities from time to time;
- (f) Reviewing the measures and initiatives taken by the Company for reducing the quantum of unclaimed dividends and ensuring timely receipt of dividend warrants/annual reports/statutory notices by the shareholders of the Company;
- (g) Reviewing the adherence to the service standards by the Company with respect to various services rendered by the registrar and transfer agent of the Company and to recommend measures for overall improvement in the quality of investor services;
- (h) Carrying out such other functions as may be specified by the Board from time to time or specified/provided under the Companies Act or SEBI Listing Regulations, or by any other regulatory authority.

D. Corporate Social Responsibility Committee

The Corporate Social Responsibility Committee was constituted by a resolution of our Board dated February 27, 2015 and was last reconstituted by a resolution of our Board dated December 30, 2021. The current constitution of the Corporate Social Responsibility Committee is as follows:

Name of Director	Position in the Committee	Designation on the Board
Deepak Agarwal	Chairman	Managing Director
Sachin Kumar Bhartiya	Member	Non-Executive Director (Nominee of India 2020 Maharaja Limited and Lighthouse India Fund III, Limited)
Anshuman Goenka	Member	Non-Executive Director (Nominee of IIFL Special Opportunities Funds)
Richa Manoj Goyal	Member	Independent Director

The terms of reference of the Corporate Social Responsibility Committee framed in accordance with Section 135 of the Companies Act, 2013, are as follows:

- (a) To formulate the Corporate Social Responsibility policy of the company which shall indicate the activities to be undertaken by the company as specified in Schedule VII to the Act;
- (b) To recommend the expenditure that can be incurred for this purpose;
- (c) To monitor CSR policy of the company from time to time;
- (d) To ensure implementation of all the policies pertaining to business responsibility;
- (e) To ensure effective communication of all the policies to all relevant stakeholders;
- (f) Independent evaluation or audit of the policies to be conducted.

E. Risk Management Committee

The Risk Management Committee was constituted by a resolution of our Board dated December 30, 2021. The current constitution of the Risk Management Committee is as follows:

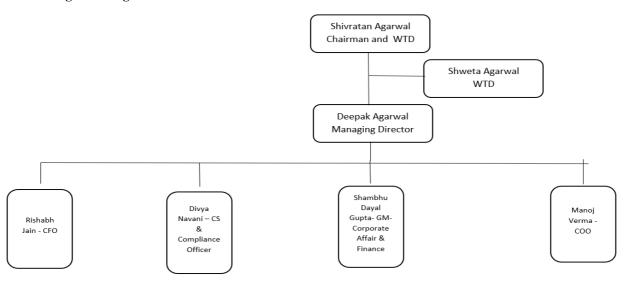
Name of Director	Position in the Committee	Designation on the Board
Deepak Agarwal	Chairman	Managing Director
Sachin Kumar Bhartiya	Member	Non-Executive Director (Nominee of India 2020 Maharaja Limited and Lighthouse India Fund III, Limited)
Anshuman Goenka	Member	Non-Executive Director (Nominee of IIFL Special Opportunities Funds)
Siraj Azmat Chaudhry	Member	Independent Director
Vipul Prakash	Member	Independent Director

The scope and function of the Risk Management Committee is in accordance with Regulation 21 of the SEBI Listing Regulations and its terms of reference are as follows:

- (i) To formulate a detailed Risk Management Policy covering risk across functions and plan integration through training and awareness programmes. The Policy shall include:
 - A framework for identification of internal and external risks specifically faced by the Company, in particular including financial, operational, sectoral, sustainability (particularly, ESG related risks), information, cyber security risks or any other risk as may be determined by the Risk Management Committee;
 - Measures for risk mitigation including systems and processes for internal control of identified risks;
 - Business continuity plan.
- (ii) To ensure that appropriate methodology, processes and systems are in place to monitor and evaluate risks associated with the business of the Company;
- (iii) To review and recommend potential risk involved in any new business plans and processes;
- (iv) To review the Company's risk-reward performance to align with the Company's overall policy objectives;
- (v) To implement, monitor and oversee implementation of the risk management policy, including evaluating the adequacy of risk management systems;

- (vi) To periodically review and assess the Risk Management Policy at least once in two years, including by considering the changing industry dynamics and evolving complexity and recommend for any amendment or modification as necessary;
- (vii) To keep the board of directors informed about the nature and content of its discussions, recommendations and actions to be taken:
- (viii) To seek information from any employee, obtain outside legal or other professional advice and secure attendance of outsiders with relevant expertise, if it considers necessary;
- (ix) Laying down risk assessment and minimization procedures and the procedures to inform Board of the same;
- (x) To review the appointment, removal and terms of remuneration of the chief risk officer (if any);
- (xi) Framing, implementing, reviewing and monitoring the risk management plan for the Company and such other functions, including cyber security;
- (xii) Advise the Board with regard to risk management decisions in relation to strategic and operational matters such as corporate strategy; and
- (xiii) Performing such other activities as may be delegated by the Board and/or are statutorily prescribed under any law to be attended to by the Risk Management Committee.

Management organisation chart



Key Managerial Personnel

Except our Executive Directors, the details of our other Key Managerial Personnel as on the date of this Draft Red Herring Prospectus are as set forth below:

For a brief profile of Shiv Ratan Agarwal, our Chairman and Whole-time Director, Deepak Agarwal, Managing Director and Shweta Agarwal, Whole-time Director, see "Our Management- Brief Profiles of our Directors" on page 178.

Rishabh Jain is the Chief Financial Officer of our Company. He has been associated with our Company since February 1, 2015. He holds a bachelor's degree in commerce from the Veer Narmad South Gujarat University, Surat. He is also a member of the Institute of Chartered Accountants of India. He is accountable for the financial process, execution of our Company's financial strategy and business plans, financial forecasting, budget, expansion and capex, managing cash flows, fund raising, managing financial and cost controls and reporting, risk

management, investor relations, corporate governance, audit and financial statements, merger and acquisitions and reporting to the board of directors and other stakeholders in relation to various financial and strategic matters, in our Company. He has previously worked with Intensive Fiscal Services Private Limited in the capacity of manager of the investment banking department. He has over 14 years of experience in the field of finance. In Fiscal 2021, he received ₹ 2.23 million from the Company as remuneration.

Divya Navani is the Company Secretary and Compliance Officer of our Company. She has been associated with our Company since September 1, 2011. She holds a bachelor's degree in commerce from the University of Bikaner. She also holds a bachelor's degree of law from Maharaja Ganga Singh University, Bikaner and a master's degree of law from Jagannath University, Rajasthan. Further, she is an associate of the Institute of Company Secretaries of India. She is accountable for corporate secretarial matters, board governance practice' and policies, shareholder's relationship, regulatory compliances, commercial contracts, contractual risks and compliance management, and reporting to the board of directors and various committees of the board and other stakeholders in relation to the secretarial, compliance and governance matters, in our Company. She has previously worked with Prakash K Prakash, Chartered Accountants, in the capacity of assistant company secretary. She has approximately 12 years of experience in secretarial work. In Fiscal 2021, she received ₹ 0.57 million from the Company as remuneration.

Shambhu Dayal Gupta is the General Manager – Corporate Affairs and Finance of our Company. He has been associated with our Company since April 1992. He holds a bachelor's degree in commerce from the University of Rajasthan. Further, he holds a master's degree in commerce from University of Rajasthan. He is responsible for liaising with various government bodies and authorities, managing statutory approvals and permissions, building strategic relationships with key stakeholders, leading corporate social responsibility initiatives, banking & treasury operations, financial matters involving accounting, taxation, costing, receivables and payables, litigation and land related matters, and reporting to the board of directors and other stakeholders in relation to various strategic and key administrative matters, in our Company. He has over 26 years of experience in handling the corporate and financial affairs of our Company. In Fiscal 2021, he received ₹ 1.85 million from the Company as remuneration.

Manoj Verma is the Chief Operating Officer of our Company. He has been associated with our company since June 1, 2021. He holds a bachelor's degree in arts from Agra University and a diploma in marketing management from NIS Sparta Ltd., New Delhi. He is responsible for providing leadership and strategic vision to our Company, along with formulating operational, managerial and administrative procedures, reporting structures and operation controls to the company in order to achieve short-term and long-term objectives. He was previously associated with Colgate Palmolive (India) Limited, Mrs. Bectors Food Specialties Limited, Mondelez India Food Private Limited and Aditya Birla Retail Limited in various capacities. He has over 24 years of experience in sales and marketing. He was appointed on June 1, 2021, accordingly, he was not paid any remuneration for Fiscal 2021.

Retirement and termination benefits

Except applicable statutory benefits none of our Key Managerial Personnel would receive any benefits on their retirement or on termination of their employment with our Company.

Family relationships of Directors with Key Managerial Personnel

Except as disclosed under "Our Management- Relationships amongst our Directors" on page 179, none of our Key Managerial Personnel are related to any of our Directors or other Key Managerial Personnel.

Arrangements and Understanding with Major Shareholders

None of our Key Managerial Personnel have been selected pursuant to any arrangement or understanding with any major Shareholders, customers or suppliers of our Company, or others.

Shareholding of the Key Managerial Personnel

None of our Key Managerial Personnel (other than Shiv Ratan Agarwal and Deepak Agarwal) hold any Equity Shares as on date of this Draft Red Herring Prospectus.

Service Contracts with Key Managerial Personnel

Our Key Managerial Personnel have not entered into any service contracts with our Company.

Contingent and deferred compensation payable to Key Managerial Personnel

There is no contingent or deferred compensation payable to Key Managerial Personnel, which does not form part of their remuneration.

Bonus or profit-sharing plan of the Key Managerial Personnel

We do not have any formal bonus or profit-sharing plan for any of our Key Managerial Personnel.

Interest of Key Managerial Personnel

For details of the interest of our Executive Directors in our Company, see "Our Management – Interest of Directors" on page 182.

Our Key Managerial Personnel (other than our Directors and Promoters) are interested in our Company only to the extent of the remuneration or benefits to which they are entitled to as per their terms of appointment and reimbursement of expenses incurred by them during the ordinary course of their service.

Our Key Managerial Personnel are also interested to the extent of employee stock options granted to them under the ESOP Plan. The details of the ESOPs granted to our Key Managerial Personnel, outstanding as on the date of this Draft Red Herring Prospectus, are as set forth below:

Sr. No.	Key Managerial Personnel	Number of ESOPs granted
1.	Divya Navani	6,750
2.	Rishabh Jain	22,050
3.	Manoj Verma	26,200
4.	Shambhu Dayal Gupta	34,500

For further details, see "Capital Structure-ESOP Plan" on page 94.

Status of Key Managerial Personnel

As on the date of this Draft Red Herring Prospectus, all our Key Managerial Personnel are permanent employees of our Company.

Changes in the Key Managerial Personnel:

Except as disclosed below, there have been no changes in any of our key managerial personnel in the last three years.

Name	Date of appointment/ cessation	Designation (at the time of appointment/cessation)	Reason
Rishabh Jain	November 16, 2021	Chief Financial Officer	Appointed as Chief Financial Officer*
Shambhu Dayal Gupta	November 16, 2021	General Manager – Corporate Affairs and Finance	Appointed as General Manager- Corporate Affairs and Finance**
Manoj Verma	June 1, 2021	Chief Operating Officer	Appointment

^{*}He was earlier holding the position of vice president-finance and was appointed as the Chief Financial Officer with effect from November 16, 2021.

Payment or Benefit to officers of our Company (non-salary related)

^{**}He was earlier holding the position of chief financial officer and was appointed as the General Manager-Corporate Affairs and Finance with effect from November 16, 2021.

Except as disclosed under "- *Interest of Directors*" and in "*Restated Financial Statements - Note 36 - Related Party Transactions*" on pages 182 and 253 and remuneration paid to Key Managerial Personnel in the ordinary course of business, no amount or benefit has been paid or given within the two preceding years from the date of this Draft Red Herring Prospectus or intended to be paid or given to any officer of our Company, including our Directors and Key Managerial Personnel.

Employees Stock Options

For details of our Company's ESOP Plan, see "Capital Structure-ESOP Plan" on page 94.

OUR PROMOTERS AND PROMOTER GROUP

Our Promoters

The Promoters of our Company are:

- 1. Shiv Ratan Agarwal;
- 2. Deepak Agarwal;
- 3. Shiv Ratan Agarwal (HUF); and
- 4. Deepak Agarwal (HUF).

As on the date of this Draft Red Herring Prospectus, Shiv Ratan Agarwal, Deepak Agarwal, Shiv Ratan Agarwal (HUF) and Deepak Agarwal (HUF) together hold 190,869,060 Equity Shares, representing 76.50% of the issued, subscribed and paid-up Equity Share capital of our Company.

For details on shareholding of our Promoters in our Company, please see the section titled "Capital Structure – Build-up of the Promoters' shareholding in our Company" on page 98.

Our Company confirms that the permanent account number, bank account number(s), passport number, Aadhar card number and driving license number of our individual Promoters and details of the permanent account number and bank account numbers of Shiv Ratan Agarwal (HUF) and Deepak Agarwal (HUF) shall be submitted to the Stock Exchanges at the time of filing of this Draft Red Herring Prospectus.

Details of our Promoters

1. Shiv Ratan Agarwal



Shiv Ratan Agarwal, aged 70 years, is one of our Promoters and is the Chairman of our Company.

Permanent Account Number: ABXPA3406E

For the complete profile of Shiv Ratan Agarwal, along with details of his date of birth, address, educational qualifications, experience in business or employment, position/posts held in the past, directorships held, other ventures, special achievements and business and financial activities, see "Our Management – Brief Profiles of our Directors" on page 178.

Other than as disclosed in "Our Management" on page 175, Shiv Ratan Agarwal is not involved in any other venture.

2. Deepak Agarwal



Deepak Agarwal, aged 41 years, is one of our Promoters and is the Managing Director of our Company.

Permanent Account Number: ACYPA3213D

For the complete profile of Deepak Agarwal, along with details of his date of birth, address, educational qualifications, experience in business or employment, position/posts held in the past, directorships held, other ventures, special achievements and business and financial activities, see "Our Management – Brief Profiles of our Directors" on page 178.

Other than as disclosed in "Our Management" on page 175, Deepak Agarwal is not involved in any other venture.

3. Shiv Ratan Agarwal (HUF)

Shiv Ratan Agarwal (HUF) came into existence on January 11, 1981 and Shiv Ratan Agarwal is its Karta with Deepak Agarwal and Amay Agarwal as its coparceners and Sushila Devi Agarwal, Shweta Agarwal, Pratishtha Agarwal and Sahnvi Agarwal as its members.

Permanent Account Number: AANHS0901D

Address: C-57, Sadul Ganj, Bikaner – 334 001, Rajasthan, India

4. Deepak Agarwal (HUF)

Deepak Agarwal (HUF) came into existence on March 14, 2007 and Deepak Agarwal is its Karta with Amay Agarwal as its coparcener and Shweta Agarwal, Pratishtha Agarwal and Sahnvi Agarwal as its members.

Permanent Account Number: AAFHD3618G

Address: C-57, Sadul Ganj, Bikaner – 334 001, Rajasthan, India

Change in control of our Company

Except for Deepak Agarwal (HUF), all our Promoters are the original promoters of our Company. There has been no change in the control of our Company in the five years immediately preceding the date of this Draft Red Herring Prospectus.

Interests of Promoters

Our Promoters are interested in our Company to the extent that they have promoted our Company and to the extent of their respective shareholding in our Company, their directorship in our Company (in case of individual Promoters) and the dividends payable and any other distributions in respect of their respective shareholding in our Company. Our Individual Promoters are also interested to the extent of shareholding of their relatives in our Company. For further details of the shareholding of our Promoters in our Company, see "Capital Structure - Build-up of the Promoters' shareholding in our Company" beginning on page 98.

Additionally, our Promoters may be interested in transactions entered into by our Company with other entities (i) in which our Promoters hold shares, or (ii) controlled by our Promoters.

For further details of interest of our Promoters in our Company, see "Financial Information" – "Related party transactions" on page 319.

Our individual Promoters may also be deemed to be interested to the extent of the remuneration, benefits and reimbursement of expenses payable to them as Directors on our Board. For further details, see "Our Management" on page 175.

Except Shiv Ratan Agarwal and Deepak Agarwal who are Promoters and Directors of our Company, none of our other Directors or Group Companies have any interest in the promotion of our Company.

Our Promoters are not interested as a member of a firm or company, and no sum has been paid or agreed to be paid to our Promoters or to any firm or company in cash or shares or otherwise by any person either to induce him to become, or to qualify him as a directors, promoters or otherwise for services rendered by such Promoters or by such firm or company, in connection with the promotion or formation of our Company.

Except to the extent of their Directorship and shareholding in our Group Companies, our Promoters do not have any interest in any venture that is involved in any activities similar to those conducted by our Company. For further details, see "Our Management" beginning on page 175.

Our Promoters are not interested in any other entity which holds any intellectual property rights that are used by our Company.

Common Pursuits

There are no common pursuits amongst our Group Companies and our Company. However, the following Group Companies are either engaged in, or are authorised by their respective constitutional documents to engage in, the same line of business as that of our Company:

- 1. Babaji Snacks Private Limited;
- 2. Haldiram Foods International Private Limited;
- 3. Haldi Ram Products Private Limited;
- 4. Haldiram Snacks Private Limited:
- 5. Hanuman Agrofood Private Limited;
- 6. Mastkin Foods Private Limited;
- 7. Haldiram Ethnic Foods Private Limited; and
- 8. Oam Industries (India) Private Limited.

Interest in property, land, construction of building and supply of machinery

Except as stated in the sections entitled "Our Business" and "Restated Financial Statement - Related Party Transactions" beginning on pages 133 and 254, respectively, our Promoters have no interest, whether direct or indirect, in any property acquired by our Company within the preceding three years from the date of this Draft Red Herring Prospectus or proposed to be acquired by it, or in any transaction by our Company with respect to the acquisition of land, construction of building or supply of machinery.

Payment or benefits to Promoters or Promoter Group

Except as disclosed below and as stated in "Restated Financial Statement - Related Party Transactions" and "Our Management" on pages 254 and 133, respectively, there has been no amounts paid or benefits granted by our Company to our Promoters or any of the members of the Promoter Group in the two years preceding the date of this Draft Red Herring Prospectus, nor is there any intention to pay any amount or provide any benefit to our Promoters or Promoter Group as on the date of this Draft Red Herring Prospectus.

Our Company has entered into a lease agreement dated April 2, 2021 with our Promoter, Shiv Ratan Agarwal, for the lease of Flat No. 71, Bichhwal Industrial Area, Bikaner and Flat No. 401, Accord Nidhi, Mumbai for a period of 11 months ("Lease Agreement I"). Pursuant to the Lease Agreement I, our Company pays rent to our Promoter, Shiv Ratan Agarwal. For the year ended March 31, 2019, our Company paid ₹ 0.94 million and for the years ended March 31, 2021 and March 31, 2020, our Company paid ₹ 0.94 million for each year and for the six months ended September 30, 2021 our Company paid ₹ 0.47 million as rent to him pursuant to the Lease Agreement I.

Our Company has entered into a lease agreement dated April 2, 2021 with our Promoter, Deepak Agarwal, for the lease of Building No. 75, Bichhwal Industrial Area, Bikaner, Flat No. 74, Bichhwal Industrial Area, Bikaner and Building F-19, Samta Nagar, Bikaner for a period of 11 months ("**Lease Agreement II**"). Pursuant to the Lease Agreement II, our Company pays rent to our Promoter, Deepak Agarwal. For the year ended March 31, 2019, our Company paid ₹0.72 million and for the years ended March 31, 2021 and March 31, 2020, our Company paid ₹0.72 million for each year and for the six months ended September 30, 2021 our Company paid ₹0.36 million as rent to him pursuant to the Lease Agreement II.

Disassociation by Promoters in the last three years

Except as stated below, our Promoters have not disassociated themselves from any companies or firms during the preceding three years from the date of filing of this Draft Red Herring Prospectus:

Name of Promoter		Name of the disassociated entity	Date of disassociation	Reason/ circumstances leading to the disassociation and terms of disassociation		
Shiv	Ratan	Haldiram India Private	July 14, 2021	Resignation and sale of shares		
Agarwa	ıl	Limited				

Material Guarantees

For details with respect to guarantees given by our Promoters to any third party, in respect of the Equity Shares, see "History and Certain Corporate Matters" on page 167.

Experience of our Promoters in the business of our Company

For details in relation to experience of our individual Promoters in the business of our Company, please refer to the chapter titled "Our Management" on page 175 of this Draft Red Herring Prospectus. Further, our Promoter HUFs have no experience in the business of the Company.

Litigation involving our Promoters

Except as disclosed in 'Outstanding Litigation and Other Material Developments' on page 320, there are no legal and regulatory proceedings involving our Promoters as on the date of this Draft Red Herring Prospectus.

Promoter Group

In addition to our Promoters, the individuals and entities that form a part of the Promoter Group of our Company in terms of Regulation 2(1)(pp) of the SEBI ICDR Regulations are set out below:

Natural persons who are part of the Promoter Group

The natural persons who are part of our Promoter Group (being the immediate relatives of our Promoters), apart from our Promoters mentioned above are as follows:

S. No.	Name of Promoter	Name of the Relative	Relationship with the Promoter
1.	Shiv Ratan Agarwal	Sushila Devi Agarwal	Spouse
	-	Deepak Agarwal	Son
		Shivkisan Mulchand Agrawal	Brother
		Manohar Lal Agarwal	Brother
		Madhu Sudan Agarwal	Brother
		Saraswati Devi Bansilal Agrawal	Sister
		Renu Devi Gopal Agrawal	Sister
		Pawan Jaychandlal Saraf	Spouse's Brother
		Pushpa Devi Untwalia	Spouse's Sister
		Manju Devi Agarwal	Spouse's Sister
		Kiran Aggarwal	Spouse's Sister
2.	Deepak Agarwal	Shweta Agarwal	Spouse
		Shiv Ratan Agarwal	Father
		Sushila Devi Agarwal	Mother
		Amay Agarwal	Son
		Pratishtha Agarwal	Daughter
		Sahnvi Agarwal	Daughter
		Prem Prakash Agarwal	Spouse's Father
		Jamna Bansal	Spouse's Mother
		Abhishek Bansal	Spouse's Brother
		Nikita Goyal	Spouse's Sister

Entities forming part of the Promoter Group

As of the date of this Draft Red Herring Prospectus, the companies, bodies corporate, firm, trust and HUF forming part of our Promoter Group are as follows:

- 1. Abhishek Bansal (HUF);
- 2. Ajmer Industries LLP;
- 3. Annapurna Trust;
- 4. Basant Vihar Hotels Private Limited;
- 5. Basil 26 Limited;
- 6. Bikaji Mega Food Park Private Limited;
- 7. Day2day Supermarket Private Limited;

- 8. Chelwood Apartments Limited;
- 9. Dhola Maru Food Products Private Limited;
- 10. Haldi Ram Products Private Limited;
- 11. Haldiram Ethnic Foods Private Limited;
- 12. Haldiram India Private Limited;
- 13. Haldiram Manufacturing Company Private Limited;
- 14. Haldiram Marketing Private Limited;
- 15. Haldiram Snacks Private Limited;
- 16. Hanuman Agrofood Private Limited;
- 17. HR Recycling Private Limited;
- 18. Imaster Industries Private Limited;
- 19. Kedar Chand Sandeep Kumar Agarwal HUF;
- 20. M/s Ram Gopal Prem Prakash (Partnership);
- 21. Madhu Sudan Agarwal (HUF);
- 22. Madhu Sudan Agarwal Family Trust;
- 23. Manohar Lal Agarwal (HUF);
- 24. Manohar Lal Agarwal Family Trust;
- 25. Mastkin Foods Private Limited;
- 26. OAM Industries (India) Private Limited;
- 27. Pawan Kumar Saraf (HUF);
- 28. Prem Prakash Agarwal (HUF);
- 29. Radhe Krishna Trust;
- 30. S M Exploration Private Limited;
- 31. S.M. Food Engineering Private Limited;
- 32. Shivkishan Moolchand Agarwal (HUF);
- 33. Shri Ram Store;
- 34. Sukanya Holdings Limited.
- 35. Thadiram Shiv Dayal (HUF);
- 36. Veda Premium Agro Private Limited; and
- 37. Vevek Agrifoods Private Limited.

GROUP COMPANIES

In terms of the SEBI ICDR Regulations, the term "group companies", includes (i) such companies (other than promoters and subsidiary) with which there were related party transactions during the period for which financial information is disclosed, as covered under applicable accounting standards, and (ii) any other companies considered material by the board of directors of the relevant issuer company.

Accordingly, all such companies (other than the Promoters and Subsidiary) with which our Company had related party transactions as covered under the relevant accounting standard (i.e., Ind AS 24), as per the Restated Financial Statements, have been considered as Group Companies in terms of the SEBI ICDR Regulations.

Additionally, pursuant to the Materiality Policy, a company shall be considered material and shall be disclosed as a Group Company in this Draft Red Herring Prospectus if: (i) such company is a member of the Promoter Group; and (ii) our Company has entered into one or more transactions with such company during Fiscal 2021 or the six months ended September 30, 2021, which individually or cumulatively in value exceeds 5% of the consolidated revenue from operations of our Company for the latest fiscal year derived from the Restated Financial Statements.

Based on the above, our Group Companies are set forth below:

- 1. Babaji Snacks Private Limited
- 2. Basant Vihar Hotels Private Limited
- 3. Haldiram Foods International Private Limited
- 4. Haldi Ram Products Private Limited
- 5. Haldiram Snacks Private Limited
- 6. Hanuman Agrofood Private Limited
- 7. Mastkin Foods Private Limited
- 8. Haldiram Ethnic Foods Private Limited
- 9. S. M. Food Engineering Private Limited
- 10. Oam Industries (India) Private Limited

In accordance with the SEBI ICDR Regulations, certain financial information in relation to our Group Companies for the previous three financial years, extracted from their respective audited financial statements (as applicable) are available at the websites indicated below.

Our Company is providing links to such website solely to comply with the requirements specified under the SEBI ICDR Regulations.

Details of our Group Companies

The details of our Group Companies are provided below:

- A. Details of our top 5 Group Companies
- 1. Haldiram Snacks Private Limited ("HSPL")

Registered Office

The registered office of HSPL is situated at B-1/F-12, Mohan Co-operative Industrial Estate, Mathura Road New Delhi South Delhi -110 044, India.

Financial information

The financial information derived from the audited financial statements of HSPL for the last three financial years, as required by the SEBI ICDR Regulations, are available on the website of our Company at https://www.bikaji.com/financials.

2. Haldiram Foods International Private Limited ("HFIPL")

Registered Office

The registered office of HFIPL is situated at A 204, Shyam kamal Agrawal Market Tejpal Road, Vile Parle (East) Mumbai, Maharashtra, India.

Financial information

The financial information derived from the audited financial statements of HFIPL for the last three financial years, as required by the SEBI ICDR Regulations, are available on the website of our Company at https://www.bikaji.com/financials.

3. Haldi Ram Products Private Limited ("HPPL")

Registered Office

The registered office of HPPL is situated at 19A, Shivaji Marg, Najafgarh Road, New Moti Nagar, New Delhi - 110 015, India.

Financial information

The financial information derived from the audited financial statements of HPPL for the last three financial years, as required by the SEBI ICDR Regulations, are available on the website of our Company at https://www.bikaji.com/financials.

4. Oam Industries (India) Private Limited ("OIIPL")

Registered Office

The registered office of OIIPL is situated at 601, 6th Floor, Indra Apartment Tejpal Scheme Road No 4, Vile Parle (E) Mumbai 400 057 Maharashtra, India.

The financial information derived from the audited financial statements of OIIPL for the last three financial years, as required by the SEBI ICDR Regulations, are available on the website of our Company at https://www.bikaji.com/financials.

5. Haldiram Ethnic Foods Private Limited ("HEFPL")

Registered Office

The registered office of HEFPL is situated at B-1/F-12, Mohan Co-operative Industrial Estate, Mathura Road, South Delhi, 110 044 New Delhi, India.

The financial information derived from the audited financial statements of HEFPL for the last three financial years, as required by the SEBI ICDR Regulations, are available on the website of our Company at https://www.bikaji.com/financials.

B. Details of our other Group Companies

6. Babaji Snacks Private Limited ("BSPL")

Registered Office

The registered office of BSPL is situated at B-1/F-12, Mohan Co-operative Industrial Estate, Mathura Road New Delhi, South Delhi -110 044, India.

7. Basant Vihar Hotels Private Limited ("BVHPL")

Registered Office

The registered office of BVHPL is situated at NH 15, Sri Ganganagar Road, Bikaner 334 001, Rajasthan, India.

8. Hanuman Agrofood Private Limited ("HAPL")

Registered Office

The registered office of HAPL is situated at F-196-197, Bichhwal Industrial Area, Bikaner 334 006, Rajasthan, India.

9. Mastkin Foods Private Limited ("MFPL")

Registered Office

The registered office of MFPL is situated at E - 1, A, B & C Bichhwal Industrial Area Bikaner 334 006, Rajasthan, India.

10. S. M. Food Engineering Private Limited ("SMFEPL")

Registered Office

The registered office of SMFEPL is situated at Patwari Halka No. 36, Survey No. 381 Village Limbodagari, Indore 453 111 Madhya Pradesh, India.

Nature and extent of interest of Group Companies

In the promotion of our Company

None of our Group Companies have any interest in the promotion of our Company.

In the properties acquired by our Company in the past three years before filing this Draft Red Herring Prospectus or proposed to be acquired by our Company

None of our Group Companies are interested in the properties acquired by our Company in the three years preceding the filing of this Draft Red Herring Prospectus or proposed to be acquired by our Company.

In transactions for acquisition of land, construction of building and supply of machinery, etc.

None of our Group Companies are interested in any transactions for acquisition of land, construction of building or supply of machinery, etc.

Common pursuits among the Group Companies and our Company

All our Group Companies, except Basant Vihar Hotels Private Limited and S. M. Food Engineering Private Limited, are engaged in the similar line of business as that of our Company. There are no common pursuits amongst our Group Companies and our Company. Our Company and our Group Companies will adopt the necessary procedures and practices as permitted by law to address any conflict situation as and when they arise.

For details of related business transactions between our Company and our Subsidiary, see "Restated Financial Statements – Note 36 - Related Party Transactions" on page 253.

Related Business Transactions within our Group Companies and significance on the financial performance of our Company

Except as disclosed in "Restated Financial Statements – Note 36 - Related Party Transactions" on page 253, there are no related business transactions with the Group Companies.

Litigation

Except as disclosed in "Outstanding Litigation and Other Material Developments – Litigation involving our Group Companies", there is no pending litigation involving our Group Companies which will have a material impact on our Company, as on the date of this Draft Red Herring Prospectus.

Business interest of Group Companies

Except as disclosed below and as stated in "Restated Financial Statements – Note 36 - Related Party Transactions" on page 253, none of our Group Companies have any business interest in our Company other than in the ordinary course of business.

Our Company has made investments in debt instruments in the form of compulsory convertible debentures ("CCDs") Hanuman Agrofood Private Limited ("Hanuman Agrofood") amounting to ₹ 869.30 million as of September 30, 2021. As of March 31, 2020 and 2021 and as of September 30, 2021 such investments at fair value amounted to ₹ 202.60 million, ₹ 511.40 million and ₹ 847.00 million, respectively and represented 2.99%, 6.26% and 7.94%, respectively, of our total assets as of such respective dates. Further, on October 1, 2021, our Company invested in 3,250,000 compulsory convertible debentures of face value ₹ 10 each of Hanuman Agrofood at an issue price of ₹ 10 each. As per the terms of the CCDs, our Company inter alia has the right for an early conversion, at any time, after the commencement of commercial production as per the terms of issuance of such CCDs. Our Company has entered into a contract manufacturing agreement dated April 1, 2020 with Hanuman Agrofood ("Contract Manufacturing Agreement"). Pursuant to the Contract Manufacturing Agreement, Hanuman Agrofood will be manufacturing certain products for our Company as per the instructions provided by our Company. Further, as per the terms of the CCDs, the equity shares so issued on conversion of the CCDs shall rank pari passu in all respects with the existing equity shares of Hanuman Agrofood, except for dividend which if declared shall be paid on pro-rata basis from the date of allotment of such equity shares. As on the date of this Draft Red Herring Prospectus, the CCDs have not been converted into equity shares of Hanuman Agrofood. For further details, see "Restated Financial Statements- Note 36" on page 253.

Confirmations

None of our Group Companies have any securities listed on a stock exchange. Further, neither of our Group Companies has made any public or rights issue (as defined under the SEBI ICDR Regulations) of securities in the three years preceding the date of this Draft Red Herring Prospectus.

DIVIDEND POLICY

The declaration and payment of dividends will be recommended by our Board and approved by our Shareholders, at their discretion and subject to the provisions of the Articles of Association and applicable law, including the Companies Act. The dividend distribution policy of our Company was adopted by way of a resolution dated December 10, 2014, passed by our Board of Directors, which was revised by way of resolution of our Board of Directors dated December 30, 2021.

The Board shall, inter alia, consider certain financial, internal and external parameters before declaring dividend including financial performance and profitability; liquidity position of the Company during the financial year; and accumulated reserves available for the distribution of dividend.

The details of the dividend paid by our Company on the Equity Shares during the last three Fiscals and the six month period ended September 30, 2021, as per our Restated Financial Statements, and until the date of filing of this Draft Red Herring Prospectus by our Company, is provided below:

Particulars	From October 1, 2021*	Six months ended September 30, 2021	Fiscal 2021	Fiscal 2020	Fiscal 2019
Number of equity shares at year/period ended	249,509,880##	24,994,988	24,313,306	24,313,306	24,313,306
Face value per equity share (in ₹) (A)	1	10	10	10	10
Dividend per equity share (in ₹)#(B)	0.2	Nil	2	2	2
Dividend paid (in ₹ million)	49.99	NA	48.63	48.63	48.63
Rate of dividend (%) (C) = (B) / (A) * 100	20%	NA	20%	20%	20%
Dividend distribution tax (in ₹ million)	NA	NA	NA	10.30	10.30
Dividend distribution tax (%)	NA	NA	NA	17.47%	17.47%
Mode of payment	NEFT/RTGS	NA	NEFT/RTGS	NEFT/RTGS	NEFT/RTGS

^{*}Includes the period from October 1, 2021 till the date of this Draft Red Herring Prospectus. Pursuant to a resolution of our Shareholders dated October 22, 2021, each equity share of our Company of face value of $\ref{10}$ each was sub-divided into 10 Equity Shares of face value of $\ref{10}$ each and the record date was fixed for sub-division of Equity Shares as November 22, 2021. # Excluding dividend distribution tax

Our ability to pay dividends may be impacted by a number of factors, including restrictive covenants under the loan or financing arrangements our company may enter into to finance fund requirements for our business activities. Additionally, the amount of dividend paid in past is not necessarily indicative of the dividend policy of our Company or dividend amounts, if any, in the future. There is no guarantee that any dividends will be declared or paid or the amount thereof will not be decreased in the future. For details, see "Risk Factors – Our Company may not be able to pay dividends in the future. Our ability to pay dividends in the future will depend upon our future earnings, financial condition, cash flows, working capital requirements and capital expenditures and the terms of our financing arrangements." on page 58.

^{##} After considering buy-back of Equity Shares pursuant to the Board resolution dated January 27, 2022.

SECTION VI – FINANCIAL INFORMATION RESTATED FINANCIAL STATEMENTS

[The remainder of this page has intentionally been left blank]

Report of Independent Auditor on the Restated Balance Sheet as at September 30, 2021, March 31, 2021, March 31, 2020 and March 31, 2019 and the Restated Statement of Profit and Loss (including other comprehensive income), the Restated Statement of Changes in Equity, the Restated Statement of Cash Flows for six months period ended September 30, 2021 and for the years ended March 31, 2021, March 31, 2020 and March 31, 2019 along with the Restated Statement of Significant Accounting Policies and other explanatory information of Bikaji Foods International Limited and in the periods applicable, its subsidiaries (hereinafter collectively, the "Restated Financial Statements")

The Board of Directors Bikaji Foods International Limited F-196-199, F-178 & E-188 Bichhwal Industrial Area, Bikaner – 334006 (Rajasthan)

Dear Sirs/ Madams,

- 1. We have examined the attached Restated Financial Statements of Bikaji Foods International Limited (the "Company") and in the periods applicable, its subsidiaries (the Company and its subsidiaries together referred to as "the Group") comprising (i) the Restated Consolidated Balance Sheet as at September 30, 2021, March 31, 2021 and March 31, 2020, the Restated Consolidated Statement of Profit and Loss (including Other Comprehensive Income), the Restated Consolidated Statement of Changes in Equity and the Restated Consolidated Statement of Cash Flows for the six months period ended September 30, 2021 and for the years ended March 31, 2021 and March 31, 2020, and the Statement of Significant Accounting Policies, and other explanatory information relating to such financial periods and (ii) the Restated Standalone Balance Sheet as at March 31, 2019, the Restated Standalone Statement of Profit and Loss (including Other Comprehensive Income), the Restated Standalone Statement of Changes in Equity and the Restated Standalone Statement of Cash Flows for the year ended March 31, 2019, and the relevant Statement of Significant Accounting Policies, and other explanatory information relating to the year ended March 31, 2019 (collectively, the "Restated Financial Statements"), as approved by the Board of Directors of the Company at their meeting held on February 21, 2022 for the purpose of inclusion in the Draft Red Herring Prospectus ("DRHP"), prepared by the Company in connection with its proposed Initial Public Offer of equity shares ("IPO") prepared in terms of the requirements of:
 - a) the Sub-section (1) of Section 26 of Part I of Chapter III of the Companies Act, 2013 (the "Act");
 - b) the Securities and Exchange Board of India (Issue of Capital and Disclosure Requirements) Regulations, 2018, as amended (the "SEBI ICDR Regulations"); and
 - c) The Guidance Note on Reports in Company Prospectuses (Revised 2019) (as amended) issued by the Institute of Chartered Accountants of India ("ICAI"), as amended from time to time (the "Guidance Note").

Management's Responsibility for the Restated Financial Statements

2. The Company's Board of Directors is responsible for the preparation of Restated Financial Statements for the purpose of inclusion in the DRHP to be filed with Securities and Exchange Board of India ("SEBI"), BSE Limited ("BSE") and the National Stock Exchange of India Limited ("NSE") in connection with the proposed IPO. The Restated Financial Statements have been prepared by the management of the Group in accordance with the basis of preparation stated in Note 2.1 (a) of Annexure V to the Restated Financial Statements. The respective Board of Directors of the companies included in the Group are responsible for designing, implementing and maintaining adequate internal control relevant to the preparation and presentation of the Restated Financial Statements. The respective Board of Directors are also responsible for identifying and ensuring that the Group complies with the Act, the SEBI ICDR Regulations and the Guidance Note.

Auditor's Responsibilities

- 3. We have examined the Restated Financial Statements taking into consideration:
 - a) the terms of reference and terms of our engagement agreed upon with Company in accordance with our engagement letter December 03, 2021, in connection with the proposed IPO of the Company.
 - b) the Guidance Note, which also requires that we comply with the ethical requirements of the Code of Ethics issued by the ICAI;
 - c) the concepts of test checks and materiality to obtain reasonable assurance based on verification of evidence supporting the Restated Financial Statements; and
 - d) the requirements of Section 26 of the Act and the SEBI ICDR Regulations.

Our work was performed solely to assist you in meeting your responsibilities in relation to compliance with the Act, the SEBI ICDR Regulations and the Guidance Note in connection with the IPO

- 4. These Restated Financial Statements have been compiled by the Management from:
 - a) Audited Special Purpose Interim Consolidated Financial Statements of the Group as at and for the six months period ended September 30, 2021 prepared in accordance with Indian Accounting Standard (Ind AS) 34 "Interim Financial Reporting", specified under Section 133 of the Act and other accounting principles generally accepted in India (the "Special Purpose Interim Consolidated Financial Statements"), which have been approved by the Board of Directors at their meeting held on December 30, 2021; and
 - b) Audited Consolidated Financial Statements of the Group for the financial years ended March 31, 2021 and March 31, 2020 prepared in accordance with Ind AS prescribed under Section 133 of the Act read with Companies (Indian Accounting Standards) Rules 2015, as amended, and other accounting principles generally accepted in India, (the "Audited Consolidated Financial Statements"), which have been approved by the Board of Directors at their meetings held on November 15, 2021, and December 30, 2020, respectively.
 - c) Audited Standalone Financial Statements of the Company as at and for the financial year ended March 31, 2019 prepared in accordance with Ind AS prescribed under Section 133 of the Act read with Companies (Indian Accounting Standards) Rules 2015, as amended, and other accounting principles generally accepted in India ("Audited Standalone Financial Statements") which have been approved by the Board of Directors at their meeting held on September 06, 2019;
- 5. For the purpose of our examination, we have relied on:
 - a) Independent Auditor's report jointly issued by "M Surana & Company" and "MSKA & Associates" Chartered Accountants ("we" or "us" or "our" or "Firm") dated December 30, 2021 on the Special Purpose Interim Consolidated Financial Statements of the Group as at and for the six months period ended September 30,2021 and Independent Auditor's report jointly issued by us dated November 15, 2021 and December 30, 2020 on the Audited Consolidated Financial Statements of the Group for the years ended March 31, 2021 and March 31, 2020 respectively as referred in Para 4 above.
 - b) Independent Auditor's report issued by previous auditor, M Surana & Company, dated September 6, 2019 on the Audited Standalone Financial Statements of the Company as at and for the year ended March 31, 2019.

The audit for the financial year ended March 31, 2019 was conducted by M Surana & Company. Accordingly reliance is placed on the Restated Standalone Balance Sheet, Restated Standalone Statement of Profit and Loss (including Other Comprehensive Income), the Restated Standalone Statement of Changes in Equity, the Restated Standalone Statement of Cash Flows for the year ended March 31, 2019 and the Statement of Significant Accounting Policies, and other explanatory information ("March 2019 Restated Standalone Financial Statements") examined by them for the said year. The examination report

included for the said year is based solely on the report submitted by M Surana & Company, wherein they have confirmed that March 2019 Restated Standalone Financial Statements:

- i) have been prepared after incorporating adjustments for the changes in accounting policies, any material errors and regroupings/ reclassifications retrospectively in the financial year as at and for the year March 31, 2019, to reflect the same accounting treatment as per the accounting policies and grouping/ classifications followed in the Audited Special Purpose Interim Consolidated Financial Statements of the Group as at and for the six months period ended September 30, 2021.
- ii) There are no qualifications in the auditors' reports on the Audited Standalone Financial Statements of the Company as at and for the year ended March 31, 2019 which require any adjustments to the March 2019 Restated Standalone Financial Statements; and
- iii) March 2019 Restated Standalone Financial Statements have been prepared in accordance with the Act, the SEBI ICDR Regulations and the Guidance Note.
- c) The Audited Consolidated Financial Statements of the Group for the years ended March 31, 2021 and March 31, 2020 and the Special Purpose Interim Consolidated Financial Statements of the Group for the six months ended September 30,2021 audited by us included an Emphasis of Matter /Other Matter Paragraph as follows:

<u>Audited Special Purpose Interim Consolidated Financial Statements of the Group for the six months period ended September 30, 2021:</u>

Emphasis of Matter Paragraph

"Attention is invited to Note 45 to the Special Purpose Interim Consolidated Financial Statements which states that the Management of the Group has made an assessment of the impact of COVID-19 on the Group's operations, financial performance and position as at and for the six months ended September 30, 2021 and has concluded that there is no impact which is required to be recognised in the Special Purpose Interim Consolidated Financial Statements".

Other Matter Paragraph

We did not audit the financial statements in respect of a subsidiary, Petunt Food Processors Private Limited, whose share of total assets, total revenues and net cash flows included which were audited by Vishal Chaturvedi and Associates ("Other Auditor") and whose audit reports have been furnished to us by the Group's Management and our opinion on the above aforesaid interim consolidated financial statements, in so far as it had related to the below mentioned amounts and disclosures included in respect of the subsidiary as mentioned above, is based solely on the audit report of the Other Auditor is as below:

(INR in Million)

ParticularsAs at and for the six months
ended September 30, 2021Total Assets402.25Total Revenue105.23Net Cash Inflow/(Outflow)11.29

Our opinion on the Audited Special Purpose Interim Consolidated Financial Statements is not modified in respect of these matters.

One of the subsidiary Company, Bikaji Foods (London) Limited was dissolved on July 20, 2021, therefore did not require consolidation.

Audited Consolidated Financial Statements of the Group for the year ended March 31, 2021:

Emphasis of Matter Paragraph

"Attention is invited to Note 45 to the Audited Consolidated Financial Statements which states that the Management of the Group has made an assessment of the impact of COVID-19 on the Group's operations, financial performance and position as at and for the year ended March 31, 2021 and has concluded that there is no impact which is required to be recognised in the Audited Consolidated Financial Statement".

Other Matter Paragraph

1. We did not audit the financial statements in respect of a subsidiary, Petunt Food Processors Private Limited, whose share of total assets, total revenues and net cash flows included which were audited by Vishal Chaturvedi and Associates ("Other Auditor") and whose audit reports have been furnished to us by the Group's Management and our opinion on the above aforesaid audited consolidated financial statements, in so far as it had related to the below mentioned amounts and disclosures included in respect of the subsidiary as mentioned above, is based solely on the audit report of the Other Auditor is as below:

(INR in Million)

Particulars	As at and for the year ended March 31, 2021
Total Assets	314.26
Total Revenue*	24.26
Net Cash Inflow/(Outflow)*	7.64

^{*} Total Revenue and Net Cash Inflow/(Outflow) from date of acquisition i.e. February 03, 2021 to March 31, 2021.

2. We did not audit the financial statements /financial information of an overseas wholly owned subsidiary (Bikaji Foods (London) Limited) of the Company whose share of total assets, total revenues and net cash inflows/ (outflows) included in the audited consolidated financial statements as at and for the year ended March 31, 2021 for the relevant year is tabulated below:

(INR in Million)

Particulars	As at and for the year ended March 31, 2021
Total Assets	11.81
Total Revenues	Nil
Net Cash Inflow/(Outflow)	(2.91)

These financial statements are unaudited and have been furnished to us by the Management and our opinion in so far as it relates to the amounts and disclosures included in respect of audited financial statements is based solely on such unaudited financial statement and other unaudited financial information. In our opinion and according to the information and explanation given to us by the Management, this financial statement and other financial information is not material to the Group.

Our opinion on the Audited Consolidated Financial Statements of the Group for the year ended March 31, 2021 is not modified in respect of these matters.

Audited Consolidated Financial Statements of the Group for the year ended March 31, 2020:

Emphasis of Matter Paragraph

"Attention is invited to Note 46 to the Consolidated Financial Statements which states that the Management of the Group has made an assessment of the impact of COVID-19 on the Group's operations, financial performance and position as at and for the year ended March 31, 2020 and has concluded that there is no impact which is required to be recognised in the Consolidated Financial Statements".

Other Matter Paragraph

We did not audit the consolidated management accounts of an overseas wholly owned subsidiary (Bikaji Foods (London) Limited) of the Company whose share of total assets, total revenues and net cash inflows/

(outflows) included in the Consolidated Financial Statements of the Company as at and for the year ended March 31, 2020 for the relevant year is tabulated below:

(INR in Million)

Particulars	As at and for the period ended March 31, 2020
Total Assets*	11.81
Total Revenues*	Nil
Net Cash Inflow/(Outflows)*	0.02

^{*} From the date of incorporation i.e. August 27, 2019

These financial statements are unaudited and have been furnished to us by the Management and our opinion in so far as it relates to the amounts and disclosures included in respect of audited financial statements is based solely on such unaudited financial statement and other unaudited financial information. In our opinion and according to the information and explanation given to us by the Management, this financial statement and other financial information is not material to the Group.

Our opinion on the <u>Audited Consolidated Financial Statements of the Group for the year ended March</u> 31, 2020 is not modified in respect of these matters.

d) The Audited Standalone Financial Statements of the Company for the year ended March 31, 2019 audited by one of the joint auditor, M Surana & Company included an Emphasis of Matter as follows:

Emphasis of Matter Paragraph

"Attention is invited to Note 16 to the Standalone financial statements regarding Insurance Claim Receivable in respect of loss damaging property, plant and equipment and also inventory due to fire which occurred on July 09, 2018 in the Company plant located at Karni Industrial area resulting in loss amounting to INR 17.26 million. These assets are secured through insurance. The Company had not lodged the claim regarding loss till March 31, 2019 and got settled in subsequent year." The above Emphasis of Matter did not give rise to any modification."

The opinion of M Surana & Company on the Audited Standalone Financial Statements is not modified in respect of this matter.

- e) The auditor of the subsidiary namely Petunt Food Processors Private Limited for the six months period ended September 30, 2021 and for the year ended March 31, 2021 have examined the restatement of the financial statements for the subsidiary Petunt Food Processors Private Limited and have confirmed that:
 - i. The restatements have been made after incorporating adjustments for the changes in accounting policies, any material errors and regroupings/ reclassifications retrospectively in case of Petunt Food Processors Private Limited included in the Restated Financial Statements for the period ended September 30, 2021 and year ended March 31, 2021, to reflect the same accounting treatment as per the accounting policies and grouping/ classifications followed in the Audited Special Purpose Interim Financial Statements of the Group as at and for the six months period ended September 30, 2021.
 - ii. There are no qualifications in the auditors' reports of Petunt Food Processors Private Limited as at and for the period ended September 30, 2021 and for the year ended March 31, 2021 which require any adjustments to the Restated Financial Statements; and
 - iii. The restated financial statements of Petunt Food Processors Private Limited as at and for the period ended September 30, 2021 and for the year ended March 31, 2021 have been prepared in accordance with the Act, the SEBI ICDR Regulations and the Guidance Note.
- 6. Based on the above and according to the information and explanations given to us and also on reliance placed on examination report submitted by the previous auditor M Surana & Company and examination report of subsidiary auditor Vishal Chaturvedi & Associates for the period as stated above, we report that:

- i) The Restated Financial Statements have been prepared after incorporating adjustments for the changes in accounting policies, any material errors and regroupings/ reclassifications retrospectively for the years ended March 31, 2021, March 31, 2020 and March 31, 2019, to reflect the same accounting treatment as per the accounting policies and grouping/classifications followed in the Audited Special Purpose Interim Consolidated Financial Statements of the Group as at and for the six months ended September 30, 2021.
- There are no qualifications in the auditor's reports on the (i) Audited Special Purpose Consolidated Financial Statements of the Group as at and for the six months September 30, 2021, (ii) Audited Consolidated Financial Statements as at and for the years ended March 31, 2021 and March 31, 2020, and (iii) Audited Standalone Financial Statements as at and for the year ended March 31, 2019 which require any adjustments to the Restated Financial Statements. There are certain Emphasis of Matter and Other Matters (refer paragraph 5(a) to 5(e) above), which do not require any adjustment to the Restated Financial Statements; and
- iii) The Restated Financial Statements have been prepared in accordance with the Act, the SEBI ICDR Regulations and the Guidance Note.
- 7. We have not audited any financial statements of the Group as at any date or for any period subsequent to September 30, 2021. Accordingly, we express no opinion on the financial position, results of operations, cash flows and statement of changes in equity of the Group as at any date or for any period subsequent to September 30, 2021.
- 8. The Restated Financial Statements do not reflect the effects of events that occurred subsequent to the respective dates of the reports on the Audited Consolidated Financial Statements and Audited Standalone Financial Statements mentioned in paragraph 4 above.
- 9. This report should not in any way be construed as a reissuance or re-dating of any of the previous auditor's reports issued by us or by one of the Joint Auditor (M Surana & Company) or Other Auditor, nor should this report be construed as a new opinion on any of the financial statements referred to herein.
- 10. We have no responsibility to update our report for events and circumstances occurring after the date of this report.
- 11. Our report is intended solely for use of the Board of Directors and for inclusion in the DRHP to be filed with the SEBI, BSE and NSE, as applicable in connection with the proposed issue. Our report should not be used, referred to or distributed for any other purpose without prior consent in writing. Accordingly, we do not accept or assume any liability or any duty of care towards any other person to whom this report is shown or into whose hands it may come without our prior consent in writing.

For M Surana & Company Chartered Accountants Firm Registration No. 015312C For M S K A & Associates Chartered Accountants Firm Registration No. 105047W

Manish Surana

Partner

UDIN: 22077597ADHHFA3953

Place: Bikaner

Date: February 21, 2022

Amit Mitra Partner UDIN: 22094518ADHGLP3866

Place: Bikaner

Date: February 21, 2022

Particulars	Note No. Annexure VII	As at September 30, 2021	As at March 31, 2021	As at March 31, 2020	As at March 31, 2019
ASSETS					
NON-CURRENT ASSETS					
Property, plant and equipment	3	4,155.34	4,071.18	3,904.03	3,821.47
Capital work-in-progress	4	591.90	360.77	28.83	131.31
Investment property	5	37.08	37.08	52.08	28.27
Intangible assets	6	16.93	19.01	14.93	17.01
Right-of-use asset	39	281.10	98.54	96.82	101.28
Financial assets	37	201.10	70.34	70.02	101.20
Investment	7	4 400 70	687.98	365.01	29.92
	8	1,100.78	170.45		114.62
Other financial assets		242.10		49.59	
Other assets	9	345.17	337.20	160.25	89.45
Income tax assets (net)	10	32.21	31.42	68.83	38.64
TOTAL NON-CURRENT ASSETS	=	6,802.61	5,813.63	4,740.37	4,371.97
CURRENT ASSETS					
Inventories	11	838.68	567.68	364.86	383.27
Financial assets					
Loans	12	48.93	12.22	60.14	-
Trade receivables	13	846.80	473.09	417.13	389.78
Cash and cash equivalents	14	153.69	17.59	44.05	172.42
Bank balances other than cash and cash equivalents	15	1,359.77	856.48	838.72	789.61
Other financial assets	16	330.66	190.96	203.13	124.00
Other assets	17	281.30	239.83	98.03	77.91
TOTAL CURRENT ASSETS	- "	3,859.83	2,357.85	2,026.06	1,936.99
TOTAL ASSETS	=	10,662.44	8,171.48	6,766.43	6,308.96
	=		-,	-,,	-,,
EQUITY AND LIABILITIES					
EQUITY					
Equity share capital	18	249.95	243.13	243.13	243.13
Other equity	19	7,719.82	5,813.55	5,048.56	4,454.59
Total equity attributable to shareholders of the Company		7,969.77	6,056.68	5,291.69	4,697.72
Non-controlling interest	_	8.49	18.39	0.00	-
TOTAL EQUITY	_	7,978.26	6,075.07	5,291.69	4,697.72
NON-CURRENT LIABILITIES					
Financial liabilities					
Borrowings	20	317.23	142.06	169.04	340.54
Lease liabilities	39	166.45	8.27	4.60	5-10.54
Provisions	21	13.18	19.20	40.64	21.23
Deferred tax liabilities (net)	22	294.48	293.24	334.79	386.43
Other liabilities	26	16.40	12.54	334.79	300.43
TOTAL NON-CURRENT LIABILITIES	²⁰ -	807.74	475.31	549.07	748,20
TOTAL NON-CORRENT LIABILITIES	-	607.74	4/3,31	349.07	746,20
CURRENT LIABILITIES					
Financial liabilities					
Borrowings	20	750.05	719.47	353.98	382.54
Lease liabilities	39	24.93	4.54	11.88	12.13
Trade payables	23	275		11.55	12.13
Total outstanding dues of micro enterprises and small enterprises; and	23	169.33	51.05	12.10	37.82
Total outstanding dues of micro enterprises and small enterprises, and		489.54	373.55	130.89	254.73
small enterprises		-109.34	3/3.33	130.09	234.73
	3.4	207.71	224 77	277 52	404.54
Other financial liabilities	24	206.41	231.77	277.53	101.54
Other liabilities	26	145.67	112.05	111.92	58.73
Provisions	21	41.56	28.96	27.37	15.55
Current tax Liabilities (net)	25	48.95	99.71	-	•
TOTAL CURRENT LIABILITIES	_	1,876.44	1,621.10	925.67	863.04
TOTAL LIABILITIES	_	2,684.18	2,096.41	1,474.74	1,611.24
TOTAL EQUITY AND LIABILITIES	_	10,662.44	8,171.48	6,766.43	6,308.96

Note: The above statement should be read with Significant Accounting Policies forming part of the Restated Financial Statements in Annexure V, Statement of Adjustments to Restated Financial Statements in Annexure VIII.

As per our report of even date

For MSKA & Associates For Chartered Accountants Ch Firm Registration No.: 105047W Fir

For M Surana & Company Chartered Accountants Firm Registration No.: 015312C

Amit Mitra Manish Surana
Partner Partner
Membership No.: 094518 Membership No.: 077597
Place: Gurugram Place: Bikaner
Date: February 21, 2022 Date: February 21, 2022

For and on behalf of the Board of Directors of Bikaji Foods International Limited CIN: U15499RJ1995PLC010856

Shiv Ratan Agarwal
Chairman
DIN: 00192929
DIN: 00192990
Place: Bikaner
Date: February 21, 2022
Deepak Agarwal
Managing Director
Div: 00192890
Div: 0192890
Place: Bikaner
Date: February 21, 2022
Date: February 21, 2022

Rishabh Jain Divya Navani
Chief Financial Officer Company Secretary
PAN: AEAPJ1574L Membership No.: 026014
Place: Bikaner
Date: February 21, 2022 Date: February 21, 2022

Particulars	Note No. Annexure VII	For the six months period ended September 30, 2021	Year ended March 31, 2021	Year ended March 31, 2020	Year ended March 31, 2019
Revenue:					
Revenue from operations	27	7,717.32	13,107.49	10,745.51	9,013.62
Other income	28	53.99	114.63	83.50	92.84
Total income		7,771.31	13,222.12	10,829.01	9,106.46
Expenses:					
Cost of materials consumed	29	5,666.96	9,092.57	7,208.37	6,279.67
Purchase of stock-in-trade		207.23	311.55	227.42	187.78
Changes in inventories of finished goods	30	(229.98)	(35.17)	13.37	(24.11)
Employee benefits expense	31	441.80	698.75	646.13	549.81
Depreciation, amortisation and impairment expenses	32	179.81	331.20	341.95	227.53
Finance costs	33	33.12	29.95	51.14	39.46
Other expenses	34	914.59	1,592.14	1,704.22	1,087.76
Total expenses		7,213.53	12,020.99	10,192.60	8,347.90
Profit before tax		557.78	1,201.13	636.41	758.56
Tax expense:					
Current tax	22	149.81	309.75	155.21	180.86
Deferred tax charge / (credit)	22	(1.33)	(11.98)	(82.51)	66.79
Tax expenses of earlier year	22	-	-	-	1.62
Profit after tax		409.30	903.36	563.71	509.29
Other comprehensive income					
Items that will not be reclassified to profit or loss					
Net (loss) / gain on equity instrument through other comprehensive income		11.53	(113.43)	132.49	(0.15)
Remeasurement (loss) on defined benefit plans		(1.48)	(4.99)	(13.75)	(9.55)
	20			, ,	
Income tax benefit/ (charge) relating to Items that will not be reclassified to profit or loss	22	(2.57)	29.81	(30.43)	3.39
Items that will be reclassified to profit or loss					
Exchange difference on translation of foreign operations		-	0.94	(0.05)	-
Income tax (charge) / benefit relating to Items that will not be reclassified to profit or loss	22	·=·	(0.24)	0.01	-
Total other comprehensive (loss) / income for the period / year (net of tax)		7.48	(87.91)	88.27	(6.31)
Total comprehensive income		416.78	815.45	651.98	502.98
Profit after tax is attributable to					
Owners of the holding Company		419.27	902.07	563.71	509.29
Non-controlling interest		(9.97)	1.29	0.00	=
Other comprehensive income is attributable to					
Owners of the holding Company		7.55	(87.91)	88.27	(6.31)
			(07.91)		(0.31)
Non-controlling interest		(0.07)	-	0.00	-
Total comprehensive income is attributable to					
Owners of the holding Company		426.82	814.16	651.98	502.96
Non-controlling interest		(10.04)	1.29	0.00	-
Earnings per equity share [Equity shares of face value of INR 1 each]	2.4(5)				
Basic and diluted (adjusted)	34(C)	1.71	3.71	2.32	2.11

Note: The above statement should be read with Significant Accounting Policies forming part of the Restated Financial Statements in Annexure V, Statement of Adjustments to Restated Financial Statements in Annexure VI and Notes to Restated Financial Statements in Annexure VII.

As per our report of even date

Amit Mitra

Membership No.: 094518

Date: February 21, 2022

Place: Gurugram

Partner

Chartered Accountants
Firm Registration No.: 105047W

For M Surana & Company Chartered Accountants Firm Registration No.: 015312C

Manish Surana Partner Membership No.: 077597 Place: Bikaner Date: February 21, 2022 For and on behalf of the Board of Directors of Bikaji Foods International Limited CIN: U15499RJ1995PLC010856

Shiv Ratan Agarwal
Chairman
DIN: 00192929
DIN: 00192929
DIN: 00192800
Place: Bikaner
Date: February 21, 2022
Date: February 21, 2022

Rishabh Jain Divya Navani
Chief Financial Officer
PAN: AEAPJ1574L Company Secretary
Place: Bikaner
Date: February 21, 2022
Date: February 21, 2022

Particulars	For the six months period ended	Year ended March 31, 2021	Year ended March 31, 2020	Year ended March 31, 2019
	September 30, 2021			
CASH FLOW FROM OPERATING ACTIVITIES Net profit before tax	557.78	1,201.13	636.41	758.56
Adjustments for:	337.76	1,201.13	030.41	736.30
Depreciation, amortisation and impairment expenses	179.81	331.20	341.95	227.53
Foreign exchange loss / (gain), net	1.03	(1.48)	(6.93)	(10.28)
Gain on Lease Modification	(1.22)	(0.44)		-
Interest income	(32.85)	(68.65)	(74.59)	(63.35)
Liabilities written back to the extent no longer required	(15.21)	(42.14)	(0.66)	(2.49)
Amortisation of deferred grant income Finance costs	(1.50) 33.12	(0.26) 29.95	- 51.14	39.46
Fair value adjustment on Investment	(2.66)	11.36	23.90	37.40
Provision for doubtful debts	0.99	5.25	1.83	5.83
Bad debts/ advances written off	1.62	0.46	1.87	13.59
Property, plant and equipment written off	-	•		1.12
Security deposits written off	2.00	-	-	-
Amortisation of Security Deposit	0.50	0.42	-	-
Interest income on Security Deposit	(0.42)	(1.51)	(0.22)	(0.22)
Provision for slow moving inventory Loss due to fire	4.50	11.30	1.12 2.47	0.93
Provision for refund liabilities	3.86	5.32	2.47	
(Gain) / loss on sale of property, plant and equipments (net)	(0.12)	0.75	6.12	0.53
(/				
OPERATING PROFIT BEFORE WORKING CAPITAL CHANGES	731,23	1,482.66	984.41	971.21
Adjustments for:	(274 02)	(E4 47)	(24.42)	/E/ 07\
(Increase) in trade receivables (Increase) / decrease in loans	(374.83) (38.41)	(51.67) 47.92	(24.12) (60.15)	(56.07) 18.39
(Increase) / decrease in other current financial assets	0.13	10.57	(79.92)	(18.20)
(Increase) in other current assets	(42.49)	(101.28)	(22.61)	(28.01)
(Increase) / decrease in inventories	(275.33)	(212.76)	17.30	(69.44)
(Increase) / decrease in other non-current financial assets	1.62	(19.68)	34.84	(7.53)
(Increase) in other non-current assets	(20.11)	(26.93)	(80.50)	(3.90)
Increase/ (decrease) in trade payables	234.38	266.86	(149.56)	74.40
Increase/ (decrease) in other current financial liabilities	45.16	39.45	(20.17)	(68.12)
Increase/ (decrease) other current liabilities	34.12 20.16	(15.76)	53.81	(8.98)
(Decrease) / increase in provisions CASH GENERATED FROM OPERATIONS	315.63	(26.89) 1,392.49	10.12 663.45	96.98 900.73
Tax paid (net of refund , including interest)	(201.64)	(172.63)	(116.86)	(213.68)
NET CASH GENERATED FROM OPERATING ACTIVITIES (A)	113,99	1,219.86	546.59	687.05
CASH ELOW EDOM INVESTINIC ACTIVITIES.				
CASH FLOW FROM INVESTING ACTIVITIES: Purchase of property, plant and equipments	(513.08)	(744.32)	(411.05)	(751.39)
Consideration paid (net of cash acquired) on business combination (Refer Note 46)	(313.00)	32.81	(411.03)	(731.37)
Sale of Investment in equity instrument	-	0.55		-
Investment in deposits	(732.38)	(119.80)	(18.08)	(244.34)
Sale of property, plant and equipments	4.27	6.90	5.67	18.77
Interest received	43.14	83.47	74.81	63.35
Investment in equity share	-	-	-	(0.50)
Investment in preference shares Investment in Other Instruments	(207 50)	(449.20)	(224 50)	(1.00)
NET CASH USED IN INVESTING ACTIVITIES (B)	(397.50) (1,595.55)	(448.30) (1,188.69)	(226.50) (575,15)	(915.11)
TEL CAST OSES IN INVESTIGACITY IES	(1,575.55)	(1,100.07)	(373.13)	(713.11)
CASH FLOW FROM FINANCING ACTIVITIES :				
Proceed from issue of shares (including security premium)	1,500.00	-	•	1,220.00
Issue expenses paid	(0.75)	-		(38.46)
Proceeds from borrowings Repayments of borrowings	238.85 (83.98)	49.00 (234.51)	8.68 (152.28)	263.10 (767.76)
Net change in cash credit	83.81	184.25	(56.79)	(177.76)
Grant received	-	19.89	-	- (
Dividend paid (including dividend distribution tax)	-	(48.63)	(58.92)	(58.92)
Principal paid on lease liabilities	(8.55)	(29.97)	(4.14)	(4.63)
Interest paid	(30.15)	(29.17)	(49.09)	(36.54)
Interest paid on lease liabilities	(2.51)	(1.50)	(2.05)	(1.46)
NET CASH (USED IN)/ GENERATED FROM FINANCING ACTIVITIES (C)	1,696.72	(90.64)	(314.59)	397.57
NET INCREASE / (DECREASE) IN CASH AND CASH EQUIVALENTS (A+B+C) OPENING CASH AND CASH EQUIVALENTS	215.16 (229.26)	(59.47)	(343.15) 172.42	169.51
EXCHANGE DIFFERENCE ON TRANSLATION OF FOREIGN OPERATIONS	(227.20)	(170.73) 0.94	172.42	2.91
CLOSING CASH AND CASH EQUIVALENTS	(14.10)	(229.26)	(170,73)	172,42
Reconciliation of cash and cash equivalents with the Balance Sheet				
Cash and Bank Balances as per Balance Sheet Balance with banks				
- On current accounts (refer note 14)	76.48	15.98	42.84	170.81
Cheques on hand (refer note 14)	75.00	13.70		170.01
In grant escrow account (refer note 15)	-	4.36		
Cash on hand (refer note 14)	2.21	1.61	1.21	1.61
Bank overdraft (refer note 20)	(0.79)	-		-
Loans repayable on demand (refer note 20)	(167.00)	(200.00)		
Book overdraft (refer note 24)		(51.21)	(214.78)	-
Cash and cash equivalents at the end of the period/ year	(14.10)	(229.26)	(170.73)	172,42

Particular	For the six months period ended September 30, 2021	Year ended March 31, 2021	Year ended March 31, 2020	Year ended March 31, 2019
Movement in financial liabilities:				
Non-current and Current borrowings				
Opening balance	259.49	306.38	449.98	954.64
Additions through business acquisitions (Refer note 46)	•	138.62	-	
Repayment of Borrowing - including interest	(83.98)	(234.51)	(152.28)	(767.76)
Proceeds from borrowings	238.85	49.00	8.68	263.10
Closing balance	414,36	259.49	306,38	449.98
Reconciliation of Non-current and current borrowings with the Balance Sheet				
Secured term loans from banks (refer note 20)	317.23	142.06	169.04	340.54
Current maturities of long term loan (refer note 20)	95.33	67.35	135.12	106.89
Short term loan against fixed deposits (refer note 20)	•	49.00	-	
Interest payable on borrowings (refer note 24)	1.80	1.08	2.22	2.55
Total Non-current and current borrowings	414,36	259.49	306,38	449.98
Movement in Lease liabilities				
Opening Balance	12.81	16.48	20.62	
Cash Movements				
Payment of lease liabilities	(11.06)	(31.05)	(6.19)	(4.63)
Non Cash Movements				
Recognition of lease liabilities	189.98	9.72	-	15.30
Additions through business acquisitions (Refer note 46)	-	146.98	-	-
Interest expense for the period / year	7.21	1.50	2.05	1.46
Lease liabilities written back	(6.34)	(130.38)	-	
Gain on Lease Modification	(1.22)	(0.44)	-	
Closing Balance of Lease Libilities	191,38	12.81	16.48	12,13
Reconciliation of Lease liabilities with the Balance Sheet				
Lease liabilities - non Current	166.45	8.27	4.60	-
Lease liabilities - Current	24.93	4.54	11.88	12.13
Total Lease liabilities	191.38	12.81	16.48	12,13

Note: The above statement should be read with Significant Accounting Policies forming part of the Restated Financial Statements in Annexure V, Statement of Adjustments to Restated Financial Statements in Annexure VI and Notes to Restated Financial Statements in Annexure VII.

As per our report of even date

For MSKA & Associates

Chartered Accountants Firm Registration No.: 105047W

Amit Mitra Partner Membership No.: 094518 Place: Gurugram Date: February 21, 2022

For M Surana & Company Chartered Accountants Firm Registration No.: 015312C

Manish Surana Partner Membership No.: 077597 Place: Bikaner Date: February 21, 2022

For and on behalf of the Board of Directors of Bikaii Foods International Limited CIN: U15499RJ1995PLC010856

Shiv Ratan Agarwal Deepak Agarwal Managing Director Chairman DIN: 00192929 DIN: 00192890 Place: Bikaner Place: Bikaner Date: February 21, 2022 Date: February 21, 2022

Rishabh Jain Divya Navani Chief Financial Officer Company Secretary PAN: AEAPJ1574L Membership No.: 026014 Place: Bikaner Place: Bikaner Date: February 21, 2022 Date: February 21, 2022

Equity Share Capital:

	As at September 30, 2021		As at March 31, 2021		As at March 31, 2020		As at March 31, 2019	
Particulars	Number of shares (in million)	Amount	Number of shares (in million)	Amount	Number of shares (in million)	Amount	Number of shares (in million)	Amount
Shares outstanding at the beginning of the reporting period / year	24.31	243.13	24.31	243.13	24.31	243.13	23.34	233.41
Changes in equity share capital during the current period / year	0.68	6.82	-	-	-	-	0.97	9.72
Shares outstanding at the end of the period / year	24.99	249.95	24.31	243.13	24.31	243,13	24.31	243,13
				· · · · · · · · · · · · · · · · · · ·				

Other Equity			Other Equity			Other Comprehensive Income				
Particulars	Securities premium	General reserve	Capital reserve	Retained earnings	Total other equity		Foreign Currency Translation Reserve	Total equity attributable to share holders of the holding Company	Attributable to noncontrolling interest	Total
Balance as at April 01, 2018	871.91	19.31	-	1,942.99	2,834.21	(0.02)	-	2,834.19	-	2,834.19
Profit for the year	-	-	-	509.29	509.29	-	-	509.29		509.29
Remeasurement gain/ (loss) on defined benefit plans (net of tax)	-	-	-	(1.68)	(1.68)	-	-	(1.68)		(1.68)
Net fair valuation gain on equity instrument through OCI (net of tax)		-		-	-	(0.10)		(0.10)		(0.10)
Total comprehensive income for the year	871.91	19.31	-	2,450.60	3,341.82	(0.12)	-	3,341.70		3,341.70
Issue of share capital during the year	1,210.28	-		-	1,210.28	-		1,210.28		1,210.28
Share issue expenses	(38.46)				(38.46)	-		(38.46)		(38.46)
Dividend	-	-	-	(48.63)	(48.63)	-	-	(48.63)		(48.63)
Taxes on dividend	-			(10.30)	(10.30)	-		(10.30)		(10.30)
Balance as at March 31, 2019	2,043.73	19,31	-	2,391.67	4,454.71	(0.12)	-	4,454.59	-	4,454.59
Ind AS 116 transition adjustment (Refer annexure VI)	-		-	0.84	0.84	-	-	0.84		0.84
Profit for the year	-	-	-	563.71	563.71	-	-	563.71	0.00	563.71
Remeasurement gain/ (loss) on defined benefit plans (net of tax)				(10.23)	(10.23)	-	-	(10.23)		(10.23)
Net gain/ (loss) on equity instrument through other comprehensive income (net of tax)					-	98.54	-	98.54		98.54
Exchange difference on translation of foreign operations (net of tax)	-	-	-	-	-	-	0.04	0.04		0.04
Total comprehensive income for the year	2,043.73	19.31	-	2,945.99	5,009.03	98.42	0.04	5,107.49	0.00	5,107.49
Dividend	-	-	-	(48.63)	(48.63)	-	-	(48.63)		(48.63)
Taxes on dividend	-	-	-	(10.30)	(10.30)	-	-	(10.30)		(10.30)
Balance as at March 31, 2020	2,043.73	19,31	-	2,887.06	4,950.10	98.42	0.04	5,048.56	0.00	5,048.56
Profit for the year	-		-	902.07	902.07	-	-	902.07	1.29	903.36
Remeasurement gain/ (loss) on defined benefit plans (net of tax)	-			(3.73)	(3.73)	-	-	(3.73)		(3.73)
Net gain/ (loss) on equity instrument through other comprehensive income (net of tax)		-	-	-	-	(84.88)	-	(84.88)	-	(84.88)
Foreign Currency translation income for the year (net of tax)		-	-	-	-	-	0.70	0.70	•	0.70
Total comprehensive income for the year	2,043.73	19.31	-	3,785.40	5,848.44	13.54	0.74	5,862.72	1.29	5,864.01
Add: Acquired through acquisition	-	-	-	-	-	-	-		1.65	1.65
Less: write offs	-	-	-	-	-	-	-	-	(0.01)	(0.01)
Less: Non reciprocal capital contribution made to non wholly owned subsidiary	-	-	-	(15.46)	(15.46)	-	-	(15.46)	15.46	-
Dividend	-	-	-	(48.63)	(48.63)	-	-	(48.63)	-	(48.63)
Addition due to business combination	-	-	14.92	-	14.92	-	-	14.92		14.92
Balance as at March 31, 2021	2,043.73	19.31	14.92	3,721.31	5,799.27	13.54	0.74	5,813.55	18.39	5,831.94
Profit for the period	-	-	-	419.27	419.27	-	-	419.27	(9.97)	409.30
Remeasurement gain/ (loss) on defined benefit plans (net of tax)	-	-	-	(1.17)	(1.17)	-	-	(1.17)	0.07	(1.10)
Net gain/ (loss) on equity instrument through other comprehensive income (net of tax)	-	-	-	-	-	8.63	-	8.63	-	8.63
Less: Written off of Reserve created in previous year related to one subsidiary which	-	-	-	(12.15)	(12.15)	-	(0.74)	(12.89)	-	
has been striked off in current period										(12.89)
Total comprehensive income for the period	2,043.73	19,31	14.92	4,127.26	6,205.22	22.17	-	6,227.39	8.49	6,235.88
Issue of share capital during the period	1,493.18	-	-	-	1,493.18	-	-	1,493.18	-	1,493.18
Share issue expenses	(0.75)	-	-	-	(0.75)		-	(0.75)	-	(0.75)
Balance as at September 30, 2021	3,536.16	19.31	14.92	4,127.26	7,697.65	22.17	-	7,719.82	8.49	7,728.31

Note: The above statement should be read with Significant Accounting Policies forming part of the Restated Financial Statements in Annexure V, Statement of Adjustments to Restated Financial Statements in Annexure VI and Notes to Restated Financial Statements in Annexure VI.

As per our report of even date

For MSKA & Associates Chartered Accountants Firm Registration No.: 105047W

Amit Mitra Partner Membership No.: 094518 Place: Gurugram Date: February 21, 2022 For M Surana & Company Chartered Accountants Firm Registration No.: 015312C

Manish Surana Partner Membership No.: 077597 Place: Bikaner Date: February 21, 2022 For and on behalf of the Board of Directors of Bikaji Foods International Limited CIN: U15499RJ1995PLC010856

Shiv Ratan Agarwal Chairman DIN: 00192929 Place: Bikaner Date: February 21, 2022 Deepak Agarwal Managing Director DIN: 00192890 Place: Bikaner Date: February 21, 2022

Rishabh Jain Chief Financial Officer PAN: AEAPJ1574L Place: Bikaner Date: February 21, 2022 Divya Navani Company Secretary Membership No.: 026014 Place: Bikaner Date: February 21, 2022

1. General information

The Restated financial Statements comprise financial statements of Bikaji Foods International Limited (the Holding Company) and its subsidiaries (collectively, the Group) for the period ended September 30, 2021 and for each years ended March 31, 2021, March 31, 2020 and March 31, 2019 that had been previously prepared and audited as per the requirements of Companies Act, 2013 and now restated as per the requirements of Securities and Exchange Board of India (Issue of Capital and Disclosure Requirements) Regulations, 2018, as amended ("the SEBI ICDR Regulations") issued by the Securities and Exchange Board of India ("SEBI") on September 11, 2018 as amended from time to time in pursuance of the Securities and Exchange Board of India Act, 1992 and Guidance note on reports in Company Prospectus (Revised 2019) ("Guidance Note") issued by the Institute of Chartered Accountants of India ("ICAI").

The Holding Company is a Company domiciled in India, with its registered office situated at F-196-199, F-178 and E-188, Bichhwal Industrial Area, Bikaner - 334006. (Rajasthan). The Holding Company was incorporated in year 1995 under the provisions of the Companies Act, 1956, then applicable in India. The Group is primarily involved in manufacturing, purchase and sale of snacks food.

The Restated Financial statements were authorised for issue in accordance with a resolution of the Directors on February 21, 2022.

2. Significant accounting policies

Significant accounting policies adopted by the Group are as under:

2.1 Basis of preparation of Restated Financial statements

a) Statement of compliance with Ind AS

The Restated financial statements of the group comprise of (i) the restated balance sheet as at September 30, 2021, March 31, 2021 and March 31, 2020, the restated statement of profit and loss (including other comprehensive income), the restated statement of changes in equity and the restated statement of cash flows for the six months period ended September 30, 2021 and for the years ended March 31, 2021 and March 31, 2020, and the statement of significant accounting policies, and other explanatory information relating to such financial periods; and (ii) the restated standalone balance sheet as at March 31, 2019, the restated standalone statement of profit and loss (including other comprehensive income), the restated standalone statement of changes in equity and the restated standalone statement of cash flows for the year ended March 31, 2019, and the relevant statement of significant accounting policies, and other explanatory information relating to the year ended March 31, 2019 (together referred to as 'Restated Financial statements').

The Restated Financial statements have been prepared on a going concern basis. The accounting policies are applied consistently to all the periods presented in the Restated Financial statements except where a newly issued accounting standard is initially adopted or a revision to an existing accounting standard requires change in accounting policy hitherto in use.

The Restated Financial statements has been prepared for inclusion in the Offer Document to be filed by the Company with the Securities and Exchange Board of India ('SEBI') in connection with proposed Initial Public Offering of its equity shares, in accordance with the requirements of:

- Section 26 of part I of Chapter III of the Act;
- relevant provisions of the Securities and Exchange Board of India (Issue of Capital and Disclosure Requirements) Regulations, 2018, issued by the Securities and Exchange Board of India ('SEBI') as amended in pursuance of the Securities and Exchange Board of India Act, 1992; and
- Guidance Note on Reports in Company Prospectuses (Revised 2019) issued by the Institute of Chartered Accountants of India ("ICAI").

The Restated Financial statements has been compiled by the Group from:

- Audited Special Purpose Interim Consolidated financial statements of the Group as at and for the six months period ended September 30, 2021 prepared in accordance with the Indian Accounting Standard 34 "Interim Financial Reporting" (referred to as "Ind AS") as prescribed under Section 133 of the Act read with Companies (Indian Accounting Standards) Rules 2015, as amended and other accounting principles generally accepted in India,
- Audited Consolidated financial statements of the Group as at and for year ended March 31, 2021, March 31, 2020 and audited standalone financial statements as at and for the year ended March 31, 2019 prepared in accordance with Ind AS as prescribed under Section 133 of the Act read with Companies (Indian Accounting Standards) Rules 2015, as amended and other accounting principles generally accepted in India and
- there were no changes in accounting policies during the year / period of these financial statements, except for the new and amended Ind AS-116- 'Leases'- Refer Annexure VI and Note 2.2;
- there were no material amounts which have been adjusted for in arriving at profit of the respective periods; and
- there were no material adjustments for reclassification of the corresponding items of income, expenses, assets and liabilities, in order to bring them in line with the groupings as per the audited special purpose interim consolidated financial statements of the Group as at and for the period ended September 30, 2021 and the requirements of the SEBI Regulations.

The group has given adjustments for lease accounting in accordance with Ind AS 116 which came into effect on April 01, 2018 using modified retrospective approach and all the related figures have been reclassified/ regrouped to give effect to the requirements of Ind AS 116, refer Annexure VI - "Statement of adjustments to Restated Financial Statements".

b) Basis of measurement

The Restated Financial statements have been prepared on accrual basis and under historical cost convention, except for certain financial assets and liabilities which are measured at fair value (refer para 2.2(S) of accounting policy).

The functional and presentation currency of the Company is Indian Rupee ("INR") which is the currency of the primary economic environment in which the Company operates.

All amounts disclosed in the Restated Financial statements and notes have been rounded off to the nearest "million" with two decimals, unless otherwise stated. Transactions and balances with values below the rounding off norm adopted by the group have been reflected as "0" in the relevant notes to Restated financial statements.

c) Basis of consolidation

Where the Company has control over an investee, it is classified as a subsidiary. The Company controls an investee if all three of the following elements are present: power over the investee, exposure to variable returns from the investee and the ability of the investor to use its power to affect those variable returns. Control is reassessed whenever facts and circumstances indicate that there may be a change in any of these elements of control.

The Restated Financial statements present the results of the Bikaji Foods International Limited and its subsidiaries as if they formed a single entity. Intercompany transactions and balances between group companies are therefore eliminated in full.

Subsidiaries considered in the Restated Financial Statements:

		Ownership interest (in %) (Direct)				
	Country of	September	March 31,	March	March	
Name of Company	incorporation	30, 2021	2021	31, 2020	31, 2019	
	United Kingdom	-	99.99	99.99	-	
Bikaji Foods (London)Ltd						
Petunt Foods Processors Private Limited	India	51.22	51.22	-		

d) Use of estimates

The preparation of Restated Financial statements in conformity with Ind AS requires the Management to make estimates and assumptions that affect the reported amount of assets and liabilities as at the Balance Sheet date, reported amount of revenue and expenditure for the year/period and disclosures of contingent liabilities as at the Balance Sheet date. The estimates and assumptions used in the accompanying Restated Financial statements are based upon the Management's evaluation of the relevant facts and circumstances as at the date of the Restated Financial statements. Actual results could differ from these estimates. Estimates and underlying assumptions are reviewed on a year basis. Revisions to accounting estimates, if any, are recognised in the year/period in which the estimates are revised and in any future years affected. (refer para 2.2(V) of accounting policy).

2.2 Summary of significant accounting policies

A) Current/ non-current classification

The Group presents assets and liabilities in the balance sheet based on current/ non- current classification. An asset is treated as current when it is:

- Expected to be realised or intended to be sold or consumed in normal operating cycle,
- Held primarily for the purpose of trading,
- Expected to be realised within twelve months after the reporting year/period, or
- Cash or cash equivalent unless restricted from being exchanged or used to settle a liability for at least twelve months after the reporting year/period.

All other assets are classified as non-current.

A liability is current when:

- It is expected to be settled in normal operating cycle,
- It is held primary for the purpose of trading,
- It is due to be settled within twelve months after the reporting year/period, or
- There is no unconditional right to defer the settlement of the liability for at least twelve months after the reporting year/period.

The Group classifies all other liabilities as non-current.

Based on the nature of business and the time between the acquisition of assets for processing and their realisation in cash and cash equivalents, the Group has ascertained its operating cycle as twelve months for the purpose of current and non-current classification of assets and liabilities.

Deferred tax assets/liabilities are classified as non-current assets/liabilities.

B) Revenue recognition

a) Sale of goods

Revenue from sale of goods is recognised when control of the products being sold is transferred to our customer and when there are no longer any unfulfilled obligations. The performance obligations in our contracts are fulfilled at the time of dispatch, delivery or upon formal customer acceptance depending on the customer terms.

Revenue is measured at fair value of the consideration received or receivable, after deduction of any trade discounts, volume rebates and any taxes or duties collected on behalf of the government such as goods and services tax, etc. Accumulated experience is used to estimate the provision for such discounts and rebates. Revenue is recognised to the extent that it is highly probable a significant reversal will not occur.

For sale of goods wherein performance obligation is not satisfied, any amount received in advance is recorded as contract liability and recognized as revenue when goods are transferred to customers. Any amount of income accrued but not billed to customers in respect of such contracts is recorded as a contract asset. Such contract assets are transferred to Trade receivables on actual billing to customers.

In case customers have the contractual right to return goods, an estimate is made for goods that will be returned and a liability is recognised for this amount using the best estimate based on accumulated experience.

b) Solar income and sale of renewable energy certificate

Revenue from supply of energy is accounted on the basis of billings to state transmission utility and includes unbilled revenues accrued up to the end of the accounting year/period.

In respect of its certain power generating units in Rajasthan, basic tariffs are subject to review by respective state regulators, adjustments if any, are made in the year of such adjustment when it can be reliably ascertained. Revenue is booked on certainty of realisability.

Revenue from renewable energy certificate are recognised when its reliability is established. Accordingly, sales is recorded at the time of acceptance of bid in the India Energy Exchange ('IEX'). Such certificates can be traded on IEX and PXIL.

c) Other income

Interest income is recognised using the effective interest rate (EIR) method.

Dividend income on investments is recognised when the right to receive dividend is established.

C) Property, plant and equipments

Freehold land is carried at historical cost. All other items of property, plant and equipments are stated at historical cost less depreciation. Historical cost includes expenditure that is directly attributable to the acquisition of the items.

The cost of a self-constructed item of property, plant and equipments comprises the cost of materials, direct labour and any other costs directly attributable to bringing the item to its intended working condition including capitalised borrowing costs, if any, and estimated costs of dismantling, removing and restoring the site on which it is located, wherever applicable.

Subsequent costs are included in the asset's carrying amount or recognised as a separate asset, as appropriate, only when it is probable that future economic benefits associated with the item will flow to the Company and the cost of the item can be measured reliably. The carrying amount of any component accounted for as a separate asset is derecognised when replaced. All other repairs and maintenance are charged to statement of profit and loss during the reporting year/period in which they are incurred.

The present value of the expected cost for the decommissioning of an asset after its use is included in the cost of the respective asset if the recognition criteria for a provision are met.

An item of property, plant and equipments and any significant part initially recognised is derecognised upon disposal or when no future economic benefits are expected from its use or disposal. Any gain or loss arising on derecognition of the asset (calculated as the difference between the net disposal proceeds and the carrying amount of the asset) is included in the statement of profit and loss when the asset is derecognised.

Capital Work in Progress

The cost of the assets not put to use before such date are disclosed under the head 'Capital work-in-progress.

D) Depreciation methods, estimated useful life and residual value

Depreciation is calculated using the straight-line method to allocate their cost, net of their residual value, over their estimated useful lives. The Group has used the following rates to provide depreciation on its property, plant and equipments which are similar as compared to those prescribed under the Schedule II to the Act.

Property, plant and equipments	Estimated useful life
Plant and equipments	15 Years
Factory building	30 Years
Buildings	
- Office building with RCC frame structure	60 Years
- Flats (i.e. other building)	60 Years
Furniture and fixtures	10 Years
Office equipment	5 Years
Vehicles	
- Scooters and motorcycles	10 Years
- Motor cars and trucks	8 Years
Computers and peripherals	
- Servers and networks	6 Years
- End user devices, such as, desktops, laptops etc.	3 Years

The management has estimated, supported by assessment by company's professionals, that the useful life of the following categories of assets are lower than that indicated in Schedule II, based on usage profile of the respective asset category:

Category	Useful lives estimated by
	the management
Furniture and fixtures	6 Years
Plant and machinery	25 Years

Individual assets costing INR 5,000 or less are fully depreciated in the year/period of purchase. The residual values are not more than 5% of the original cost of the asset. The residual values and useful lives of property, plant and equipments are reviewed, and adjusted if appropriate, at the end of each reporting year/period.

The useful lives is reviewed at least at each year/period-end. Changes in expected useful lives are treated as change in accounting estimates.

E) Investment properties

Property that is held for long-term rental yields or for capital appreciation or both, and that is not occupied by the Group, is classified as investment property. Investment property is measured initially at its cost, including related transaction costs and where applicable borrowing costs. Subsequent to initial recognition, investment property is measured at cost less accumulated depreciation and accumulated impairment losses, if any. Subsequent expenditure is capitalised to the asset's carrying amount only when it is probable that future economic benefits associated with

Bikaji Foods International Limited Annexure V Notes to the Restated Financial statements

the expenditure will flow to the Group and the cost of the item can be measured reliably. All other repairs and maintenance costs are expensed when incurred.

Investment properties are depreciated using the straight-line method over their estimated useful lives. The Group depreciates building component of investment property over 60 years from the date of original purchase. The useful life has been determined based on technical evaluation performed by the Management's expert.

Though the Group measures investment property using cost based measurement, the fair value of investment property is disclosed in the notes. Fair values are determined based on an annual evaluation performed by an accredited external independent valuer applying a valuation model recommended by the International Valuation Standards Committee.

Investment properties are derecognised either when they have been disposed of or when they are permanently withdrawn from use and no future economic benefit is expected from their disposal. The difference between the net disposal proceeds and the carrying amount of the asset is recognised in the statement of profit and loss in the year/period of derecognition.

F) Intangible asset

Intangible assets including those acquired by the Group are initially measured at acquisition cost. Such intangible assets are subsequently stated at acquisition cost, net of accumulated amortisation.

The Group amortises intangible assets with a finite useful life using the straight-line method over the following year:

A summary of amortisation policies applied to the Group intangible assets is as below:

Intangible assets	Useful life
Trademarks	10 Years
ERP software licences	10 Years

Intangible assets with finite lives are assessed for impairment whenever there is an indication that the intangible asset may be impaired. The amortisation year and the amortisation method for an intangible asset with a finite useful life are reviewed at least at the end of each reporting year/period.

G) Inventories

Raw material, packing material and finished goods

Inventories are valued at the lower of cost and net realisable value.

Costs incurred in bringing each product to its present location and condition are accounted for as follows:

Raw materials and packaging materials are valued at lower of cost and net realisable value. Cost includes purchase price, (excluding those subsequently recoverable by the enterprise from the concerned revenue authorities), freight inwards and other expenditure incurred in bringing such inventories to their present location and condition. In determining the cost, FIFO method is used.

Manufactured finished goods are valued at the lower of cost and net realisable value. Cost of manufactured finished goods comprises direct material, direct labour and an appropriate proportion of variable and fixed overhead expenditure, the latter being allocated on the basis of normal operating capacity.

Cost of inventories also includes all other costs incurred in bringing the inventories to their present location and condition.

Net realisable value is the estimated selling price in the ordinary course of business, less the estimated cost of completion and the estimated costs necessary to make the sale.

H) Segment reporting

Operating segments are reported in a manner consistent with the internal reporting provided to the chief operating decision maker (CODM).

The board of directors of the Group assesses the financial performance and position of the Group and makes strategic decisions. The board of directors, which has been identified as being the chief operating decision maker, consists of managing director and other directors. Refer note 38 for segment information presented.

I) Finance costs

Borrowing cost includes interest, amortisation of ancillary costs incurred in connection with the arrangement of borrowings.

General and Specific borrowing costs that are attributable to the acquisition, construction or production of an asset that necessarily takes a substantial year of time to get ready for its intended use or sale are capitalised as part of the cost of the respective asset. All the other borrowing costs are expensed in the year/period they occur.

J) Employee Benefits

a) Short-term obligations

Liabilities for wages and salaries, including non-monetary benefits that are expected to be settled wholly within 12 months after the end of the year in which the employees render the related service are recognised in respect of employees' services upto the end of the reporting year/period and are measured at the amount expected to be paid when the liabilities are settled. The liabilities are presented as current employee benefit obligations in the balance sheet.

Leave encashment: Accumulated leaves which are expected to be utilised within next 12 months are treated as short term employee benefit. The Group measures the expected cost of such absences as the additional amount that it expects to pay as a result of the unused entitlement that has accumulated at the reporting date.

b) Other long-term employee benefit obligations

i. Defined contribution plan

<u>Provident Fund:</u> Contribution towards provident fund is made to the regulatory authorities, where the Group has no further obligations. Such benefits are classified as Defined Contribution Schemes as the Group does not carry any further obligations, apart from the contributions made on a monthly basis which are charged to the Statement of Profit and Loss.

<u>Employee's State Insurance Scheme:</u> Contribution towards employees' state insurance scheme is made to the regulatory authorities, where the Group has no further obligations. Such benefits are classified as Defined Contribution Schemes as the Group does not carry any further obligations, apart from the contributions made on a monthly basis which are charged to the statement of profit and loss.

ii. Defined benefit plans

<u>Gratuity:</u> The Group operates a defined benefit gratuity plan in India, which requires contributions to be made to a fund set up by Life Insurance Corporation of India. Provision in respect of Gratuity is made as per actuarial valuation carried out by an independent actuary. The cost of providing benefits under the defined benefit plan is determined using projected unit credit method. Remeasurements, comprising of actuarial gains and losses, the effect of the asset ceiling, and the return on plan assets (excluding amounts included in net interest on the net defined benefit liability), are recognised immediately in the balance sheet with a corresponding debit or credit to retained earnings through Other Comprehensive Income in the year/period in which they occur. Remeasurements are not classified to Statement of Profit and Loss in subsequent years. Past service costs are recognised in Statement of Profit and Loss on the earlier of the date of the plan

amendment or curtailment and the date on which the Company recognises related restructuring costs. Net interest is calculated by applying the discount rate to the net defined benefit liability or asset. The Group recognises service costs comprising current service costs, past-service costs, gains and losses on curtailment and non-routine settlements, and net interest expense or income in the net defined benefit obligation as an expense in the statement of profit and loss.

K) Impairment of non-financial assets

The Group assesses, at each reporting date, whether there is an indication that an asset may be impaired. If any indication exists, or when annual impairment testing for an asset is required, the Group estimates the asset's recoverable amount. An asset's recoverable amount is the higher of an asset's or cash-generating unit's (CGU) fair value less costs of disposal and its value in use. Recoverable amount is determined for an individual asset, unless the asset does not generate cash inflows that are largely independent of those from other assets or group of assets. When the carrying amount of an asset or CGU exceeds its recoverable amount, the asset is considered impaired and is written down to its recoverable amount.

If assessing value in use, the estimated future cash flows are discounted to their present value using a pre-tax discount rate that reflects current market assessments of the time value of money and the risks specific to the asset. In determining fair value less costs of disposal, recent market transactions are taken into account. If no such transactions can be identified, an appropriate valuation model is used. These calculations are corroborated by valuation multiples, quoted share prices for publicly traded companies or other available fair value indicators.

The Group bases its impairment calculation on detailed budgets and forecast calculations, which are prepared separately for each of the Group's CGU's to which the individual assets are allocated.

Impairment losses are recognised in the statement of profit and loss.

For assets, an assessment is made at each reporting date to determine whether there is an indication that previously recognised impairment losses no longer exist or have decreased. If such indication exists, the Group estimates the asset's or CGU's recoverable amount. A previously recognised impairment loss is reversed only if there has been a change in the assumptions used to determine the asset's recoverable amount since the last impairment loss was recognised. The reversal is limited to the extent that the carrying amount of the asset does not exceed its recoverable amount, nor exceed the carrying amount that would have been determined, net of depreciation, had no impairment loss been recognised for the asset in prior years. Such reversal is recognised in the statement of profit and loss.

L) Provisions, contingent liabilities and contingent assets

Provision are recognised when there is a present obligation (legal or constructive) as a result of past event, it is probable that an outflow of resources embodying economic benefits will be required to settle the obligation and there is a reliable estimate of the amount of the obligation. Provisions are measured at the best estimate of the expenditure required to settle the present obligation at the Balance Sheet date.

If the effect of the time value of money is material, provisions are discounted using a current pre-tax rate that reflects, when appropriate, the risks specific to the liability. When discounting is used, the increase in the provision due to the passage of time is recognised as a finance cost.

Contingent liabilities are disclosed when there is a possible obligation arising from past events, the existence of which will be confirmed only by the occurrence or non-occurrence of one or more uncertain future events not wholly within the control of the Group or a present obligation that arises from past events where it is not either not probable that an outflow of resources will be required to settle or a reliable estimate of the amount cannot be made.

A contingent asset is not recognised unless it becomes virtually certain that an inflow of economic benefits will arise. When an inflow of economic benefits is probable, contingent assets are disclosed in the Restated Financial statements.

M) Foreign currency transactions and translations

The functional currency of the Group is the Indian Rupee. These Restated Standalone Financial Statements are presented in Indian Rupee.

Foreign currency transactions are translated into the functional currency using the exchange rates at the dates of the transactions. Foreign currency denominated monetary assets and liabilities are translated into the relevant functional currency at exchange rates in effect at the Balance Sheet date. The gains and losses resulting from such translations are included in net profit in the Statement of Profit and Loss.

Non-monetary assets and non-monetary liabilities denominated in a foreign currency and measured at fair value are translated at the exchange rate prevalent at the date when the fair value was determined. Non-monetary assets and non-monetary liabilities denominated in a foreign currency and measured at historical cost are translated at the exchange rate prevalent at the date of the transaction. The gain or loss arising on translation of non-monetary items measured at fair value is treated in line with the recognition of the gain or loss on the change in fair value of the item (i.e., translation differences on items whose fair value gain or loss is recognized in Other Comprehensive Income or Statement of Profit and Loss, respectively).

Transaction gains or losses realized upon settlement of foreign currency transactions are included in determining net profit for the period in which the transaction is settled.

N) Taxes

Tax expense for the year/period, comprising current tax and deferred tax are included in the determination of the net profit and loss for the year/period.

Current income tax

Current tax assets and liabilities are measured at the amount expected to be recovered or paid to the taxation authorities. The tax rates and tax laws used to compute the amount are those that are enacted or substantively enacted, at the reporting date. Current tax assets and tax liabilities are offset where the entity has a legally enforceable right to offset and intends either to settle on a net basis, or to realise the asset and settle the liability simultaneously.

Deferred tax

Deferred income tax is provided in full, using the balance sheet approach, on temporary differences arising between the tax bases of assets and liabilities and their carrying amounts in the Restated Financial statements. Deferred income tax is determined using tax rates (and laws) that have been enacted or substantially enacted by the end of the reporting year/period and are expected to apply when the related deferred income tax asset is realised or the deferred income tax liability is settled.

Deferred tax liabilities are recognised for all taxable temporary differences.

Deferred tax assets are recognised for all deductible temporary differences, the carry forward of unused tax credit and unused tax losses. Deferred tax assets are recognised to the extent only if it is probable that future taxable amounts will be available to utilise those temporary differences, the carry forward of unused tax credits and unused tax losses. The carrying amount of deferred tax asset is reviewed at each reporting date and reduced to the extent that it is no longer probable that sufficient taxable profits will be available to allow all or part of the deferred tax asset to be utilised. Unrecognised deferred tax assets are re-assessed at each reporting date and are recognised to the extent that it has become probable that future taxable profits will allow the deferred tax assets to be recovered.

Deferred tax assets and liabilities are offset when there is a legally enforceable right to offset current tax assets and liabilities and when the deferred tax balances relate to the same taxation authority.

Current and deferred tax is recognised in the statement of profit and loss, except to the extent that it relates to items recognised in other comprehensive income or directly in equity. In this case, the tax is also recognised in other comprehensive income or directly in equity, respectively.

O) Earnings per share

Basic earnings per share are calculated by dividing the net profit or loss for the year attributable to equity shareholders by the weighted average number of equity shares outstanding during the year. The weighted average numbers of equity shares outstanding during the year/period are adjusted for events, such as bonus shares, other than the conversion of potential equity shares that have changed the number of equity shares outstanding, without a corresponding change in resources.

For the purpose of calculating diluted earnings per share, the net profit or loss for the year/period attributable to equity shareholders and the weighted average number of shares outstanding during the year are adjusted for the effects of all dilutive potential equity shares.

P) Cash and cash equivalents

Cash and cash equivalent in the balance sheet comprise cash at banks, cash on hand and short-term deposits with an original maturity of three months or less, which are subject to an insignificant risk of changes in value.

For the purpose of cash flow statement, cash and cash equivalents include cash on hand, cash in bank and short-term deposits net of bank overdraft.

Q) Dividend Distribution

Dividend distribution to the shareholders is recognised as a liability in the year/period in which the dividends are approved by the shareholders. Any interim dividend paid is recognised on approval by Board of Directors. Dividend paid and corresponding tax on dividend distribution is recognised directly in equity.

R) Leases

As a lessee

The Group has adopted Ind AS 116 - "Leases" effective April 01, 2018, using the modified retrospective method. The Group applies a single recognition and measurement approach for all leases, except for short-term leases and leases of low-value assets. The Group recognises lease liabilities to make lease payments and right-of-use assets representing the right to use the underlying assets. The impact of the adoption of the standard on the Restated Financial statements of the Group is shown in Annexure VI of the Restated Financial statements.

(i) Right-of-use assets

The Group recognises right-of-use assets at the commencement date of the lease (i.e., the date the underlying asset is available for use). Right-of-use assets are measured at cost, less any accumulated depreciation and impairment losses, and adjusted for any remeasurement of lease liabilities. The cost of right-of-use assets includes the amount of lease liabilities recognised, initial direct costs incurred, and lease payments made at or before the commencement date less any lease incentives received. Right-of-use assets are depreciated on a straight-line basis over the shorter of the lease term and the estimated useful lives of the assets.

(ii) Lease liabilities

At the commencement date of the lease, the Group recognises lease liabilities measured at the present value of lease payments to be made over the lease term. The lease payments include fixed payments (including in substance fixed payments) less any lease incentives receivable, variable lease payments that depend on an index or a rate, and amounts expected to be paid under residual value guarantees. The lease payments also include the exercise price of a purchase option

reasonably certain to be exercised by the Group and payments of penalties for terminating the lease, if the lease term reflects the Group exercising the option to terminate. Variable lease payments that do not depend on an index or a rate are recognised as expenses (unless they are incurred to produce inventories) in the year/period in which the event or condition that triggers the payment occurs. In calculating the present value of lease payments, the Group uses its incremental borrowing rate at the lease commencement date because the interest rate implicit in the lease is not readily determinable. After the commencement date, the amount of lease liabilities is increased to reflect the accretion of interest and reduced for the lease payments made. In addition, the carrying amount of lease liabilities is remeasured if there is a modification, a change in the lease term, a change in the lease payments (e.g., changes to future payments resulting from a change in an index or rate used to determine such lease payments) or a change in the assessment of an option to purchase the underlying asset.

(iii) Short-term leases

The Group applies the short-term lease recognition exemption to its short-term leases of building (i.e., those leases that have a lease term of 12 months or less from the commencement date and do not contain a purchase option). Lease payments of short-term leases are recognised as expense on a straight-line basis over the lease term.

S) Financial instruments

A financial instrument is any contract that gives rise to a financial asset of one entity and a financial liability or equity instrument of another entity.

a) Financial assets

(i) Initial recognition and measurement:

Financial assets are classified, at initial recognition, as subsequently measured at amortised cost, fair value through other comprehensive income (OCI), and fair value through profit or loss. The classification of financial assets at initial recognition depends on the financial asset's contractual cash flow characteristics and the Group's business model for managing them.

In order for a financial asset to be classified and measured at amortised cost or fair value through OCI, it needs to give rise to cash flows that are 'solely payments of principal and interest (SPPI)' on the principal amount outstanding. This assessment is referred to as the SPPI test and is performed at an instrument level. Financial assets with cash flows that are not SPPI are classified and measured at fair value through profit or loss, irrespective of the business model.

(ii) Subsequent measurement:

For purposes of subsequent measurement, financial assets are classified in following categories:

- a) at amortised cost; or
- b) at fair value through other comprehensive income (FVTOCI); or
- c) at fair value through profit or loss (FVTPL).

The classification depends on the entity's business model for managing the financial assets and the contractual terms of the cash flows.

Amortised cost:

Assets that are held for collection of contractual cash flows where those cash flows represent solely payments of principal and interest are measured at amortised cost. Interest income from these financial assets is included in finance income using the effective interest rate method (EIR).

Fair value through other comprehensive income (FVTOCI):

Assets that are held for collection of contractual cash flows and for selling the financial assets, where the assets' cash flows represent solely payments of principal and interest, are measured at fair value through other comprehensive income (FVTOCI). Movements in the carrying amount are

taken through OCI, except for the recognition of impairment gains or losses, interest revenue and foreign exchange gains and losses which are recognised in statement of profit and loss. When the financial asset is derecognised, the cumulative gain or loss previously recognised in OCI is reclassified from equity to profit or loss and recognised in other gains/ (losses). Interest income from these financial assets is included in other income using the effective interest rate method.

Fair value through profit or loss (FVTPL):

Assets that do not meet the criteria for amortised cost or FVOCI are measured at fair value through profit or loss. Interest income from these financial assets is included in other income.

All equity instruments in scope of Ind AS 109 are measured at fair value. Equity instruments which are held for trading and contingent consideration recognised by an acquirer in a business combination to which Ind AS 103 applies are classified as at FVTPL. For all other equity instruments, the Group may make an irrevocable election to present in other comprehensive income all subsequent changes in the fair value. The Group makes such election on an instrument-by-instrument basis. The classification is made on initial recognition and is irrevocable.

If the Group decides to classify an equity instrument as at FVTOCI, then all fair value changes on the instrument, excluding dividends, are recognised in the OCI. There is no recycling of the amounts from OCI to profit and loss, even on sale of investment.

Equity instruments included within the FVTPL category are measured at fair value with all changes recognised in the statement of profit and loss.

(iii) Impairment of financial assets

In accordance with Ind AS 109, Financial Instruments, the Group applies expected credit loss (ECL) model for measurement and recognition of impairment loss on financial assets that are measured at amortised cost, FVTPL and FVTOCI and for the measurement and recognition of credit risk exposure.

The Group follows a 'simplified approach' for recognition of impairment loss allowance on trade receivables. The application of simplified approach does not require the Group to track changes in credit risk. Rather, it recognises the impairment loss allowance based on lifetime ECL at each reporting date, right from its initial recognition.

For recognition of impairment loss on other financial assets and risk exposure, the Group determines that whether there has been a significant increase in the credit risk since initial recognition. If credit risk has not increased significantly, 12-month ECL is used to provide for impairment loss. However, if credit risk has increased significantly, lifetime ECL is used. If in subsequent year, credit quality of the instrument improves such that there is no longer a significant increase in credit risk since initial recognition, then the entity reverts to recognising impairment loss allowance based on 12 months ECL.

Life time ECLs are the expected credit losses resulting from all possible default events over the expected life of a financial instrument. The 12 months ECL is a portion of the lifetime ECL which results from default events that are possible within 12 months after the year end.

As a practical expedient, the Group uses a provision matrix to determine impairment loss allowance on portfolio of its trade receivables. The provision matrix is based on its historically observed default rates over the expected life of the trade receivables and is adjusted for forward-looking estimate. At every reporting date, the historical observed default rates are updated and changes in the forward-looking estimates are analysed. On that basis, the Group estimates impairment loss allowance on portfolio of its trade receivables.

ECL is the difference between all contractual cash flows that are due to the Group in accordance with the contract and all the cash flows that the entity expects to receive (i.e. all shortfalls), discounted at the original effective interest rate (EIR). When estimating the cash flows, an entity is required to consider all contractual terms of the financial instrument (including prepayment, extension etc.) over the expected life of the financial instrument. However, in rare cases when the

expected life of the financial instrument cannot be estimated reliably, then the entity is required to use the remaining contractual term of the financial instrument.

ECL impairment loss allowance (or reversal) recognised during the year/period is recognised as income/ expense in the statement of profit and loss. In balance sheet ECL for financial assets measured at amortised cost is presented as an allowance, i.e. as an integral part of the measurement of those assets in the balance sheet. The allowance reduces the net carrying amount. Until the asset meets write off criteria, the Group does not reduce impairment allowance from the gross carrying amount.

(iv) Derecognition of financial assets:

A financial asset is derecognised only when:

- a) the rights to receive cash flows from the financial asset is transferred; or
- b) retains the contractual rights to receive the cash flows of the financial asset, but assumes a contractual obligation to pay the cash flows to one or more recipients.

Where the financial asset is transferred then in that case financial asset is derecognised only if substantially all risks and rewards of ownership of the financial asset are transferred. Where the entity has not transferred substantially all risks and rewards of ownership of the financial asset, the financial asset is not derecognised.

Where the financial asset is neither transferred, nor the entity retains substantially all risks and rewards of ownership of the financial asset, then in that case financial asset is derecognised only if the Group has not retained control of the financial asset. Where the Group retains control of the financial asset, the asset is continued to be recognised to the extent of continuing involvement in the financial asset.

b) Financial liabilities

(i) Initial recognition and measurement:

Financial liabilities are classified, at initial recognition, as financial liabilities at fair value through profit or loss and at amortised cost, as appropriate. All financial liabilities are recognised initially at fair value and, in the case of borrowings and payables, net of directly attributable transaction costs.

(ii) Subsequent measurement:

The measurement of financial liabilities depends on their classification, as described below:

Financial liabilities at fair value through profit and loss (FVTPL):

Financial liabilities at fair value through profit or loss include financial liabilities held for trading and financial liabilities designated upon initial recognition as at fair value through profit or loss. Gains or losses on liabilities held for trading are recognised in the profit or loss.

Loans and borrowings

After initial recognition, interest-bearing loans and borrowings are subsequently measured at amortised cost using the effective interest rate ('EIR') method. Gains and losses are recognised in statement of profit and loss when the liabilities are derecognised as well as through the EIR amortisation process. Amortised cost is calculated by taking into account any discount or premium on acquisition and fees or costs that are an integral part of the EIR. The EIR amortisation is included as finance costs in the statement of profit and loss.

(iii) Derecognition of financial liability:

A financial liability is derecognised when the obligation under the liability is discharged or cancelled or expires. When an existing financial liability is replaced by another from the same lender on substantially different terms, or the terms of an existing liability are substantially modified, such

an exchange or modification is treated as the derecognition of the original liability and the recognition of a new liability. The difference in the respective carrying amounts is recognised in the statement of profit and loss as finance costs.

c) Offsetting financial instruments

Financial assets and liabilities are offset and the net amount is reported in the balance sheet where there is a legally enforceable right to offset the recognised amounts and there is an intention to settle on a net basis or realise the asset and settle the liability simultaneously. The legally enforceable right must not be contingent on future events and must be enforceable in the normal course of business and in the event of default, insolvency or bankruptcy of the Group or the counterparty.

T) Investment in subsidiary

Investment in subsidiary is measured at cost less impairment as per Ind AS 27 - 'Separate Financial Statements'.

Impairment of investments:

The Group reviews its carrying value of investments carried at cost annually, or more frequently when there is indication for impairment. If the recoverable amount is less than its carrying amount, the impairment loss is accounted in the statement of profit and loss.

U) Fair value measurement

The Group measures financial instruments at fair value at each balance sheet date.

Fair value is the price that would be received to sell an asset or paid to transfer a liability in an orderly transaction between market participants at the measurement date. The fair value measurement is based on the presumption that the transaction to sell the asset or transfer the liability takes place either:

- In the principal market for the asset or liability; or
- In the absence of a principal market, in the most advantageous market for the asset or liability accessible to the Group.

The Group uses valuation techniques that are appropriate in the circumstances and for which sufficient data are available to measure fair value, maximizing the use of relevant observable inputs and minimizing the use of unobservable inputs.

All assets and liabilities for which fair value is measured or disclosed in the Restated Financial statements are categorized within the fair value hierarchy, described as follows, based on the lowest level input that is significant to the fair value measurement as a whole:

- Level 1: Quoted (unadjusted) market prices in active markets for identical assets or liabilities.
- Level 2: Valuation techniques for which the lowest level input that is significant to the fair value measurement is directly or indirectly observable.
- Level 3: Valuation techniques for which the lowest level input that is significant to the fair value measurement is unobservable.

V) Significant accounting judgements, estimates and assumptions

The preparation of Restated Financial statements requires management to make judgments, estimates and assumptions that affect the reported amounts of revenues, expenses, assets and liabilities, and the accompanying disclosures, and the disclosure of contingent liabilities. Uncertainty about these assumptions and estimates could result in outcomes that require a material adjustment to the carrying amount of assets or liabilities affected in future years.

Estimates and assumptions

The key assumptions concerning the future and other key sources of estimation uncertainty at the reporting date, that have a significant risk of causing a material adjustment to the carrying amounts

of assets and liabilities within the next financial year, are described below. The Group based its assumptions and estimates on parameters available when the Restated Financial statements were prepared. Existing circumstances and assumptions about future developments, however, may change due to market changes or circumstances arising that are beyond the control of the Group. Such changes are reflected in the assumptions when they occur.

Useful life, method and residual value of property, plant and equipments

Plant and equipments and factory buildings contribute significant portion of the Group 's Property, plant and equipment. The Group capitalises its plant and machineries and factory buildings in accordance with the accounting policy disclosed under para 2.2(D) of accounting policy. The Group estimates the useful life and residual value of assets as mentioned in para 2.2(D) of accounting policy. However, the actual useful life and residual value may be shorter/ less or longer/ more depending on technical innovations and competitive actions. Further, Company is depreciating its plant and machineries and factory buildings by using straight line method based on the management estimate that repairs/ wear and tear to plant and machineries and factory buildings are consistent over useful life of assets.

Estimations in contingencies/ provisions

In preparing these Restated Financial statements, Management has made estimation pertaining to contingencies and provisions that have a significant risk of resulting in a material adjustment and relates to the determination of contingencies and provisions outstanding with significant unobservable inputs.

Taxes

Deferred tax, subject to the consideration of prudence, is recognised on temporary differences between the taxable income and accounting income that originate in one year and are capable of reversal in one or more subsequent years. Deferred tax assets are recognised to the extent that there is reasonable certainty that sufficient future tax income will be available against which such deferred tax assets can be realised. The measurement of deferred tax balances requires estimation of the year of transition to the new tax regime basis the financial projections, availability of sufficient taxable income in the future and tax positions adopted by the Group.

Judgments

Assessment of liability as remote, contingencies or liability/ provision

In preparing these Restated Financial statements, Management has made judgement in respect of classification of impact of certain pending/ existing tax related litigations as remote, probable obligation or possible obligation based on facts and involvement of external experts. Such judgement by the Management materially affects the Restated Financial statements.

W) Cash Flow Statement

Cash flows are reported using indirect method, whereby net profits before tax is adjusted for the effects of transactions of a non-cash nature and any deferrals or accruals of past or future cash receipts or payments and items of income or expenses associated with investing or financing cash flows. The cash flows from regular revenue generating (operating activities), investing and financing activities of the Group are segregated.

Bikaji Foods International Limited

Annexure VI

Statement of adjustments to restated financial statements

Part A: Reconciliation of net profit after tax as per audited financial statements and net profit after tax as per restated financial statements

Reconciliation between audited profit and restated profit

Particulars	Note	For the six months period	Year ended	Year ended	Year ended
		ended	March 31, 2021	March 31, 2020	March 31, 2019
		September 30, 2021			
Net profit after tax as per audited consolidated financial statements		409.30	903.36	563.71	510.13
Adjustments:-					
Adjustments on account of of Ind AS 116	1				
Depreciation		-	-	-	(4.47)
Finance cost		-	-	-	(1.46)
Lease expenses		-	-		4.63
Total		-	-	-	(1.30)
Deferred tax impact on restatement adjustments					0.46
					(0.84)
Net profit after tax as per Restated Financial Statements		409.30	903.36	563.71	509.29

Reconciliation between audited equity and restated equity

Reconcination between addited equity and restated equity						
Particulars	Note	As at	As at	As at	As at	
		September 30, 2021	March 31, 2021	March 31, 2020	March 31, 2019	
Total Equity as per audited consolidated financial statements		7,719.82	5,813.55	5,048.56	4,455.43	
Material restatement Adjustments:						
Adjustments on account of of Ind AS 116	1	-	-	-	(0.84)	
Total		-	-	-	(0.84)	
Total equity as per Restated Financial Statements		7,719.82	5,813.55	5,048.56	4,454.59	

Note 1 Adjustments on account of adoption of Ind AS 116

Leases effective from April 1, 2019, prescribes accounting of the lease contracts/arrangements. The Group had applied Ind AS 116 for preparing the Ind AS audited consolidated financial Statements for the period beginning from April 1, 2019. For the purpose of preparing Restated Financial statements, Ind AS 116 has been applied using the modified retrospective approach with effect from April 1, 2018 as prescribed by ICDR, 2018.

Effective April 1, 2018, the Company had recognised lease liability measured at an amount equal to present value of remaining lease payments and corresponding Right of Use asset at an amount equivalent to lease liability adjusted by the amount of any prepaid or accrued lease payments relating to that lease recognised in the balance sheet immediately before April 1, 2018. ROU assets are being amortized over the period of the lease. Interest on lease liabilities are recognised as charge following incremental rate of borrowing method and lease liabilities (including interest) are adjusted either on settlement through periodic payouts or on reversal for rent concessions negotiated with lessors.

Part B: Reconciliation of total equity as per audited consolidated financial statements with total equity as per Restated financial statement as at March 31, 2019:

The Group has followed the same accounting policy choices (transition options as per Ind AS 116) as adopted on April 1, 2019 for transition to Ind AS 116, while preparing the Restated Financial Statements for each of the year ended March 31, 2021, March 31, 2020 and March 31, 2019 as well as six months period ended September 30, 2021. As specified in the Guidance Note, the equity balance computed under Restated Financial Statements for the year ended March 31, 2019 and equity balance computed on transition (using modified restrospective approach) to Ind AS 116 on April 1, 2019, differs due to restatement adjustments made for year ended March 31, 2019. Accordingly, following balances as at March 31, 2019 of the Restated Financial Statements has not been carried forward to opening balance sheet as at April 1, 2019. The reconciliation difference is as below:

Particulars	Right of Use Asset	Lease Liability	Retained earnings	Deferred tax liabilities
Restated balance as at March 31, 2019	101.28	12.13	2,391.20	386.88
Add: Adjustment on account of transition to Ind AS 116	9.78	8.49	(0.84)	(0.45)
Balance as at April 1, 2019 after adjustment of impact of adoption of Ind AS 116 w.e.f April 1, 2019 as per audited consolidated financial statements for the year ended March 31, 2020	111.06	20.62	2,390.36	386.43

Part C - Non adjusting events

(a) Material uncertainity related to Going concern not requiring adjustments to restated financial statements as follows:

For the period ended September 30, 2021

Auditor of subsidiary company namely as Petunt Food Processors Private Limited drawn attention to the financial statements of such subsidiary wherein it is stated that, the Company has net working capital deficit of INR 53.29 Millions as of September 30, 2021.

The said condition indicates the existence of a material uncertainty about the subsidiary company's ability to continue as going concern. However, Bikaji Foods International Limited ('the Holding Company') has confirmed to provide financial and operational support for at least next twelve months from the date of balance sheet. In view of the above, the financial statements of the subsidiary company have been prepared on going concern basis. Subsidiary Auditor's report is not modified in respect of this matter.

For the year ended March 31, 2021

Auditor of one of subsidiary company namely as Petunt Food Processors Private Limited drawn attention to the financial statements of such subsidiary wherein it is stated that, the Company has net working capital deficit of INR 44.01 Millions as of March 31, 2021.

The said condition indicates the existence of a material uncertainty about the subsidiary company's ability to continue as going concern. However, Bikaji Foods International Limited ('the Holding Company') has confirmed to provide financial and operational support for at least next twelve months from the date of balance sheet. In view of the above, the financial statements of the subsidiary company have been prepared on going concern basis. Subsidiary Auditor's report is not modified in respect of this matter.

Bikaii Foods International Limited

Annexure VI

Statement of adjustments to restated financial statements

(b) Other matters reported in the Annexure to the Auditors' Reports issued under Companies (Auditor's Report) Order, 2003 (as amended), on the financial statements of the Parent Company for the years ended March 31, 2021, March 31, 2020 and March 31, 2019 which do not require any adjustment to the Restated financial Statements are as follows:

For the year ended March 31, 2019

Clause(i)(c) of CARO 2016 order

According to the information and explanations given to us and on the basis of our examination of the records of the Parent Company, the title deeds of immovable properties except the title deeds of property situated at Calcutta and the properties vested in the Parent Company by operation of law in course of amalagmation are held in the name of Parent Company.

Clause(vii)(a) of CARO 2016 order

According to the information and explanations given to us and on the basis of our examination of the records of the company, the company is generally regular in depositing with appropriate authorities undisputed statutory dues including Provident Fund, Employee's State Insurance, Income Tax, Goods and Services Tax, Duty of Customs and Other Statutory Dues with the appropriate autorities. According to the information and explanations given to us, there are no arrears of statutory dues which have remained outstanding as at 31st March 2019 for a period of more than six months from the date they became payable.

According to the information and explanations given to us, no undisputed amounts payable in respect of provident fund, employees' state insurance, income tax, duty of customs, and other statutory dues were in arrears as March 31, 2019 for a period of more than six months from the date they became payable except below.

Name of the statute		, ,	amount relates	Forum where the dispute is pending
Rajasthan Value Added Tax Act	Interest on VAT/CST	10.19		High court, Jodhpur

Clause(vii)(b) of CARO 2016 order

According to information and explanation given to us, the following dues have not been deposited by the company on account of disputes:

Name of the statute	Nature of dues	,	Amount Paid under protest(In INR million)	Financial year to which amount relates	Forum where the dispute is pending
The Rajasthan Stamp Act, 1998	Stamp Duty	3.62	_	2016-17	Rajasthan high court

For the year ended March 31, 2020

Clause(i)(c) of CARO 2016 order

According to the information and explanations given to us and on the basis of our examination of the records of the Parent company, the title deeds of immovable properties are held in the name of the Parent Company except eight title deeds which are in the name of Shivdeep Industries Limited (former name of Bikaji Foods International Limited) having a net block INR 30.95 million.

Clause(vii)(a) of CARO 2016 order

According to the information and explanations given to us and records of the company examined by us, in our opinion, undisputed statutory dues including provident Fund, employee's state Insurance, income tax, sales tax, service tax, duty of custom, duty of excise, value added tax, goods and service tax, cess and other statutory dues have generally been regularly deposited with the appropriate autorities though there have been a slight delays in a few cases.

Clause(vii)(c) of CARO 2016 order

According to the information and explanations given to us and on the basis of our examination of the records of the Parent company by us there are no dues of income tax, good and service tax, customs duty, cess and any other statutory dues which have not been deposited on account of any dispute, except as below:

Name of the statute		, .	amount relates	Forum where the dispute is pending
Central Sales Tax Act, 1956 and Rajasthan Value Added Tax Act, 2003	CST and VAT	10.19		High court, Jodhpur

For the year ended March 31, 2021

Clause(i)(c) of CARO 2016 order

According to the information and explanations given to us and on the basis of our examination of the records of the Parent Company, the title deeds of immovable properties are held in the name of the Parent Company except eight title deeds which are in the name of Shivdeep Industries Limited (former name of Bikaji Foods International Limited) having a net block of INR 30.12 million.

Clause(vii)(a) of CARO 2016 order

According to the information and explanations given to us and the records of the Company examined by us, in our opinion, undisputed statutory dues including provident fund, employees' state insurance, income-tax, duty of custom, value added tax, goods and service tax, cess and other statutory dues have generally been regularly deposited with the appropriate authorities though there has been a slight delay in a few cases.

Clause(vii)(c) of CARO 2016 order

According to the information and explanation given to us and examination of records of the Parent Company, there are no dues of income-tax, goods and service tax, customs duty, cess and any other statutory dues on account of any dispute, except as below:

Name of the statute	Nature of dues	Amount (In INR	Financial year to which	Forum where the
		million)	amount relates	dispute is
				pending
Central Sales Tax Act, 1956 and Rajasthan Value	CST and VAT	7.07	2007-08 and 2008-09	High court,
Added Tax Act, 2003				Jodhpur

Part D - Material reclassification

Appropriate regroupings have been made in the Restated Balance Sheet, Restated Statement of Profit and Loss and Restated Statement of Cash Flows, wherever required, by reclassification of the corresponding items of income, expenses, assets, liabilities and cashflows, in order to bring them in line with the accounting policies and classification as per Ind AS financial information of the Company for the period ended September 30, 2021 prepared in accordance with Schedule III of Companies Act, 2013, requirements of Ind AS 1 and other applicable Ind AS principles and the requirements of the Securities and Exchange Board of India (Issue of Capital & Disclosure Requirements) Regulations 2018, as amended.

Bikaji Foods International Limited Annexure VI Statement of adjustments to restated financial statements

In order to allign classifications for all periods presented with those of the latest period, the Group has reclassified below mentioned items. Management believes that the revised classification reflects the nature of the asset more appropriately. The aforesaid revision has no impact on the financial position and profits earned by the Company for the reported periods.

Particulars	Year ended	Year ended
	March 31, 2020	March 31, 2019
Other expenses (Job work charges)	125.80	118.30
Employee benefits expense	(125.80)	(118.30)
Employee benefits expense	-	159.40
Other expenses (Manufacturing charges)	-	(159.40)
Purchase of stock-in-trade	-	85.90
Cost of materials consumed	-	(85.90)

Particulars	As at	As at
	March 31, 2020	March 31, 2019
Bank balances other than cash and cash equivalents	-	789.60
Cash and cash equivalents	· .	(789.60)
Other financial assets (Current)	-	71.30
Cash and cash equivalents	· .	(71.30)
Income tax assets (net) (Non Current)	68.54	
Income tax assets (net) (Current)	(68.54)	
Other financial assets (Current)	141.77	-
Bank balances other than cash and cash equivalents	(141.77)	-

⁻⁻⁻⁻Space intentionally left blank----

Bikaji Foods International Limited Annexure VII Notes to Restated Financial Statements (All amounts in INR million, unless otherwise stated)

Note 3: Property, plant and equipment

Particulars	Land (Freehold) *	Factory building ^	Other building	Plant & equipment^	Furniture and fixtures	Vehicles ^	Office equipment	Computers and peripherals	Total
Gross block at cost									
Balance at April 01, 2018	19.67	948.39	18.69	2,304.10	77.78	109.03	20.03	24.66	3,522.35
Additions	0.51	441.05		584.55	23.66	13.91	4.89	2.49	1,071.06
Disposals/ adjustments	20.18	1,389.44	18,69	(18.65) 2,870.00	101,44	(2.40) 120.54	24.92	27,15	(21.05) 4,572.36
Balance at March 31, 2019	20,18	,							
Additions	-	31.89	•	339.87	27.81	15.26	3.63	0.97	419.43
Disposals/ adjustments				(4.43)		(11.29)			(15.72)
Balance at March 31, 2020	20.18	1,421.33	18.69	3,205.44	129.25	124.51	28.55	28.12	4,976.07
Additions through business acquisitions (Refer note 46)		13.06	-	152.28	0.61	-	0.68	0.80	167.43
Additions	12.08	33.21	-	275.04	4.16	4.51	1.58	4.21	334.79
Transfer from Investment Property (Refer note 5) ^^	-	-	15.00				-	-	15.00
Disposals/ adjustments	-	-	•	(9.17)	•	(2.78)	-	•	(11.95)
Balance at March 31, 2021	32,26	1,467.60	33.69	3,623.59	134.02	126.24	30.81	33,13	5,481.34
Additions	10.88	6.01	13.32	220.61	5.80	9.18	3.11	1.60	270.51
Written off	-			(12.82)		-	-	•	(12.82)
Disposals/ adjustments	-	-	-	(4.58)	-	(4.21)	(0.01)	-	(8.80)
Balance at September 30, 2021	43.14	1,473.61	47.01	3,826.80	139.82	131.21	33.91	34.73	5,730.23
Accumulated depreciation and impairment									
Balance at April 01, 2018		82.18	2.99	373.12	14.61	36.04	8.46	18.47	535.87
Depreciation Charge for the year		31.28	0.67	163.29	7.78	12.43	1.79	3.32	220.56
Disposals/ adjustments				(4.70)	_	(0.84)		-	(5.54)
Balance at March 31, 2019	-	113,46	3.66	531.71	22,39	47.63	10,25	21.79	750.89
Depreciation Charge for the year	-	49.40	0.72	206.48	17.74	14.95	2.46	3.62	295.37
Impairment charge for the year #				29.70		-	-		29.70
Disposals/ adjustments				(0.28)		(3.64)			(3.92)
Balance at March 31, 2020	-	162.86	4.38	767.61	40,13	58.94	12,71	25,41	1,072.04
Additions through business acquisitions (Refer note 46)	-	0.79		19.05	0.11	-	0.24	0.48	20.67
Depreciation Charge for the year		50.27	0.98	221.27	20.10	13.01	2.51	2.30	310.44
Impairment charge for the year #				11.25	-				11.25
Disposals/ adjustments				(2.99)		(1.25)			(4.24)
Balance at March 31, 2021		213.92	5.36	1,016,19	60.34	70,70	15,46	28,19	1,410.16
Depreciation Charge for the period		25.93	0.49	122.18	9.06	6.52	1.42	1.51	167.11
Impairment charge for the period #				2.25		-	-		2.25
Disposals/ adjustments				(2.27)		(2.36)			(4.63)
Balance at September 30, 2021		239.85	5.85	1,138.35	69.40	74.86	16.88	29.70	1,574.89
balance at september 30, 2021		237,03	3.03	1,130.33	07,40	74.00	10,00	27,70	1,374.07
Net block									
As at September 30, 2021	43.14	1,233.76	41.16	2,688.45	70.42	56.35	17.03	5.03	4,155.34
As at March 31, 2021	32,26	1,253.68	28.33	2,607.40	73.68	55.54	15.35	4.94	4,071.18
As at March 31, 2020	20.18	1,258.47	14.31	2,437.83	89.12	65.57	15.84	2.71	3,904.03
As at March 31, 2019	20.18	1,275.98	15.03	2,338.29	79.05	72.91	14.67	5.36	3,821.47

Notes:

Solar energy generation plants having gross book value of INR 77.36 million (net carrying value as on September 30, 2021 is INR 7.35 million, March 31, 2021 is INR 7.50 million, March 31, 2020 is INR 19.80 million, March 31, 2019 is INR 52.13 million, post impairment), have been impaired by INR 2.25 million during the period (March 31, 2021: 11.25 million, March 31, 2020: INR 29.70 million, March 31, 2019: INR Nil) (refer note 45).

 $^{^{\}wedge}$ Refer note 20 for information related to property, plant and equipment pledged as security by the Group.

^{^^} The Group has reclassified certain Investment Property as owner occupied during the year persuant to change in use by the Group. (Refer note 5).

^{*} All immovable properties on all reporting periods are in name of the Parent Company. However, there are certain immovable properties aggregating carrying value of INR 19.84 (March 31, 2021: INR 20.31 million, March 31, 2020: INR 21.14 million, March 31, 2019: INR 23.62 million) million are still being carried in erstwhile name i.e. Shivdeep Industries Limited, of the Parent Company in all reporting periods.

Note 4: Capital work-in-progress

B	As at	As at	As at	As at
Particulars	September 30, 2021	March 31, 2021	March 31, 2020	March 31, 2019
Opening balance	360.77	28.82	131.31	471.95
Acquired through business combination (Refer note 46)	=	3.83	=	-
Add: Additions during the period / year	490.66	658.73	321.80	731.39
Less: Capitalised during the period / year	(259.53)	(330.61)	(424.28)	(1,072.03)
Closing balance#	591.90	360.77	28.83	131,31

 ${\it \# Capital work-in-progress \ majorly \ comprises \ expenditure \ for \ new \ production \ facilities/lines.}$

Ageing of Capital work-in progress

As at September 30, 2021

75 de 5eptember 50, 2021					
Particulars	Less than 1 year	1-2 years	2-3 years	More than 3 years	Total
Projects in progress	561.20	30.71	-	-	591.90
	561.20	30.71	-	-	591.90

As at March 31, 2021

Particulars	Less than 1 year	1-2 years	2-3 years	More than 3 years	Total
Projects in progress	355.03	5.74	-	-	360.77
	355.03	5.74		-	360.77

As at March 31, 2020

•					
Particulars	Less than 1 year	1-2 years	2-3 years	More than 3 years	Total
Projects in progress	28.83	-	-	-	28.83
	28.83	-			28.83

As at March 31, 2019

Particulars	Less than 1 year	1-2 years	2-3 years	More than 3 years	Total
Projects in progress	131.31	-	-	-	131.31
•	131.31	-	-	-	131,31

Particulars	Other building	Land (Freehold)*	Total
Gross block at cost			
Balance as at April 01, 2018	20.05	12.10	32.15
Additions	0.03	0.99	1.02
Disposals/ adjustments	(3.98)	(0.09)	(4.07
Balance as at March 31, 2019	16.10	13.00	29.10
Additions	-	24.08	24.08
Balance as at March 31, 2020	16.10	37.08	53.18
Additions	-	=	÷
Transfer to Property plant & Equipment^^	(16.10)	-	(16.10
Balance as at March 31, 2021		37.08	37.08
Additions		•	=
Balance as at September 30, 2021	<u> </u>	37.08	37.08
Accumulated depreciation			
Balance as at April 01, 2018	0.80	•	0.80
Charge for the year	0.32	-	0.32
Disposals/ adjustments	(0.29)	•	(0.29
Balance as at March 31, 2019	0.83	-	0.83
Charge for the year	0.27		0.27
Balance as at March 31, 2020	1.10		1.10
Charge for the year			-
Transfer to Property plant & Equipment^^	(1.10)	-	(1.10
Balance as at March 31, 2021	-		
Charge for the period		•	=
Balance as at September 30, 2021	-	•	
Net block			
As on September 30, 2021	<u> </u>	37.08	37.08
As on March 31, 2021	<u></u>	37.08	37.08
As on March 31, 2020	15.00	37.08	52.08
As on March 31, 2019	15.27	13.00	28.27

Footnote: (a) Information regarding income and expenditure of investment property

Particulars	Six months period ended	Year ended	Year ended	Year ended
	September 30, 2021	March 31, 2021	March 31, 2020	March 31, 2019
Rental income from investment properties		-	=	0.22
Profit arising from investment properties before depreciation and indirect expenses	-	-	-	0.22
Less: Depreciation	-	-	(0.27)	(0.32
Loss arising from investment properties before indirect expenses	-	-	(0.27)	(0.10)
Footnote: (b) Fair value				
Particulars	As at	As at	As at	As at
raiticulais	September 30, 2021	March 31, 2021	March 31, 2020	March 31, 2019
Fair value	213.36	213.06	318.94	63.64

The fair value of investment property has been determined by external, independent registered property valuer as defined under Rule 2 of the Companies (Registered Valuers and Valuation) Rules, 2017, having appropriate recognised professional qualification and recent experience in the location and category of the property being valued. The Company obtained independent valuation for its investment properties and fair value measurement has been categorized as level 3 inputs. The fair value has been arrived using market prevailing rates applicable to same location. Increase in market rate of property in same location would result in increase in fair value of investment property and vise versa.

----Space intentionally left blank----

^{^^} The Group has reclassified certain Investment Property as owner occupied during the year ended March 31, 2021 persuant to change in use by the Group at net carrying value. (Refer note 3).

* All immovable properties on all reporting periods are in name of the Parent Company. However, there are certain immovable properties aggregating carrying value of INR 9.81 million (March 31, 2021: INR 9.81 million, March 31, 2020: INR 9.81 million, March 31, 2019: INR 9.81 million) are still being carried in erstwhile name i.e. Shivdeep Industries Limited, of the Parent Company in all reporting periods.

Note 6: Intangible assets

Particulars	Trade marks	Computer software	Total
Gross block at cost			
Balance at April 01, 2018	6.22	21.86	28.08
Balance at March 31, 2019	6.22	21.86	28.08
Additions	-	0.29	0.29
Balance at March 31, 2020	6.22	22.15	28.37
Additions through business acquisitions (Refer note 46)	-	0.14	0.14
Additions	•	7.76	7.76
Balance at March 31, 2021	6,22	30.05	36.27
Balance at September 30, 2021	6.22	30.05	36.27
Accumulated amortisation			
Balance at April 01, 2018	1.76	7.13	8.89
Charge for the year	0.53	1.65	2.18
Balance at March 31, 2019	2.29	8.78	11.07
Charge for the year	0.57	1.80	2.37
Balance at March 31, 2020	2,86	10.58	13.44
Additions through business acquisitions (Refer note 46)	-	0.06	0.06
Charge for the year	-	3.76	3.76
Balance at March 31, 2021	2,86	14.40	17.26
Charge for the period	0.29	1.79	2.08
Balance at September 30, 2021	3.15	16.19	19.34
Net block			
As at September 30, 2021	3.07	13.86	16.93
As at March 31, 2021	3,36	15.65	19.01
As at March 31, 2020	3,36	11.57	14.93
As at March 31, 2019	3.93	13.08	17.01

Note 7: Financial assets - Investments

Particulars	As at September 30, 2021	As at March 31, 2021	As at March 31, 2020	As at March 31, 2019
Investments at fair value through OCI (FVTOCI)	September 50, 2021	March 51, 2021	march 51, 2020	March 51, 2017
Quoted				
Equity shares				
Nil equity shares (March 31, 2021: Nil, March 31, 2020: 14,220 shares, March 31, 2019: 14,220 shares) of INR 2 each of Gokul Refoils and		-	0.12	0.12
Solvent Limited				
Nil equity shares (March 31, 2021: Nil, March 31, 2020: 14,220 shares, March 31, 2019: 14,220 shares) of INR 2 each of Gokul Agro Resources Limited	-	•	0.12	0.17
Unquoted				
28,13,050 CCPS (March 31, 2021: 28,13,050 shares, March 31, 2020: 28,13,050 shares, March 31, 2019: 28,13,050 shares) of INR 10 each in Hanuman Agrofood Private Limited	57.67	46.30	156.12	28.13
Total FVTOCI investments	57.67	46.30	156.36	28.42
Investments at fair value through profit and loss (FVTPL)				
Unquoted	40.24			
Investment In mutual fund	10.31 0.50	10.14 0.50	0.50	0.50
Investment in equity shares Investment in Compulsory Convertible Preference Shares (CCPS)	0.97	1.64	5.55	1.00
Investment in Compulsory Convertible Preference shares (CCPs)	847.00	511.40	202.60	1.00
Investment in Optional Convertible Debentures (OCD)	111.33	45.00	202.60	
Investment in optional convertible note	73.00	73.00		
Total FYTPL investments	1,043.11	641.68	208.65	1.50
Total investments	1,100.78	687.98	365.01	29.92
			·	
Aggregate book value of quoted investments		-	0.24	0.29
Aggregate market value of quoted investments		-	0.24	0.29
Aggregate book value of unquoted investments	1,100.78	687.98	364.77	29.63
Aggregate amount of impairment in value of investments		(124.93)	(23.90)	(0.15)
Aggregate amount of gain in value of investments	14.19	0.14	132.49	-
Note 8: Other financial assets - non-current				
Particulars	As at September 30, 2021	As at March 31, 2021	As at March 31, 2020	As at March 31, 2019
(Unsecured, considered good unless otherwise stated)				
Carried at amortised cost				
Security deposits	29.00	30.65	10.99	11.16
Bank deposits with remaining maturity period of more than 12 months	213.10	139.80	36.61	93.79
Balances with Bank held as margin money#	242.10	170.45	1.99 49.59	9.67 114.62
Total				

Note 9: Other assets - non-current

Particulars	As at September 30, 2021	As at March 31, 2021	As at March 31, 2020	As at March 31, 2019
Capital advances				
Considered good	277.07	274.22	124.20	65.36
Other than capital advances				
Prepaid expenses	7.48	7.27	13.73	1.77
Balance with government authorities#	60.62	55.71	22.32	22.32
Total	345.17	337.20	160.25	89.45

Include amount of INR 19.38 (March 31, 2021: 19.38, March 31, 2020: 19.38, March 31, 2019: 19.38) towarad Cenvat recoverable. The Group has filed writ petition before Jodhpur High Court for transitioning CENVAT credit in respect to capital goods purchase during April 01, 2016 to June 30, 2017 in pre-GST period. Certain goods manufactured by the Group were hitherto exempted from the levy of central excise duty but has become taxable under GST regime. Considering that input tax credit is available on such purchases in the GST period, the writ has been filed on the equitable grounds in line with the objective of GST to avoid cascading effect of taxes and ensure seamless flow of credit. $Based \ on \ the \ management \ assessment, \ there \ is \ a \ possibility \ that \ the \ case \ may \ be \ decided \ in \ favour \ of \ the \ Group.$

Note 10: Income tax assets (net)

Particulars	As at	As at	As at	As at
ratuculais	September 30, 2021	March 31, 2021	March 31, 2020	March 31, 2019
Advance Income tax (net of provision for tax of INR 667.69 million, March 31, 2021: 667.69 million, March 31, 2020: 667.69 million, March	32.21	31.42	68.83	38.64
31, 2019: 189.51 million)				
Total	32.21	31.42	68.83	38.64

Note 11: Inventories ^ (At cost or net realisable value, whichever is lower)*

(**************************************				
Particulars	As at	As at	As at	As at
ar recursion	September 30, 2021	March 31, 2021	March 31, 2020	March 31, 2019
Raw materials	221.77	197.47	129.32	108.59
Packing materials	277.69	257.44	170.43	200.18
Finished goods				
- In Stock	230.62	61.15	53.63	42.70
- Goods in transit	88.34	27.65		24.31
Stores and spares	20.26	23.97	11.48	7.49
Total	838.68	567.68	364.86	383.27

During the period ended September 30, 2021 INR 4.50 million (March 31, 2021, INR 11.30 million) (March 31, 2020 INR 1.12 million) (March 31, 2019 INR 0.93 million) was recognised as an expense for writing down the value to net realisable value. These have been expensed in "Statement of profit and loss" in "Other Expenses". (Refer note 34)

[^] Refer note 20 for information related to inventories hypothecated by the Company against cash credit facility.

^{*} For stores and spares, refer accounting policies.

Note 12: Loans

Particulars	As at September 30, 2021	As at March 31, 2021	As at March 31, 2020	As at March 31, 2019
Loan Receivables considered good - Unsecured #	48.93	12.22	60.14	-
Total	48.93	12,22	60.14	-

Loans are given after complying with the provisions of section 186 of the Companies Act, 2013. The loans have been given in accordance with terms and conditions of the underlying agreements and loan is provided to body corporate for carrying on its business.

These loans are repayable on demand and are provided at interest rate between 8% to 11% p.a.

Note 13: Trade receivables ^

Particulars	As at September 30, 2021	As at March 31, 2021	As at March 31, 2020	As at March 31, 2019
Trade receivables - Unsecured	858.96	484.26	422.06	392.89
Less: Allowance for expected credit losses	(12.16)	(11.17)	(4.93)	(3.11)
Total	846.80	473.09	417.13	389.78
Breakup of trade receivables:				
- Related parties #	9.85	3.01	5.98	3.67
- Others	836.95	470.08	411.15	386.11
Total	846.80	473.09	417.13	389.78

[^] Refer note 20 for information related to trade receivables hypothecated by the Group against cash credit facility.

Trade receivables includes receivables from private companies in which director of the Parent Company is a director. Refer note 36.

Ageing of trade receivables

As at September 30, 2021

Particular	Outstanding for following periods from due date of payment						
	Not Due	Less than 6 months	6 months - 1year	1-2 years	2-3 years	More than 3 years	Total
Undisputed trade receivables - unsecured	227.90	590.15	23.00	4.65	1.10	-	846.80
Total	227.90	590.15	23.00	4.65	1,10	-	846.80

As at March 31, 2021

Particular –	Outstanding for following periods from due date of payment						
	Not Due	Less than 6 months	6 months - 1year	1-2 years	2-3 years	More than 3 years	Total
Undisputed trade receivables - unsecured	30.08	422.28	15.67	3.32	1.74		473.09
Total	30.08	422,28	15.67	3,32	1.74	-	473.09

As at March 31, 2020

Particular	Outstanding for following periods from due date of payment						
	Not Due	Less than 6 months	6 months - 1year	1-2 years	2-3 years	More than 3 years	Total
Undisputed trade receivables - unsecured	19.48	385.36	7.95	3.74	0.60		417.13
Total	19.48	385,36	7.95	3.74	0.60	-	417.13

As at March 31, 2019

Particular	Outstanding for following periods from due date of payment						
	Not Due	Less than 6 months	6 months - 1year	1-2 years	2-3 years	More than 3 years	Total
Undisputed trade receivables - unsecured	24.03	360.66	3.85	1.24			389.78
Total	24.03	360.66	3.85	1.24	-	-	389.78

Note 14: Cash and cash equivalents

Particulars	As at September 30, 2021	As at March 31, 2021	As at March 31, 2020	As at March 31, 2019
Balances with banks				
- In current accounts	76.48	15.98	42.84	170.81
Cheques in hand	75.00			-
Cash on hand	2.21	1.61	1.21	1.61
Total	153.69	17.59	44.05	172,42

Note 15: Bank balances other than cash and cash equivalents

Particulars	As at September 30, 2021	As at March 31, 2021	As at March 31, 2020	As at March 31, 2019
Bank deposits with original maturity period of more than 3 month and less than 12 months *	1,291.97	777.02	823.81	708.52
Balance with bank held as margin money#	67.80	75.10	14.91	81.09
In grant escrow account^		4.36	-	
Total	1,359.77	856.48	838.72	789.61

Include deposits under lien by bank against bank guarantees and letters of credit

^{*} Include deposits under lien against overdraft facility of INR Nil (March 31, 2021: 22.08 million, March 31, 2020: INR Nil, March 31, 2019: INR Nil, Merch 31, 2019: INR Nil) Refer Note 20.

[^] represents earmarked balances i.e. Escrow account Government grant which can be utilised for payment of eligible vendors of Property, plant and equipment only.

Bikaji Foods International Limited Annexure VII Notes to Restated Financial Statements (All amounts in INR million, unless otherwise stated)

Note 16: Other financial assets - current

Particulars	As at September 30, 2021	As at March 31, 2021	As at March 31, 2020	As at March 31, 2019
Security deposits				
Considered good	2.45	1.31	4.99	5.54
Others				
Bank deposits with original maturity period of more than 12 months and residual maturity less than 12 Month *	288.92	142.47	134.10	71.28
Balance with Bank held as Margin Money#	6.90	4.50	7.67	
Interest accrued on bank deposits and others	32.39	42.68	56.37	47.18
Total	330.66	190.96	203,13	124.00

Under lien by bank against the bank gurantee and letter of credit

Note 17: Other assets - current

Particulars	As at September 30, 2021	As at March 31, 2021	As at March 31, 2020	As at March 31, 2019
Advances to vendors	153.00	162.99	49.29	31.89
Prepaid expenses	11.36	11.99	6.05	2.83
Insurance claim receivable #	-	-	14.78	17.26
Balance with government authorities	85.11	37.03	7.44	1.64
Government grant (exports incentive) receivable ^	12.61	11.31	3.86	19.01
Right to recover returned goods (refer note 26)	-	•	0.46	0.07
Unamortised share issue expenses *	9.15	9.15	9.00	
Employees advances				
(Unsecured, considered good)	10.07	7.36	7.15	5.21
Total	281.30	239.83	98.03	77.91

During the financial year 2018-19 Insurance claim receivable represents recoverable amount from insurance company for loss due to fire, damaging the property, plant and equipment and inventory. Fire occurred at one of the manufacturing unit of the Parent Company resulting in loss amounting to INR 17.26 million. These assets were secured through insurance. The Parent Company filed a claim in the financial year ended March 31, 2020 and received the claim amounting to INR 14.78 million. The balance of INR 2.47 million was recognised as expense in the Statement of Profit and Loss during the financial year 2019-20.

^{*} Under lien by Bank against over draft facility of INR Nil (March 31, 2021: INR 32.72 million, March 31, 2020: INR Nil, March 31, 2019: INR Nil) Refer note 20

 $^{{}^{\}smallfrown}\textsc{There}$ are no unfulfilled conditions attached to these grants (Refer note 27).

^{*}The transaction costs of an equity transaction are accounted for as a deduction from equity to the extent they are incremental costs directly attributable to the equity transactions that otherwise would have been avoided. Since, the Parent Company has not received proceed from issue of share capital, the Group has accounted transaction costs under the head "other current assets". Once the proceeds from issue of share is received, transaction costs will be adjusted with the Security Premium under Other Equity.

Note 18: Equity share capital

Particulars	As at September 30, 2021	As at March 31, 2021	As at March 31, 2020	As at March 31, 2019
Authorised share capital#				
25,000,000 equity shares (March 31, 2021: 25,000,000, March 31, 2020: 25,000,000, March 31, 2019: 25,000,000) of INR 10 each*	250.00	250.00	250.00	250.00
Total	250,00	250.00	250.00	250.00
Issued, subscribed and fully paid up share capital 24,994,988 equity shares (March 31, 2021: 24,313,306 equity shares), (March 21, 2020: 24,313,306 equity shares), (March 31, 2019: 24,313,306 equity shares) of INR 10 each*		243.13	243.13	243.13
Total	249.95	243.13	243,13	243.13

Subsequent to the period ended September 30, 2021, the authorized share capital was increased from 25 million equity shares of INR 10 each amounting to INR 250 million to 30 million equity shares of INR 10 each amounting to INR 300 million which was duly approved by the board in meeting dated September 2, 2021 and by the shareholders of the Parent Company in extraordinary general meeting held on October 22, 2021.

* The Parent Company effected a ten-for-one stock split of the Equity share of the Company. The stock split was approved by the board in meeting dated September 2, 2021 and by the shareholders in extraordinary general meeting subsequent to reporting date, on October 22, 2021. The face value and authorized shares of Equity shares were also adjusted as a result of the stock split. All earnings per share related amounts in the Restated Financial Statements and notes thereto have been retrospectively adjusted for all periods presented to give effect to this stock split.

(a) Reconciliation of equity shares outstanding at the beginning and at the end of the reporting period/year:

	September 30, 2021		March 31, 2021		March 31, 2020		March 31, 2019	
Particulars	Number of shares (in million)	Amount	Number of shares (in million)	Amount	Number of shares (in million)	Amount	Number of shares (in million)	Amount
Balance at beginning of the period / year	24.31	243.13	24.31	243.13	24.31	243.13	23.34	233.41
Add: Issued during the period / year#	0.68	6.82	-	-	-	-	0.97	9.72
Balance at end of the period / year	24.99	249.95	24.31	243,13	24.31	243.13	24.31	243.13

The Parent Company has issued 0.68 million equity shares of INR 10 each at a premium of INR 2,190.44 each, total amounting INR 1,500 million under preferential allotment dated August 11, 2021. The share capital was issued to meet fund requirement for its business and expansion.

(b) Rights, preferences and restrictions attached to the equity shareholders:

Equity Shares: The Group has only one class of equity shares having par value of INR 10 per share. Each shareholder is entitled to one vote per share held. Dividend if any declared is payable in Indian rupees. The dividend proposed by the Board of Directors is subject to the approval of the shareholders in the ensuing Annual General Meeting.

In the event of liquidation, the equity shareholders are eligible to receive the remaining assets of the Group after distribution of all preferential amounts, in proportion to their shareholding. The distribution will be in proportion to the number of Equity shares held by the shareholders.

(c) The details of Shareholders holding more than 5% equity shares of the Group are as under :

Name of shareholders	Number of shares (in million)	% of Holding as at September 30, 2021	Number of shares (in million)	% of Holding as at March 31, 2021	Number of shares (in million)	% of Holding as at March 31, 2020	Number of shares (in million)	% of Holding as at March 31, 2019
Shiv Ratan Agarwal	8.84	35.38%	8.84	36.37%	8.84	36.37%	8.91	36.64%
Shiv Ratan Agarwal HUF	6.12	24.49%	6.12	25.17%	6.12	25.17%	6.12	25.17%
Deepak Agarwal	4.20	16.80%	4.20	17.27%	4.20	17.27%	4.23	17.40%
IIFL Special Opportunities Fund	2.00	8.00%	2.00	8.22%	2.00	8.22%	2.00	8.22%
India 2020, Maharaja Limited	1.82	7.27%	1.82	7.47%	1.82	7.47%	2.27	9.35%

As per records of the Group, including its register of shareholders/ members and other declaration received from shareholders regarding beneficial interest, the above shareholding represent both legal and beneficial ownership of shares.

(d) No class of shares have been issued as bonus shares or for consideration other than cash by the Group during the period of five years immediately preceding the current period end.

(e) No class of shares have been bought back by the Group during the period of five years immediately preceding the reporting date.

Shareholding of Promoters

Shares held by promoters at the end of the period / year As at 30th September 2021 As at 31st March 2021 Number of Number of Name of Promoter % of Holding % of change % of Holding % of change shares shares Shiv Ratan Agarwal 8.84 35.38% -0.99% 8.84 36.37% 0.00% Shiv Ratan Agarwal (HUF) 6.12 24.49% -0.68% 25.17% 0.00% 6.12 Deepak Agarwal 4.15 16.60% -0.67% 4.20 17.27% 0.00% Deepak Kumar Agarwal (HUF) 0.00 0.01% 0.00% 0.00 0.01% 0.00% 19,11 76.48% -2.34% 19.16 78.82% 0.00%

Shares held by promoters at the end of the period / year		As at 31st March 2020			As at 31st March 2019		
Name of Promoter	Number of shares	% of Holding	% of change	Number of shares	% of Holding	% of change	
Shiv Ratan Agarwal	8.84	36.37%	-0.27%	8.91	36.64%	-0.66%	
Shiv Ratan Agarwal (HUF)	6.12	25.17%	0.00%	6.12	25.17%	0.00%	
Deepak Agarwal	4.20	17.27%	-0.13%	4.23	17.40%	-0.39%	
Deepak Kumar Agarwal (HUF)	0.00	0.01%	0.00%	0.00	0.01%	0.00%	
Total	19.16	78.82%	-0,40%	19.26	79.22%	-1.05%	

Bikaji Foods International Limited

Annexure VII

Notes to Restated Financial Statements

(All amounts in INR million, unless otherwise stated)

Note 19: Other equity

Particulars	As at	As at	As at	As at
	September 30, 2021	March 31, 2021	March 31, 2020	March 31, 2019
Securities premium reserve				
Opening Balance	2,043.73	2,043.73	2,043.73	871.91
Add: Security premium on issue of equity shares	1,493.18	-	-	1,210.28
Less: Decrease due to transaction cost for issued share capital	(0.75)	-	-	(38.46)
Closing balance (A)	3,536.16	2,043.73	2,043.73	2,043.73
General reserve				
Opening Balance	19.31	19.31	19.31	19.31
Closing balance (B)	19.31	19.31	19.31	19.31
Capital reserve				
Opening Balance	14.92	-	-	-
Added during the year		14.92	-	-
Closing balance (C)	14.92	14.92	-	-
Retained earnings	2 724 24	2 007 04	2 204 47	4 0 42 00
Opening Balance	3,721.31	2,887.06	2,391.67	1,942.99
nd AS 116 transition adjustment (Refer annexure VI)	3,721,31	2,887.06	0.84 2,392.51	1,942,99
Retained earnings as at April 1 as per the audited financial statements Add: Profit during the period / year	3,721.31	902.07	2,392.51 563.71	1,942.99
Less: Remeasurement loss on defined benefit plans (net of taxes)	(1.17)			(1.68)
Less: Written off of Reserve created in previous year related to one subsidiary which has been striked off in current period	(12.15)	, ,	(10.23)	(1.00)
Less: Non reciprocal capital contribution made to non wholly owned subsidiary	(.23)	(15.46)	_	_
Total (i)	4,127.26	3,769.94	2,945.99	2,450.60
ess appropriation:		-,	_,	_,,
Dividend paid Nil (March 31, 2021 @ INR 2 per share, March 31, 2020 @ INR 2 per share, March 31, 2019 @ INR 2 per share)	-	(48.63)	(48.63)	(48.63)
Dividend distribution tax	-	-	(10.30)	(10.30)
Fotal appropriation (ii)	-	(48.63)	(58.93)	(58.93)
Closing balance (i)- (ii) = (D)	4,127.26	3,721.31	2,887.06	2,391.67
Other comprehensive income (OCI)				
Opening Balance	13.54	98.42	(0.12)	
Add / (Less): Net gain / (loss) on equity instrument through other comprehensive income, (net of taxes)	8.63	(84.88)	98.54	(0.10)
Closing balance (E)	22.17	13.54	98.42	(0.12)
Foreign currency translation reserve (F)				
Opening Balance	0.74	0.04	-	-
(Less) / Add: Movement during the period / year, (net of taxes)	(0.74)		0.04	-
Closing balance (F)	-	0.74	0.04	-
Total (A) + (B) + (C) + (D) + (E) + (F)	7,719.82	5,813.55	5,048.56	4,454.59
Constitution and the Constitution of the Const				

Securities premium reserve: Where the Group issues shares at a premium, whether for cash or otherwise, a sum equal to the aggregate amount of the premium received on those shares shall be transferred to "Securities premium reserve". Securities premium is used to record the excess of the amount received over the face value of the shares. This reserve will be utilised in accordance with the provisions of the Companies Act, 2013.

General reserve: General reserve is created from time to time by way of transfer profits from retained earnings for appropriation purposes. General reserve is created by a transfer from one component of equity to another and is not an item of other comprehensive income.

Capital reserve: The capital reserve represents the excess of the Group's interest in the acquiree's identifiable assets, liabilities and contingent liabilities over the purchase consideration.

Retained earnings: Retained earnings includes remeasurement gain/loss on defined benefits (net of taxes) that will not be reclassed to restated statement of Profit and loss and the accumulated profits earned by the Group till date, less transfer to general reserves, dividend (including dividend distribution tax) and other distributions made to the shareholders.

Dividend: The Board of Directors of the Group has paid a dividend of INR 2 per share amounting to INR 48.63 million for the year ended March 31, 2021, March 31, 2020 and March 31, 2019 for each share with face value of INR 10 each. The distribution has been in proportion to the number of equity shares held by the shareholders. From April 01, 2021, the domestic Company is not required to pay dividend distribution tax on any amount declared, distributed or paid as dividend. Dividends paid by the Group to its shareholders were subjected to withholding tax as applicable.

Other comprehensive income (OCI): Other comprehensive income includes net gain / (loss) on equity instrument through other comprehensive income.

Foreign Currency Translation Reserve: This represents amount of foreign currency translations on the foreign operations of the Group.

Notes to Restated Financial Statements

(All amounts in INR million, unless otherwise stated)

Note 20: Borrowings

Particulars	As at September 30, 2021	As at March 31, 2021	As at March 31, 2020	As at March 31, 2019
Secured	September 30, 2021	March 31, 2021	March 31, 2020	March 31, 2017
Non-current borrowing				
Secured				
Term loan				
- From bank {Refer note (A) 1. (a) and (b) below}	312.59	136.79	162.43	340.54
- From others {Refer note (A) 1. (c) below}	4.64	5.27	6.61	-
	317.23	142,06	169.04	340.54
Current borrowing				
Secured				
Loans repayable on demand from bank				
Cash credit (Refer note 2 below)	486.93	403.12	218.86	275.65
Working capital demand loan (Refer note 4 below)	17.00	-	-	-
Other term loans				
Bank overdraft	0.79	-	-	-
Short term loan against fixed deposits (Refer note 3 below)	-	49.00	-	-
Current maturities of long term borrowings (Refer note A and B below)	95.33	67.35	135.12	106.89
Unsecured				
Loans repayable on demand from bank				
Working capital demand loan (Refer note 4 below)	150.00	100.00	-	-
Packing credit limit (Refer note 4 below)	•	100.00	-	-
	750.05	719.47	353.98	382.54
Total	1,067.28	861.53	523.02	723.08

(A) Borrowings include:

1. Term loans from bank

(a) Term loans from SBI

Term loan from State Bank of India ('SBI') taken by the parent Company is secured by first charge by way of equitable mortgage of immovable industrial property i.e. land and building (construction thereon) situated at Bichhwal Industrial Area, Bikaner and, RIICO Industrial Area, Karni (Extension), Bikaner in the name of the Parent Company, and hypothecation of plant and machinery at RIICO Industrial Area, Karni (Extension), Bikaner. Interest is charged in the range of 7.40% to 8.60% for the reporting periods.

Term loan taken by subsidiary has interest of 7.40% p.a. for the year ended March 31, 2021 and is secured as follows:-

Primary security: Hypothecation over stocks, receivables and plant and machinery, and

Collateral security: Fixed deposit of Rs. 2.50 million

(b) Term loan from Citi Bank

Term loan from Citi bank is taken by the subsidiary Company on which interest is 5.35% p.a. for the period ended September 30, 2021 and March 31, 2021. This loan is secured by way of first charge on moveable fixed assets (Plant and machinery).

(c) Vehicle Loan

Vehicle loan relate to vehicle purchased under financing arrangements with financial institution are secured by way of hypothecation of the vehicle. Interest is charged at 9.85% for the period ended September 30, 2021, March 31, 2021 and March 31, 2020.

For the year ended March 31, 2019 the amount outstanding pertains to vehicle loan from HDFC bank limited on which interest is charged at 8.25% p.a.

2. Cash Credit

Cash credit loan is obtained from SBI and Citi Bank. Interest is charged at 7.40% and 4.75%, respectively.

Cash credit from SBI is secured by hypothecation of stock of raw material, packing material and book debts while cash credit loan from Citi bank is unsecured. These are repayable on demand.

3. Short term loan against fixed deposits from bank

Loan against fixed deposits is obtained from SBI which is repayable on demand. Interest rate is charged at 5.90% p.a. for the year ended March 31, 2021.

4. Working capital demand loan and packing credit limit

Working Capital Demand Loan and pre shipment or post shipment export limit are unsecured at 4.75% p.a. for the period ended September 30, 2021 and March 31, 2021, which are repayble on demand. Working capital loan taken by Subsidiary Company on which interest is 4.75% p.a. for the period ended September 30, 2021. This loan is secured by way of first charge over inventory and receivables.

5. Guarantees by Directors

Above mentioned term loan and cash credit loans from SBI are further guaranteed of certain directors/ promoters of the Parent Company.

(B) Terms of repayment

Septermber 30, 2021

Term loans from bank

Septermoer 30, 2021		
Particulars	No. of instalments outstanding	Installment Repayment amount
Term loans from bank	11.00	12.50 Quarterly
Term loans from bank	54.00	3.70 Monthly
Term loans from bank	16.00	6.25 Quarterly
Vehicle Loan*	14.00	0.17 Monthly and INR 5 million as single payment thereafter
March 31, 2021		
Particulars	No. of instalments outstanding	Installment Repayment amount
Short term loan against fixed deposits	1.00	49.00 Commensurate with maturity of underlying deposits under lien
Term loans from bank	13.00	12.50 Quarterly
Term loans from bank	16.00	6.25 Quarterly
Vehicle loan*	20.00	0.17 Monthly and INR 5 million as single payment thereafter
March 31, 2020		
Particulars	No. of instalments outstanding	Installment Repayment amount
Term loans from bank	17.00	12.50 Quarterly

242.00

8.30 Monthly

Bikaji Foods International Limited Annexure VII Notes to Restated Financial Statements (All amounts in INR million, unless otherwise stated) Vehicle loan*

0.17 Monthly and INR 5 million as single payment thereafter

32.00

Bikaji Foods International Limited Annexure VII Notes to Restated Financial Statements (All amounts in INR million, unless otherwise stated)

March 31, 2019

Particulars	No. of instalments outstanding	Installment Repayment amount
Term loans from bank	21.00	12.50 Quarterly
Term loans from bank	4.00	13.20 Monthly
Vehicle loan*	14.00	0.34 Monthly

 $^{^{\}star}$ In case of above vehicle loan, installments are Equalised Montly Installements and include interest.

(C) The Group have short term borrowings from banks taken on the basis of security of inventories and book debts of Bikaner location in case of Parent company and bangalore location in case of subsidiary company. The Group has filed necessary quarterly return with its bankers for the quarters ended June 30, 2021 and September 30, 2021 and the same are in agreement with the books of accounts / satisfactorily reconciled and no material discrepancies noticed. Since such disclosure requirements were mandated vide notification no. G.S.R. 207(E) from Ministry of Corporate Affairs dated March 24, 2021 applicable for the period beginning on or after April 1, 2021, the Group did not maintain necessary return documents filed with the bankers for previous periods. However, the same were prepared from the books of account of the then period and filed with the bankers.

Note 21: Provisions

Particulars	As at September 30, 2021	As at March 31, 2021	As at March 31, 2020	As at March 31, 2019
Non-current provisions				
Provision for employee benefits				
- Gratuity	13.18	19.20	40.64	21.23
Total	13.18	19.20	40.64	21.23
Current provisions				
Provision for employee benefits				
- Gratuity	16.14	11.56	9.35	4.89
- Compensated absences	23.92	15.90	16.52	9.16
Others				
-Provision for sales tax liability *	1.50	1.50	1.50	1.50
Total	41.56	28.96	27.37	15.55
Total	54.74	48.16	68.01	36.78
*Movement of sales tax liability				
Particulars	As at	As at	As at	As at
Particulars	September 30, 2021	March 31, 2021	March 31, 2020	March 31, 2019
Opening Balance	1.50	1.50	1.50	

Particulars	As at	As at	As at	As at
Farticulars	September 30, 2021	March 31, 2021	March 31, 2020	March 31, 2019
Opening Balance	1.50	1.50	1.50	-
Add: Provision created	-	-	-	1.50
Closing Balance	1.50	1.50	1.50	1.50

Pertains to provision made towards sales tax on branded namkeen case against the Company. Refer note 37 (a) for details.

Notes to Restated Financial Statements

(All amounts in INR million, unless otherwise stated)

Note 22: Deferred tax liability (net)

In compliance of Ind AS 12 "Income Tax " the Group has recognised the deferred tax liability' major components of deferred tax assets and liabilities on account of timing differences are as follows:

Reconciliation	of Deferred tax	liability (not):

Particulars	As at September 30, 2021	As at March 31, 2021	As at March 31, 2020	As at March 31, 2019
Opening Delegan				
Opening Balance	293.24	334.79	386.43	323.03
Tax expense during the period / year recognised in the statement of profit and loss	(1.33)	(11.98)	(82.51)	66.79
Ind AS 116 transition adjustment (Refer annexure VI)	-	-	0.45	-
Tax expense/ (income) during the period / year recognised in other comprehensive income	2.57	(29.57)	30.42	(3.39)
Closing Balance	294.48	293,24	334.79	386.43

The movement in deferred tax assets and liabilities:

Movement during the period ended September 30, 2021	March 31, 2021	Recognised in statement of Profit and loss	Recognised in other comprehensive income	September 30, 2021
Deferred tax liability in relation to :				
Property, plant and equipment	329.46	5.08	-	334.54
Items allowed on payment basis	(21.89	(4.58)	-	(26.47)
Fair value adjustments of Investments	(6.43	3.32	2.91	(0.20)
Remeasurement (loss) on defined benefit plans	(7.90	(5.15)	(0.34)	(13.39)
Net deferred tax liability	293.24	(1.33)	2.57	294.48

Movement during the year ended March 31, 2021	March 31, 2020	Recognised in statement of Profit and loss	Recognised in other comprehensive income	March 31, 2021
Deferred tax liability in relation to :				
Property, plant and equipments	316.99	12.47	-	329.46
Items allowed on payment basis	6.51	(28.64)	0.24	(21.89)
Fair value adjustments on investments	24.25	(2.13)	(28.55)	(6.43)
Remeasurement (loss) / gain on defined benefit plan	(12.96	6.32	(1.26)	(7.90)
Net deferred tax liability	334.79	(11.98)	(29.57)	293.24

Movement during the year ended March 31, 2020	March 31, 2019	Recognised in statement of Profit and loss	Recognised in other comprehensive income	March 31, 2020
Deferred tax liability in relation to :				
Property, plant and equipments	405.89	(88.90)	-	316.99
Items allowed on payment basis	(18.38	24.90	(0.01)	6.51
Fair value adjustments on investments	(0.01	(18.06)	42.32	24.25
Remeasurement (loss) on defined benefit plan	(1.07	-	(11.89)	(12.96)
Net deferred tax liability	386.43	(82,06)	30,42	334.79

Movement during the year ended March 31, 2019	March 31, 2018	Recognised in statement of Profit and loss	Recognised in other comprehensive income	March 31, 2019
Deferred tax liability in relation to :				
Property, plant and equipments	320.72	85.17	-	405.89
Items allowed on payment basis	-	(18.38)	-	(18.38)
Fair value adjustments on investments	0.04	-	(0.05)	(0.01)
Remeasurement gain / (loss) on defined benefit plan	2.27	-	(3.34)	(1.07)
Net deferred tax liability	323.03	66.79	(3.39)	386.43

Notes to Restated Financial Statements

(All amounts in INR million, unless otherwise stated)

Reconciliation of tax expense and the accounting profit multiplied by Company's tax rate:

Particulars	For the six months period ended September 30, 2021	Year ended March 31, 2021	Year ended March 31, 2020	Year ended March 31, 2019
(a) Income tax expenses recognised in the statement of profit and loss				
Current tax				
Current tax on profit for the period / year	149.81	309.75	155.21	180.86
Total current tax expense (A)	149.81	309.75	155.21	180.86
-	147,01	307,73	155,21	100,000
Deferred tax				
Deferred tax charge/(benefit)	(1.33)	(11.98)	(82.51)	66.79
Total deferred tax credit (B)	(1.33)	(11.98)	(82.51)	66.79
Income tax expense reported in the statement of profit and loss (A) + (B)	148.48	297.77	72.70	247.65
(b) OCI Section - Income tax related to items recognised in OCI during in the period / year:				
Net gain/(loss) on remeasurements of defined benefit plans	(2.57)	29.81	(30.43)	3.39
Income tax expense charged to OCI	(2.57	29.81	(30.43)	3.39
(c) Reconciliation of income tax expense and the accounting profit multiplied by Company's tax rate:				
Profit before income tax expense	557.78	1,201,13	636.41	758.56
Income tax rate	25.17%	25.17%	25.17%	34.94%
Amount of tax at Company's tax rate (A)	140,38	302,30	160,17	265.07
Adjustment				
Non-deductible tax expenses	32.17	(18.00)	82.53	(58.75)
Total adjustment	32.17	(17.97)	82.53	(58.75)
Income tax rate	25.17%	25.17%	25.17%	34.94%
Tax impact of adjustment (B)	8,10	(4.53)	20,77	(20,53)
Impact of change in tax rate (C)	-	-	(108.24)	3.11
Income tax expense recognised in the statement of profit and loss (A)+(B)+(C)	148.48	297.77	72.70	247.65

[#] Pursuant to the Taxation Laws (Amendment) Act, 2019 issued during the year ended March 31, 2020 and effective from April 01, 2019, the Group has an option to pay tax income tax at 22% plus applicable surcharge and cess ('new tax regime') subject to certain conditions. Based on the Group's assessment of the expected year of transition to the new tax regime, the Group remeasured the deferred tax liabilities and recognised resultant deferred tax benefit of INR 108.24 million in financial year ended March 31, 2020.

Further, impact of change in tax rate during the year ended March 31, 2019 was on account of increase in rate of surcharge payable on taxable income from 10% to 12%.

Note	23.	Trade	navable	

Note 25. Trade payables				
Particulars	As at	As at	As at	As at
Falticulais	September 30, 2021	March 31, 2021	March 31, 2020	March 31, 2019
Total outstanding dues of micro enterprises and small enterprises (refer footnote)	169.33	51.05	12.10	37.82
Total outstanding dues of creditors other than micro enterprises and small enterprises	489.54	373.55	130.89	254.73
Total	658.87	424.60	142,99	292.55

Trade payables are non-interest bearing and are normally settled in 0 to 45 days terms.

Footnote: Details of amounts outstanding to Micro and Small Enterprises as defined under the MSMED Act, 2006:
There are no other amounts paid/ payable towards interest under the MSMED Act. The Micro and Small Enterprises have been identified by Management from the available information, which has been relied upon by the auditors. On the basis of the information and records available with the Management, following are outstanding dues to the Micro and Small Enterprises:

Particulars	As at September 30, 2021	As at March 31, 2021	As at March 31, 2020	As at March 31, 2019
The principal amount and the interest due thereon remaining unpaid to any supplier as at the end of each financial period / year - included in trade payable+853	93.46	51.05	12.10	37.82
The principal amount and the interest due thereon remaining unpaid to any supplier as at the end of each financial period / year - included in creditors for capital goods (Refer note 24)	18.98	10.58		
Principal amount due to micro and small enterprises				
Interest due on above				
The amount of interest paid by the buyer in terms of Section 16 of the MSMED Act, 2006 along with the amounts of the payment made to the supplier beyond the appointed day during each financial period / year	•			
The amount of interest due and payable for the period of delay in making payment (which have been paid but beyond the appointed day during the year) but without adding the interest specified under the MSMED Act, 2006	-		-	
The amount of interest accrued and remaining unpaid at the end of each financial period / year - included in creditors for capital goods (Refer note 24)	0.03	0.01		
The amount of further interest remaining due and payable even in the succeeding years, until such date when the interest dues as above are actually paid to the small enterprise for the purpose of disallowance as a deductible expenditure under Section 23 of the MSMED Act, 2006 - included in creditors for capital send (March 2014).	0.26	0.02		

Ageing of trade payables

Ac	Sentemb	or 30	2021

	Outstanding for following periods from due date of payment					
Particulars	Not Due	Less than 1 year	1-2 years	2-3 years	More than 3 years	Total
Undisputed dues - total outstanding dues of micro enterprises and small enterprises	60.53	108.20	0.60		-	169.33
Undisputed dues - total outstanding dues of creditors other than micro enterprises and	327.51	146.41	11.90	3.67	0.05	489.54
small enterprises						
-	388.04	254.61	12.50	3.67	0.05	658.87

As at March 31, 2021

Particulars	Not Due	Less than 1 year	1-2 years	2-3 years	More than 3 years	Total
Undisputed dues - total outstanding dues of micro enterprises and small enterprises	41.00	8.56	1.49			51.05
Undisputed dues - total outstanding dues of creditors other than micro enterprises and small enterprises	225.04	141.54	6.40	0.52	0.05	373,55
	266.04	150.10	7.89	0.52	0.05	424.60

As at March 31, 2020

	Outstanding for following periods from due date of payment					
Particulars	Not Due	Less than 1 year	1-2 years	2-3 years	More than 3 years	Total
Undisputed dues - total outstanding dues of micro enterprises and small enterprises	9.69	2.41				12,10
Undisputed dues - total outstanding dues of creditors other than micro enterprises and small enterprises	68.49	61.84	0.51	0.05	•	130,89
-	78.18	64.25	0.51	0.05		142.99

As at March 31, 2019

	Outstanding for following periods from due date of payment					
Particulars	Not Due	Less than 1 year	1-2 years	2-3 years	More than 3 years	Total
Undisputed dues - total outstanding dues of micro enterprises and small enterprises	31.57	6.25				37.82
Undisputed dues - total outstanding dues of creditors other than micro enterprises and small enterprises	171.05	81.03	1.11	1.54	•	254.73
	202.62	87.28	1.11	1.54		292.55

Note 24: Other financial liabilities - current

Particulars	As at September 30, 2021	As at March 31, 2021	As at March 31, 2020	As at March 31, 2019
(Unsecured unless otherwise stated)				
Accrued employees liabilities	114.00	78.95	36.85	65.59
Book overdraft #		51.21	214.78	
Creditors for capital goods	74.59	85.45	10.77	21.71
Trade deposits from customers	16.02	15.08	12.91	11.69
Interest payable on borrowings	1.80	1.08	2.22	2.55
Total	206.41	231.77	277.53	101.54

This represent amounts of cheques issued in excess of balances in certain bank accounts, which were presented for payment by parties subsequent to the period end.

Note 25: Current tax	liabilities (net)

Particulars	As at September 30, 2021	As at March 31, 2021	As at March 31, 2020	As at March 31, 2019
Income tax provision (net of advance tax INR 410.61 million, March 31, 2021: 209.76 million, March 31, 2020: Nil, March 31, 2019: Nil)]	48.95	99.71	-	-
	-	-		-
	48.95	99.71		

Note 26: Other liabilities

Particulars	As at	As at	As at	As at
	September 30, 2021	March 31, 2021	March 31, 2020	March 31, 2019
Statutory dues	68.48	46.41	13.14	25.62
Contract liabilities	70.33	51.90	98.22	33.04
Accounting for refund liabilities #	3.86	6.39	0.56	0.07
Unspent grant liability*		4.36		
Deferred grant income	3.00	2.73		
Interest accrued but not due on borrowings	•	0.26		
Total	145.67	112.05	111.92	58.73

Non current							
Particulars	As at September 30, 2021	As at March 31, 2021	As at March 31, 2020	As at March 31, 2019			
Deferred grant income	15.13	12.54					
Others	1.27						
Total	16.40	12 E4					

The Group has recognised a refund liability for sale of goods on which Group does not expect to receive consideration. The costs to recover the products are cost to the Group because the customers usually return the product which are not in saleable condition.

^{*} Represents amount of government grant received by the Subsidiary Company in advance of fullfillment of recognition conditions for setting up of a new unit for processing of snack products at India Food Park.

Noto	27.	Povonijo	from	operations

Particulars	For the six months period ended September 30, 2021	Year ended March 31, 2021	Year ended March 31, 2020	Year ended March 31, 2019
Sale - food products				
Finished goods	7,468.71	12,746.61	10,476.77	8,810.57
Traded goods	201.90	322.49	245.03	170.25
Sale of service	32.90	12.47	=	-
Other operating revenue				
Scrap sales	11.32	14.57	10.57	13.79
Consultancy income	0.11	0.04	-	-
Government grants				
Export benefits*	2.38	11.31	13.14	19.01
TOTAL	7,717.32	13,107.49	10,745.51	9,013.62
*Export benefits are government grants and include following:				
	For the six months period	Year ended	Year ended	Year ended

	For the six months period	Year ended	Year ended	Year ended
Particulars	ended	March 31, 2021	March 31, 2020	March 31, 2019
	September 30, 2021			
Merchandise Exports from India Scheme (MEIS)	-	10.42	13.14	19.01
Remission of Duties and Taxes on Exported Products (RoDTEP)	2.38	0.89	=	-
Total	2,38	11.31	13.14	19.01
There are no unfulfilled conditions or contingencies attached to these.				

Reconciliation of revenue recognised with contract price for sale of foods products:

Particulars	For the six months period ended September 30, 2021	Year ended March 31, 2021	Year ended March 31, 2020	Year ended March 31, 2019
Sale - food products	7,761.34	13,195.49	10,814.71	9,064.40
Adjustments for refund liabilities	(3.86)	(6.29)	(0.49)	(0.07)
Discount and rebates	(86.87)	(120.10)	(92.42)	(83.51)
Revenue from sale of food products	7,670.61	13,069.10	10,721.80	8,980.82

The table below represents summary of contract assets and liabilities relating to contract with customers:

	For the six months period	Year ended	Year ended	Year ended
Particulars	ended	March 31, 2021	March 31, 2020	March 31, 2019
	September 30, 2021			
Receivables (Refer note 13)	846.80	473.09	417.13	389.78
Contract liabilities (Refer note 26)	70.33	51.90	98.22	33.04

Note 28: Other income

Particulars	For the six months period ended September 30, 2021	Year ended March 31, 2021	Year ended March 31, 2020	Year ended March 31, 2019
Interest income				
- Bank deposits	31.15	63.09	71.03	63.35
- On loans	1.71	5.49	3.56	-
- Income tax refund	•	0.07	-	-
- Others	0.42	1.51	0.22	0.22
Other non-operating income				
Liabilities written back to the extent no longer required	15.21	37.55	0.66	2.49
Operating lease liabilities written back on modification	•	4.60	-	-
Amortisation of deferred grant income	1.50	0.26	-	-
Gain on disposal of property, plant and equipment	0.12	0.00	-	-
Net Gain on financial assets at fair value through profit and loss	2.66	0.14	=	-
Gain on lease modification	1.22	0.44	=	-
Foreign exchange fluctuation gain (net)	•	1.48	6.93	10.28
Solar income (refer note 44)	•	=	=	3.95
Gain on sale of renewable energy certificate	-	•	1.10	12.55
TOTAL	53.99	114.63	83.50	92.84

Note 29: Cost of materials consumed				
Particulars	For the six months period ended September 30, 2021	Year ended March 31, 2021	Year ended March 31, 2020	Year ended March 31, 2019
Raw material				
Inventory at the beginning of the period / year	197.47	129.32	108.59	80.60
Add: Acquired through business combination	-	0.00	-	-
Add: Purchases during the period / year	4,807.14	7,674.05	5,954.07	5,145.23
	5,004.61	7,803.37	6,062.66	5,225.83
Less: Inventory at the end of the period / year	221.77	197.47	129.32	108.59
Cost of raw material consumed (A)	4,782.84	7,605.90	5,933.34	5,117.24
Packing material				
Inventory at the beginning of the period / year	257.44	170.43	200.18	182.99
Add: Acquired through business combination	-	0.88	-	-
Add: Purchases during the period / year	904.37	1,572.80	1,245.28	1,179.62
	1,161.81	1,744.11	1,445.46	1,362.61
Less: Inventory at the end of the period / year	277.69	257.44	170.43	200.18
Cost of packing material consumed (B)	884.12	1,486.67	1,275.03	1,162,43
TOTAL (A)+(B)	5,666.96	9,092.57	7,208.37	6,279.67

Note 30: Changes in inventories of finished goods

Particulars	For the six months period ended September 30, 2021	Year ended March 31, 2021	Year ended March 31, 2020	Year ended March 31, 2019
Inventory at the beginning of the period / year	88.80	53.63	67.00	42.89
Less: Inventory at the end of the period / year	318.78	88.80	53.63	67.00
Changes in inventories of finished goods	(229.98)	(35,17)	13,37	(24.11)

Note 31: Employee benefits expense

Particulars	For the six months period ended September 30, 2021	Year ended March 31, 2021	Year ended March 31, 2020	Year ended March 31, 2019
Salaries, wages, bonus and other allowances	393.51	616.57	584.35	504.96
Contribution to provident and other funds [refer note 35 (a)]	25.32	36.10	31.33	23.22
Gratuity expense [refer note 35 (b)]	10.66	23.40	16.28	8.95
Workmen and staff welfare expenses	12.31	22.68	14.17	12.68
TOTAL	441.80	698.75	646.13	549.81

Note 32: Depreciation, amortisation and impairment expenses

Particulars	For the six months period ended September 30, 2021	Year ended March 31, 2021	Year ended March 31, 2020	Year ended March 31, 2019
Depreciation of property, plant and equipments (refer note 3)	167.11	310.44	295.37	220.56
Depreciation of investment property (refer note 5)	-	-	0.27	0.32
Amortisation of intangible assets (refer note 6)	2.08	3.76	2.37	2.18
Amortisation of right-of-use assets (refer note 39)	14.86	5.75	14.24	4.47
Amortisation of right-of-use assets capitalised during the period	(6.49)	-	-	-
Impairment of property, plant and equipments (refer note 44)	2.25	11.25	29.70	-
TOTAL	179.81	331,20	341.95	227.53

Note 33: Finance costs

Particulars	For the six months period ended September 30, 2021	Year ended March 31, 2021	Year ended March 31, 2020	Year ended March 31, 2019
Interest cost on				
- Borrowings (refer note 20)	30.45	28.34	49.08	37.76
- Statutory dues	0.06	0.11	0.01	0.24
- on dues to Micro and Small enterprises	0.03	=	=	€
- Lease liabilities (refer note 39)	7.21	1.50	2.05	1.46
- Interest on lease liabilities capitalised during the period / year	(4.70)	=	=	<u>-</u>
- Others	0.07	=	=	<u>-</u>
TOTAL	33,12	29.95	51.14	39.46

Note 34: Other expenses

Particulars	For the six months period ended September 30, 2021	Year ended March 31, 2021	Year ended March 31, 2020	Year ended March 31, 2019
Power and fuel	239.39	357.18	343.38	318.35
Job work charges	58.71	119.17	125.77	118.35
Store and spares consumed	31.03	55.89	60.09	9.85
Brokerage and commission	6.28	9.28	8.14	3.59
Laboratory expenses	1.77	2.70	2.18	1.83
Repair and maintenance				
Building	10.86	29.65	13.20	8.16
Plant and machinery	24.22	32.67	28.57	13.89
Others	4.08	5.97	2.04	1.33
Advertisement expenses	81.17	306.38	367.82	145.41
Sales promotion expenses	20.58	64.98	115.68	89.45
Freight and forwarding charges	296.24	383.22	424.22	216.64
Rent	4.44	5.84	8.57	18.59
Rates and taxes	5.66	19.91	22.73	16.46
Insurance expenses	6.54	9.99	7.98	5.12
Legal and professional charges	33.58	27.27	22.15	10.65
License/ membership and trade mark expenses	4.31	2.26	6.50	3.18
Payment to auditors [refer note 34 (a)]	1.85	3.83	3.70	1.00
Travelling expenses	26.40	34.60	35.20	27.40
Charity and donation	2.77	6.19	0.62	0.43
CSR expenses [refer note 34 (b)]	13.50	18.33	18.15	14.53
Loss on sales of property, plant and equipments	=	0.75	6.12	0.53
Bank charges	1.90	3.40	3.82	2.22
Bad debts/ advances written off	1.62	0.46	1.87	13.59
Property, plant and equipment written off	•	-	-	1.12
Provision for doubtful debts/ advances (refer note 13)	0.99	5.25	1.83	5.83
Security deposit written off	2.00	-	-	-
Fair value adjustment on Investment (refer note 7)	•	11.50	23.90	-
Provision for slow moving inventory	4.50	11.30	1.12	0.93
Foreign exchange loss, net	1.03	-	=	-
Loss due to fire	-	-	2.47	-
Miscellaneous expenses	29.17	64.17	46.40	39.33
TOTAL	914.59	1,592.14	1,704.22	1,087.76

Bikaji Foods International Limited Annexure VII Notes to Restated Financial Statements (All amounts in INR million, unless otherwise stated)

Note 34 (a): Payment to auditors

Particulars	For the six months period ended September 30, 2021	Year ended March 31, 2021	Year ended March 31, 2020	Year ended March 31, 2019
- As auditor				
Statutory audit fees	1.61	3.03	3.00	0.50
Tax audit fees	0.10	0.20	0.20	0.20
- In other capacity				
Certification fees	0.14	0.30	0.30	0.30
Reimbursement of expenses	÷	0.30	0.20	÷
TOTAL	1.85	3,83	3,70	1,00

Note 34 (b): Details of corporate social responsibility as per Section 135 (5) of act and rules made thereunder:

As per provision of Section 135 of the Companies Act, 2013 read with Companies Amendment Act, 2019, the Group has to spent at least 2% of the average profits of the preceding three financial years towards CSR. Accordingly, a CSR committee has been formed for carrying out the CSR activities as per Schedule VII of the Companies Act, 2013.

Particulars	For the six months period ended September 30, 2021	Year ended March 31, 2021	Year ended March 31, 2020	Year ended March 31, 2019
CSR amount required to be spent as per Section 135 of the Companies Act, 2013 read with Schedule VII	8.63	14.73	14.82	13.68
Amount spent during the period / year on				
(i) Construction/ acquisition of an asset	-	-	-	-
(ii) On purpose other than (i) above	13.50	18.33	18.15	14.53
Shortfall at the end of the period / year	-	-	-	-
Total of previous years shortfall*	-	-	-	-
TOTAL	13.50	18.33	18.15	14,53

Nature of CSR activities undertaken during the current and previous period / year:

A significant portion of CSR expenditure was incurred in a goal to fight poorly gear.

A significant portion of CSR expenditure was incurred in a goal to fight poorly, mainutrition, improve girl child education, provide education to the poor, promote Clean India Mission in order to inhabitate a clean and hygenic environment. During the period, INR 13.50 million (March 31, 2021: INR 18.33 million, March 31, 2020: INR 18.15 million, March 31, 2020: INR 18.15 million, March 31, 2020: INR 18.15 million, March 31, 2020: INR 18.33 million, March 31, 2020: INR 18.15 million, March 31, 2020: INR 18.35 million, M

Note 34 (C): Earnings per share

Particulars	For the six months period ended September 30, 2021	Year ended March 31, 2021	Year ended March 31, 2020	Year ended March 31, 2019
Net profit after tax attributable to shareholders of the Company	419.27	902.07	563.71	509.29
Weighted average number of equity share (at reporting date face value of INR 10 per share) (Refer footnote i)	24.50	24.31	24.31	24.19
Weighted average number of equity share (at adjusted face value of INR 1 per share) (Refer footnote i)	245.01	243.13	243.13	241.91
Impact of dilution	-	-	-	-
Weighted average number of dilutive potential equity share (at adjusted face value of INR 1 per share) (Refer footnote i)	245.01	243.13	243.13	241.91
Basic and diluted earnings per share	1.71	3.71	2.32	2.11
Face value per equity share (adjusted) (Refer footnote i)	1.00	1.00	1.00	1.00

Footnote i: The Parent Company effected a ten-for-one stock split of the Equity share of the Company. The stock split was approved by the board in meeting dated September 2, 2021 and by the shareholders in extraordinary general meeting subsequent to reporting date on October 22, 2021. The face value and authorized shares of Equity shares were also adjusted as a result of the stock split. All earnings per share related amounts in the restated financial statements and notes thereto have been retrospectively adjusted for all periods presented to give effect to this stock split.

Basic EPS amounts are calculated by dividing the profit for the year attributable to equity holders of the parent by the weighted average number of equity shares outstanding during the period / year.

Diluted EPS amounts are calculated by dividing the profit attributable to equity holders by the weighted average number of equity shares outstanding during the year plus the weighted average number of equity shares that would be issued on conversion of all the dilutive potential equity shares into equity shares.

Basic and diluted earnings per share and other detail for the period ended September 30, 2021 are not annualised.

 $^{^{\}star}$ For September 30, 2021, excess/short spent to be determined at the end of the financial year.

Bikaji Foods International Limited Annexure VII Notes to Restated Financial Statements (All amounts in INR million, unless otherwise stated)

Note 35: Employee benefits obligations

(a) Defined contribution plans

i. Provident fund and other fund

The Group makes contribution towards employees' provident fund and employees' state insurance plan scheme. Under the schemes, the Group is required to contribute a specified percentage of payroll cost, as specified in the rules of the schemes, to these defined contribution schemes.

Provident fund and employees' state insurance plan scheme is a defined contribution scheme established under a state plan. The contributions to the scheme are charged to the statement of profit and loss in the period when the contributions to the funds are due.

The Group has recognised following amounts as expense in the statement of profit and loss:

Particulars	For the six months period ended September 30, 2021	Year ended March 31, 2021	Year ended March 31, 2020	Year ended March 31, 2019
Included in contribution to provident and other funds (refer note 31)				
Employees' state insurance plan	5.65	12.21	10.53	11.31
Provident fund	19.67	23.89	20.80	11.91

(b) Defined benefit plan: Gratuity

The Parent Company has a defined benefit gratuity plan. The gratuity scheme of a Parent Company is covered under a group gratuity cum life assurance cash accumulation policy offered by LIC of India for parent Company and is unfunded for subsidiary. The funding to the scheme is done through policy taken with Life Insurance Corporation of India. For the period ended September 30, 2021 every employee who has completed a minimum a five years service is entitled to gratuity based on fifteen days last drawn salary for every completed year of service to a maximum of INR 2 million. For the year ended March 31, 2020 every employee except directors of the Parent Company who has completed a minimum a five years service is entitled to gratuity based on fifteen days last drawn salary for every completed year of service without any capping on amount. The disclosures as required pursuant to the Ind AS 19 is as under:

(i) Net employee benefit expenses recognised in the statement of profit and loss

Particulars	For the six months period ended September 30, 2021	Year ended March 31, 2021	Year ended March 31, 2020	Year ended March 31, 2019
Service cost	9.36	19.95	14.18	7.43
Net interest cost	1.30	3.45	2.10	1.52
Past Service Cost	(13.58)	(33.98)	-	-
Total defined benefit cost included in profit and loss	(2.92)	(10.58)	16.28	8.95
Classified as:				
Other income	(13.58)	(33.98)	-	-
Employee benefit expense	10.66	23.40	16.28	8.95

(ii) Current/ non-current bifurcation

Particulars	As at	As at	As at	As at
Particulars	September 30, 2021	March 31, 2021	March 31, 2020	March 31, 2019
Current	16.14	11.56	9.35	4.89
Non-current	13.18	19.20	40.64	21.23
Net liability recognised in the balance sheet	29.32	30.76	49.99	26.12

(iii) Net employee benefit expenses recognised in other comprehensive income

	For the six months period	Year ended	Year ended	Year ended
Particulars	ended September 30, 2021	March 31, 2021	March 31, 2020	March 31, 2019
Total amount recognised in other comprehensive income (OCI)	1.48	4.99	13.75	9.55

(iv) Key financial assumptions used at the end of the period / year

Particulars	For the six months period ended September 30, 2021	Year ended March 31, 2021	Year ended March 31, 2020	Year ended March 31, 2019
Discount rate	6.74% - 7.16%	6.82% - 7.07%	6.61%	7.39%
Salary escalation rate	10.00%	10.00%	8.00%	7.00%
Expected return on plan assets	6.82%	6.61%	6.82%	7.39%

(v) Actual return on plan asset

Particulars	For the six months period ended September 30, 2021	Year ended March 31, 2021	Year ended March 31, 2020	Year ended March 31, 2019
Interest income on plan assets	1.65	2.14	1.82	1.10
Remeasurements on plan assets	(0.13)	(0.11)	(0.14)	(0.14)
Actual return on plan assets	1,52	2.03	1.68	0.96

(vi) Analysis of amounts recognised in other comprehensive (income)/ loss at the end of the period / year

Particulars	For the six months period ended September 30, 2021	Year ended March 31, 2021	Year ended March 31, 2020	Year ended March 31, 2019
Amount recognised in OCI, beginning of the period / year	21.36	16.37	2.62	(6.93)
Remeasurements due to:				
Effect of change in financial assumptions	0.29	5.81	6.77	1.29
Effect of change in demographic assumptions		3.24	(2.18)	(2.76)
Effect of experience adjustments	1.06	(4.17)	9.02	10.88
Return on plan assets (excluding interest)	0.13	0.11	0.14	0.14
Total remeasurements recognised in OCI	1.48	4.99	13,75	9.55

(vii) Change in defined benefit obligation during the period / year

Particulars	For the six months period ended September 30, 2021	Year ended March 31, 2021	Year ended March 31, 2020	Year ended March 31, 2019
Defined benefit obligation, beginning of the period / year	79.27	82.40	50.75	31.76
Additions through business acquisitions	•	0.91	-	-
Service cost	9.36	19.94	14.17	7.43
Interest cost	2.96	5.60	3.92	2.62
Actuarial losses				
a. Effect of change in financial assumptions	0.29	5.81	6.77	1.29
b. Effect of change in demographic assumptions		3.24	(2.18)	(2.76)
c. Experience (gain) / losses	1.07	(4.17)	9.02	10.89
Benefits paid from fund		(0.47)	(0.06)	-
Past service cost	(13.58)	(33.98)	-	(0.47)
Defined benefit obligation, end of the period / year	79.37	79.28	82.39	50.76

(viii) Change in fair value of plan assets during the period / year

Particulars	For the six months period ended September 30, 2021	Year ended March 31, 2021	Year ended March 31, 2020	Year ended March 31, 2019
Fair value of plan assets, beginning of the period / year	48.51	32.41	24.63	14.13
Interest income	1.65	2.14	1.82	1.10
Contributions	-	14.54	6.15	10.01
Actuarial (losses)	(0.13)	(0.11)	(0.14)	(0.14)
Benefits paid from fund	-	(0.47)	(0.06)	(0.47)
Fair value of plan assets, end of the period / year	50.03	48.51	32.40	24.63

(ix) Reconciliation of balance sheet (Net) amount

Particulars	For the six months period ended	Year ended March 31, 2021	Year ended March 31, 2020	Year ended March 31, 2019
	September 30, 2021			
Balance sheet liability, beginning of the period / year	30.76	49.99	26.12	17.63
Total charge recognised in profit and loss (net)	(2.92)	(10.58)	16.28	8.95
Total remeasurements recognised in OCI	1.48	4.99	13.75	9.55
Contribution during the year		(14.54)	(6.15)	(10.01)
Additions through business acquisitions	-	0.90	-	-
Balance sheet liability (Net), end of the period / year	29.32	30.76	49.99	26.12

(x) The major categories of plan assets as a percentage of the fair value of total plan assets are as follows:

Particulars	As at September 30, 2021	As at March 31, 2021	As at March 31, 2020	As at March 31, 2019
Insurer managed fund	100.00%	100.00%	100.00%	100.00%

Investment fund are managed by Life Insurance Corporation of India (LIC) is further invested in equity and debts markets in pre-determined ratio to balance market risk, interest rate risk, credit risk and concentration risk.

(xi) Demographic assumptions used to determine the defined benefit

Particulars	As at September 30, 2021	As at March 31, 2021	As at March 31, 2020	As at March 31, 2019
Withdrawal rate	5% - 20%	5% - 23%	23.00%	20.00%
Mortality rate	IALM(2012-14) Ultimate	IALM(2012-14) Ultimate	IALM(2012-14) Ultimate	IALM(2012-14) Ultimate
Retirement age	60 Years	60 Years	60 Years	60 Years
(xii) Expected maturities of defined benefit obligation				

Particulars	As at September 30, 2021	As at March 31, 2021	As at March 31, 2020	As at March 31, 2019
Within 1 year	16.68	11.95	15.92	9.85
Between 1 and 2 year	10.37	11.27	14.14	7.43
Between 2 and 3 year	11.40	11.42	12.75	7.43
Between 3 and 4 year	10.04	10.86	11.78	6.68
Between 4 and 5 year	9.09	9.59	10.49	6.82
Beyond 5 years	31.41	33.39	30.58	21.59

(xiii) Employers best estimate of contribution to defined benefit plan (gratuity) for next reporting year is INR 37.39 million (March 21, 2021: INR 48.49 million, March 31, 2020: INR 69.93 million, March 31, 2019: INR 40.29 million).

(xiv). The weighted average duration of defined benefit obligation is 10.11 years (March 31, 2021: 10.13 years, March 31, 2020: 9.03 years, March 31, 2019: 7.57 years).

(xv) Sensitivity analysis

(XY) Sensitivity unatysis				
Particulars	As at September 30, 2021	As at March 31, 2021	As at March 31, 2020	As at March 31, 2019
Defined benefit obligation (discount rate + 100 basis points)	(3.73)	(3.71)	(3.53)	(3.42)
Defined benefit obligation (discount rate - 100 basis points)	4.07	4.11	4.32	3.97
Defined benefit obligation (salary escalation rate + 100 basis points)	4.43	4.34	4.10	3.84
Defined benefit obligation (salary escalation rate - 100 basis points)	(3.95)	(3.96)	(3.56)	(3.33)

Description of risk exposures

Valuations are based on certain assumptions, which are dynamic in nature and vary over time. As such Company is exposed to various risks as follow:

- i) Salary increases: Actual salary increases will increase the plan's liability. Increase in salary increase rate assumption in future valuations will also increase the liability.
- ii) Investment risk: If plan is funded then assets liabilities mismatch and actual investment return on assets lower than the discount rate assumed at the last valuation date can impact the liability.
- iii) Discount rate: Reduction in discount rate in subsequent valuations can increase the plan's liability.

 iv) Mortality and disability: Actual deaths and disability cases proving lower or higher than assumed in the valuation can impact the liabilities.
- v) Withdrawals: Actual withdrawals proving higher or lower than assumed withdrawals and change of withdrawal rates at subsequent valuations can impact plan's liability.

Sensitivity in repsect of expected return on plan assets, mortality and disability rates and withdrawal rates are immeterial.

Note 36: Related party disclosures

The list of related parties as identified by the Management is as under:

Relationship	Name of related party
Subsidiary	Petunt Food Processors Private Limited, w.e.f. February 3, 2021
Substitutry	Bikaji Foods (London) Limited (till July 20, 2021)
	Shiv Ratan Agarwal (Whole time director) (w.e.f. September 1, 2021)
	(Managing Director) (till August 31, 2021)
	Deepak Agarwal (Managing Director) (w.e.f. September 1, 2021)
	(Director) (till August 31, 2021)
Key managerial personnel (KMP)	Sushila Devi Agarwal (Director) (till August 31, 2021)
	Shweta Agarwal (Director)
	Shambhu Dayal Gupta (Chief Financial Officer) (till November 15, 2021)
	Rishabh Jain (Chief Financial Officer) (w.e.f. November 16, 2021)
	Divya Navani (Company Secretary)
	Shiv Ratan Agarwal HUF
	Deepak Kumar Agarwal HUF
Relatives of Key Managerial Personnels (KMPs)	Members of Thadiram Shiv Dayal HUF
relatives of key managerial reisonnets (kwrs)	Pawan Kumar Saraf
	Ankit Khandelwal
	Indra Devi Gupta
Firms in which Key Managerial Personnels (KMPs) and their relatives are partners	Ram Gopal Prem Prakash
Firms in which key managerial retsonnets (kmrs) and their retailives are partitiers	Ajmer Industries LLP
Entities under control of Key Managerial Personnels (KMPs)	Basant Vihar Hotel Private Limited
Littles under Control of Rey Managerial Fersonnets (RMF3)	Mastkin Foods Private Limited
Entities under significant influence of Key Managerial Personnels (KMPs)	Hanuman Agrofood Private Limited
	Babaji Snacks Private Limited
Entities under control of relatives of Key Managerial Personnels (KMPs)	Haldiram Ethnic Foods Private Limited
Efficies under control of relatives of key managerial refsonities (kmrs)	Haldi Ram Products Private Limited
	Haldiram Snacks Private Limited
	S. M. Foods Engineering Private Limited
Entities under significant influence of relatives of Key Managerial Personnels (KMPs)	Haldiram Foods International Private Limited
	Oam Industries India Private Limited

Bikaji Foods International Limited
Annexure VII
Notes to Restated Financial Statements
(All amounts in INR million, unless otherwise stated)
(a) Key managerial personnel compensation

Particulars	For the six months period ended September 30, 2021	Year ended March 31, 2021	Year ended March 31, 2020	Year ended March 31, 2019
Short-term benefits*	52.81	89.78	77.90	66.85

 $^{{}^{\}star} \ \text{Excluding provision for post-employment benefits / gratuity as a separate actuarial valuation is not available.}\\$

(b) Transactions with related parties

10.58 6.50 5.50 4.41 2.95 19.76 1.14 - 2.60 - 93.17	1.90 8.40 - - - 0.91 - 154.80	. 13.24 	- 30.2 - - - 103.3 - -
6.50 5.50 4.41 2.95 19.76 1.14 2.60 	8.40 	4.23 0.01	- - - 103.3
5.50 4.41 2.95 19.76 1.14 - 2.60 - 93.17	0.91	4.23 0.01	- - - 103.3
5.50 4.41 2.95 19.76 1.14 - 2.60 - 93.17	0.91	4.23 0.01	- - - 103.3
2.95 19.76 1.14 2.60	:	0.01 - 0.31	:
2.95 19.76 1.14 2.60	:	0.01 - 0.31	:
2.95 19.76 1.14 2.60	:	0.01 - 0.31	:
19.76 1.14 2.60	:	0.01 - 0.31	:
19.76 1.14 2.60	:	0.01 - 0.31	:
2.60 - 93.17	:	0.01 - 0.31	:
2.60 93.17	:	0.01 - 0.31	:
93.17	- - 154.80		- - 133.7
93.17	154.80		- - 133.7
	154.80		133.
	154.80	120.28	133.7
	154.80	120.28	133.7
39.40			
39.40			
39.40			
		-	
15.70	12.82	18.28	14.3
15 28	46.85	37 82	40.0
13.20	40.03	37.02	40.0
			- 0.
85.61	118.83	105.70	81.1
-		3.18	0.6
		1 10	0.
	•	0.02	0.0
-			27.0 12.2
	0.00	0.00	0.0
-	225.00	-	
•	225.00	-	
1.40		-	-
-	3.09	-	-
332.50	310.30	226.50	
-	-	-	1.0
-	170.71	-	-
-	11.80	-	-
-		12.10	
	2.91	-	
2	15.28 9.98 0.25 85.61 1.40	15.28	15.28

Bikaji Foods International Limited Annexure VII Notes to Restated Financial Statements (All amounts in INR million, unless otherwise stated) Compensation to Related Parties Relatives of Key Managerial Personnel Pawan Kumar Saraf Ankit Khandelwal Indra Devi Gupta	0.30 0.30 0.25	0.60 0.51 0.47	0.60 0.32 0.42	- 0.50 0.39
Rent paid Key Managerial Personnel Shiv Ratan Agarwal Deepak Agarwal Sushila Devi Agarwal	0.47 0.36 0.49	0.94 0.72 0.98	0.94 0.72 0.98	0.94 0.72 0.98
Loan taken from Related Parties Key Managerial Personnel Shiv Ratan Agarwal Deepak Agarwal	15.00 26.50	÷	:	÷
Loan repaid to Related Parties Key Managerial Personnel Shiv Ratan Agarwal Deepak Agarwal Employee advance given to Related Parties	15.00 26.50	:	:	:
Key Managerial Personnel Shambhu Dayal Gupta	0.80		-	
Sale of Property, Plant & Equipments Key Managerial Personnel Deepak Agarwal				3.30
Expenses paid on behalf of Company Key Managerial Personnel Deepak Agarwal		0.38	10.09	-
Entity under significant influence of KMPs Hanuman Agrofood Private Limited				0.27
Reimbursement of expenses paid by Related Party on behalf of Company Key Managerial Personnel Deepak Agarwal		0.38	10.09	-
Reimbursement of expenses paid on behalf of Related Party Key Managerial Personnel Shiv Ratan Agarwal	-		0.05	-

(c) Outstanding balances arising from sales/ purchases of goods and services and other transactions
The following balances are outstanding at the end of the reporting period in relation to transactions with related parties:

Particulars	As at September 30, 2021	As at March 31, 2021	As at March 31, 2020	As at March 31, 2019
Accounts Payables:				
Key Managerial Personnel				
Shiv Ratan Agarwal	0.07	-	-	-
Sushila Devi Agarwal	0.07	-	-	-
Entities under control of KMPs				
Basant Vihar Hotel Private Limited	-	1.50	2.01	-
Entities under control of relatives of KMPs				
Haldiram Snacks Private Limited	2.01	2.04	1.70	0.48
Entities under significant influence of relatives of KMPs				
Oam Industries India Private Limited	0.66	0.75	-	-
Haldiram Foods International Private Limited	21.75	7.02	7.61	10.45
Investments:				
Entities under significant influence of KMPs:				
Hanuman Agrofood Private Limited				
Investment in Compulsorily Convertible Preference Shares (CCPS) of Hanuman Agrofood Private Limited	29.13	29.13	29.13	29.13
Investment in Compulsory Convertible Debentures (CCD) of Hanuman Agrofood Private Limited	869.30	536.80	226.50	-
Subsidiary:				
Petunt Food Processors Private Limited#				
Investment in Optional Convertible Debentures (OCD) of Petunt Food Processors Private Limited	170.71	170.71	-	-
37,79,100 equity shares having face value of INR 10 each fully paid-up in Petunt Foods Processors Private Limited	11.80	11.80	-	-
Bikaji Foods (London) Limited#				
Investment in equity instrument of Bikaji Foods (London) Limited (at amortised cost and unquoted)	-	9.19	12.10	_

Bikaji Foods International Limited Annexure VII Notes to Restated Financial Statements (All amounts in INR million, unless otherwise stated) Advances to Vendors:				
Subsidiary				
Petunt Food Processors Private Limited#	9.92	•	-	-
Entities under significant influence of relatives of KMPs				
S. M. Foods Engineering Private Limited	5.38	6.06	•	-
Entities under control of KMPs				
Basant Vihar Hotel Private Limited	0.75	•	•	-
Amounts recoverable for expenses incurred on behalf of related parties Entities under significant influence of KMPs				
Hanuman Agrofood Private Limited	1.40			
nanuman Agrorood Private Limited	1.40	•	•	-
Accounts Receivables: Subsidiary				
Petunt Food Processors Private Limited#	12.48	1.90		
Petunt rood Processors Private Limited#	12.40	1.90	•	•
Relatives of KMPs				
Members of Thadiram Shiv Dayal HUF	2.96	2.58	1.02	2.67
Entities under control of KMPs				
Mastkin Foods Private Limited	3.46	3.01	5.98	3.67
Entities under significant influence of KMPs				
Hanuman Agrofood Private Limited	4.41	-	-	-
Entities under control of relatives of KMPs				
Haldi Ram Products Private Limited	1.14	0.00	-	-
Haldiram Snacks Private Limited	0.10	0.10	0.10	0.09
Babaji Snacks Private Limited	1.57	-	-	-
Haldiram Ethnic Foods Private Limited	2.95	-	-	-
Entities under significant influence of relatives KMPs				
S. M. Foods Engineering Private Limited	2.60		-	-
Advances to employees:				
Key Managerial Personnel				
Shambhu Dayal Gupta	0.80	-	-	

These transactions got eliminated in Restated Financial Information and disclosed as per Schedule VI (Para 11(I)(A)(i)(g)) of ICDR Regulations

Notes

(a) Outstanding balances at the period / year end are unsecured and all balances except investment in Optional Convertible Debentures are interest free. For all the reporting periods, the Group has not recorded any impairment of receivables relating to amounts owed by related parties. This assessment is undertaken each financial year through examining the financial position of the related party and the market in which the related party operates.

- (b) No amount has been provided as doubtful debts or advances/ written off or written back in the year in respect of debts due from/ to above related parties.
- (c) Key managerial personnel has given personal guarantees to lender for borrowings. Refer Note 20.
- (d) All transactions with these related parties are at arm's length basis and are in ordinary course of business. (All the amounts of transactions and balances disclosed in this note are gross and undiscounted)
- (e) The Parent Company has provided financial support guarantee to its subsidiary (namely Petunt Food Processors Private Limited) to meet its current obligation as and when required to continue the operation of such subsidiary company as going concern.

Note 37: Contingent liabilities and commitments

ikaji Foods International Limited

Particulars	As at September 30, 2021	Year ended March 31, 2021	Year ended March 31, 2020	Year ended March 31, 2019
(A) Contingent liabilities				
In respect of sales tax (refer note a)	11.56	11.56	14.56	14.56
In respect of stamp duty charges (refer note b)	5.64	5.42	4.99	4.55
In respect other legal matters (refer note c)	3.24	1.72	1.76	2.29
(B) Commitment				
(i) Capital commitment				
Estimated amount of contracts remaining to be executed on capital account and not provided for (net of advances)	509.61	388.74	194.49	193.85
(ii) Other commitment	-	-	-	-
The Company has imported capital goods under the Export Promotion Capital Goods Scheme (EPCG) of the Government of India, at concessional rates of duty on an undertaking to fulfil quantified exports	-	24.46	36.68	65.78

(a) The Parent Company moved the judicature High Court of Jodhpur challenging the jurisdiction of Assistant Commissioner Commercial Taxes, Anti Evasion, Bikaner and Jaipur who had issued the notice for the levy of RVAT/ CST at the rate of 12.50% on the sale of branded namkeen as against 4% charged by the Company under sale of 'Unbranded Namkeen'. The High Court granted stay on the notice relating to financial year 2006-07, 2007-08 and 2008-09. During the financial year 2018-19, Parent Company resceived notice raising Total tax and interest demand of INR 6.80 million and INR 8.52 million for financial year 2007-08 and 2008-09 respectively. Out of the Total demand the Parent Company has

During the financial year 2018-19, Parent Company received notice raising Total tax and interest demand of INR 6.80 million and INR 8.52 million for financial year 2007-08 and 2008-09 respectively. Out of the Total demand the Parent Company has deposited INR 5.13 million. During the year, Parent Company has made additional payment of interest liability of INR 3 million. Further, the amnesty scheme under the RVAT providing for waiver of interest and penalty has been notified wide notification no. F. 12(29) FD/Tax/2021-269 dated February 02, 2021 and Parent Company has filled application under RVAT for waiver of remaining interest liability which has been approved by the government subsequent to year end. Accordingly, the said cases are closed expect financial year 2006-07. Based on the management assessment, there is a possibility that the case may be decided in favour of the Parent Company.

(b) There was an agreement for purchase of industrial plot E-578, E-579, F-580 to F-584 at Karni industrial area, Bikaner executed on the non-judicial stamp paper of INR 100/- and duly notarised by a notary public. It was contended by the stamping authorities that the aforesaid document was required to be registered with sub-registrar, Bikaner. Subsequently stamping authorities issued a notice demanding of INR 3.62 million on January 09, 2017 on Company. The High Court of Jodhpur stayed the aforesaid order dated March 22, 2017 by holding the agreement pertaining to the purchase of industrial plots at Karni Industrial Area as a contingent agreement. The aforesaid plots were eventually vested with Hanuman Agrofood Private Limited. Case is pending for hearing. Based on the management assessment, there is a possibility that the case may be decided in favour of the Parent Company.

(c) Represents the best possible estimate by the Management, basis available information, about the outcome of various claims against the Parent Company by different parties under Consumer Protection Act and Food Safety and Standard Act . As the possible outflow of resources is dependent upon outcome of various legal processes. Based on the management assessment, there is a possibility that the case may be decided in favour of the Parent Company.

(1) A writ petition has been filed by the R.P.F. Commissioner, Jaipur against the order passed by the Employee's P.F. Appellate Tribunal passed in the favour of the Company before the Hon'ble High Court Rajasthan, Jaipur about the applicability of the provisions of E.P.F. Act. Further, the Parent Company has voluntarily complied with the provision of the Act with effect from June 2011 by virtue of notification number G.S.R. 1190 (E) dated December 30, 2016 issued by the Ministry of Labour and Employment. Currently, case is pending for hearing.

(2) Parent Company had sold goods (namkeen) to M/s Matri Stores, Assam at concessional rate of tax against Form-C amounting to INR 29.64 million during the year 2011-12. CTO had made a observation vide order dated September 11, 2012 and amended order dated October 25, 2012 that Form C was not issued by authorised officer, therefore the impugned sale was not eligible for concessional rate of tax and issued demand of INR 9.13 million including interest and penalty. Parent Company then preferred an appeal before the appellate authority, CTO, Bikaner. Appellate authority sustained the demand of tax and interest but deleted the penalty of INR 4.76 million. Being aggrieved and dissatisfied by the order Parent Company again preferred an appeal before Rajasthan Tax Board, Ajmer. The Board Ajmer. The Board rejected the tax and interest demand also on the basis that Form C issued was not bogus and false. Commercial tax officer, Jaipur has filed a Revision petition before High Court on September 05, 2018. During the year, Parent Company has received the protest amount of INR 2.20 million deposited aganist this case. Case is pending for hearing.

(All amounts in INR million, unless otherwise stated)

Note 38: Segment reporting
The Group primarily operates in the food products segment. The board of directors of the Company, which has been identified as being the chief operating decision maker (CODM), evaluates the Company's performance, allocate resources based on the analysis of the various performance indicators of the Group as a single unit. Therefore, there is no reportable segment for the Group as per the requirement of Ind AS 108 "Operating Segments".

Geographical locations: The geographical segments have been considered for disclosure as the secondary segment, under which the domestic segment includes sales to customers located in India and overseas segment includes sales to customer located outside India.

The following information discloses revenue from external customers based on geographical areas:

${\bf a.} \ {\bf Revenue} \ {\bf from} \ {\bf external} \ {\bf customers} \ ({\bf Disaggregation} \ {\bf of} \ {\bf revenue})$

Particulars	For the six months period ended September 30, 2021	Year ended March 31, 2021	Year ended March 31, 2020	Year ended March 31, 2019
India Outside India	7,364.15 353.17	12,442.92 664.57	10,285.28 460.23	8,644.58 369.04
TOTAL	7,717.32	13,107.49	10,745.51	9,013.62

b. Segment revenue with major customers

The Group has two customer during the period / year ended September 30, 2021, March 31, 2021 and March 31, 2019 individually accounting for more than 10% of its sale of food products. During the period / year 23.95% (March 31, 2021: 21.76%, March 31, 2020: 21.39%, March 31, 2019: 20.80%) of the Company's sale of food products was generated from these customers.

Note 39: Leases

The Group has taken land and building, shops, flats and godowns on operating leases. These lease arrangements range for a period between 11 months to 5 years in case of Parent Company and 11 months to 15.83 years in case of one subsidiary, which include both cancellable and non-cancellable leases. Most of the leases are renewable for further period on mutually agreeable terms. Information about the leases for which the Group is a lessee is presented below:

(i) Right-of-use asset

Particulars	For the six months period ended September 30, 2021	Year ended March 31, 2021	Year ended March 31, 2020	Year ended March 31, 2019
Opening balance	98.54	96.82	101.28	90.45
Ind AS 116 transition adjustment (Refer annexure VI)	•	-	9.78	-
Right-of-use asset as at April 1 as per the audited financial statements	98.54	96.82	111.06	90.45
Additions through business acquisitions (Refer note 46)	-	123.53	-	15.30
Addition during the year	203.76	9.72	-	-
Deletion during the year	(6.34)	(125.78)		-
Addition through business acquisitions (Refer note 46)	-	•	-	(4.47)
Amortisation for the year	(14.86)	(5.75)	(14.24)	-
Closing balance	281.10	98.54	96.82	101.28

(ii) Lease liabilities

Set out below are the carrying amounts of lease liabilities and the movement during the period / year:

Particulars	For the six months period ended September 30, 2021	Year ended March 31, 2021	Year ended March 31, 2020	Year ended March 31, 2019
Opening balance	12.81	16.48	12.13	-
Ind AS 116 transition adjustment (Refer annexure VI)	-	-	8.49	-
Lease liabilities as at April 1 as per the audited financial statements	12,81	16.48	20.62	-
Additions through business acquisitions (Refer note 46)	-	146.98	-	-
Addition	189.98	9.72	-	15.30
Deletion	(6.34)	(130.38)	-	-
Accretion of interest	7.21	1.50	2.05	1.46
Payments	(11.06)	(31.05)	(6.19)	(4.63)
Gain on lease modification	(1.22)	(0.44)	-	-
Closing balance	191.38	12,81	16.48	12,13

Particulars	As at September 30, 2021	As at March 31, 2021	As at March 31, 2020	As at March 31, 2019
Current	24.93	4.54	11.88	12.13
Non-current	166.45	8.27	4.60	-
Total	191.38	12.81	16.48	12,13

Below are the amounts recognised by the Group in statement of profit and loss

Particulars	For the six months period ended September 30, 2021	Year ended March 31, 2021	Year ended March 31, 2020	Year ended March 31, 2019
Interest expense on lease liabilities	7.21	1.50	2.05	1.46
Amortisation expense for right-of-use assets	14.86	5.75	14.25	4.47
Expense relating to short term leases	4.44	5.84	8.57	18.59
Total	26.51	13.09	24.87	24.52

Below are the amounts recognised by the Group in statement of cash flows:

Particulars	For the six months period ended September 30, 2021	Year ended March 31, 2021	Year ended March 31, 2020	Year ended March 31, 2019
Total cash outflow for leases	(11.06)	(31.05)	(6.19)	(4.63)

Contractual maturities of lease liabilities

Contractual maturities or lease natimities					
	For the six months period	Year ended	Year ended	Year ended	
Particulars	ended	March 31, 2021	March 31, 2020	March 31, 2019	
	September 30, 2021				
Not later than 1 year	37.79	4.54	11.88	12.13	
Later than 1 year but not later than 5 years	125.88	8.27	4.60	-	
More than 5 years	00.98			_	

Extension options

Lease contain extension options exercisable by the Group before the end of the non-cancellable contract period. Where practicable, the Group seeks to include extension options in new leases to provide operational flexibility. The extension options held are exercisable only on mutual agreement. The Group assesses at lease commencement whether it is reasonably certain to exercise the extension options. The Group reassess whether it is reasonably certain to exercise the options if there is a significant event or significant change in circumstances within its control.

Discount rate:

The Group has applied the weighted average incremental approach to determine the incremental borrowing rate as applicable at the time of execution of the lease agreement.

Notes to Restated Financial Statements (All amounts in INR million, unless otherwise stated)

Note 40: Fair values

The management of Group assessed that carrying value of cash and cash equivalents, trade receivables, other bank balances, loans with short term maturity, other current financial assets, borrowings, trade payable, lease liabilities and other current financial liabilities approximates their fair value amounts largely due to short term maturities of these instruments. Further, in case of bank deposits with maturity of more that twelve months from reporting date, fair value and carrying value are not expected to vary significantly as there has been miniminal interest rate changes since these deposits were created with banks. Majority of security deposits classified as non current financial assets are for perpetuity and shall be refundable on surrendering of electricity connection only, which is highly unlikely and hence fair value of the same cannot be determined in absence of definite period of such deposits. Comparison of the carrying value and fair value of the Group's financial instruments are as follows:

Fair value instruments by category

	Carry	ring value	Fair v	alue
Particulars	As at	As at	As at	As at
rai ticulai s	September 30, 2021	March 31, 2021	September 30, 2021	March 31, 2021
Financial assets carried at amortised cost				
Security deposits	31.46	31.96	31.46	31.96
Loans	48.93	12.22	48.93	12.22
Trade receivables	846.80	473.09	846.80	473.09
Cash and cash equivalents	153.69	17.59	153.69	17.59
Other bank balances	1,901.08	1,185.93	1,901.08	1,185.93
Financial assets measured at fair value				
Investment in Compulsorily Convertible Preference Shares (CCPS) fair value through OCI (FVTOCI)	57.67	46.30	57.67	46.30
Investment In Mutual-Fund fair value through profit and loss (FVTPL)	10.31	10.14	10.31	10.14
Investment in equity instrument fair value through profit and loss (FVTPL) $$	0.50	0.50	0.50	0.50
Investment in Compulsory Convertible Preference Shares (CCPS)	0.97	1.64	0.97	1.64
Investment in Compulsory Convertible Debentures (CCD) fair value through profit and loss (FVTPL) $$	847.00	511.40	847.00	511.40
Investment in Optional Convertible Debentures (OCD) fair value through profit and loss (FVTPL) $$	111.33	45.00	111.33	45.00
Convertible note	73.00	73.00	73.00	73.00
Total of financial assets	4,082.74	2,408.77	4,082.74	2,408.77
Financial liabilities carried at amortised cost				
Borrowings				
- Short term	750.05	719.47	750.05	719.47
- Long term	317.23	143.14	317.23	143.14
Lease liabilities	191.38	12.81	191.38	12.81
Trade payables	658.87	424.60	658.87	424.60
Trade deposits from customers	16.02	15.08	16.02	15.08
Other current financial liabilities	190.39	215.62	190.39	215.62
Total financial liabilities	2,123.94	1,530.72	2,123.94	1,530.72

	Carry	ing value	Fair value	
Particulars	As at March 31, 2020	As at March 31, 2019	As at March 31, 2020	As at March 31, 2019
Financial assets carried at amortised cost	,	,	•	<u> </u>
Security deposits	15.96	16.73	15.96	16.73
Loans	60.15	-	60.15	-
Trade receivables	417.13	389.78	417.13	389.78
Cash and cash equivalents	44.06	172.42	44.06	172.42
Other bank balances	1,075.46	1,011.53	1,075.46	1,011.53
Financial assets measured at fair value				
Investment in equity instrument fair value through OCI (FVTOCI)	0.24	0.29	0.24	0.29
Investment in Compulsorily Convertible Preference Shares (CCPS) fair value through OCI (FVTOCI)	156.12	28.13	156.12	28.13
Investment in equity instrument fair value through profit and loss (FVTPL)	0.50	0.50	0.50	0.50
Investment in Compulsory Convertible Preference Shares (CCPS)	5.55	1.00	5.55	1.00
Investment in Compulsory Convertible Debentures (CCD) fair value through profit and loss (FVTPL)	202.60	-	202.60	•
Total of financial assets	1,977.77	1,620.38	1,977.77	1,620.38

Annexure VII

Notes to Restated Financial Statements

(All amounts in INR million, unless otherwise stated)

Financial liabilities carried at amortised cost

Total financial liabilities	960.01	1,129.30	960.01	1,129.30
Other current financial liabilities	262.39	87.30	262.39	87.30
Trade deposits from customers	12.91	11.69	12.91	11.69
Trade payables	142.99	292.56	142.99	292.56
Lease liabilities	16.48	12.13	16.48	12.13
- Long term	171.25	343.08	171.25	343.08
- Short term	353.99	382.54	353.99	382.54
Borrowings				

Note 41: Fair values hierarchy

Financial assets and financial liabilities measured at fair value in the statement of financial position are grouped into three Levels of a fair value hierarchy. The three levels are defined based on the observability of significant inputs to the measurement, as follows:

- Level 1: Hierarchy includes financial instruments measured using quoted prices (unadjusted) in active markets for identical assets or liabilities that the entity can access at the measurement date.
- Level 2: Hierarchy includes the fair value of financial instruments measured using quoted prices for identical or similar assets in markets that are not active.
- Level 3: Unobservable inputs for the asset or liability.

Quantitative disclosures fair value measurement hierarchy for financial assets and liabilities as at September 30, 2021:

Particulars –	Fair value i	measurement using	
raiticulais ———	Level 1	Level 2	Level 3
Financial assets carried at amortised cost			
Security deposits	-	-	31.46
Loans	-	-	48.93
Trade receivables	-	-	846.80
Cash and cash equivalents	-	-	153.69
Other bank balances	-	-	1,901.08
Financial assets measured at fair value			
Investment in Compulsorily Convertible Preference Shares (CCPS) fair value through OCI (FVTOCI)	-	-	57.67
Investment In Mutual-Fund fair value through profit and loss (FVTPL)	10.31	-	-
Investment in equity instrument fair value through profit and loss (FVTPL)	-	-	0.50
Investment in Compulsory Convertible Preference Shares (CCPS)	-	-	0.97
Investment in Compulsory Convertible Debentures (CCD) fair value through profit and loss	-	-	847.00
Investment in Optional Convertible Debentures (OCD) fair value through profit and loss (FVTPL)	-	-	111.33
Convertible note	-	-	73.00
Total of financial assets	10.31	-	4,072.43
Particulars ———	Fair value i	measurement using	
Particulars	Level 1	Level 2	Level 3
Financial liabilities carried at amortised cost			
Borrowings			
- Short term	-	-	750.05
- Long term	-	-	317.23
Lease liabilities	-	-	191.38
Trade payables	-	-	658.87
Trade deposits from customers	-	-	16.02
Other current financial liabilities	-	-	190.39
Total financial liabilities	-	-	2,123.94
Space intentionally left bla	nk		

Annexure VII

Notes to Restated Financial Statements

(All amounts in INR million, unless otherwise stated)

Quantitative disclosures fair value measurement hierarchy for financial assets and liabilities as at March 31, 2021:

Particulars	Fair value m	easurement using	
raiticulais ———	Level 1	Level 2	Level 3
Financial assets carried at amortised cost			
Security deposits	-	-	31.96
Loans	-	-	12.22
Trade receivables	-	-	473.09
Cash and cash equivalents	-	-	17.59
Other bank balances	-	-	1,185.93
Financial assets measured at fair value			
Investment in Compulsorily Convertible Preference Shares (CCPS) fair value through OCI (FVTOCI)	-	-	46.30
Investment In Mutual-Fund fair value through profit and loss (FVTPL)	10.14	-	-
Investment in equity instrument fair value through profit and loss (FVTPL)	-	-	0.50
Investment in Compulsory Convertible Preference Shares (CCPS)	-	-	1.64
Investment in Compulsory Convertible Debentures (CCD) fair value through profit and loss	-	-	511.40
Investment in Optional Convertible Debentures (OCD) fair value through profit and loss (FVTPL)	-	-	45.00
Convertible note	-	-	73.00
Total of financial assets	10.14	-	2,398.63

Destinutes	Fair valu	Fair value measurement using		
Particulars	Level 1	Level 2	Level 3	
Financial liabilities carried at amortised cost				
Borrowings				
- Short term	-	-	719.47	
- Long term	-	-	143.14	
Lease liabilities	-	-	12.81	
Trade payables	-	-	424.60	
Trade deposits from customers	-	-	15.08	
Other current financial liabilities	-	-	215.62	
Total financial liabilities	-	<u>-</u>	1,530.72	

Quantitative disclosures fair value measurement hierarchy for financial assets and liabilities as at March 31, 2020:

Particulars ———	Fair value m	neasurement using	
	Level 1	Level 2	Level 3
Financial assets carried at amortised cost			
Security deposits	-	-	15.96
Loans	-	-	60.15
Trade receivables	-	-	417.13
Cash and cash equivalents	-	-	44.06
Other bank balances	-	-	1,075.46
Financial assets measured at fair value			
Investment in equity instrument fair value through OCI (FVTOCI)	0.24	-	-
Investment in Compulsorily Convertible Preference Shares (CCPS) fair value through OCI (FVTOCI)	-	-	156.12
Investment in equity instrument fair value through profit and loss (FVTPL)	-	-	0.50
Investment in Compulsory Convertible Preference Shares (CCPS)	-	-	5.55
Investment in Compulsory Convertible Debentures (CCD) fair value through profit and loss (FVTPL)	-	-	202.60
Total of financial assets	0.24	-	1,977.53

Annexure VII

Notes to Restated Financial Statements

(All amounts in INR million, unless otherwise stated)

Financial liabilities carried at amortised cost

Borr	

Total financial liabilities	-	-	960.01
Other current financial liabilities	-	-	262.39
Trade deposits from customers	-	-	12.91
Trade payables	-	-	142.99
Lease liabilities	-	-	16.48
- Long term	-	-	171.25
- Short term	-	-	353.99
Borrowings			

Quantitative disclosures fair value measurement hierarchy for financial assets and liabilities as at March 31, 2019:

Particulars ——	Fair value m	easurement using	
Particulars	Level 1	Level 2	Level 3
Financial assets carried at amortised cost			
Security deposits	-	-	16.73
Loans	-	-	-
Trade receivables	-	-	389.78
Cash and cash equivalents	-	-	172.42
Other bank balances	-	-	1,011.53
Financial assets measured at fair value			
Investment in equity instrument fair value through OCI (FVTOCI)	0.29	-	-
Investment in Compulsorily Convertible Preference Shares (CCPS) fair value through OCI (FVTOCI)	-	-	28.13
Investment in equity instrument fair value through profit and loss (FVTPL)	-	-	0.50
Investment in Compulsory Convertible Preference Shares (CCPS)	-	-	1.00
Investment in Compulsory Convertible Debentures (CCD) fair value through profit and loss	-	-	-
Total of financial assets	0.29	-	1,620.09
Financial liabilities carried at amortised cost			
Borrowings			
- Short term	-	-	382.54
- Long term	-	-	343.08
Lease liabilities	-	-	12.13
Trade payables	-	-	292.56
Trade deposits from customers	-	-	11.69
Other current financial liabilities	-	-	87.30
Total financial liabilities	-	-	1,129.30

Assets for which fair values are disclosed as at September 30, 2021 (refer note 5):

Particulars	F	Fair value measurement using			
	Level 1		Level 2	Level 3	
Investment properties		-	-	213.36	
Total		-	-	213.36	

Assets for which fair values are disclosed as at March 31, 2021 (refer note 5):

Particulars	Fair value measurement using			
	Level 1	Level 2	Level 3	
Investment properties	-	-	213.06	
Total	-	-	213.06	

Assets for which fair values are disclosed as at March 31, 2020 (refer note 5):

Particulars	Fair value measurement using			
rai ticulai s	Level 1	Level 2	Level 3	
Investment properties		-	318.94	
Total	-	-	318.94	

Assets for which fair values are disclosed as at March 31, 2019 (refer note 5):

Particulars		Fair value measurement using			
	Level 1		Level 2	Level 3	
Investment properties			-	63.64	
Total	· · · · · · · · · · · · · · · · · · ·	-	-	63.64	

(All amounts in INR million, unless otherwise stated)

Quantitative disclosures of fair value measurement hierarchy as at September 30, 2021, March 31, 2021, March 31, 2020 and March 31, 2019:

The Group has quoted shares, CCPS, mutual funds, unquoted equity shares, CCD, OCD and convertible notes fair valued at period / year ends.

Quoted shares and mutual funds have been valued as per market rates, NAV available for these instruments, respectively and accordingly designated as Level 1 valued instruments. CCPS, CCD and OCD have been valued using unobservable inputs and are designated as Level 3 valued instruments. Unquoted equity shares and convertible notes are not fair valued at period / year ends as the Management expects any fair value adjustments in value of these instruments to be immeterial to the financial statements and accordingly disclosed their cost as fair value.

The following table shows a breakdown of the total gains (losses) recognised in respect of Level 3 fair values:

	As at September 30, 2021	As at March 31, 2021	As at March 31, 2020	As at March 31, 2019
Gain included in 'other income'		•	,	,
Change in fair value (realised)				
Change in fair value (unrealised)	2.66	0.14	-	-
	2.66	0.14	-	
Loss included in 'other expenses'				
Change in fair value (realised)		-	-	
Change in fair value (unrealised)	-	11.50	23.90	-
	-	11.50	23.90	
Gain included in 'other comprehensive income'				
Change in fair value (realised)	-	-	-	-
Change in fair value (unrealised)	11.53	-	132.49	-
	11,53	-	132.49	-
Loss included in 'other comprehensive income'				
Change in fair value (realised)	-	-	-	-
Change in fair value (unrealised)	-	113.43	-	0.15
	-	113.43	-	0.15
Total fair valuation gain/ (loss)	14.19	(124.79)	108.59	(0.15)

The Group uses the Discounted Cash Flow valuation technique which involves determination of present value of expected receipt/ payment discounted using appropriate discounting rates prevailing in market.

Further, in instruments containing options (to purchase or redeem for realisation), the fair values of derivatives are estimated by using pricing models, wherein the inputs to those models are based on unobservable market parameters. The valuation models used by the Group reflect the contractual terms of the derivatives (including the period to maturity), and market-based parameters such as interest rates, volatility etc.

These models do contain a high level of subjectivity as the valuation techniques used require significant judgement and inputs thereto are unobservable.

The following table shows the valuation techniques used in measuring Level 3 fair values, as well as the significant unobservable inputs used.

	Туре	Valuation technique	Signicant unobservable inputs	Inter-relationship between key unobservable inputs and fair value measurement
CCD		Discounted cash flows: The valuation model considers present value of the debeture face value (at the time conversion, as per terms of issue) expected to be genera by the Company. The cash flow projections include speestimates for 0.58 years (March 31, 2020: 1.17 years). expected net cash flows are discounted using a risk adjusted discount rate.	e of interest rate: 8.00% ated (March 31, 2021: 8.5%) cific (March 31, 2020:	As increase in risk adjusted market interest rate reduces the value of these instruments.
CCPS		Net Assets Value method: Determination of share valuation using value of net assets method requires all assets liabilities (including off-balance sheet, intangible contingent liability) to be reflected at the book value replacement cost basis and to be netted off and net value arrived is the indicated as value of the equity. In given composed book value representing the appropriate worth of busing under the prevailing conditions and facts attached to it.	and -Risk adjusted market and interest rate: 8.00% le / (March 31, 2021: 8.5%) alue (March 31, 2020: ase, 10.00%)	As increase in value of leasehold land increases the value of these instruments. As increase in risk adjusted market interest rate reduces the value of these instruments.

⁻⁻⁻⁻Space intentionally left blank----

Notes to Restated Financial Statements

(All amounts in INR million, unless otherwise stated)

Sensitivity analysis of significant unobservable input used for Level 3 measurements:

Sensitivity to fair value as at September 30, 2021:

	Increase %	Decrease %	Increase amount	Decrease amount	
Value of leased land	+1%	-1%	4.08	(4.08)	
Discount rate used for CCD (also included in valuation of CCPS)	+1%	-1%	(4.08)	4.08	
Sensitivity to fair value as at March 31, 2021:					
	Increase %	Decrease %	Increase amount	Decrease amount	
Value of leased land	+1%	-1%	3.50	(3.50)	
Discount rate used for CCD (also included in valuation of CCPS)	+1%	-1%	(0.58)	0.58	
Sensitivity to fair value as at March 31, 2020:					
	Increase %	Decrease %	Increase amount	Decrease amount	
Value of leased land	+1%	-1%	3.79	(4.08)	
Discount rate used for CCD (also included in valuation of CCPS)	+1%	-1%	(3.50)	3.50	
Sensitivity to fair value as at March 31, 2019:					
	Increase %	Decrease %	Increase amount	Decrease amount	
Value of leased land	+1%	-1%	-	-	
Discount rate used for CCD (also included in valuation of CCPS)	+1%	-1%	-		

⁻⁻⁻⁻Space intentionally left blank----

Annexure VII

Notes to Restated Financial Statements

(All amounts in INR million, unless otherwise stated)

Note 42: Financial risk management

The Groups's principal financial liabilities comprise borrowings and trade payables. The main purpose of these financial liabilities is to finance the Group's operations. The Groups's principal financial assets include loans, trade and other receivables and term deposits that derive directly from its operations. The Group also holds investments measured at cost, fair value through profit and loss (FVTPL) and fair value through other comprehensive income (FVTOCI).

The Group's activities expose it to market risk, liquidity risk and credit risk. The Group's board of directors has overall responsibility for the establishment and oversight of the Group's risk management framework. This note explains the sources of risk which the entity is exposed to and how the entity manages the risk and the related impact in the Standalone Financial Statements.

(A) Market risk analysis

Market risk is the risk that the fair value of future cash flows of a financial instrument will fluctuate because of changes in market prices. Market risk comprises three types of risk: currency risk, interest rate risk and other price risk. Financial instruments affected by market risk include loans, borrowings, term deposits, and investments.

(i) Foreign currency risk

The Group has limited international transactions and thus its exposure to foreign exchange risk arising from its operating activities (revenue and purchases denominated in foreign currency) is low. Foreign exchange risk arises from future commercial transactions and recognised assets and liabilities denominated in a currency that is not the group's functional currency. To mitigate the Group's exposure to foreign currency risk, non-INR Cash Flows are monitored in accordance with the Group's risk management policies.

Foreign currency risk exposure:

Particulars	As at September 30, 2021	As at March 31, 2021	As at March 31, 2020	As at March 31, 2019
Financial assets				
Trade receivables				
- USD	1.41	0.85	0.71	0.69
Total	1.41	0.85	0.71	0.69

Foreign currency sensitivity analysis

The following table demonstrates the sensitivity to a reasonably possible change in USD exchange rates, with all other variables held constant. The impact on the Group's profit before tax is due to changes in the fair value of monetary assets and liabilities.

	Increase/	Effect on profit or loss				
Particulars	decrease in %	As at	As at	As at	As at	
	decrease III //	September 30, 2021	March 31, 2021	March 31, 2020	March 31, 2019	
INR	2.00	2.09	1.25	0.99	0.90	
INC	2.00	(2.09)	(1.25)	(0.99)	(0.90)	

(ii) Interest rate risk

Interest rate risk is the risk that the fair value or future cash flows of a financial instrument will fluctuate because of changes in market interest rates.

Interest rate exposure

The Group's variable rate borrowing is subject to interest rate changes. Below is total outstanding borrowings:

Particulars	As at September 30, 2021	As at March 31, 2021	As at March 31, 2020	As at March 31, 2019
Variable rate borrowings	1,060.57	854.20	514.36	718.61
Fixed rate borrowings	6.71	7.33	8.66	4.47
Total borrowings	1,067.28	861.53	523.02	723.08

Interest rate sensitivity analysis

Profit or loss and equity is sensitive to higher/lower interest expense from borrowings as a result of changes in interest rates.

	Effect on profit or loss			
Post Color	As at	As at	As at	As at
Particulars	September 30, 2021	March 31, 2021	March 31, 2020	March 31, 2019
Interest rates increase by 0.5%	5.30	4.27	2.58	3.07
Interest rates decrease by 0.5%	(5.30)	(4.27)	(2.58)	(3.07)

(B) Credit risk

Credit risk is the risk that a counterparty fails to discharge its obligation to the Group. The Group's exposure to credit risk is influenced mainly by cash and cash equivalents, trade receivables and financial assets measured at amortised cost. The Group continuously monitors defaults of customers and other counterparties and incorporates this information into its credit risk controls.

(i) Trade receivable

Customer credit risk is managed by the Group subject to the Group's established receivable management policy. The policy details how credit will be managed, past due balances collected, allowances and reserves recorded and bad debt written off. Credit terms are the established timeframe in which customers pay for purchased product. Outstanding customer receivables are regularly monitored by the Management.

An impairment analysis is performed at each reporting date on consolidated basis for similar catergory of customer. The maximum exposure to credit risk at the reporting date is the carrying value of each class of financial assets.

The Group evaluates the concentration of risk with respect to trade receivables as low, as its customers are located in several jurisdictions and operate in largely independent markets.

Movement in expected credit loss on trade receivables during the period / year:

Particulars	As at	As at	As at	As at
raiticulais	September 30, 2021	March 31, 2021	March 31, 2020	March 31, 2019
Opening balance	11.17	4.93	3.11	-
Additions through business acquisitions	-	0.99	-	3.11
Additions	0.99	5.25	1.82	-
Closing balance	12,16	11,17	4.93	3,11

(ii) Financial instruments and cash deposits

Credit risk from balances with banks and financial institutions is managed by the Group's treasury department in accordance with the Group's policy. Investments of surplus funds are made only with approved counterparties with high credit ratings except in case of strategic investments in few entities. Investments in other than bank deposits are strategic long term investments which are done in accordance with approval from board of directors.

Bikaji Foods International Limited Annexure VII Notes to Restated Financial Statements

(All amounts in INR million, unless otherwise stated)

(C) Liquidity risk

Liquidity risk is the risk that the Group will encounter difficulty in meeting the obligations associated with its financial liabilities that are settled by delivering cash or another financial asset. The Group's approach to managing liquidity is to ensure as far as possible, that it will have sufficient liquidity to meet its liabilities when they are due. Management monitors rolling forecasts of the Group's liquidity position and cash and cash equivalents on the basis of expected cash flows. The Group takes into account the liquidity of the market in which the entity operates.

As at September 30, 2021

Maturities of financial liabilities

 $The \ tables \ below \ analyse \ the \ Group's \ financial \ liabilities \ into \ relevant \ maturity \ groupings \ based \ on \ their \ contractual \ maturities:$

Particulars	Less than 1 year	1-5 years	More than 5 year	Total			
Borrowings including interest accrued	750.05	319.03	-	1,069.08			
Lease liabilities	24.93	166.45	-	191.38			
Trade payables	658.87	-	-	658.87			
Trade deposits from customers	16.02	-	-	16.02			
Other current financial liabilities	189.85	-	-	189.85			
Total	1,639.72	485.48	-	2,125.20			
		As at March	1 31, 2021				
Particulars	Less than 1 year	1-5 years	More than 5 year	Total			
Borrowings including interest accrued	653.20	209.41	-	862.61			
Lease liabilities	4.54	8.27	-	12.81			
Trade payables	424.60	-	-	424.60			
Trade deposits from customers	15.08	-	-	15.08			
Other current financial liabilities	215.62	-	-	215.62			
Total	1,313.04	217.68	•	1,530.72			
Particulars		As at March 31, 2020					
Particulars	Less than 1 year	More than 1 year	More than 5 year	Total			
Borrowings including interest accrued	353.99	171.25	-	525.24			
Lease liabilities	11.88	4.60	-	16.48			
Trade payables	142.99	-	-	142.99			
Trade deposits from customers	12.91	-	-	12.91			
Other current financial liabilities	262.39	-	-	262.39			
Total	784.16	175.85	•	960.01			
Portion for	-	As at March	n 31, 2019				
Particulars	Less than 1 year	1-5 years	More than 5 year	Total			
Borrowings including interest accrued	382.54	280.58	62.50	725.62			
Lease liabilities	12.13	-	-	12.13			
Trade payables	292.56	-	-	292.56			
Trade deposits from customers	11.69	-	-	11.69			
Other current financial liabilities	87.30	-	-	87.30			
Total	786.22	280.58	62,50	1,129.30			

Annexure VII

Notes to Restated Financial Statements

(All amounts in INR million, unless otherwise stated)

Note 43: Capital management policies and procedures

(a) Risk management

Our principal source of liquidity are cash and bank balances (net of borrowings from banks) and cash flow that we generate from operations.

The Group's policy is to maintain a stable and strong capital structure with a focus on total equity so as to maintain investors, creditors and market confidence and to sustain future development and growth of its business. In order to maintain the capital structure, the Group monitors the return on capital, as well as the level of dividends to equity shareholders. The Group aims to manage its capital efficiently so as to safeguard its ability to continue as a going concern and to optimise returns to all its shareholders. For the purpose of the Group's capital management, capital includes issued capital and all other equity reserves, and debt includes non-current borrowings, current borrowings and certain components of other financial liabilities less Cash in hand and with banks in current account or in deposit accounts.

The Group monitors capital based on the following gearing ratio:

Particulars	September 30, 2021	March 31, 2021	March 31, 2020	March 31, 2019
Equity	7,978.26	6,075.07	5,291.69	4,697.72
Total equity (i)	7,978.26	6,075.07	5,291.69	4,697.72
Total borrowings	1,067.28	861.53	523.02	723.08
Less: Cash and bank balances (including deposits with banks)	2,054.77	1,203.52	1,024.54	1,183.95
Total debt (ii)	(987.49)	(341.99)	(501.52)	(460.87)
Overall financing (iii)= (i)+(ii)	6,990.77	5,733.08	4,790.17	4,236.85
Gearing ratio (ii)/(iii)	-14.13%	-5.97%	-10.47%	-10.88%

No changes were made in the objectives, policies or processes for managing capital during these periods

(b) Dividend distribution

Particulars	September 30, 2021	March 31, 2021	March 31, 2020	March 31, 2019
Dividend paid @ INR 2 per equity share of INR 10 face value (Previous year: @ INR 2 equity share of INR 10 face value)	-	48.63	48.63	48.63
Dividend distribution tax (refer note 19)	-	-	10.30	10.30

Note 44: Impairment of Solar Plant

The Group has solar energy generation plants located at Kolayat and Gajner, Rajasthan. These plants were setup in 2013 and 2014, respectively. Various solar plant owner has jointly filed a Writ Petition against Department of Energy (Rajasthan), Rajasthan Electricity Regulatory Commission, Jodhpur Vidyut Vitran Nigam Limited and Rajasthan Urja Vikas Nigam Limited, for dispute related to power purchase agreement ("PPA"). In the absence of certainity of realisability of revenue from electricity distribution company, the Group has not recognised revenue from solar plants. Further, the dispute on PPA has led the Group to assess the recoverability/ carrying value of the solar plants in its books. Management of the Parent Company, based on the assessment of projected cash generation, life of asset, progress of said court case and further contractual terms of PPA has recognised impairement of INR 2.25 million (March 31, 2021: 11.25 million, March 31, 2020: INR 29.70 million, March 31, 2019: INR Nil) in the net carrying value of such assest during the period / year.

Note: 45 Impact of Covid-19

The World Health Organization announced a global health emergency because of a new strain of coronavirus ("COVID-19") and classified its outbreak as a pandemic on March 11, 2020. On March 24, 2020, the Indian government announced a strict 21-day lockdown across the country to contain the spread of the virus. This pandemic and response thereon have impacted most of the industries. Consequent to the nationwide lock down on March 24, 2020, the Group's operations were scaled down in compliance with applicable regulatory orders. Subsequently, during the year, the Group's operations have been scaled up in a phased manner taking into account directives from various Government authorities. The impact on future operations would, to a large extent, depend on how the pandemic further develops and it's resultant impact on the operations of the Group. The Group continues to monitor the situation and take appropriate action, as considered necessary in due compliance with the applicable regulations.

The Management has made an assessment of the impact of COVID-19 on the Group's operations, financial performance and position as at and for the six months period ended September 30, 2021and has concluded that no there is no impact which is required to be recognised in the Resrtated Standalone Financial Statements. Accordingly, no adjustments have been made to the Resrtated Standalone Financial Statements.

Note: 46 Business Combination

On February 3, 2021, the parent company acquired 51.22% of the issued share capital of Petunt Food Processors Private Limited, a manufacturer of packaged food product.

Details of the purchase consideration, the net assets acquired and capital reserve are as follows:

Purchase Consideration

The fair values of the identifiable assets and liabilities of Petunt Food Processors Private Limited as at the acquisition date were:

(A) Assets Acquired	Amount
Property, plant and equipment	147.25
Capital work in progress	3.83
Intangible assets	0.09
Right of use - Assets (Leases)	123.53
Inventories	1.36
Trade receivables	8.52
Cash and cash equivalents	44.61
Other finacial assets	6.51
Other current assets	40.51
Total assets acquired (A)	376.21

(B) Liabilities assumed	
Borrowings	138.62
Lease liabilities	146.98
Provisions	2.06
Trade payables	52.29
Other Financial Liabilities	4.41
Other current liabilities	3.48
Total liabilities assumed (B)	347.84
Net Identifiable Assets (A - B)	28.37
Non controlling interest	1.65
Net assets attributable to the parent company	26.72
Colorbation of control accounts	
Calculation of capital reserve	
Purchase Consideration	11.80
Less:- Net Identifiable Assets Acquired	26.72
Less Net identifiable Assets Acquired	20.72
Capital Reserve	14.92
•	

Revenue and profit contribution

The acquired business contributed INR 24.29 million and INR 2.64 million towards revenue and profit of the Group for the period February 3, 2021 to March 31, 2021.

Bikaji Foods International Limited Annexure VII Notes to Restated Financial Statements

(All amounts in INR million, unless otherwise stated)

Note 47: Additional information as required under Schedule III of the Act, of enterprises consolidated as subsidiary company:

For the year ended September 30, 2021

	Share in net assets i.e. total assets minus total liabilities		Share in profit or loss		Share in other comprehensive income		Share in total comprehensive income	
Particulars	As % of consolidated net assets	Amount	As % of consolidated profit or loss	Amount	As % of consolidated other comprehensive income	Amount	As % of consolidated total comprehensive income	Amount
Parent:								
Bikaji Foods International Limited	99.77%	7,959.87	104.63%	428.24	101.82%	7.62	104.58%	435.86
Subsidiary incorporated in India:								
Petunt Food Processors Private Limited	0.23%	18.39	-4.63%	(18.94)	-1.82%	(0.14)	-4.58%	(19.08)
Total	100,00%	7,978.26	100.00%	409.30	100.00%	7.48	100,00%	416.78

For the year ended March 31, 2021

_	Share in net assets i.e.	total assets	Share in profit	t or loss	Share in other comp	rehensive	Share in total comprehensive	
	minus total liabi					income		
Particulars	As % of consolidated net assets	Amount	As % of consolidated profit or loss	Amount	As % of consolidated other comprehensive income	Amount	As % of consolidated total comprehensive income	Amount
Parent:								
Bikaji Foods International Limited	100.20%	6,087.08	97.12%	877.33	100.00%	(87.91)	96.81%	789.42
Subsidiary incorporated in India:								
Petunt Food Processors Private Limited	-0.40%	(24.10)	2.88%	26.02	0.00%		3.19%	26.02
Subsidiary incorporated outside India:								
Bikaji Foods (London) Limited	0.20%	12.09	0.00%		0.00%		0.00%	-
Total	100,00%	6,075.07	100.00%	903.36	100.00%	(87.91)	100.00%	815.45

For the year ended March 31, 2020								
	Share in net assets i.e.	Share in profit	Share in profit or loss		rehensive	Share in total comprehensive		
	minus total liabilities						income	
Particulars	As % of	Amount	As % of	Amount	As % of consolidated	Amount	As % of consolidated	Amount
r di dicatar 5	consolidated net assets		consolidated		other comprehensive		total comprehensive	
			profit or loss		income		income	
Parent:								
Bikaji Foods International Limited	99.78%	5,279.88	100.04%	563.96	100.05%	88.32	100.05%	652.28
Subsidiary incorporated outside India:								
Bikaji Foods (London) Limited	0.22%	11.81	-0.04%	(0.25)	-0.05%	(0.05)	-0.05%	(0.30)
Total	100.00%	5,291.69	100.00%	563.71	100.00%	88.27	100.00%	651.98

For the year ended March 31, 2019, there was no subsidiary and hence, no consolidation was done.

Note 48: Social Security Code

The Code on Social Security 2020 ('the Code') relating to employee benefits, during the employment and postemployment, has received Presidential assent on September 28, 2020. The Code has been published in the Gazette of India. Further, the Ministry of Labour and Employment has released draft rules for the Code on November 13, 2020. However, the effective date from which the changes are applicable is yet to be notified and rules for quantifying the financial impact are also not yet issued. The Group will assess the impact of the Code and will give appropriate impact in the Restated Financial Statements in the period in which, the Code becomes effective and the related rules to determine the financial impact are published.

Note 49: Employee Stock Options Plan (ESOP)

Subsequent to the reporting date, the Group has approved Employee Stock Options Plan, 2021 ('Scheme'). Under this plan 5 million equity shares of INR 1 each has been reserved for issue to employees as per terms of the Scheme.

Note 50: Material development subsequent to the Balance Sheet date

The Board of Directors pursuant to the Board Resolution passed at its meeting held on January 27, 2022, approved a proposal to buy-back up to 1.20 million fully paid - up Equity shares of face value of INR 1 each for an aggregate consideration not exceeding INR 336.07 million being 0.48% of the total paid -up equity share capital at INR 280.06 per Equity share (including premium of INR 279.06 per Equity share).

The Company bought back 0.44 million fully paid - up Equity shares of face value of INR 1 each payable in cash for an aggregate amount of INR 123.23 million through the tender offer. Settlement of buy back bid was completed on February 15, 2022, and such equity shares were extinguished on February 16, 2022.

Post Buy-Back the Equity Share Capital of the Company stood at INR 249.51 million consisting of 249.51 million Equity Shares of face value of INR 1 each.

For MSKA & Associates **Chartered Accountants** Firm Registration No.: 105047W For M Surana & Company Chartered Accountants Firm Registration No.: 015312C

For and on behalf of the Board of Directors of Bikaji Foods International Limited CIN: U15499RJ1995PLC010856

Amit Mitra Partner

Membership No.: 094518 Place: Gurugram Date: February 21, 2022

Manish Surana Partner Membership No.: 077597

Place: Bikaner Date: February 21, 2022 Shiv Ratan Agarwal Chairman DIN: 00192929 Place: Bikaner Date: February 21, 2022 Deepak Agarwal Managing Director DIN: 00192890 Place: Bikaner Date: February 21, 2022

Rishabh Jain Chief Financial Officer PAN: AEAPJ1574L Place: Bikaner Date: February 21, 2022 Divva Navani Company Secretary Membership No.: 026014 Place: Bikaner Date: February 21, 2022

OTHER FINANCIAL INFORMATION

Accounting ratios

The accounting ratios derived from Restated Financial Statements required to be disclosed under the SEBI ICDR Regulations are set forth below:

(in ₹ million, except otherwise stated)

	Particulars	As at September 30, 2021	As at March 31, 2021	As at March 31, 2020	As at March 31, 2019
A.	Net worth (5)	7,954.85	6,041.02	5,291.65	4,697.72
B.	Profit attributable to the equity shareholders	419.27	902.07	563.71	509.29
C.	Weighted average number of equity shares outstanding during the year / period	245.01	243.13	243.13	241.91
D.	Weighted average number of dilutive potential equSity shares outstanding during the year / period	245.01	243.13	243.13	241.91
E.	Number of equity shares outstanding at the year / period end	249.95	243.13	243.13	243.13
F.	Accounting Ratios				
	Basic Earnings per share (B/C) ⁽¹⁾	1.71	3.71	2.32	2.11
	Diluted Earnings per share (B/D) ⁽²⁾	1.71	3.71	2.32	2.11
	Return on Net worth for equity shareholders (B/A) ⁽³⁾	5.27%	14.93%	10.65%	10.84%
	Net Asset value per share (A/E) ⁽⁴⁾	31.83	24.85	21.76	19.32
G.	EBITDA ⁽⁶⁾	716.72	1,447.65	946.00	932.71
	EBITDA Margin (%) (6)	9.29%	11.04%	8.80%	10.35%

Notes:

- 1. Basic Earnings per share is calculated as Profit attributable to the equity shareholders for the year/period divided by Weighted average number of equity shares outstanding during the year/period and not annualised for six months ended September 30, 2021. Pursuant to a resolution of our shareholders dated October 22, 2021, each equity share of our Company of face value of ₹ 10 each was sub-divided into 10 Equity Shares of face value of ₹ 1 each. The above sub-division is retrospectively considered for the computation of weighted average number of equity shares outstanding during the period, in accordance with Ind AS 33.
- 2. Diluted Earnings per share is calculated as Profit attributable to the equity shareholders for the year / period divided by Weighted average number of equity shares outstanding during the year/period and not annualised for six months ended September 30, 2021
- 3. Return on Net worth for equity shareholders is calculated as Profit attributable to the equity shareholders for the year / period divided by Net worth attributable to equity shareholders and not annualised for six months ended September 30, 2021
- 4. Net Asset value per share means Net worth at the end of the respective periods/years divided by number Equity Shares outstanding at the end of respective periods/years
- 5. "Net worth" means the aggregate value of the paid-up share capital and all reserves created out of the profits and securities premium account and debit or credit balance of profit and loss account, after deducting the aggregate value of the accumulated losses, miscellaneous expenditure not written off, as per the restated balance sheet, but does not include reserves created out of revaluation of assets, capital reserve, foreign currency translation reserve, write-back of depreciation as on September 30, 2021, March 31, 2021, 2020 and 2019
- 6. EBITDA means Earnings before interest, taxes, depreciation and amortisation expense, which has been arrived at by obtaining the profit before tax/(loss) for the year/period and adding back finance costs, total tax expense, depreciation, and amortisation and impairment expense and reducing other income EBITDA Margin is calculated as EBITDA as a percentage of revenue from operations.

Other financial statements

In accordance with the SEBI ICDR Regulations, the audited standalone financial statements of our Company for Fiscals 2021, 2020 and 2019 (collectively, the "Audited Financial Statements") are available on our website at www.bikaji.com.

Our Company is providing a link to this website solely to comply with the requirements specified in the SEBI ICDR Regulations. The Audited Financial Statements and the reports thereon do not constitute (i) a part of this Draft Red Herring Prospectus; or (ii) a prospectus, a statement in lieu of a prospectus, an offering circular, an offering memorandum, an advertisement, an offer or a solicitation of any offer or an offer document to purchase or sell any securities under the Companies Act, the SEBI ICDR Regulations, or any other applicable law in India or elsewhere. The Audited Financial Statements and the reports thereon should not be considered as part of information that any investor should consider subscribing for or purchase any securities of our Company, our

Subsidiary or any entity in which our Shareholders have significant influence (collectively, the "Group") and should not be relied upon or used as a basis for any investment decision. None of the Group or any of its advisors, nor BRLMs or the Selling Shareholders, nor any of their respective employees, directors, affiliates, agents or representatives accept any liability whatsoever for any loss, direct or indirect, arising from any information presented or contained in the Audited Financial Statements, or the opinions expressed therein.

CAPITALISATION STATEMENT

The following table sets forth our Company's capitalization as at September 30, 2021, on the basis of our Restated Financial Statements, and as adjusted for the Offer. This table should be read in conjunction with the sections "Management's Discussion and Analysis of Financial Condition and Results of Operations", "Restated Financial Statements" and "Risk Factors" on pages 271, 204 and 29, respectively.

(in ₹ million, except ratios)

Particulars	Pre-Offer as at September 30, 2021	As adjusted for the proposed Offer*
Borrowings		
Current borrowings	654.72	[•]
Non-current borrowings (including current maturities)	412.56	[•]
Borrowings (A)	1,067.28	[•]
Total Equity		
Equity share capital [^]	249.95	[•]
Other Equity	7,719.82	[•]
Total Equity (B)	7,969 .77	[•]
Borrowings/ Total Equity (A/B)	0.13	[•]
Non-current Borrowings/ Total Equity	0.05	[•]

^{*} The corresponding post Offer capitalization data is not determinable at this stage pending the completion of the book building

process and hence have not been furnished. To be updated upon finalization of the Offer Price.
^ Pursuant to a resolution of our Shareholders dated October 22, 2021, each equity share of our Company of face value of ₹ 10 was sub-divided into 10 Equity Shares of face value of ₹ 1 each. Accordingly, 24,994,988 equity shares of ₹ 10 each were sub-divided into 249,949,880 Equity Shares of face value of ₹ 1 each.

MANAGEMENT'S DISCUSSION AND ANALYSIS OF FINANCIAL CONDITION AND RESULTS OF OPERATIONS

The following discussion of our financial condition and results of operations should be read in conjunction with our Restated Financial Statements on page 204. Unless otherwise indicated, the financial information included herein is based on our Restated Financial Statements included in this Draft Red Herring Prospectus, which includes (i) the restated standalone financial statements of the Company as at and for the year ended March 31, 2019; and (ii) the restated consolidated financial statements of the Company as at and for the years ended March 31, 2020 and 2021, respectively and as at and for the six months ended September 30, 2021. For further information, see "Financial Information" on page 204.

Unless the context otherwise requires, in this section, references to "we", "us", or "our" refers to Bikaji Foods International Limited on a consolidated basis and references to "the Company" or "our Company" refers to Bikaji Foods International Limited on a standalone basis.

Unless otherwise indicated, industry and market data used in this section has been derived from industry publications, in particular, the report titled "Industry report on savouries, sweets and papad in India" dated February 15, 2022 (the "F&S Report") prepared and issued by Frost & Sullivan (India) Private Limited appointed on October 12, 2021, and exclusively commissioned and paid for by us to understand the industry in which we operate in connection with the Offer. The F&S Report is available on the website of the Company at www.bikaji.com. There are no parts, data or information (which may be relevant for the proposed issue), that has been left out or changed in any manner. Unless otherwise indicated, financial, operational, industry and other related information derived from the F&S Report and included herein with respect to any particular year refers to such information for the relevant calendar year. For more information, see "Risk Factors — Industry information included in this Draft Red Herring Prospectus has been derived from an industry report prepared by Frost & Sullivan (India) Private Limited exclusively commissioned and paid for by us for such purpose." on page 59.

Overview



We are one of India's largest fast-moving consumer goods ("FMCG") brands with an international footprint, selling Indian snacks and sweets, and are among the fastest growing companies in the Indian organised snacks market. (Source: F&S Report) In Fiscal 2021, we were largest manufacturer of Bikaneri bhujia with annual production of 26,690 tonnes, and we were the second largest manufacturer of handmade papad with an annual production capacity of 9,000 tonnes in Fiscal 2021. (Source: F&S Report) We are also one of the largest manufacturers of packaged rasgulla with the annual capacity of 24,000 tonnes and one of the largest manufacturers of soan papdi and gulab jamun with annual capacity of 23,040 tonnes and 12,000 tonnes respectively. (Source: F&S Report) We are one of the pioneers in the Indian packaged snacks industry which has given a novel twist to classic Indian snacks with a contemporary taste along with maintaining the regional flavours to address the evolving consumer preferences in India and internationally. (Source: F&S Report)

Our history and lineage traces back to Mr. Gangabishan Agarwal, founder of Haldiram brand. His grandson, Mr. Shiv Ratan Agarwal, our founder and one of our Promoters, continued his legacy and developed extensive experience in the Indian ethnic snacks industry. Mr. Shiv Ratan Agarwal launched the *Bikaji* brand in the year 1993 with an in-depth understanding of Indian tastes and preferences. We have over the years established market leadership in the ethnic snacks market in our core states of Rajasthan, Assam and Bihar with extensive reach, and have gradually expanded our footprint across India, with operations across 22 states and three union territories as of September 30, 2021. In the six months ended September 30, 2021, we have exported our products to 35 international countries, including countries in North America, Europe, Middle East, Africa, and Asia Pacific, representing 4.60% of our sales of food products in such period.

Our product range includes six principal categories: bhujia, namkeen, packaged sweets, papad, western snacks as well as other snacks which primarily includes gift packs (assortment), frozen food, mathri range and cookies. In the six months ended September 30, 2021, we sold more than 250 products under the Bikaji brand. The following table sets forth information on our product mix in the periods indicated:

			Fisc	Six mont	hs ended	CAGR			
	20)19	2020		202	21	Septembe	(Fiscal	
Categor	Amount (₹ million)	Percentag e of Sale of Food Products (%)	Amount (₹ million)	Percenta ge of Sale of Food Products (%)	Amount (₹ million)	Percenta ge of Sale of Food Products (%)	Amount (₹ million)	Percenta ge of Sale of Food Products (%)	2019 through Fiscal 2021) (%)
Bhujia	2,962.36	32.99%	3,479.96	32.46%	4,641.10	35.51%	2,794.23	36.43%	25.17%
Namkee n	3,337.10	37.16%	4,016.94	37.47%	4,805.66	36.77%	2,767.92	36.08%	20.00%
Package d sweets	1,125.09	12.53%	1,297.84	12.10%	1,605.82	12.29%	1,028.14	13.40%	19.47%
Papad	698.82	7.78%	822.36	7.67%	914.12	6.99%	429.80	5.60%	14.37%
Western snacks ⁽¹⁾	402.88	4.49%	561.28	5.23%	657.69	5.03%	399.17	5.20%	27.77%
Other snacks ⁽²⁾	250.43	2.79%	330.63	3.08%	295.61	2.26%	154.64	2.02%	8.65%
Others ⁽³⁾	204.15	2.27%	212.80	1.98%	149.10	1.14%	96.71	1.26%	(14.54)%
Total	8,980.82	100.00%	10,721.80	100.00%	13,069.10	100.00%	7,670.61	100.00%	20.63%

- (1) Western snacks include extruded products, pellets and chips.
- (2) Other snacks include gift packs (assortment), frozen food, mathri range and cookies.
- (3) Others include primarily sales at our Mumbai restaurant.

We believe that we have established our brand as the preferred home consumption snacking brand for families. In Fiscal 2019, 2020, 2021 and in the six months ended September 30, 2021, sales of our family pack products (i.e., packs priced at more than $\stackrel{?}{_{\sim}}$ 10) was $\stackrel{?}{_{\sim}}$ 5,430.74 million, $\stackrel{?}{_{\sim}}$ 6,407.36 million, $\stackrel{?}{_{\sim}}$ 8,185.86 million and $\stackrel{?}{_{\sim}}$ 4,646.32 million, respectively, and represented 60.47%, 59.76%, 62.64% and 60.57% of our sale of food products, respectively, in such periods. Amongst our competitors, we are the market leaders in the family pack segment with 63% share of business coming from SKUs other than $\stackrel{?}{_{\sim}}$ 5 and $\stackrel{?}{_{\sim}}$ 10 packs during Fiscal 2021. (Source: F&S Report) We believe this reflects the strength of our brand as a planned purchase product while most of our competition in the packaged snacks industry in India has significantly higher contribution from small packs that primarily cater to the impulse purchase market. We also cater to the on-the-go (impulse) consumption market through our product packs available at established price points of $\stackrel{?}{_{\sim}}$ 5 and $\stackrel{?}{_{\sim}}$ 10.

The table below sets forth certain information relating to contribution from our impulse purchase packs and family packs (ie. SKUs priced above ₹ 10) in the periods indicated:

			Fis	scal			Six month	is ended	
	2019		2020		2021		September	CAGR	
Price range	Amount (₹ million)	Percent age of Sale of Food Produc ts (%)	Amount (₹ million)	Percent age of Sale of Food Product s (%)	Amount (₹ million)	Percent age of Sale of Food Product s (%)	Amount (₹ million)	Percent age of Sale of Food Produc ts(%)	(Fiscal 2019 through Fiscal 2021) (%)
Impulse purchase packs ⁽¹⁾	3,345.92	37.26%	4,101.64	38.26%	4,734.13	36.22%	2,927.58	38.17%	18.95%
Family packs ⁽²⁾	5,430.74	60.47%	6,407.36	59.76%	8,185.86	62.64%	4,646.32	60.57%	22.77%
Others ⁽³⁾	204.15	2.27%	212.80	1.98%	149.10	1.14%	96.71	1.26%	(14.54%)

- (1) Impulse purchase packs means product packs available at established price points of $\stackrel{?}{\scriptstyle{\sim}}$ 5 and $\stackrel{?}{\scriptstyle{\sim}}$ 10.
- (2) We categorize all SKUs priced above ₹ 10 as family packs.
- (3) Others include primarily sales at our Mumbai restaurant.

Over the years, we have developed a large pan-India distribution network. As of September 30, 2021, we had five depots, 43 superstockists, 438 direct and 1,644 indirect distributors that work with our superstockists, located across 22 states and three union territories in India. In our core markets of Rajasthan, Assam and Bihar, we have established deep penetration in Fiscal 2021 and enjoys approximately 44.5%, approximately 58.1% and approximately 29.2% respectively, of the market share of total organized Indian ethnic snack category in such states. (Source: F&S Report) Our pan-India distribution network and well-established brand has enabled us to effectively and cost efficiently increase market penetration and expand our footprint across India. (Source: F&S Report) We believe that our industry leading position, strength of the Bikaji brand, our pan-India distribution network and logistics arrangements have further consolidated our position leading to significant business growth and consistent financial performance.

We have six operational manufacturing facilities that are operated by us, with four facilities located in Bikaner (Rajasthan), one in Guwahati (Assam), one facility in Tumakuru (Tumkur) (Karnataka) held through our subsidiary Petunt Food Processors Private Limited to cater to the southern markets in India. In addition, we have entered into a contract manufacturing agreement on a non-exclusive basis with a contract manufacturing unit in Kolkata (West Bengal), that helps us primarily cater to certain parts of eastern India. In addition, we have a small facility in Mumbai to manage our Mumbai restaurant sales. We intend to operationalise five additional manufacturing facilities, of which one facility in Rajasthan will be owned and operated by us and will manufacture our frozen snacks and sweets products, and we have entered into contract manufacturing agreements with four manufacturing facilities in Rajasthan, Bihar and Uttar Pradesh for the manufacture of namkeen and western snacks.

Our manufacturing facilities are generally equipped with modern and automated production processes, with specialized custom-made manufacturing equipment obtained from national and international suppliers. In particular, the production process for bhujia, namkeen snacks and packaged tin-based sweets are almost fully automated. We have also started manufacturing of papad through automation. However, most of our papad products are handmade, and we indirectly work with a large number of rural women through independent contractors for the production of papad. Our erstwhile Director, Mrs. Sushila Devi Agarwal, has been awarded the President's Award for women empowerment.

Over the years, we have invested heavily in strengthening the brand recall and consumer goodwill of our brand *Bikaji*. We have engaged Mr. Amitabh Bachchan, a well-known celebrity in India, as our brand ambassador. Mr. Amitabh Bachchan is popular across all socio-economic demographics in India and abroad and appeals to our wide consumer base. We have recently launched *Bikaji Café* and *Bikaji Funkeen* brands to promote our western snack segment. We also launched our online retail platform www.bikaji.com in February 2020, and introduced a mobile application in June 2020 which allow consumers to browse our selection of products. Our pan India marketing initiatives include advertisements in television, radio, print, social media, digital and outdoor promotional campaigns, and sponsorship of sports and cultural events in India. In 2008, we also set up a restaurant-cum-retail store *Bikaji Food Junxon* in Mumbai.

Mr. Deepak Agarwal, our Managing Director and Promoter, has been instrumental in managing our rapidly expanding operations, implementing strategic marketing and business initiatives, and focusing on financial performance. Our Board of Directors also includes individuals who carry wide industry experience across sectors with significant business expertise in consumer, legal, sales and marketing and finance matters. We have a well-qualified senior management team with extensive experience in the consumer goods and food and beverages industry, which we believe enable us to capitalize on future growth opportunities. We are also supported by several marquee private equity funds and investors, including Avendus Future Leaders Fund I ("Avendus"), Axis Asset Management Company Limited ("Axis Asset Management"), Lighthouse Funds ("Lighthouse Funds"), IIFL Asset Management Limited ("IIFL Asset Management") and Intensive Softshare Private Limited ("Intensive Softshare").

We have a successful track record of over three decades in the Indian snacks industry which has enabled us to develop an effective business model with stringent control over processes, including raw ingredient procurement, manufacturing operations, inventory management across our large range of products and SKUs, management of distribution logistics across India, as well as managing export sales. We also have an information technology system that enables us to coordinate our operations from automated manufacturing to logistics and transport, inventory management, invoicing, customer relationship management, distributor management, cost management which help in making effective and meaningful decisions. We adhere to stringent product quality standards and closely track consumer preferences across segments from cross-section of markets in India and abroad.

We have established a track of consistent revenue growth and profitability, even during periods impacted by the COVID-19 pandemic. We recorded an increase in sales of food products at a CAGR of 20.63% between Fiscal 2019 and Fiscal 2021, and our EBITDA and profit after tax increased at a CAGR of 24.58% and 33.18%, respectively, in such period. The following table sets forth certain key performance indicators for the periods indicated:

	As of / fo	r the years ended M	As of / for the six	CAGR (Fiscal 2019 to Fiscal 2021)	
Particulars	2019	2020			
Total Volume Sol	d (tonnes)				
Bhujia	22,392.51	23,793.22	29,694.41	16,096.54	15.16%
Namkeen	25,166.25	27,480.96	30,551.48	16,252. 23	10.18%
Packaged sweets	10,225.29	11,164.30	13,193.00	8,000.23	13.59%
Papad	4,681.92	4,931.54	5,148.73	2,295.34	4.87%
Western snacks ⁽¹⁾	2,643.91	3,619.79	4,218.31	2,233 .34	26.31%
Other snacks ⁽²⁾	1,454.87	1,944.74	1,551.35	701.27	3.26%
Key Performance	Indicators				
		(₹ million, exc	ept percentages)		
Revenue from Operations	9,013.62	10,745.51	13,107.49	7,717.32	20.59%
Gross Profit ⁽³⁾	2,570.28	3,296.35	3,738.54	2,073.11	20.60%
Gross Margin ⁽⁴⁾	28.52%	30.68%	28.52%	26.86%	NA
EBITDA ⁽⁵⁾	932.71	946.00	1,447.65	716.72	24.58%
EBITDA Margin ⁽⁶⁾	10.35%	8.80%	11.04%	9.29%	NA
Profit After Tax for the Year / Period	509.29	563.71	903.36	409.30	33.18 %
PAT Margin ⁽⁷⁾	5.65%	5.25%	6.89%	5.30%	NA
ROE ⁽⁸⁾	10.84%	10.65%	14.89%	5.26%	NA
ROCE ⁽⁹⁾	16.55%	12.79%	20.88%	7.98%	NA
Debt / Equity ⁽¹⁰⁾	0.15	0.10	0.14	0.13	NA

Notes:

- (1) Western snacks include extruded products, pellets and chips.
- (2) Other snacks include gift packs (assortment), frozen food, mathri range and cookies.
- (3) Gross Profit is calculated as revenues from operations less cost of goods sold.
- (4) Gross margin is calculated as revenue from operation less cost of goods sold divided by revenues from operations.
- (5) EBITDA means Earnings before interest, taxes, depreciation and amortisation expense, which has been arrived at by obtaining the profit before tax/(loss) for the year/period and adding back finance costs, total tax expense, depreciation, and amortisation and impairment expense and reducing other income.
- (6) EBITDA Margin is calculated as EBITDA as a percentage of revenue from operations.
- (7) PAT Margin is calculated as restated profit after tax for the year / period as a percentage of revenue from operations.
- (8) ROE is calculated as Net profit after tax, as restated, attributable to the owners of the Company for the year/ period divided by total equity (total equity excludes non-controlling interest). The ROE is not annualised for the six months ended September 30, 2021.
- (9) ROCE is calculated as EBIT divided by capital employed (capital employed calculated as total assets minus current liabilities, cash and cash equivalents, bank balances other than cash and cash equivalents, and bank deposits). The ROCE is not annualised for six months ended September 30, 2021.
- (10) Debt consist of total borrowings including short term and long term borrowings and equity excludes non-controlling interest.

SIGNIFICANT FACTORS AFFECTING OUR RESULTS OF OPERATIONS AND FINANCIAL CONDITION

Impact of COVID-19

The novel coronavirus, COVID-19, was recognised as a pandemic by the WHO in March 2020. In response to the COVID-19 outbreak, the governments of many countries, including India, took preventive or protective actions. This included imposing country and regional lockdowns and restricting travels and business operations in the office. The impact of the COVID-19 pandemic on our business, included temporary shutdowns of certain of our manufacturing facilities, including our Bikaner and Mumbai facilities for few weeks in March and April 2020; regulatory restrictions relating to the pandemic also affected our ability to effectively manage our product

inventory. There was a temporary closure of our office and decline in availability of workforce due to employees contracting the virus, rationalization of workforce, and restrictions on travel and movement due to lockdowns imposed by various state governments, which affected commute of employees to their places of work. There were also disruptions of the services we receive from third-parties including our suppliers and transportation and logistics partners for few weeks in March and April 2020, due to sporadic availability of raw ingredients, fluctuating and unpredictable demands, and disruptions in supply chain, and compliance with evolving government regulations, including with respect to social distancing measures and sanitization practices. Although we are currently in compliance with such guidelines, any failure in the future to fully comply or adhere to the measures and guidelines or any other similar regulations could lead to the imposition of penalties, fines or other sanctions, which could have an adverse impact on our business. We also incurred and may continue to incur additional expenses in complying with evolving government regulations, including with respect to social distancing measures and sanitization practices. Also see "Risk Factors – The current and continuing impact of the COVID-19 pandemic on our business and operations, including its impact on the ability or desire of consumers to purchase our products, may have an adverse effect on our business prospects and future financial performance." on page 31.

We have taken proactive steps to improve the general hygiene and health levels of employees in our manufacturing facilities. This included deep cleaning of the different parts of the manufacturing facilities every day, temperature checks for all employees twice a day, and adequate social distancing amongst employees. We have implemented strict procedures at all our manufacturing facilities, including staggered work shifts, safe distancing protocols, daily temperature screening and regular health checks. Further, we did not terminate the services of any of our employees or any contractual arrangements with our superstockists and direct distributors during the lockdown period.

In the short to medium-term, we expect that our revenues from operations will remain consistent due to market demand for our products, as post-pandemic, there is a sudden demand for the products such as hygiene and packaged food took precedence during lockdown. (Source: F&S Report) However, the impact of subsequent waves of the virus on our business cannot be ascertained at this time and we cannot currently estimate the duration or future negative impact of the COVID-19 pandemic on our ability to continue expanding our business, or improve our revenues. We are significantly exposed to the public health and economic effects of the COVID-19 pandemic and there can be no assurance that our business will not be adversely affected if the COVID-19 pandemic was to worsen or last for an extended period, or if subsequent waves and more restrictive measures were to be implemented.

Production capacities and operating efficiencies

We have six existing manufacturing facilities, with four facilities located in Bikaner (Rajasthan), one in Guwahati (Assam), one facility in Tumakuru (Tumkur) (Karnataka) held through our subsidiary Petunt Food Processors Private Limited to cater to the southern markets in India that are operated by us. We also have one contract manufacturing unit in Kolkata (West Bengal) for which we have entered into a contract manufacturing agreement on a non-exclusive basis that helps us primarily cater to certain parts of eastern India. In addition, we also have a small facility in Mumbai to manage our Mumbai restaurant sales. The table below shows certain information regarding the products manufactured at the various existing manufacturing facilities owned by us as well as the contract manufacturing facility with which we have entered into an agreement on a non-exclusive basis as of the date of this Draft Red Herring Prospectus:

Manufacturing Facility	Bhujia	Namkeen	Papad	Western Snacks	Packaged Sweets
Owned (1)					
Karni, Bikaner	$\sqrt{}$	$\sqrt{}$	$\sqrt{}$	√	V
Bichhwal, Bikaner-I	-	-	$\sqrt{}$	-	V
Bichhwal, Bikaner-II	-	$\sqrt{}$	-	√	-
Bichhwal, Bikaner-III	-	-	-	-	-
Tumakuru (Tumkur), Karnataka ⁽²⁾	-	$\sqrt{}$	-	$\sqrt{}$	-
Guwahati, Assam ⁽³⁾	-	√	-	√	-
Contract manufacturing	g facility				
Kolkata, West Bengal ⁽⁴⁾	-	-	-	V	-

- (1) In addition, we have one small facility in Mumbai to manage our Mumbai restaurant sales.
- (2) Manufacturing facility owned by our subsidiary Petunt Food Processing Private Limited, where we have a 51.22% shareholding. The Tumakuru (Tumkur)manufacturing facility primarily manufactures our western snacks and namkeen and also carries out contract manufacturing activities for third parties. Therefore, the entire average estimated annual capacity is not utilized for the production of our products.
- (3) Commissioned on January 14, 2022.
- (4) Facility is not owned by us, and our contract manufacturing arrangement with the facility is on a non-exclusive basis.

Our increasing levels of automation coupled with our continuous production process enhancement enables us to enhance our manufacturing efficiency. Our sophisticated and technologically advanced production capabilities provide cost and operational efficiencies, and our scale of operations offers market knowledge, operational best practices, economies of scale, optimal investment planning, and capital expenditure. All of our manufacturing facilities, including the third-party manufacturer we engage, utilise standardized production and management systems on product formulation, processing, and quality control. Quality managers ensure quality standard for our products, enabling us to manufacture products with consistent taste and quality.

The information relating to the estimated annual installed capacities of our manufacturing facilities are based on various assumptions and estimates made by our management and Dhananjay Diwakar Purandare, independent chartered engineer, as certified by him pursuant to a certificate dated February 22, 2022. These assumptions and estimates may vary significantly from the assumptions or estimates taken into account by other snacks manufacturing companies in calculating the estimated annual installed capacities of their manufacturing facilities. As such, undue reliance should not be placed on the estimated annual installed capacity information of our facilities, and consequently on the utilization rates of these facilities indicated below. The following table sets forth certain information relating to the estimated annual installed capacities at our manufacturing facilities as of the date of this Draft Red Herring Prospectus, for the specified products:

Facility	Estimated Annual Installed Capacity (annualized) (in metric tonnes) ⁽¹⁾									
racinty	Bhujia	Namkeen	Machine made Papad ⁽²⁾	Western Snacks ⁽³⁾	Packaged Sweets	Other Snacks ⁽⁴⁾				
Karni, Bikaner	57,600	50,520	2,400	4,800	24,000	Not available				
Bichhwal, Bikaner - I	Not applicable	Not applicable	Not available	Not applicable	36,480	Not available				
Bichhwal, Bikaner - II	Not applicable	24,000	Not available	6,000	Not applicable	Not available				
Bichhwal, Bikaner - III	Not applicable	Not applicable	Not available	Not applicable	Not applicable	Not available				
Tumakuru (Tumkur), Karnataka ⁽⁵⁾	Not applicable	6,000	Not available	6,000	Not applicable	Not available				
Guwahati, Assam ⁽⁶⁾	Not applicable	12,000	Not available	6000	Not applicable	Not available				
Total	57,600	92,520	2,400	22,800	60,480	Not available				

- (1) Please note that estimated annual installed capacity of a manufacturing facility as of a particular date may vary from the average estimated annual available capacity in a relevant fiscal year or period (calculated on basis of the estimated daily available capacity for the relevant period, taking into account adjustments for scheduled and unscheduled downtime during the relevant period) as discussed below and elsewhere in this Draft Red Herring Prospectus. Further, the information relating to the estimated annual installed capacity of our manufacturing facilities as included in this Draft Red Herring Prospectus are based on various assumptions and estimates that have been taken into account by the Chartered Engineer, including standard capacity calculation practice used in the Indian snack foods industry, including assumptions and estimates relating to the period during which the relevant facility operates in a year, availability of raw ingredients, expected utilization levels, downtime resulting from scheduled maintenance activities, unscheduled breakdowns, as well as expected operational efficiencies. These assumptions and estimates may vary significantly from the assumptions or estimates taken into account by other snacks manufacturing companies in calculating the estimated annual installed capacities of their manufacturing facilities.
- (2) We are unable to present the estimated annual installed capacity for hand-made papad as it is prepared through job-work, and therefore capacity information cannot be calculated and presented. Hence, we have only included the estimated annual installed capacity information for machine made papad.
- (3) Western snacks include extruded products, pellets and chips.
- (4) We are unable to present the estimated annual installed capacity for our other products category due to the nature and range of products included in our other products category.
- (5) The Tumakuru (Tumkur)manufacturing facility is owned by our subsidiary Petunt Food Processing Private Limited, where we have a 51.22% shareholding. This facility primarily manufactures our western snacks and namkeen, and also carries out contract manufacturing for third parties. Therefore, the entire estimated annual installed capacity at such facility is not utilized for the manufacture of our own products.
- (6) Commissioned on January 14, 2022.

Information relating to our production capacities and the historical capacity utilization of our manufacturing facilities included in this Draft Red Herring Prospectus is based on various assumptions and estimates of our management that have been taken into account by the chartered engineer in the calculation of our capacity. The

information relating to the estimated annual installed capacity of our manufacturing facilities as included in this Draft Red Herring Prospectus are based on various assumptions and estimates that have been taken into account by the Chartered Engineer for calculation of our estimated annual installed capacity. These assumptions and estimates include certain standard capacity calculation assumptions and estimates used in the Indian snack foods industry, including those relating to the period during which the manufacturing facilities operate in a year, availability of raw ingredients, expected utilization levels, downtime resulting from scheduled maintenance activities, unscheduled breakdowns, as well as expected operational efficiencies. These assumptions and estimates may vary significantly from the assumptions or estimates taken into account by other snacks manufacturing companies in calculating the estimated annual installed capacities of their manufacturing facilities. As such, undue reliance should not be placed on the estimated annual installed capacity information of our facilities. Actual production levels and utilization rates may differ significantly from the estimated annual installed capacities or the historical capacity utilization information of our manufacturing facilities, and undue reliance should therefore not be placed on such information included in this Draft Red Herring Prospectus.

Our capacity utilisation is determined on the basis of the actual aggregate production of the relevant product during the relevant period, divided by the average estimated annual available capacity of such product in such period. The average estimated annual available capacity for a fiscal period takes into account daily adjustments for scheduled and unscheduled downtime during the relevant period. The following table sets forth the average estimated annual available capacity for each of our product categories in the relevant periods:

	Fiscals / Period												
		2019			2020			2021			Six months ended September 30, 2021		
Products	Average Estimated Annual Available Capacity (metric tonnes) ⁽¹⁾	Actual Production (metric tonnes)	Capacity Utilisation (%) ⁽²⁾	Average Estimated Annual Available Capacity (metric tonnes) ⁽¹⁾	Actual Production (metric tonnes)	Capacity Utilisation (%) ⁽²⁾	Average Estimated Annual Available Capacity (metric tonnes) ⁽¹⁾	Actual Production (metric tonnes)	Capacity Utilisation (%) ⁽²⁾	Average Estimated Available Capacity (metric tonnes) ⁽¹⁾	Actual Production (metric tonnes)	Capacity Utilisation (%) ⁽²⁾	
Bhujia	45,600.00	22,320.95	48.95%	45,600.00	23,801.30	52.20%	52,372.60	29,672.17	56.66%	28,800.00	16,365.23	56.82%	
Namkeen	64,825.48	25,219.57	38.90%	67,938.08	27,504.27	40.48%	71,133.70	30,442.03	42.80%	37,260	16,327.05	43.82%	
Machine made Papad ⁽⁴⁾	1,200.00	316.75	26.40%	1,200.00	317.66	26.47%	1,896.99	449.89	23.72%	1,200.00	165.27	13.77%	
Western snacks ⁽⁵⁾	8,255.34	2,103.02	25.47%	10,800.00	2,902.64	26.88%	10,800.00	3,232.13	29.93%	5,400.00	1,513.60	28.03%	
Packaged sweets	23,943.29	10,338.22	43.18%	38,173.48	11,061.39	28.98%	47,572.60	13,384.48	28.13%	26,505.21	8,821.42	33.28%	

Average estimated annual available capacity has been calculated on the basis of the estimated daily available capacity (1) for the relevant periods, as certified by Dhananjay Diwakar Purandare, Chartered Engineer pursuant to certificate dated February 22, 2022. Please note that average estimated annual available capacity of a manufacturing facility in a relevant fiscal period as discussed above may vary from the estimated annual installed capacity in such relevant fiscal period, as the average estimated annual available capacity takes into account adjustments for actual scheduled and unscheduled downtime during such period. The information relating to the estimated annual installed capacity and the average estimated annual available capacity of our manufacturing facilities included above and elsewhere in this Draft Red Herring Prospectus are based on various assumptions and estimates of our management that have been taken into account by the chartered engineer in the calculation of our capacity. These assumptions and estimates include the standard capacity calculation practice of Indian food snacks industry after examining the installed capacity, calculations and explanations provided by our management, the period during which the facility operates in a year, availability of raw ingredients, expected utilization levels, estimated downtime resulting from scheduled maintenance activities, assumptions relating to unscheduled breakdowns, as well as expected operational efficiencies. Actual production levels and capacity utilization rates may therefore vary significantly from the estimated annual installed capacity and the average estimated annual available capacity information of our facilities. Undue reliance should therefore not be placed on our capacity information or historical capacity utilization information for our existing facilities included in this Draft Red Herring Prospectus. See "Risk Factors - Our proposed capacity expansion plans relating to our manufacturing facilities are subject to the risk of unanticipated delays in implementation and cost overruns.' on page 33.

⁽²⁾ Capacity utilization (on an annualized basis) has been calculated on the basis of actual production of the relevant product in the relevant fiscal year or period divided by the average estimated annual available capacity for the relevant product during such period.

- (3) We are unable to present the average estimated annual capacity for hand-made papad as it is prepared through job-work, and therefore capacity information cannot be calculated and presented. Hence, we have only included the capacity utilization for machine made papad.
- (4) Western snacks include extruded products, pellets and chips.

We intend to operationalise five additional manufacturing facilities, of which one in Rajasthan will be owned and operated by us and will manufacture our frozen snacks and sweets products, and for the remaining four manufacturing facilities in Rajasthan, Bihar and Uttar Pradesh, we have entered into contract manufacturing agreements on an exclusive basis for the manufacture of namkeen and western snacks. The following table sets forth further information relating to our proposed manufacturing facility and the proposed contract manufacturing facilities including expected date of commencement of commercial operations for which we have entered into agreements with third party contract manufacturers as certified by Dhananjay Diwakar Purandare, Chartered Engineer, pursuant to certificate dated February 22, 2022.

Locations	Bhujia Snacks	Namkeen Snacks	Papad	Western snacks ⁽¹⁾	Packaged Sweets	Other ⁽²⁾	Estimated Scheduled Commercial Production Date ⁽³⁾
			Volume in m				
Owned							
Karni, Bikaner	Not applicable	Not applicable	Not applicable	Not applicable	Not applicable	9,600	End of Fiscal 2023
Contract manuf	acturing facilit	ties					
Hanuman, Bikaner ⁽⁴⁾	Not applicable	3,600	Not applicable	5,700	Not applicable	Not applicable	End of Fiscal 2022
Muzaffarpur, Bihar ⁽⁵⁾	Not applicable	3,000	Not applicable	1,800	Not applicable	Not applicable	End of Fiscal 2022
Patna, Bihar ⁽⁶⁾	Not applicable	6,000	Not applicable	3,000	Not applicable	Not applicable	End of Fiscal 2023
Kanpur, Uttar Pradesh ⁽⁷⁾	Not applicable	6,000	Not applicable	4,800	Not applicable	Not applicable	End of Fiscal 2023
Total Additional Capacity	Not applicable	18,600	Not applicable	15,300	Not applicable	9,600	-

- (1) Western snacks include extruded products, pellets and chips.
- (2) Other include frozen products.
- (3) For risks associated with the estimated schedule commercial date of our contract manufacturing facilities, see "Risk Factors Our proposed capacity expansion plans relating to our manufacturing facility and proposed contract manufacturing facilities are subject to the risk of unanticipated delays in implementation and cost overruns." on page 33.
- (4) This contract manufacturing facility will be operated by one of our Group Company, Hanuman Agrofood and our Company has entered into a contract manufacturing agreement on an exclusive basis dated April 1, 2020. Further, we have the option of early conversion of the compulsory convertible debentures and compulsory convertible preference shares after commencement of commercial production date. As on the date of this Draft Red Herring Prospectus, the compulsory convertible debentures and compulsory convertible preference shares in Hanuman Agrofood have not been converted into equity shares. Also see, "Risk Factors Our proposed capacity expansion plans relating to our manufacturing facility and proposed contract manufacturing facilities are subject to the risk of unanticipated delays in implementation and cost overruns." on page 33.
- (5) Our Company has entered into a contract manufacturing agreement on an exclusive basis dated April 1, 2020 with Vindhyawasini Sales Private Limited which will operate the facility at Muzaffarpur to manufacture our products. We have the option of early conversion of the optionally convertible debentures in Vindhyawasini Sales Private Limited which will operate this contract manufacturing facility after commencement of commercial production date. As on the date of this Draft Red Herring Prospectus, the optionally convertible debentures in Vindhyawasini Sales Private Limited have not been converted into equity shares. Also see "Risk Factors We have made investments in debt instruments that are not secured" on page 47.
- (6) Our Company has entered into a contract manufacturing agreement on an exclusive basis dated April 1, 2021 with Dadiji Snacks Private Limited which will operate the facility in Patna to manufacture our products. We have the option of early conversion of the optionally convertible debentures in Dadiji Snacks Private Limited which will operate this contract manufacturing facility after commencement of commercial production date. As on the date of this Draft Red Herring Prospectus, the optionally convertible debentures in Dadiji Snacks Private Limited have not been converted into equity shares. Also see "Risk Factors We have made investments in debt instruments that are not secured" on page 47.
- (7) Our Company has entered into a contract manufacturing agreement on an exclusive basis dated April 1, 2021 with Raadhey Namkeen Private Limited which will operate the facility at Kanpur to manufacture our products.

Our proposed owned and proposed contract manufacturing facilities are also expected to play a significant role in lowering our freight costs particularly for our western snacks due to these snacks' significant packaging volume. These new facilities, being in close proximity to our target markets, will allow us to make freight gain and faster

delivery to these markets. In the long run, we expect to achieve further economies of scale and significant cost savings with these new facilities.

We will, and we will ensure that our contract manufacturers continue to adopt best practices and standards across our manufacturing facilities, drawing on our management's expertise and experience. The management team closely oversees our operational performance against established and target metrics and take appropriate action as required. With the commissioning of additional owned and contract manufacturing facilities, we expect to achieve further economies of scale. Finally, we continue to realize cost savings through centralized deployment and management of engineering, maintenance, accounting and other support functions by applying our ERP system and control mechanisms at our six manufacturing facilities owned and operated by us.

Product mix

The Indian savoury snacks market is valued at ₹ 728 billion in 2021 and is expected to reach ₹ 1,186 billion by 2025 at a CAGR of 13%. Indian savoury snacks market can be broadly segmented into western snacks and traditional snacks. Traditional snacks market which is valued at ₹ 348 billion, contributes around 48% to the total savoury snacks market. (Source: F&S Report). The ₹ 728 billion Indian savoury and snacks market is characterized by a large number of unorganized players across the product segments. Traditionally each type of snack is very specific to each region; hence, many small companies cater to this market. These players have a slim portfolio of products, usually of a single category and in many cases only provide traditional snacks items. They also operate in a small geographic range confined to a single state or city and primarily ride on the lower price and the traditional taste. (Source: F&S Report) With time, large FMCG companies understood the potential of the snacks market and entered it in a big way, using their existing supply chain to their advantage. These companies are typically characterized by a large product portfolio across multiple product categories, aggressive advertisements and promotions, active research and development, amongst others. (Source: F&S Report) The organized segment has been strengthening its position in the market over the last few years, with new product launches and product innovations that have been largely targeted at the urban as well as rural consumer. (Source: F&S Report)

Our revenue and profit margins are not significantly impacted due to the diversified portfolio of products we sell. We have a strong presence in North and Eastern Indian markets with a wide assortment of ethnic snacks and namkeens, and are the market leader in the Bikaneri bhujia market. (*Source: F&S Report*) We believe that our understanding of the Indian taste palate complements our product development capabilities, which has allowed us to develop a comprehensive portfolio of a variety of Indian snack foods and sweets. As of September 30, 2021, our diversified product portfolio included more than 250 products across all our product segments. We have launched packages of various sizes for our products. For example, our namkeen products are available in packages as small as a pouch that is 14-25 grams for ₹ 5 to a one (1) kilogram pouch for ₹ 300.

Our product range includes six principal categories: bhujia, namkeen, packaged sweets, papad, western snacks and other snacks which primarily includes gift packs (assortment), frozen food, mathri range and cookies. In the six months ended September 30, 2021, we sold more than 250 products under the Bikaji brand. The following table sets forth information on our product mix in the periods indicated:

			Fi	iscal			Six mor	ths ended	CAGR
	2	019	2	020	2	021	Septemb	(Fiscal	
		Percentage		Percentage		Percentage		Percentage	2019
Category	Amount	of Sale of	Amount	of Sale of	Amount	of Sale of	Amount	of Sale of	through
	(₹	Food	(₹	Food	(₹	Food	(₹	Food	Fiscal
	million)	Products	million)	Products	million)	Products	million)	Products	2021)
		(%)		(%)		(%)		(%)	(%)
Bhujia	2,962.36	32.99%	3,479.96	32.46%	4,641.10	35.51%	2,794.23	36.43%	25.17%
Namkeen	3,337.10	37.16%	4,016.94	37.47%	4,805.66	36.77%	2,767.92	36.08%	20.00%
Packaged sweets	1,125.09	12.53%	1,297.84	12.10%	1,605.82	12.29%	1,028.14	13.40%	19.47%
Papad	698.82	7.78%	822.36	7.67%	914.12	6.99%	429.80	5.60%	14.37%
Western snacks ⁽¹⁾	402.88	4.49%	561.28	5.23%	657.69	5.03%	399.17	5.20%	27.77%
Other snacks ⁽²⁾	250.43	2.79%	330.63	3.08%	295.61	2.26%	154.64	2.02%	8.65%
Others ⁽³⁾	204.15	2.27%	212.80	1.98%	149.10	1.14%	96.71	1.26%	(14.54)%
Total	8,980.82	100.00%	10,721.80	100.00%	13,069.10	100.00%	7,670.61	100.00%	20.63%

(1) Western snacks include extruded products, pellets and chips.

(2) Other snacks include gift packs (assortment), frozen food, mathri and cookies.

(3) Others include primarily sales at our Mumbai restaurant

Our current portfolio of bhujia varieties include Bikaneri Bhujia, Tana Tan Aloo Bhujia, Ratlami Chatpata Sev Bhujia, Sidha Sadha Bhujia, Makhan Malai Bhujia, Dankoli, Special Marwari Sev, Boondi Bhujia, Bikaneri Bhujia No. 3 and Krorepati Khokha Mota Bhujia, amongst others. We have 13 different kinds of Bhujia to cater to various regional and international tastes.

We have an extremely diversified selection of namkeen, and several of our products like kuch kuch, moong dal, soya stick, nut cracker, sab kuch, panchratna, amongst others, are our best-selling products across India. We have a wide, diversified portfolio of namkeen snacks, and as of September 30, 2021, we have 61 snacks classified under the namkeen category.

We manufacture more than 30 varieties of dry and wet sweets using ingredients such as milk, gram flour, sugar, dry fruits, mawa and paneer (cottage cheese). Dry sweets include soan papdi, dry fruit barfi and ladoo, amongst others; and wet sweets include rasgulla, rajbhog, gulab jamun, amongst others. Our selection of sweets is very diversified and are popular across India. Some of our popular sweet brands are Gol-Matol (Rasgulla), Manbhavan (Soan Papdi), Sadabahar (Soan Papdi), Gol-M-Gol (Gulab Jamun), Rajbhog, amongst others. As of September 30, 2021, we had 34 products classified under packaged sweets.

Papad is one of our specialty products, as almost all of our Papad snacks are handmade, and we are the second largest manufacturer of handmade papad in India with an annual production capacity of 9,000 tonnes in Fiscal 2021. (Source: F&S Report). We currently have eight different kinds of papad, and our papad varieties include Dil Khush Papad, Baat Cheet Papad, Premium Papad, Aas Paas Papad, Chana Papad, Super Papad and Chote Chote Mini Papad.

Our western snack category primarily consists of chips, extruded products and pellets. Our selection of western snacks is developed to cater for the changing tastes of Indians domestically and internationally and are rapidly gaining popularity across India. As of September 30, 2021, we had 21 products classified under western snacks.

Distribution network and market penetration

According to the F&S Report, we are among the top three Indian ethnic snack manufacturers in India. We sell our products primarily through general trade, modern trade, and e-commerce platform, as well as exports. Our core markets are Rajasthan, Assam and Bihar, where we continue to gain market share and strengthen our leadership position. In Fiscal 2021, we enjoyed a market share of approximately 44.5%, approximately 58.1% and approximately 29.2% respectively, of the market share of total organized Indian ethnic snack category in Rajasthan, Assam and Bihar. (Source: F&S Report)

Over the years, we have developed a large pan-India distribution network. As of September 30, 2021, we had five depots, 43 superstockists, 438 direct and 1,644 indirect distributors that work with our superstockists, located across 22 states and three union territories in India. Within Rajasthan, we operate on a direct distribution model where majority of our products are serviced directly through distributors. Outside of Rajasthan, we majorly operate a hub-and-spoke model, where most of our sales is through superstockists or depots appointed for defined territories to ensure distribution in its area through sub-distributors and dealers. The combination of the two models enables us to effectively respond to market demand, evolving consumer preferences, and competitive pressures.

A significant part of our sale of food products is derived from sales of family packs (i.e., SKUs priced above $\ref{substant}$ 10), which accounted for 60.47%, 59.76%, 62.64% and 60.57% of our sale of food products in Fiscal 2019, 2020 and 2021, and in the six months ended September 30, 2021, respectively. We believe this reflects the strength of our brand as a home consumption and planned purchase product. Amongst our competitors, we are the market leader in family pack segment, with family pack segment constituting 63% of our sale of food products in Fiscal 2021, as compared to our other SKUs of $\ref{substant}$ 5 and $\ref{substant}$ 10 packs. (Source: F&S Report)

We will continue to invest into these markets to further consolidate our leading position in these states. Our focus markets, which are states identified basis the market and category size, include Uttar Pradesh, Punjab, Haryana and Delhi in North India and Karnataka and Telangana in South India. These focus markets are typically in proximity to our core markets where we have already established a strong brand equity and have accordingly committed investments. We are in the process of strengthening our distribution base in these markets by adding more superstockists and distributors in more cities and towns. We entered in this geography by initially focusing

on our top selling products and now we are expanding our category, both western and ethnic which would further help in gaining presence and market share. As seeding operations in other markets, we intend to build the experienced superstockist distribution network with exposure of same categories to leverage their distribution strength in the respective markets. Continued above-the-line spends for example on primetime shows, national news channels amongst others and advertisement is to create demand and strengthen the brand recall which is to complement the product acceptance resulting to enhanced trade and consumer traction. In these other markets, we intend to focus on large cities and driving our popular products. We will leverage e-commerce B2B platforms and national modern trade retail chains to increase our presence and brand in these markets. As we generate the threshold business volumes, we would invest behind the full-fledged infrastructure to expand into deeper markets and proliferation of categories and product SKUs. For further information, see "Our Business – Business Strategies – Implement distinctive growth strategies for our core markets, focus markets and other markets" on page 142.

Key raw materials prices and packaging material costs

Our raw material requirements include ingredients required for production of snack foods, as well as packaging and labelling materials. Our primary required raw ingredients for the manufacturing of our products are various flours, oil, spices, seasonings and others. We presently procure all these raw materials from our particular suppliers handpicked based on a standard operating procedure for evaluation of suppliers which includes on-site audits and supplier verifications, and our procurement based on our requirements on an on-going basis, through purchase orders at an "as needed" basis. In Fiscals 2019, 2020, 2021 and in the six months ended September 30, 2021, the cost of raw materials consumed were $\ge 5,117.24$ million, $\ge 5,933.34$ million, $\ge 7,605.90$ million and $\ge 4,782.84$ million, and accounted for $\ge 56.98\%$, $\ge 5.34\%$, $\ge 8.20\%$ and $\ge 62.35\%$ of our sale of food products.

The primary packaging material used by us are laminates for packed dry snacks, and tin cans for other wet products, like rasgulla, gulab jamun and other sweets. This enables the product to have the shelf life of two to six months. We use automated packaging machines to pack our products into their different pack sizes. For the secondary packaging for shipping and distribution purposes, we use corrugated carton boxes and bags to protect the primary packs in different stages of sales and distribution. The cost of packing material consumed as a whole that we used, represented 12.94%, 11.89%, 11.38% and 11.53% of sales of food products in Fiscal 2019, 2020, 2021, and in the six months ended September 30, 2021, respectively.

We use various different types of pulses and flour for different types of snacks. As a whole, the cost of pulses and flour represented 24.14%, 25.16%, 27.53% and 26.77% respectively of our sale of food products, in Fiscal 2019, 2020 and 2021, and in the six months ended September 30, 2021, respectively. The cost of oil we used represented 14.20%, 13.12%, 15.44% and 20.83% of our sale of food products in Fiscal 2019, 2020, 2021, and in the six months ended September 30, 2021, respectively. Spices are generally used in our products to enhance the taste and texture of the product, and includes cinnamon, star anise, cumin seeds, black pepper, cardamom and garlic powder, amongst others. The cost of spices we used represented 5.13%, 4.89%, 4.38% and 4.23% of our sale of food products in Fiscal 2019, 2020, 2021, and in the six months ended September 30, 2021, respectively. Sugar is used in our product to provide flavour for our sweets and certain namkeen snacks. The cost of sugar we used represented 2.48%, 2.40%, 2.18% and 2.57% of our sale of food products in Fiscal 2019, 2020, 2021, and in the six months ended September 30, 2021, respectively. Dairy products like milk and butter are used for certain of our sweets, including for rasgulla, gulab jamun, soan papdi and burfi amongst others, and is procured through milk farmers and chilling centres, sent to our facilities, and tested for fat and solid non-fat content protein and mineral content, bacterial organisms, antibiotics, pesticides, toxins and other contaminants prior to use. These dairy-based raw ingredients are also subject to extensive testing, including laboratory tests and organoleptic tests to check for odours, freshness of milk, the general consistency, colour and taste of milk and any water or oil contaminations. The cost of dairy products we used represented 3.07%, 3.28%, 2.50% and 2.75% of our sales of food products in Fiscal 2019, 2020, 2021, and in the six months ended September 30, 2021, respectively.

The raw materials we use are subject to price volatility and unavailability caused by external conditions, such as commodity price fluctuations within India and globally, weather conditions, supply and demand dynamics, logistics and processing costs, our bargaining power with the suppliers, inflation and governmental regulations and policies. We have, in the past, experienced disruption in the supply of certain of our raw ingredients and as such, commodity price increases may result in unexpected increases in prices of our raw ingredients and packaging material costs. For example, recently, we have faced challenges particularly regarding our procurement of particular raw ingredients due to reasons out of our control, like price escalation of palm oil. While we are not directly importing these raw materials, the change in global prices makes a significant impact on the prices of these commodities from our raw materials source, which we may not be able to pass on to the

consumers and which would correspondingly affect our various margins and financial condition. If we are unable to manage these costs or to increase the prices of our products to offset these increased costs, our margins, cash flows and overall profitability may be adversely affected.

Market potential of our products

Our revenue and profit margins are substantially affected by the growth of the organised snacks and savouries market in India. The COVID-19 pandemic has brought about an acceleration and reversal in certain trends that were acting as salient drivers and enablers of the packaged food segment in the country. In 2020, the packaged food industry was valued at approximately ₹ 3.61 trillion. Dairy products contribute to 38% i.e. ₹ 1.38 trillion followed by snacks and sweets and biscuits segments at 33.2% and 14.5% respectively. Increasing product and packaging innovation, emphasis on healthy foods and increasing demand for convenience foods will continue to drive the demand for packaged foods at over 31% over the next few years as well. (*Source: F&S Report*)

Indian savoury snacks market can be broadly segmented into western snacks and traditional snacks. Traditional snacks market which is valued at ₹ 348 billion, contributes around 48% to the total savoury snacks market. Traditional snacks market comprises of namkeens, bhujia and ethnic snacks such as dry samosa, kachori, chakli, etc. Western snacks market is valued at ₹ 380 billion in 2021 and consists of chips, extruders and a new variety of snacks called as "bridges" which has local taste but western look. Snacking in between the meals has always been traditional in Indian culture. Further, the COVID-19 forced lockdown has increased this habit of snacking multi-fold and is the driving the growth of this industry. This trend seems to continue in Indian market. The Indian savoury snacks market is estimated to reach ₹ 1,186 billion by 2025 with the organized players capturing major market share due to increased concerns of hygiene and safety. (Source: F&S Report)

Ethnic Bhujia is another specialty of traditional Indian savoury market. It is a crispy snack prepared with besan and moth dal (gram flour / dew beans) and variety of spices. (*Source: F&S Report*) The current organized market size of ethnic bhujia is ₹ 63 billion and it is growing at 15% CAGR. We manufacture Bikaneri bhujia at our manufacturing facility in Bikaner using the traditional furnaces (where bhujia is made by hand) and automated furnaces which are then blended and packed in a state-of-the-art automated packaging plant, which gives our Bikaneri bhujia a distinctive, authentic and exclusive taste. In Fiscal 2019, 2020, 2021 and in the six months ended September 30, 2021, we sold 331.34 million, 384.15 million, 486.20 million and 297.06 million packets of bhujia, respectively. Accordingly, as a percentage of sale of food products, bhujia constituted ₹ 2,962.36 million, ₹ 3,479.96 million, ₹ 4,641.10 million and ₹ 2,794.23 million, and accounted for 32.99%, 32.46%, 35.51%, and 36.43% in Fiscal 2019, 2020, 2021 and the six months ended September 30, 2021, respectively, and increased at a CAGR of 25.17% between Fiscal 2019 and Fiscal 2021.

Ethnic namkeen and snack items typically include namkeen, chaklis, a variety of masala or fried nuts, etc. and they are region-specific within India. (*Source: F&S Report*) Currently the ethnic namkeen and snacks market is valued at ₹ 108 billion. This segment has grown immensely since last few years and majorly since pandemic because of increase in number of consumers buying branded namkeen instead of loose products from local stores due to the hygiene issues. (*Source: F&S Report*) We have an extremely diversified selection of namkeen, and several of our products like kuch kuch, moong dal, soya stick, nut cracker, sab kuch, panchratna, amongst others, are our best-selling products across India. We have an extremely diversified selection of namkeen, and several of our products like kuch kuch, moong dal, soya stick, nut cracker, sab kuch, panchratna, amongst others, are our best-selling products across India. We have a wide, diversified portfolio of namkeen snacks, and as of September 30, 2021, we have 61 snacks classified under the namkeen category. In Fiscal 2019, 2020, 2021 and the six months ended September 30, 2021, we had sold 468.13 million, 539.16 million, 611.21 million and 339.62 million packets of namkeen respectively. Accordingly, as a percentage of sale of food products, namkeen constituted ₹ 3,337.10 million, ₹ 4,016.94 million, ₹ 4,805.66 million and ₹ 2,767.92 million, and accounted for 37.16%, 37.47%, 36.77%, and 36.08% in Fiscal 2019, 2020, 2021 and the six months ended September 30, 2021, respectively, increasing at a CAGR of 20.00% between Fiscal 2019 and Fiscal 2021.

Sweets have been very traditional and popular cultural aspect in Indian households. Not only traditional sweets is indispensable and staple part of religious and festive occasions and family functions within the country, but they also appeal Indians and NRIS on foreign shores which is sort of an emotional-cultural bonding with the motherland. The Indian sweet market is valued at ₹ 589 billion with major share coming from unorganized players. The market is predicted to reach ₹ 843 billion by 2025 owing to the sweet tooth Indians. (*Source: F&S Report*) We manufacture more than 30 varieties of dry and wet sweets using ingredients such as milk, gram flour, sugar, dry fruits, mawa and paneer (cottage cheese). Our selection of sweets is very diversified and are popular across India. In Fiscal 2019, 2020, 2021 and in the six months ended September 30, 2021, we had sold 14.10 million,

15.22 million, 19.35 million and 11.50 million packets of sweets respectively. Accordingly, as a percentage of sale of food products, packaged sweets constituted ₹ 1,125.09 million, ₹ 1,297.84 million, ₹ 1,605.82 million and ₹ 1,028.14 million, and accounted for 12.53%, 12.10%, 12.29%, and 13.40% in Fiscal 2019, 2020, 2021 and the six months ended September 30, 2021 respectively, increasing at a CAGR of 19.47% from Fiscal 2019 to Fiscal 2021.

Papad is a traditional Indian snack made from dried lentils, including peeled black gram, green gram, chickpeas and other spices and can be handmade or machine made. Papad is very popular in Indian markets. It is available widely from mom and pop stores to e-commerce platforms. In some states of India, meal is incomplete without addition of papad to the serving. Papad segment has majority of the unorganized players some of which are in form of women self-help groups which gives a means of earning to women across the geographies in India. The overall market is expected to reach ₹ 96 billion by 2025 with a CAGR of 7%. The organized market in papad segment is valued at ₹ 23 billion and is growing at CAGR of 10%. (*Source: F&S Report*) We are one of the companies who indirectly work with a large number of rural women micro-entrepreneurs for production of papad. In Fiscal 2019, 2020, 2021 and in the six months ended September 30, 2021, we had sold 15.84 million, 16.97 million, 17.46 million and 7.61 million packets of papad respectively. Accordingly, as a percentage of sale of food products, papad constituted ₹ 698.82 million, ₹ 822.36 million, ₹ 914.12 million and ₹ 429.80 million, and accounted for 7.78%, 7.67%, 6.99%, and 5.60% in Fiscal 2019, 2020, 2021 and the six months ended September 30, 2021, respectively, and increased at a CAGR of 14.37% from Fiscal 2019 to Fiscal 2021.

Benefits under export promotion scheme and tax incentives

We currently avail benefits under certain export promotion schemes issued by the Government of India, including Duty Free Import Authorization scheme ("DFIA Scheme"), Merchandise Exports from India scheme ("MEIS"), Refund of Duties and Taxes on Exported Products and Export Promotion Capital Goods ("EPCG") license in relation to our operations. As per the licensing requirement under the EPCG scheme, we are required to export goods of a defined amount, under which, we may have to pay the Government, a sum equivalent to the duty benefit enjoyed by us under the EPCG scheme along with interest. Further, pursuant to a letter dated December 3, 2021, the Government of India approved our application for sales-based incentives to our Company for Fiscal 2022 until Fiscal 2027 under the 'Production Linked Incentive Scheme - Category-I, Segment-Ready to Cook/Ready to Eat'. As part of the incentives, our Company from Fiscal 2021 to Fiscal 2023 has committed to spend ₹ 2,568.90 million, the contract manufacturer has committed to spend ₹ 1,628.50 million and our Subsidiary has committed to spend ₹ 190.10 million on plant and machinery, associated infrastructure, technical civil work and ₹ 129.70 million on branding and marketing outside India. We have also received a letter dated January 5, 2022, wherein the Government of India has approved our application for incentive in relation to branding and marketing expenditure abroad for Fiscal 2022 until Fiscal 2026 under the "Production Linked Incentive (PLI) Scheme to incentivise manufacturing of four major food product segment viz. Ready to Cook/ Ready to Eat (RTC/ RTE) including millet based foods, Processed Fruits and Vegetables, Marine Products & Mozzarella Cheese in *India*". As part of the incentive, our Company has committed to spend ₹ 464.70 million on brand and marketing expenditure for promotion of Indian brand abroad (excluding trade discounts, expenditure incurred on distribution and overseas logistics expenditure) until the end of Fiscal 2026. The maximum incentive to be received by our Company under the Scheme will be ₹ 232.40 million. The minimum expenditure for incentive shall be ₹ 50.00 million over a period of five years. For more details, see "Risk Factors - We currently avail benefits under certain government incentice schemes. Any failure in meeting the obligations under such schemes, may result in adversely affect our business operations and our financial condition." on page 52.

In addition, in certain of our agreements with third party contract manufacturers, it is mentioned that in the event these contract manufacturing facilities are granted any indirect tax exemptions or concessions, up to 90% of such exemptions or concessions will be passed on to our Company. Further, if there are any additional subsidy or benefits announced that are announced by the Central or the relevant state government, up to 90% of these incentives as well will be also be passed on to our Company, excluding any capital investment subsidy.

Ability to maintain brand image and cater to changing consumer preferences

We derive substantially all of our revenue from the sale of our food products, which depends on the strength of our 'Bikaji' brand. We believe that the strength of our brand is based in part on our history and lineage, which traces back to Mr. Gangabishan Agarwal, founder of Haldiram brand. His grandson, Mr. Shiv Ratan Agarwal, our founder and one of our Promoters, continued his legacy and developed extensive experience in the Indian ethnic snacks industry. We have consistently allocated significant resources to establish and strengthen the *Bikaji* brand and increase our brand recall as one of India's leading snacks brands through various marketing initiatives. We

have consciously developed our product portfolio under the *Bikaji* brand, allowing customers to associate with one brand. We have engaged Mr. Amitabh Bachchan, one of the most popular celebrities in India and abroad, as our brand ambassador. We also launched our online retail platform www.bikaji.com in February 2020, and introduced a mobile application in June 2020 which allow consumers to browse our selection of products. Our pan India marketing initiatives include advertisements in television, radio, print, social media, digital and outdoor promotional campaigns, and sponsorship of sports and cultural events in India. We believe that the scale of our business provides us the ability to focus on branding and promotion to further increase our visibility and market share. Accordingly, a significant part of our success has been and will continue to depend on our ability to maintain our strong brand image and at the same time continue to manufacture high-quality snacks adapted to the consumer's tastes. In Fiscal 2019, 2020 and 2021, and in the six months ended September 30, 2021, our advertisement expenses were ₹ 145.41 million, ₹ 367.82 million, ₹ 306.38 million and ₹ 81.17 million respectively, and represented 1.62%, 3.43%, 2.34% and 1.06% of our sales of food products, respectively.

PRESENTATION OF FINANCIAL INFORMATION

The Restated Financial Statements of our Company and our subsidiaries (collectively, the "Group") comprise (i) the restated consolidated balance sheet as at September 30, 2021, March 31, 2021 and March 31, 2020, the restated consolidated statement of profit and loss (including other comprehensive income), the restated consolidated statement of changes in equity and the restated consolidated statement of cash flows for the six months period ended September 30, 2021 and for the years ended March 31, 2021 and March 31, 2020, and the statement of significant accounting policies, and other explanatory information relating to such financial periods; and (ii) the restated standalone balance sheet as at March 31, 2019, the restated standalone statement of profit and loss (including other comprehensive income), the restated standalone statement of changes in equity and the restated standalone statement of cash flows for the year ended March 31, 2019, and the relevant statement of significant accounting policies, and other explanatory information relating to the year ended March 31, 2019 (collectively, the "Restated Financial Statements")

BASIS OF PREPARATION AND PRESENTATION

The Restated Financial Statements have been prepared based on the following:

- Audited special purpose interim consolidated financial statements of the Group as at and for the six months
 period ended September 30, 2021 prepared in accordance with Indian Accounting Standard (Ind AS) 34
 "Interim Financial Reporting", specified under Section 133 of the Companies Act, 2013 and other accounting
 principles generally accepted in India;
- Audited consolidated financial statements of the Group for the financial years ended March 31, 2021 and March 31, 2020 prepared in accordance with Ind AS prescribed under Section 133 of the Companies Act, 2013 read with Companies (Indian Accounting Standards) Rules 2015, each as amended, and other accounting principles generally accepted in India; and
- Audited standalone financial statements of the Company as at and for the financial year ended March 31, 2019 prepared in accordance with Ind AS prescribed under Section 133 of the Companies Act, 2013 read with Companies (Indian Accounting Standards) Rules 2015, each as amended, and other accounting principles generally accepted in India.

ACOUNTING ESTIMATES

The preparation of Restated Financial Statements in conformity with Ind AS requires our management to make estimates and assumptions that affect the reported amount of assets and liabilities as at the balance sheet date, reported amount of revenue and expenditure for the relevant year/period and disclosures of contingent liabilities as at the balance sheet date. The estimates and assumptions used in the accompanying Restated Financial Statements are based upon our management's evaluation of the relevant facts and circumstances as at the date of the Restated Financial Statements. Actual results could differ from these estimates. Estimates and underlying assumptions are reviewed on a year basis. Revisions to accounting estimates, if any, are recognised in the relevant year/period in which the estimates are revised and in any future years affected.

NON-GAAP MEASURES

Earnings before Interest, Taxes, Depreciation and Amortization Expenses ("EBITDA")/EBITDA Margin

EBITDA presented in this Draft Red Herring Prospectus is a supplemental measure of our performance and liquidity that is not required by, or presented in accordance with, Ind AS, Indian GAAP, IFRS or US GAAP. Further, EBITDA is not a measurement of our financial performance or liquidity under Ind AS, Indian GAAP, IFRS or US GAAP and should not be considered in isolation or construed as an alternative to cash flows, profit/ (loss) for the years/ period or any other measure of financial performance or as an indicator of our operating performance, liquidity, profitability or cash flows generated by operating, investing or financing activities derived in accordance with Ind AS, Indian GAAP, IFRS or US GAAP. In addition, EBITDA is not a standardised term, hence a direct comparison of EBITDA between companies may not be possible. Other companies may calculate EBITDA differently from us, limiting its usefulness as a comparative measure. Although EBITDA is not a measure of performance calculated in accordance with applicable accounting standards, our Company's management believes that it is useful to an investor in evaluating us because it is a widely used measure to evaluate a company's operating performance.

Reconciliation of EBITDA and EBITDA Margin to restated profit before tax for the year / period

The table below reconciles restated profit for the year to EBITDA. EBITDA is calculated by obtaining the profit before tax for the year / period and adding back finance costs, total tax expense, depreciation, and amortisation and impairment expense and reducing other income, while EBITDA Margin is the percentage of EBITDA divided by revenue from operations.

	Fiscal			Six months
Particulars	2019	2020	2021	ended September 30, 2021
	(₹ million)			
Profit before tax	758.56	636.41	1,201.13	557.78
Adjustments:				
Add: Finance Costs	39.46	51.14	29.95	33.12
Add: Depreciation, amortisation and impairment expenses	227.53	341.95	331.20	179.81
Less: Other Income	92.84	83.50	114.63	53.99
Earnings before interest, taxes, depreciation and amortization expenses (EBITDA) (A)	932.71	946.00	1,447.65	716.72
Revenue from Operations (B)	9,013.62	10,745.51	13,107.49	7,717.32
EBITDA Margin (EBITDA as a percentage of revenue from operations) (A/B)	10.35%	8.80%	11.04%	9.29%

PRINCIPAL COMPONENTS OF INCOME AND EXPENDITURE

Income

Our total income comprise (i) revenue from operations; and (ii) other income.

Revenue from Operations

Revenue from operations comprise (i) sale of food products, in particular, bhujia, namkeen, western snacks, packaged sweets, papad and other snacks. Sale of food products primarily comprises finished goods and traded products such as western snacks and frozen products; (ii) sale of services, primarily through the manufacturing facility owned by our subsidiary, Petunt Food Processors Private Limited, which is used by various third parties as contract manufacturing facilities; and (iii) other operating revenue comprises scrap sales, consultancy income and government grants like export benefits.

Other Income

Other income includes (i) interest income on bank deposits; (ii) interest income on loans; (iii) interest income on income tax refund; (iv) other interest income; and (v) other non-operating income.

Expenses

Our expenses comprise (i) cost of materials consumed; (ii) purchase of stock-in-trade; (iii) changes in inventories of finished goods; (iv) employee benefits expense for employees under our payroll; (v) depreciation, amortisation and impairment expenses; (vi) finance costs; and (vii) other expenses.

Costs of Materials Consumed

Cost of material consumed consists of (i) raw materials; and (ii) packing materials.

Purchase of stock-in-trade

Purchase of stock-in-trade consists primarily of our western snacks products from our contract manufacturers and purchase of frozen snacks which are manufactured externally.

Changes in inventories of finished goods

Changes in inventories of finished goods consists of inventory at the beginning of the year, less inventory at the end of the year.

Employee Benefits Expense

Employee benefits expense primarily comprises (i) salaries, wages, bonus and other allowances; (ii) contribution to provident and other funds; (iii) gratuity expense; and (iv) workmen and staff welfare expenses.

As on September 30, 2021, we are supported by 3,203 committed staff base on our payroll out of which 442 are employees (excluding skilled and unskilled labours) and 2,761 are skilled and unskilled labours. We have recently implemented an ESOP scheme to attract new employees to our Company and retain our existing employees in the Company.

Depreciation, amortisation and impairment expenses

Depreciation, amortisation and impairment expenses expenses comprise (i) depreciation on property, plant and equipment; (ii) depreciation of investment property; (iii) amortisation of intangible assets; (iv) amortisation of right-of-use assets; (v) amortisation of right-of-use assets capitalized during the period; and (vi) impairment of property, plant and equipment.

Finance Costs

Finance cost refers to (i) interest cost on borrowings; (ii) interest cost on statutory dues; (iii) interest cost on dues to Micro and Small enterprises; (iv) interest cost on lease liabilities; (v) interest cost on lease liabilities capitalised during the period; and (vi) others.

Other Expenses

Other expenses comprises: (i) power and fuel incurred towards our manufacturing activities; (ii) job work charges incurred towards payment to our contractors for job workers who manufacture our products including hand made papad; (iii) store and spares consumed; (iv) brokerage and commission; (v) laboratory expenses; (vi) repair and maintenance of buildings; (vii) repair and maintenance of plant and machinery; (viii) repair and maintenance of others; (ix) advertisement expenses; (x) sales promotion expenses; (xi) freight and forwarding charges incurred towards transport of our finished and traded goods; (xii) rent; (xiii) rates and taxes; (xiv) insurance expenses; (xv) legal and professional charges; (xvi) license / membership and trade mark expenses; (xvii) payment to auditors; (xviii) travelling expenses; (xix) charity and donation; (xx) CSR expenses; (xxi) loss on sales of property, plant and equipments; (xxii) bank charges; (xxiii) bad debts / advances written off; (xxiv) property, plant and equipment written off; (xxv) provision for doubtful debts / advances; (xxvi) fair value adjustment on investment; (xxvii) provision for slow moving inventory; (xxviii) foreign exchange loss, net; (xxix) loss due to fire; and (xxx) miscellaneous expenses.

SIX MONTHS ENDED SEPTEMBER 30, 2021

Key Developments

• We have issued 0.68 million equity shares of ₹ 10 each at a premium of ₹ 2,190.44 each, amounting to ₹ 1,500 million through a preferential allotment on August 11, 2021. The preferential allotment was undertaken in order to meet the funding requirements of the Company for its business operations and expansion.

Income

Total income was ₹ 7,771.31 million in the six months ended September 30, 2021.

Revenue from Operations

Revenue from operations was ₹ 7,717.32 million in the six months ended September 30, 2021. Sale of food products (finished goods) was ₹ 7,468.71 million, and sale of food products (traded goods) was ₹ 201.90 million on account of increase in volume and price of products. Sale of service was ₹ 32.90 million and other operating income consisted of scrap sales which was ₹ 11.32 million, consultancy income which was ₹ 0.11 million, and export benefits which was ₹ 2.38 million.

Our revenue from sale of food products (or sale of food products, less adjustments for refund liabilities and discounts and rebates) was ₹ 7,670.61 million.

Other Income

Other income was ₹ 53.99 million in the six months ended September 30, 2021, consisting of interest income on bank deposits of ₹ 31.15 million, interest income on loans of ₹ 1.71 million, and other interest income of ₹ 0.42 million. Other non-operating income included liabilities written back to the extent no longer required, of ₹ 15.21 million, amortisation of deferred grant income of ₹ 1.50 million, gain on disposal of plant, property and equipment of ₹ 0.12 million, net gain on investments at fair value through profit and loss of ₹ 2.66 million, and gain on lease modifications of ₹ 1.22 million.

Expenses

Total expenses was ₹ 7,213.53 million in the six months ended September 30, 2021.

Cost of materials consumed

Cost of materials consumed was ₹ 5,666.96 million in the six months ended September 30, 2021. The cost of raw material consumed was ₹ 4,782.84 million in the six months ended September 30, 2021, and the cost of packing material consumed was ₹ 884.12 million in the six months ended September 30, 2021.

Purchase of stock-in-trade

Purchase of stock-in-trade was ₹ 207.23 million in the six months ended September 30, 2021.

Changes in inventories of finished goods

Changes in inventories of finished goods was ₹ (229.98) million in the six months ended September 30, 2021.

Employee Benefits Expenses

Employee benefit expenses was ₹ 441.80 million in the six months ended September 30, 2021. Salaries, wages, bonus and other allowances was ₹ 393.51 million in the six months ended September 30, 2021. Consequently, contribution to provident and other funds was ₹ 25.32 million in the six months ended September 30, 2021. Gratuity expense and workmen and staff welfare expenses were ₹ 10.66 million and ₹ 12.31 million in the six months ended September 30, 2021, respectively.

Depreciation, amortisation and impairment expenses

Depreciation, amortization and impairment expenses was ₹ 179.81 million in the six months ended September 30, 2021. Depreciation of property, plant and equipment was ₹ 167.11 million in the six months ended September 30, 2021; amortisation of intangible assets was ₹ 2.08 million in the six months ended September 30, 2021; amortisation of right-of-use assets was ₹ 14.86 million in the six months ended September 30, 2021; amortisation of right-of-use assets capitalised during the period was ₹ (6.49) million in the six months ended September 30, 2021, and impairment of property, plant and equipment was ₹ 2.25 million in the six months ended September 30, 2021.

Finance Costs

Finance costs was ₹ 33.12 million in the six months ended September 30, 2021. Interest cost on borrowings was ₹ 30.45 million in the six months ended September 30, 2021; interest cost on lease liabilities was ₹ 7.21 million in the six months ended September 30, 2021; and interest on lease liabilities capitalised during the period was ₹ (4.70) million in the six months ended September 30, 2021.

Other Expenses

Other expenses was ₹ 914.59 million in the six months ended September 30, 2021, primarily due to power and fuel expenses, which was ₹ 239.39 million in the six months ended September 30, 2021, job work charges, which was ₹ 58.71 million in the six months ended September 30, 2021; Repair and maintenance (other), which was ₹ 4.08 million in the six months ended September 30, 2021; advertisement expenses, which was ₹ 81.17 million in the six months ended September 30, 2021; sales promotion expenses, which was ₹ 20.58 million in the six months ended September 30, 2021; freight and forwarding charges, which was ₹ 296.24 million in the six months ended September 30, 2021; legal and professional charges, which was ₹ 33.58 million in the six months ended September 30, 2021; travelling expenses, which was ₹ 26.40 million in the six months ended September 30, 2021; and miscellaneous expenses, which was ₹ 29.17 million in the six months ended September 30, 2021.

Profit before tax

For the reasons discussed above, profit before tax was ₹ 557.78 million in the six months ended September 30, 2021.

Tax expenses

Current tax was ₹ 149.81 million in the six months ended September 30, 2021. Deferred tax credit was ₹ 1.33 million in the six months ended September 30, 2021. As a result, total tax expense amounted to ₹ 148.48 million in the six months ended September 30, 2021.

Profit after tax

For the various reasons discussed above, we recorded a profit after tax for the period of \ge 409.30 million in the six months ended September 30, 2021.

Total comprehensive income

Total comprehensive income was ₹ 416.78 million in the six months ended September 30, 2021.

Earnings before Interest, Taxes, Depreciation and Amortization (EBITDA)

EBITDA was ₹ 716.72 million in the six months ended September 30, 2021, while EBITDA margin (EBITDA as a percentage of our revenue from operations) was 9.29% in the six months ended September 30, 2021.

RESULTS OF OPERATIONS FOR FISCALS 2019, 2020 and 2021

The following table sets forth certain information with respect to our results of operations on a consolidated basis for Fiscal 2019, 2020 and 2021:

	Fiscal					
Particulars	2019		2020		2021	
1 at ticulars	(₹ million)	Percentage of	(₹ million) Percentage of		(₹ million)	Percentage of
	(X IIIIIIIIII)	total income	(X IIIIIIIIII)	total income	(X IIIIIIIIII)	total income
Revenue						
Revenue from operations	9,013.62	98.98%	10,745.51	99.23%	13,107.49	99.13%
Other income	92.84	1.02%	83.50	0.77%	114.63	0.87%
Total Income	9,106.46	100.00%	10,829.01	100.00%	13,222.12	100.00%
Expenses						
Cost of materials consumed	6,279.67	68.96%	7,208.37	66.57%	9,092.57	68.77%
Purchase of stock-in-trade	187.78	2.06%	227.42	2.10%	311.55	2.36%
Changes in inventories of	(24.11)	(0.26)%	13.37	0.12%	(35.17)	(0.27)%
finished goods	(24.11)	(0.20)76	13.37	0.1270	, ,	(0.27)70
Employee benefits expense	549.81	6.04%	646.13	5.97%	698.75	5.28%
Depreciation, amortization and	227.53	2.50%	341.95	3.16%	331.20	2.50%
impairment expense	221.33	2.3076	341.93	3.1070	331.20	2.3070
Finance costs	39.46	0.43%	51.14	0.47%	29.95	0.23%
Other expenses	1,087.76	11.94%	1,704.22	15.74%	1,592.14	12.04%
Total expenses	8,347.90	91.67%	10,192.60	94.12%	12,020.99	90.92%
Profit before tax	758.56	8.33%	636.41	5.88%	1,201.13	9.08%
Tax expense						
Current tax	180.86	1.99%	155.21	1.43%	309.75	2.34%
Deferred tax charge / (credit)	66.79	0.73%	(82.51)	(0.76)%	(11.98)	(0.09)%
Tax expenses of earlier year	1.62	0.02%	-	-	-	-
Profit after tax	509.29	5.59%	563.71	5.21%	903.36	6.83%
Other comprehensive income						
Items that will not be reclassifie	d to profit or l	oss				
Net (loss) / gain on equity						
instrument through other	(0.15)	0.00%	132.49	1.22%	(113.43)	(0.86)%
comprehensive income						
Remeasurement (loss) on	(9.55)	(0.10)%	(13.75)	(0.13)%	(4.99)	(0.04)%
defined benefit plans	(9.55)	(0.10)78	(13.73)	(0.13)70	(4.99)	(0.04)/0
Income tax benefit / (charge)						
relating to items that will not be	3.39	0.04%	(30.43)	(0.28)%	29.81	0.23%
reclassified to profit or loss						
Items that will be reclassified to	profit or loss					
Exchange difference on	_	_	(0.05)	(0.00)%	0.94	0.01%
translation of foreign operations	_	-	(0.03)	(0.00)70	0.94	0.0170
Income tax (charge) / benefit	_]				_
relating to items that will not be	-	-	0.01	0.00%	(0.24)	(0.00)%
reclassified to profit and loss						
Total other comprehensive (loss)	(6.31)	(0.07)%	88.27	0.82%	(87.91)	(0.66)%
/ income for the year (net of tax)	(0.51)	(0.07)/0	00.27	0.0270	(07.71)	(0.00)/0
	1	,		,		1
Total comprehensive income	502.98	5.52%	651.98	6.02%	815.45	6.17%

FISCAL 2021 COMPARED TO FISCAL 2020

Key Developments

• Acquisition of controlling stake in Petunt Food Processors Private Limited in February 2021 located at Tumakuru (Tumkur) (Karnataka) to increase our market penetration in south India.

 Commencement of manufacturing facility in Guwahati (Assam) to effectively manage the supply of western snacks and namkeen products specifically in north-east market.

Income

Total income increased by 22.10% from ₹ 10,829.01 million in Fiscal 2020 to ₹ 13,222.12 million in Fiscal 2021, primarily due to increase in volume and realisation of products.

Revenue from Operations

Revenue from operations increased by 21.98%, from ₹ 10,745.51 million in Fiscal 2020 to ₹ 13,107.49 million in Fiscal 2021. Sale of food products (finished goods) increased by 21.67%, from ₹ 10,476.77 million in Fiscal 2020 to ₹ 12,746.61 million in Fiscal 2021 on account of increase in volume and realisation of products, in particular, bhujia, namkeen, papad, western snacks and packaged sweets and sale of food products (traded goods) increased by 31.61%, from ₹ 245.03 million in Fiscal 2020 to ₹ 322.49 million in Fiscal 2021 on account of increase in volume and realisation of products, in particular increase in sale of western snacks. Sale of service was ₹ 12.47 million in Fiscal 2021, on account of job work service provided by our subsidiary to various customers which was acquired by us in February 2021. Other operating income consisted of scrap sales which increased by 37.86%, from ₹ 10.57 million in Fiscal 2020 to ₹ 14.57 million in Fiscal 2021, consultancy income which was ₹ 0.04 million in Fiscal 2021. It was marginally offset by export benefits which decreased by 13.91%, from ₹ 13.14 million in Fiscal 2020 to ₹ 11.31 million in Fiscal 2021.

Our revenue from sale of food products (or sale of food products, less adjustments for refund liabilities and discounts and rebates) increased by 21.89%, from ₹ 10,721.80 million in Fiscal 2020 to ₹ 13,069.10 million in Fiscal 2021.

Other Income

Other income increased by 37.28%, from ₹83.50 million in Fiscal 2020 to ₹114.63 million in Fiscal 2021 majorly on account of write back of liability pertaining to post-employment benefits, interest income on loans which increased by 54.19%, from ₹3.56 million in Fiscal 2020 to ₹5.49 million in Fiscal 2021 on account of additional loan extended by us to one of our Group Companies as compared to previous year. Other non-operating income included liabilities written back to the extent no longer required, which increased by 5,549.97%, from ₹ 0.66 million in Fiscal 2020 to ₹ 37.55 million in Fiscal 2021 on account of write back of liability pertaining to post-employment benefits. This was partially offset by a decrease in interest income on bank deposits by 11.18%, from ₹ 71.03 million in Fiscal 2020 to ₹ 63.09 million in Fiscal 2021 on account of decrease in interest rate by the banks and a decrease in foreign exchange fluctuation gain (net) by 78.62%, from ₹ 6.93 million in Fiscal 2020 to ₹ 1.48 million in Fiscal 2021

Expenses

Total expenses increased by 17.94% from ₹ 10,192.60 million in Fiscal 2020 to ₹ 12,020.99 million in Fiscal 2021, primarily due to increase in cost of material consumed, consisting primarily of raw ingredients we use to make our products and the materials we consume in packaging our products.

Cost of Materials Consumed

Cost of materials consumed increased by 26.14% from ₹ 7,208.37 million in Fiscal 2020 to ₹ 9,092.57 million in Fiscal 2021, primarily due to increase in business volume and prices of raw ingredients and packing materials. In particular, increase in the cost of palm oil due to Malaysian diplomatic issues and increase in prices of pulses.

Purchase of stock-in-trade

Purchase of stock-in-trade increased by 36.99% from ₹ 227.42 million in Fiscal 2020 to ₹ 311.55 million in Fiscal 2021, primarily due to increase in business volume and prices of traded goods, particularly in our western snacks purchase from contract manufacturers.

Changes in inventories of finished goods

Changes in inventories of finished goods decreased by 363.13% from ₹ 13.37 million in Fiscal 2020 to ₹ (35.17) million in Fiscal 2021, primarily due to increase in closing stock in Fiscal 2021 as a result of an increase in the volume of products sold.

Employee benefits expense

Employee benefit expenses increased marginally by 8.14% from ₹ 646.13 million in Fiscal 2020 to ₹ 698.75 million in Fiscal 2021, primarily due to an increase in salaries, wages, bonus and other allowance, by 5.51% from ₹ 584.35 million in Fiscal 2020 to ₹ 616.57 million in Fiscal 2021, primarily due to an increase in the number of employees together with annual increments in the salaries paid to our employees, a corresponding increase in contribution to provident and other funds by 15.22% from ₹ 31.33 million in Fiscal 2020 to ₹ 36.10 million in Fiscal 2021, an increase in gratuity expense by 43.76% from ₹ 16.28 million in Fiscal 2020 to ₹ 23.40 million in Fiscal 2021 and an increase in the number of employees and corresponding staff welfare expenses, 60.11% from ₹ 14.17 million in Fiscal 2020 to ₹ 22.68 million in Fiscal 2021.

Depreciation, amortisation and impairment expenses

Depreciation, amortisation and impairment expenses decreased marginally by 3.15% from ₹ 341.95 million in Fiscal 2020 to ₹ 331.20 million in Fiscal 2021, primarily due to a decrease in depreciation of investment property, from ₹ 0.27 million in Fiscal 2020 to nil in Fiscal 2021, a decrease in amortisation of right-of-use assets by 59.64% from ₹ 14.24 million in Fiscal 2020 to ₹ 5.75 million in Fiscal 2021and a decrease in impairment of property, plant and equipment, by 62.12% from ₹ 29.70 million in Fiscal 2020 to ₹ 11.25 million in Fiscal 2021, due to significant impairment of rooftop solar plant in Fiscal 2020.

This is partially offset by an increase in depreciation of property, plant and equipment, by 5.10% from ₹ 295.37 million in Fiscal 2020 to ₹ 310.44 million in Fiscal 2021, due to additions in property, plant and equipment and an increase in amortisation of intangible assets from ₹ 2.37 million in Fiscal 2020 to ₹ 3.76 million in Fiscal 2021, due to capitalization of new ERP and DMS software.

Finance Costs

Finance costs decreased by 41.44% from ₹ 51.14 million in Fiscal 2020 to ₹ 29.95 million in Fiscal 2021 due to a decrease in interest cost on borrowings by 42.25% from ₹ 49.08 million in Fiscal 2020 to ₹ 28.34 million in Fiscal 2021 primarily on account of low utilisation of cash credit facility by us and a decrease in interest cost on lease liabilities by 27.11% from ₹ 2.05 million in Fiscal 2020 to ₹ 1.50 million in Fiscal 2021.

This is partially offset by an increase in interest cost on statutory dues, from $\stackrel{?}{\underset{?}{?}}$ 0.01 million in Fiscal 2020 to $\stackrel{?}{\underset{?}{?}}$ 0.11 million in Fiscal 2021.

Other Expenses

Other expenses decreased by 6.58% from ₹ 1,704.22 million in Fiscal 2020 to ₹ 1,592.14 million in Fiscal 2021, resulting from a decrease in job work charges, by 5.25% from ₹ 125.77 million in Fiscal 2020 to ₹ 119.17 million in Fiscal 2021 primarily on account of decrease in production of handmade papad in Fiscal 2021; store and spares consumed, by 6.99% from ₹ 60.09 million in Fiscal 2020 to ₹ 55.89 million in Fiscal 2021; advertisement expenses, by 16.70% from ₹ 367.82 million in Fiscal 2020 to ₹ 306.38 million in Fiscal 2021 primarily on account of one time fixed expenses incurred on production of advertisement films and signing fees of our brand ambassador for advertisement in Fiscal 2020; freight and forwarding charges, by 9.66% from ₹ 424.22 million in Fiscal 2020 to ₹ 383.22 million in Fiscal 2021 primarily on account of change in freight plans from freight paid to ex-factory for few months in Fiscal 2021; License / membership and trade mark expenses decreased by 65.23% from ₹ 6.50 million in Fiscal 2020 to ₹ 2.26 million in Fiscal 2021. loss on sales of property, plant and equipment by 87.67% from ₹ 6.12 million in Fiscal 2020 to ₹ 0.75 million in Fiscal 2021; and fair value adjustment on investment, by 51.88% from ₹ 23.90 million in Fiscal 2020 to ₹ 11.50 million in Fiscal 2021.

These decreases were partly offset by an increase in power and fuel, by 4.02% from ₹ 343.38 million in Fiscal 2020 to ₹ 357.18 million in Fiscal 2021 primarily on account of increase in production of food products; brokerage and commission by 13.94% from ₹ 8.14 million in Fiscal 2020 to ₹ 9.28 million in Fiscal 2021 primarily on account

of increase in business volumes; repair and maintenance of building, by 124.59% from ₹ 13.20 million in Fiscal 2020 to ₹ 29.65 million in Fiscal 2021 primarily on account of renovation activities at Bichhwal manufacturing facility; repair and maintenance of plant and machinery, by 14.36% from ₹ 28.57 million in Fiscal 2020 to ₹ 32.67 million in Fiscal 2021; legal and professional charges, by 23.15% from ₹ 22.15 million in Fiscal 2020 to ₹ 27.27 million in Fiscal 2021; provision for doubtful debts / advances, by 187.41% from ₹ 1.83 million in Fiscal 2020 to ₹ 5.25 million in Fiscal 2021; and miscellaneous expenses, by 38.32% from ₹ 46.40 million in Fiscal 2020 to ₹ 64.17 million in Fiscal 2021.

Profit Before Tax

For the reasons discussed above, profit before tax was ₹ 1,201.13 million in Fiscal 2021 compared to ₹ 636.41 million in Fiscal 2020.

Tax Expenses

Current tax increased from ₹ 155.21 million in Fiscal 2020 compared to ₹ 309.75 million in Fiscal 2021. Deferred tax credit decreased from ₹ (82.51) million in Fiscal 2020 compared to ₹ (11.98) million in Fiscal 2021.

Profit After Tax

For the various reasons discussed above, we recorded a profit after tax for the year of ₹ 903.36 million in Fiscal 2021 compared to ₹ 563.71 million in Fiscal 2020.

Total Comprehensive Income

Total comprehensive income for the year was ₹ 815.45 million in Fiscal 2021 compared to ₹ 651.98 million in Fiscal 2020.

Earnings before Interest, Taxes, Depreciation and Amortization (EBITDA)

EBITDA was ₹ 1,447.65 million in Fiscal 2021 compared to ₹ 946.00 million in Fiscal 2020, while EBITDA margin (EBITDA as a percentage of our revenue from operations) was 11.04% in Fiscal 2021 compared to 8.80% in Fiscal 2020.

FISCAL 2020 COMPARED TO FISCAL 2019

Key Developments

• We appointed Mr. Amitabh Bachchan as our brand ambassador.

Income

Total income increased by 18.92% from ₹ 9,106.46 million in Fiscal 2019 to ₹ 10,829.01 million in Fiscal 2020, primarily due to an increase in revenue from operations, partially offset by a decrease in other income.

Revenue from Operations

Revenue from operations increased by 19.21%, from ₹ 9,013.62 million in Fiscal 2019 to ₹ 10,745.51 million in Fiscal 2020. Sale of food products (finished goods) increased by 18.91%, from ₹ 8,810.57 million in Fiscal 2019 to ₹ 10,476.77 million in Fiscal 2020 on account of increase in volume and realisation of products, and sale of food products (traded goods) increased by 43.92%, from ₹ 170.25 million in Fiscal 2019 to ₹ 245.03 million in Fiscal 2020 on account of increase in volume and realisation of products. Other operating income consisted of scrap sales which decreased by 23.39%, from ₹ 13.79 million in Fiscal 2019 to ₹ 10.57 million in Fiscal 2020, and export benefits which decreased by 30.88%, from ₹ 19.01 million in Fiscal 2019 to ₹ 13.14 million in Fiscal 2020.

Our revenue from sale of food products (or sale of food products, less adjustments for refund liabilities and discounts and rebates) increased by 19.39%, from ₹ 8,980.82 million in Fiscal 2019 to ₹ 10,721.80 million in Fiscal 2020.

Other Income

Other income decreased by 10.06%, from ₹ 92.84 million in Fiscal 2019 to ₹ 83.50 million in Fiscal 2020 on account of a significant decrease in other non-operating income. Liabilities written back to the extent no longer required decreased significantly by 73.29%, from ₹ 2.49 million in Fiscal 2019 to ₹ 0.66 million in Fiscal 2020, a decrease in foreign exchange fluctuation gain (net) by 32.60%, from ₹ 10.28 million in Fiscal 2019, to ₹ 6.93 million in Fiscal 2020, a decrease in solar income from ₹ 3.95 million in Fiscal 2019 to nil in Fiscal 2020, and a decrease in gain on sale of renewable energy certificate by 91.24%, from ₹ 12.55 million in Fiscal 2019 to ₹ 1.10 million in Fiscal 2020.

This was partially offset by an increase in interest income on bank deposits, which increased by 12.13%, from ₹ 63.35 million in Fiscal 2019 to ₹ 71.03 million in Fiscal 2020 on account of interest earned for the full financial year in Fiscal 2020 as compared to Fiscal 2019 where majorly deposits were done by end of first quarter and interest income on loans which increased from nil in Fiscal 2019 to ₹ 3.56 million in Fiscal 2020 on account of interest bearing loan provided to an entity in Fiscal 2020.

Expenses

Total expenses increased by 22.10% from ₹ 8,347.90 million in Fiscal 2019 to ₹ 10,192.60 million in Fiscal 2020, primarily due to increase in cost of material consumed, employee benefit expenses, advertisement expenses and freight expenses.

Cost of Materials Consumed

Cost of materials consumed increased by 14.79% from ₹ 6,279.67 million in Fiscal 2019 to ₹ 7,208.37 million in Fiscal 2020, primarily due to increase in production.

Purchase of stock-in-trade

Purchase of stock-in-trade increased by 21.11% from ₹ 187.78 million in Fiscal 2019 to ₹ 227.42 million in Fiscal 2020, primarily due to increase in business volume and prices of traded goods, particularly in our western snacks purchase from contract manufacturers.

Changes in inventories of finished goods

Changes in inventories of finished goods increased by 155.44% from ₹ (24.11) million in Fiscal 2019 to ₹ 13.37 million in Fiscal 2020, primarily due to higher inventory levels at the starting in Fiscal 2020.

Employee benefits expense

Employee benefit expenses increased by 17.52% from ₹ 549.81 million in Fiscal 2019 to ₹ 646.13 million in Fiscal 2020, primarily due to an increase in salaries, wages, bonus and other allowance, by 15.72% from ₹ 504.96 million in Fiscal 2019 to ₹ 584.35 million in Fiscal 2020, primarily on account of increase in the number of employees together with annual increments in the salaries paid to our employees, a corresponding increase in contribution to provident and other funds by 34.92% from ₹ 23.22 million in Fiscal 2019 to ₹ 31.33 million in Fiscal 2020, an increase in gratuity expense by 81.83% from ₹ 8.95 million in Fiscal 2019 to ₹ 16.28 million in Fiscal 2020 due to increase in the number of employees and an increase in corresponding and staff welfare expenses, by 11.74% from ₹ 12.68 million in Fiscal 2019 to ₹ 14.17 million in Fiscal 2020.

Depreciation, amortisation and impairment expense

Depreciation, amortisation and impairment expense increased by 50.29% from ₹ 227.53 million in Fiscal 2019 to ₹ 341.95 million in Fiscal 2020, primarily due to an increase in depreciation of property, plant and equipment by 33.92% from ₹ 220.56 million in Fiscal 2019 to ₹ 295.37 million in Fiscal 2020, an increase in amortisation of right-of-use assets by 218.91% from ₹ 4.47 million in Fiscal 2019 to ₹ 14.24 million in Fiscal 2020, due to transition impact of Ind AS 116 which was taken in Fiscal 2019 as mentioned in the Restated Financial Statements, a marginal increase in amortisation of intangible assets, by 8.72% from ₹ 2.18 million in Fiscal 2019 to ₹ 2.37 million in Fiscal 2020, and an increase in impairment of property, plant and equipment from nil in Fiscal 2019 to ₹ 29.70 million in Fiscal 2020 due to impairment of rooftop solar plant.

This is partially offset by a decrease in depreciation of investment property, by 15.72% from ₹ 0.32 million in Fiscal 2019 to ₹ 0.27 million in Fiscal 2020.

Finance Costs

Finance costs increased by 29.61% from ₹ 39.46 million in Fiscal 2019 to ₹ 51.14 million in Fiscal 2020 due to an increase in interest cost on borrowings by 30.00% from ₹ 37.76 million in Fiscal 2019 to ₹ 49.08 million in Fiscal 2020 primarily on account of capitalisation of interest in Fiscal 2019 for borrowings taken for capital expenditure and an increase in interest cost on lease liabilities, by 40.68% from ₹ 1.46 million in Fiscal 2019 to ₹ 2.05 million in Fiscal 2020.

This is partially offset by a decrease in interest cost on statutory dues, by 96.17% from ₹ 0.24 million in Fiscal 2019 to ₹ 0.01 million in Fiscal 2020.

Other Expenses

Other expenses increased by 56.67% from ₹ 1,087.76 million in Fiscal 2019 to ₹ 1,704.22 million in Fiscal 2020, resulting from an increase in power and fuel by 7.86% from ₹ 318.35 million in Fiscal 2019 to ₹ 343.38 million in Fiscal 2020 primarily on account of increase in volume of our products; job work charges by 6.27% from ₹ 118.35 million in Fiscal 2019 to ₹ 125.77 million in Fiscal 2020 primarily on account of increase in business volume of papad; stores and spares consumed by 509.82% from ₹ 9.85 million in Fiscal 2019 to ₹ 60.09 million in Fiscal 2020 as major capital expenditure and installation of a new manufacturing facility was completed till Fiscal 2019; repair and maintenance of building by 61.81% from ₹ 8.16 million in Fiscal 2019 to ₹ 13.20 million in Fiscal 2020 primarily on account of refurbishment of old manufacturing facilities; repair and maintenance of plant and machinery by 105.74% from ₹ 13.89 million in Fiscal 2019 to ₹ 28.57 million in Fiscal 2020 as major capital expenditure and installation of a new manufacturing facility was completed till Fiscal 2019; advertisement expenses by 152.96% from ₹ 145.41 million in Fiscal 2019 to ₹ 367.82 million in Fiscal 2020 primarily on account of new campaign started with Amitabh Bachchan in Fiscal 2020; sales promotion expenses by 29.33% from ₹ 89.45 million in Fiscal 2019 to ₹ 115.68 million in Fiscal 2020 primarily on account of increase in focussed activities to promote the sales; freight and forwarding charges by 95.82% from ₹ 216.64 million in Fiscal 2019 to ₹ 424.22 million in Fiscal 2020 primarily on account of change in freight plans from ex-factory to freight paid in Fiscal 2020 in a phased manner; rates and taxes by 38.14% from ₹ 16.46 million in Fiscal 2019 to ₹ 22.73 million in Fiscal 2020; legal and professional charges by 108.02% from ₹ 10.65 million in Fiscal 2019 to ₹ 22.15 million in Fiscal 2020; payment to auditors by 270.00% from ₹ 1.00 million in Fiscal 2019 to ₹ 3.70 million in Fiscal 2020; loss on sales of property, plant and equipments by 1,049.73% from ₹ 0.53 million in Fiscal 2019 to ₹ 6.12 million in Fiscal 2020; fair value adjustment on investment from nil in Fiscal 2019 to ₹ 23.90 million in Fiscal 2020 primarily; and miscellaneous expenses increased by 17.96% from ₹ 39.33 million in Fiscal 2019 to ₹ 46.40 million in Fiscal 2020.

These increases were partly offset by a decrease in rent, by 53.89% from ₹ 18.59 million in Fiscal 2019 to ₹ 8.57 million in Fiscal 2020 primarily on account of closure of certain rental locations; bad debts / advances written off, by 86.23% from ₹ 13.59 million in Fiscal 2019 to ₹ 1.87 million in Fiscal 2020 primarily; and property, plant and equipment written off, from ₹ 1.12 million in Fiscal 2019 to nil in Fiscal 2020.

Profit Before Tax

For the reasons discussed above, profit before tax was ₹ 636.41 million in Fiscal 2020 compared to ₹ 758.56 million in Fiscal 2019.

Tax Expenses

Current tax decreased from ₹ 180.86 million in Fiscal 2019 compared to ₹ 155.21 million in Fiscal 2020. Deferred tax also decreased from ₹ 66.79 million in Fiscal 2019 compared to ₹ (82.51) million in Fiscal 2020.

Profit After Tax

For the various reasons discussed above, we recorded a profit after tax of ₹ 563.71 million in the Fiscal 2020 compared to ₹ 509.29 million in Fiscal 2019.

Total Comprehensive income

Total comprehensive income for the year was ₹ 651.98 million in Fiscal 2020 compared to ₹ 502.98 million in Fiscal 2019.

Earnings before Interest, Taxes, Depreciation and Amortization (EBITDA)

EBITDA was ₹ 946.00 million in Fiscal 2020 compared to ₹ 932.71 million in Fiscal 2019, while EBITDA margin (EBITDA as a percentage of our revenue from operations) was 8.80% in Fiscal 2020 compared to 10.35% in Fiscal 2019.

LIQUIDITY AND CAPITAL RESOURCES

We have historically financed the expansion of our business and operations primarily through debt financing, equity funding and funds generated from our operations. From time to time, we may obtain loan facilities to finance our short term working capital requirements.

CASH FLOWS

The following table sets forth certain information relating to our cash flows in the periods indicated:

Fiscal			Six months ended	
Particulars	2019	2020	2021	September 30, 2021
	(₹ million)			
Net cash generated from operating activities	687.05	546.59	1,219.86	113.99
Net cash used in investing activities	(915.11)	(575.15)	(1,188.69)	(1,595.55)
Net Cash (Used In)/ Generated From Financing Activities	397.57	(314.59)	(90.64)	1,696.72
Net increase/(decrease) in cash and cash equivalents	169.51	(343.15)	(59.47)	215.16
Opening Cash and cash equivalents	2.91	172.42	(170.72)	(229.26)
Closing Cash and cash equivalents	172.42	(170.73)	(229.26)	(14.10)

Operating Activities

Six months ended September 30, 2021

In the six months ended September 30, 2021, net cash generated from operating activities was ₹ 113.99 million. Net profit before tax was ₹ 557.78 million in the six months ended September 30, 2021. Primary adjustments consisted of depreciation, amortization and impairment expense of ₹ 179.81 million; foreign exchange loss, net of ₹ 1.03 million; finance cost of ₹ 33.12 million; provision for doubtful debts of ₹ 0.99 million; bad debts / advances written off of ₹ 1.62 million; security deposit written off of ₹ 2.00 million; amortisation of security deposit of ₹ 0.50 million; provision for slow moving inventory of ₹ 4.50 million; and provision for refund liabilities of ₹ 3.86 million. This was partially offset by gain on lease modification of ₹ 1.22 million; interest income of ₹ 32.85 million; liabilities written back to the extent no longer required of ₹ 15.21 million; amortisation of deferred grant income of ₹ 1.50 million; fair value adjustment on investment of ₹ 2.66 million; interest income on security deposit of ₹ 0.42 million; and gain on sale of property, plant and equipments (net) of ₹ 0.12 million.

Operating profit before working capital changes was ₹ 731.23 million in the six months ended September 30, 2021. The main working capital adjustments in the six months ended September 30, 2021, included increase in trade receivables of ₹ 374.83 million; increase in loans of ₹ 38.41 million; increase in other current assets of ₹ 42.49 million; increase in inventories of ₹ 275.33 million; increase in other non-current assets of ₹ 20.11 million; and increase in provisions of ₹ 20.16 million. This was partially offset by decrease in other current financial assets of ₹ 0.13 million; decrease in other non-current financial assets of ₹ 1.62 million; increase in trade payables of ₹ 234.38 million; increase in other current financial liabilities of ₹ 45.16 million; and increase in other current

liabilities of ₹ 34.12 million. Cash generated from operations in the six months ended September 30, 2021 amounted to ₹ 315.63 million. Tax paid amounted to ₹ 201.64 million.

Fiscal 2021

In Fiscal 2021, net cash generated from operating activities was ₹ 1,219.86 million. Net profit before tax was ₹ 1,201.13 million in Fiscal 2021. Adjustments primarily consisted of depreciation, amortization and impairment expense of ₹ 331.20 million; finance costs of ₹ 29.95 million; fair value adjustment on investment of ₹ 11.36 million; provision for doubtful debts of ₹ 5.25 million; bad debts/ advances written off of ₹ 0.46 million' amortisation of security deposit of ₹ 0.42 million; provision for slow moving inventory of ₹ 11.30 million; provision for refund liabilities of ₹ 5.32 million; and loss on sale of property, plants and equipments of ₹ 0.75 million. This was partially offset by foreign exchange gain of ₹ 1.48 million, gain on lease modification of ₹ 0.44 million, interest income of ₹ 68.65 million; liabilities written back to the extent no longer required of ₹ 42.14 million; amortisation of deferred grant income of ₹ 0.26 million; and interest income on security deposit of ₹ 1.51 million.

Operating profit before working capital changes was ₹ 1,482.66 million in Fiscal 2021. The main working capital adjustments in Fiscal 2021, included decrease in loans of ₹ 47.92 million; decrease in other current financial assets of ₹ 10.57 million; increase in trade payables of ₹ 266.86 million and increase in other current financial liabilities of ₹ 39.45 million. This was partially offset by an increase in trade receivables of ₹ 51.67 million; increase in other current assets of ₹ 101.28 million; increase in inventories of ₹ 212.76 million; increase in other non-current financial assets of ₹ 19.68 million; increase in other non-current assets of ₹ 26.93 million; decrease in other current liabilities of ₹ 15.76 million, and decrease in provisions of ₹ 26.89 million. Cash generated from operations in Fiscal 2021 amounted to ₹ 1,392.49 million. Tax paid amounted to ₹ 172.63 million.

Fiscal 2020

In Fiscal 2020, net cash generated from operating activities was ₹ 546.59 million. Net profit before tax was ₹ 636.41 million in Fiscal 2020. Adjustments primarily consisted of depreciation, amortization and impairment expense of ₹ 341.95 million; finance costs of ₹ 51.14 million; fair value adjustment on investment of ₹ 23.90 million; provision for doubtful debts of ₹ 1.83 million; bad debts/advances written off of ₹ 1.87 million; provision for slow moving inventory of ₹ 1.12 million; loss due to fire of ₹ 2.47 million; and loss on sale of property, plant and equipments (net) of ₹ 6.12 million. This was partially offset by foreign exchange gain, net of ₹ 6.93 million; interest income of ₹ 74.59 million; liabilities written back to the extent no longer required of ₹ 0.66 million; and interest income on security deposit of ₹ 0.22 million.

Operating profit before working capital changes was ₹ 984.41 million in Fiscal 2020. The main working capital adjustments in Fiscal 2020, included increase in trade receivables of ₹ 24.12 million; increase in loans of ₹ 60.15 million; increase in other current financial assets of ₹ 79.92 million; increase in other current assets of ₹ 22.61 million; increase in other non-current assets of ₹ 80.50 million; decrease in trade payables of ₹ 149.56 million; and decrease in other current financial liabilities of ₹ 20.17 million. This was partially offset by a decrease in inventories of ₹ 17.30 million; decrease in other non-current financial assets of ₹ 34.84 million; increase in other current liabilities of ₹ 53.81 million; and increase in provisions of ₹ 10.12 million. Cash generated from operations in Fiscal 2020 amounted to ₹ 663.45 million. Tax paid amounted to ₹ 116.86 million.

Fiscal 2019

In Fiscal 2019, net cash from operations was ₹ 687.05 million. Profit before tax was ₹ 758.56 million in Fiscal 2019. Adjustments primarily consisted of depreciation, amortization and impairment expense of ₹ 227.53 million; finance costs of ₹ 39.46 million; provision for doubtful debts of ₹ 5.83 million; bad debts/advances written off of ₹ 13.59 million; property, plant and equipment written off of ₹ 1.12 million; provision for slow moving inventory of ₹ 0.93 million; and loss on sale of property, plant and equipments of ₹ 0.53 million. This was partially offset by foreign exchange gain, net of ₹ 10.28 million; interest income of ₹ 63.35 million; liabilities written back to the extent no longer required of ₹ 2.49 million; and interest income on security deposit of ₹ 0.22 million.

Operating profit before working capital changes was ₹ 971.21 million in Fiscal 2019. The main working capital adjustments in Fiscal 2019, included an increase in trade receivables of ₹ 56.07 million; increase in other current financial assets of ₹ 18.20 million; increase in other current assets of ₹ 28.01 million; increase in inventories of ₹ 69.44 million; increase in other non-current financial assets of ₹ 7.53 million; increase in other non-current assets of ₹ 3.90 million; decrease in other current financial liabilities of ₹ 68.12 million; decrease in other current

Investing Activities

Six months ended September 30, 2021

Net cash used in investing activities was ₹ 1,595.55 million in the six months ended September 30, 2021, primarily on account of purchase of property, plant and equipments of ₹ 513.08 million, investments in deposits of ₹ 732.38 million, and investment in other instruments of ₹ 397.50 million, which was marginally offset by sale of property, plant and equipments of ₹ 4.27 million, and interest received of ₹ 43.14 million.

Fiscal 2021

Net cash used in investing activities was ₹ 1,188.69 million in Fiscal 2021, primarily on account of purchase of property, plant and equipments of ₹ 744.33 million, investment in deposits of ₹ 119.80 million and investment in other instruments of ₹ 448.30 million, which was marginally offset by consideration paid (net of cash acquired) on business combination of ₹ 32.81 million, sale of investment of ₹ 0.55 million, sale of property, plant and equipments of ₹ 6.90 million, and interest received of ₹ 83.47 million.

Fiscal 2020

Net cash used in investing activities was ₹ 575.15 million in Fiscal 2021, primarily on account of purchase of property, plant and equipments of ₹ 411.05 million, investment in deposits of ₹ 18.08 million and investment in other instruments of ₹ 226.50 million, which was partially offset by sale of property, plant and equipments of ₹ 5.67 million, and interest received of ₹ 74.81 million.

Fiscal 2019

Financing Activities

Six months ended September 30, 2021

Net cash generated from financing activities was ₹ 1,696.72 million in the six months ended September 30, 2021, primarily on account of proceed from issue of shares (including security premium) of ₹ 1,500.00 million, net change in cash credit of ₹ 83.81 million and proceeds from borrowings of ₹ 238.85 million. This was marginally offset by issue expenses of ₹ 0.75 million; repayments of borrowings of ₹ 83.98 million, principal paid on lease liabilities of ₹ 8.55 million, interest paid of ₹ 30.15 million and interest paid on lease liabilities of ₹ 2.51 million.

Fiscal 2021

Net cash used in financing activities was ₹ 90.64 million in Fiscal 2021, primarily on account of repayments of borrowings of ₹ 234.51 million; dividend paid of ₹ 48.63 million; principal paid on lease liabilities of ₹ 29.97 million; interest paid of ₹ 29.17 million; and interest paid on lease liabilities of ₹ 1.50 million. This was marginally offset by proceeds from borrowings of ₹ 49.00 million, net change in cash credit of ₹ 184.25 million and grant received of ₹ 19.89 million.

Fiscal 2020

Net cash used in financing activities was ₹ 314.59 million in Fiscal 2020, primarily on account of repayments of borrowings of ₹ 152.28 million; net change in cash credit of ₹ 56.79 million; dividend paid (including dividend distribution tax) of ₹ 58.92 million; principal paid on lease liabilities of ₹ 4.14 million; interest paid of ₹ 49.09 million; and interest paid on lease liabilities of ₹ 2.05 million. This was partially offset by proceeds from borrowings of ₹ 8.68 million.

Fiscal 2019

Net cash generated from financing activities was ₹ 397.57 million in Fiscal 2020, primarily on account of proceeds from issue of shares (including security premium) of ₹ 1,220.00 million, and proceeds from borrowings of ₹ 263.10 million. This was partially offset by issue expenses of ₹ 38.46 million; repayments of borrowings of ₹ 767.76 million; dividend paid (including dividend distribution tax) of ₹ 58.92 million, change in cash credit facility of ₹ 177.76 million; principal paid on lease liabilities of ₹ 4.63 million, interest paid of ₹ 36.54 million and interest paid on lease liabilities of ₹ 1.46 million.

INDEBTEDNESS

As of September 30, 2021, we had total borrowings (consisting of non-current borrowings and current borrowings) of ₹ 1,067.28 million. Our total debt/ equity ratio was 0.13 as of September 30, 2021. Debt consist of total borrowings including short term and long term borrowings and equity excludes non-controlling interest. For further information on our indebtedness, see "Financial Indebtedness" on page 316.

The following table sets forth certain information relating to our outstanding indebtedness as of September 30, 2021, and our repayment obligations in the periods indicated:

	As of September 30, 2021					
	Payment due by period					
Particulars	(₹ million)					
	Total	Not later than 1 year	1-3 years	3 -5 years	More than 5 years	
Non-Current Borrowings						
Term loan from bank	312.59	-	227.75	84.84	-	
Term loan from others	4.64	-	4.64	-	-	
Total Non-Current borrowings	317.23	-	232.39	84.84	-	
Current Borrowings						
Cash Credit	486.93	486.93	-	-	-	
Bank overdraft	0.79	0.79	-	-	-	
Current maturities of long term borrowings	95.33	95.33	-	-	-	
Working capital demand loan	167.00	167.00	-	-	-	
Total Current Borrowings	750.05	750.05	-	-	-	
Total Borrowings	1,067.28	750.05	232.39	84.84	-	

CONTINGENT LIABILITIES AND OFF-BALANCE SHEET ARRANGEMENTS

As of September 30, 2021, our contingent liabilities that have not been accounted for in our financial statements, were as follows:

Particulars	Amount (₹ million)
Contingent liability towards pending litigations related to disputed dues of:	
In respect of sales tax ^(a)	11.56
In respect of stamp duty charges ^(b)	5.64
In respect other legal matters ^(c)	3.24
Total	20.44

- (a) The Parent Company moved the judicature High Court of Jodhpur challenging the jurisdiction of Assistant Commissioner Commercial Taxes, Anti Evasion, Bikaner and Jaipur who had issued the notice for the levy of RVAT/CST at the rate of 12.50% on the sale of branded namkeen as against 4% charged by the Company under sale of 'Unbranded Namkeen'. The High Court granted stay on the notice relating to financial year 2006-07, 2007-08 and 2008-09.

 During the financial year 2018-19, Parent Company received notice raising Total tax and interest demand of INR 6.80 million and
 - INR 8.52 million for financial year 2007–08 and 2008-09 respectively. Out of the Total demand the Parent Company has deposited INR 5.13 million. During the year, Parent Company has made additional payment of interest liability of INR 3 million. Further, the amnesty scheme under the RVAT providing for waiver of interest and penalty has been notified wide notification no. F. 12(29) FD/Tax/2021-269 dated February 02, 2021 and Parent Company has filled application under RVAT for waiver of remaining interest liability which has been approved by the government subsequent to year end. Accordingly, the said cases are closed expect financial year 2006-07.Based on the management assessment, there is a possibility that the case may be decided in favour of the Parent Company.
- (b) There was an agreement for purchase of industrial plot E-578, E-579, F-580 to F-584 at Karni industrial area, Bikaner executed on the non-judicial stamp paper of INR 100/- and duly notarised by a notary public. It was contended by the stamping authorities that

the aforesaid document was required to be registered with sub-registrar, Bikaner. Subsequently stamping authorities issued a notice demanding of INR 3.62 million on January 09, 2017 on Company. The High Court of Jodhpur stayed the aforesaid order dated March 22, 2017 by holding the agreement pertaining to the purchase of industrial plots at Karni Industrial Area as a contingent agreement. The aforesaid plots were eventually vested with Hanuman Agrofood Private Limited. Case is pending for hearing. Based on the management assessment, there is a possibility that the case may be decided in favour of the Parent Company.

(c) Represents the best possible estimate by the Management, basis available information, about the outcome of various claims against the Parent Company by different parties under Consumer Protection Act and Food Safety and Standard Act. As the possible outflow of resources is dependent upon outcome of various legal processes. Based on the management assessment, there is a possibility that the case may be decided in favour of the Parent Company.

Others

- (1) A writ petition has been filed by the R.P.F. Commissioner, Jaipur against the order passed by the Employee's P.F. Appellate Tribunal passed in the favour of the Company before the Hon'ble High Court Rajasthan, Jaipur about the applicability of the provisions of E.P.F. Act. Further, the Parent Company has voluntarily complied with the provision of the Act with effect from June 2011 by virtue of notification number G.S.R. 1190 (E) dated December 30, 2016 issued by the Ministry of Labour and Employment. Currently, case is pending for hearing.
- (2) Parent Company had sold goods (namkeen) to M/s Matri Stores, Assam at concessional rate of tax against Form-C amounting to INR 29.64 million during the year 2011-12. CTO had made a observation vide order dated September 11, 2012 and amended order dated October 25, 2012 that Form C was not issued by authorised officer, therefore the impugned sale was not eligible for concessional rate of tax and issued demand of INR 9.13 million including interest and penalty. Parent Company then preferred an appeal before the appellate authority, CTO, Bikaner. Appellate authority sustained the demand of tax and interest but deleted the penalty of INR 4.76 million. Being aggrieved and dissatisfied by the order Parent Company again preferred an appeal before Rajasthan Tax Board, Ajmer. The Board rejected the tax and interest demand also on the basis that Form C issued was not bogus and false. Commercial tax officer, Jaipur has filed a Revision petition before High Court on September 05, 2018. During the year, Parent Company has received the protest amount of INR 2.20 million deposited against this case. Case is pending for hearing

For further information on our contingent liabilities, see "Restated Financial Statements" on page 204. Except as disclosed in the Restated Financial Statements or elsewhere in this Draft Red Herring Prospectus, there are no off-balance sheet arrangements that have or are reasonably likely to have a current or future effect on our financial condition, revenues or expenses, results of operations, liquidity, capital expenditures or capital resources that we believe are material to investors.

CONTRACTUAL OBLIGATIONS AND COMMITMENTS

We do not have any long-term commitments or material non-cancellable contractual commitments/contracts, including derivative contracts for which there were any material foreseeable losses.

The following table sets forth certain information relating to our future commitments:

	As of September 30, 2021				
	Payment due by period				
Particulars	Total	Less than 1 year	1-3 years	3-5 years	More than 5 years
	(₹ million)				
Estimated amount of contracts remaining to be executed on capital account and not provided for (net of advances)	509.61	509.61	1	-	1
Commitments under NCCCPS agreement	1	1	1	-	1
Total	509.61	509.61	-	-	-

For further information on our capital and other commitments, see "Restated Financial Statements" on page 204.

CAPITAL EXPENDITURES

In Fiscal 2019, Fiscal 2020, Fiscal 2021, and September 30, 2021, our capital expenditure towards additions to fixed assets (property, plant and equipment's and intangible assets) were ₹ 1,071.06 million, ₹ 419.72 million, ₹ 510.12 million, and ₹ 270.51 million, respectively. The following table sets forth our fixed assets for the periods indicated:

Particulars	Fiscal 2019	Fiscal 2020	Fiscal 2021	For the six months ended September 30, 2021	
		(₹ million)			
Property, plant and equipment	3,821.47	3,904.03	4,071.18	4,155.34	
Capital Work in Progress	131.31	28.83	360.77	591.90	
Total	3,952.78	3,932.86	4,431.95	4,747.24	

For further information, see "Restated Financial Statements" on page 204.

RELATED PARTY TRANSACTIONS

We enter into various transactions with related parties in the ordinary course of business. These transactions principally include sale of goods and services to entities where any of our KMPs or their relatives have control or significant influence, sale of goods to subsidiary and purchase of goods and services from related parties, dividend paid to the KMPs, investments made in the form of compulsory convertible debentures in one of our Group Companies, rent paid to KMPs, sale of property, plant and equipments assets to KMPs, loan taken from related parties and loan repaid related parties, employee advance to related parties, employee advance received back from related parties, remuneration paid to KMPs, expenses incurred on behalf of related party and guarantees given to lenders against borrowings.

In Fiscal 2019, 2020 and 2021 and in the six months ended September 30, 2021, the aggregate amount of such related party transactions was ₹ 518.36 million, ₹ 684.74 million, ₹ 1,427.90 million, and ₹ 785.52 million respectively. The percentage of the aggregate value of such related party transactions to our revenue from operations in Fiscal 2019, 2020 and 2021 and in the six months ended September 30, 2021 was 5.75%, 6.37%, 10.89% and 10.18%, respectively.

For further information relating to our related party transactions, see "Restated Financial Statements – Note 36" on page 253.

AUDITOR'S OBSERVATIONS

Our Statutory Auditors have included certain emphasis of matters in their examination report:

For the six months ended September 30, 2021

"Attention is invited to Note 45 to the Special Purpose Interim Consolidated Financial Statements which states that the Management of the Group has made an assessment of the impact of COVID-19 on the Group's operations, financial performance and position as at and for the six months ended September 30, 2021 and has concluded that there is no impact which is required to be recognised in the Special Purpose Interim Consolidated Financial Statements".

For the year ended March 31, 2021

"Attention is invited to Note 45 to the Audited Consolidated Financial Statements which states that the Management of the Group has made an assessment of the impact of COVID-19 on the Group's operations, financial performance and position as at and for the year ended March 31, 2021 and has concluded that there is no impact which is required to be recognised in the Consolidated Financial Statements".

For the year ended March 31, 2020

"Attention is invited to Note 46 to the Audited Consolidated Financial Statements which states that the Management of the Group has made an assessment of the impact of COVID-19 on the Group's operations, financial performance and position as at and for the year ended March 31, 2020 and has concluded that there is no impact which is required to be recognised in the Consolidated Financial Statements."

For the year ended March 31, 2019

"Attention is invited to Note 16 to the Audited Standalone Financial Statements regarding Insurance Claim Receivable in respect of loss damaging property, plant and equipment and also inventory due to fire which

occurred on July 09, 2018 in the Company plant located at Karni Industrial area resulting in loss amounting to INR 17.26 million. These assets are secured through insurance. The Company had not lodged the claim regarding loss till March 31, 2019 and got settled in subsequent year." The above Emphasis of Matter did not give rise to any modification."

QUANTITATIVE AND QUALITATIVE DISCLOSURES ABOUT MARKET RISK

The Company's activities expose it to market risk, liquidity risk and credit risk. The Company's board of directors has overall responsibility for the establishment and oversight of the Company's risk management framework.

Market Risk

Market risk is the risk that the fair value of future cash flows of a financial instrument will fluctuate because of changes in market prices. Market risk comprises three types of risk: currency risk, interest rate risk and other price risk. Financial instruments affected by market risk include loans, borrowings, term deposits, and investments.

(i) Foreign currency risk

Our Group has limited international transactions and thus its exposure to foreign exchange risk arising from its operating activities (revenue and purchases denominated in foreign currency) is low. Foreign exchange risk arises from future commercial transactions and recognised assets and liabilities denominated in a currency that is not our Group's functional currency. To mitigate our Group's exposure to foreign currency risk, non-INR cash flows are monitored in accordance with our Group's risk management policies.

(ii) Interest rate risk

Interest rate risk is the risk that the fair value or future cash flows of a financial instrument will fluctuate because of changes in market interest rates.

Credit Risk

Credit risk is the risk that a counterparty fails to discharge its obligation to our Group. Our Group's exposure to credit risk is influenced mainly by cash and cash equivalents, trade receivables and financial assets measured at amortised cost. Our Group continuously monitors defaults of customers and other counterparties and incorporates this information into its credit risk controls.

Liquidity Risk

Liquidity risk is the risk that our Group will encounter difficulty in meeting the obligations associated with its financial liabilities that are settled by delivering cash or another financial asset. Our Group's approach to managing liquidity is to ensure as far as possible, that it will have sufficient liquidity to meet its liabilities when they are due. Our management monitors rolling forecasts of our Group's liquidity position and cash and cash equivalents on the basis of expected cash flows. The Group takes into account the liquidity of the market in which the entity operates.

CHANGES IN ACCOUNTING POLICIES

There have been no changes in our accounting policies during Fiscals 2019, 2020 and 2021, and the six months ended September 30, 2021, except for the new and amended Ind AS-116. For further information, see "Restated Financial Statements – Annexure VI – Note 2.2" on page 219.

UNUSUAL OR INFREQUENT EVENTS OR TRANSACTIONS

Except as described in this Draft Red Herring Prospectus, to our knowledge, there have been no unusual or infrequent events or transactions that have in the past or may in the future affect our business operations or future financial performance.

SIGNIFICANT ECONOMIC CHANGES THAT MATERIALLY AFFECT OR ARE LIKELY TO AFFECT INCOME FROM CONTINUING OPERATIONS

Our business has been subject, and we expect it to continue to be subject, to significant economic changes that materially affect or are likely to affect income from continuing operations identified above in "Management's Discussion and Analysis of Financial Condition and Results of Operations – Significant Factors Affecting our Results of Operations" and the uncertainties described in "Risk Factors" on pages 271 and 29, respectively.

KNOWN TRENDS OR UNCERTAINTIES

Our business has been subject, and we expect it to continue to be subject, to significant economic changes arising from the trends identified above in "Management's Discussion and Analysis of Financial Condition and Results of Operations – Significant Factors Affecting our Results of Operations" and the uncertainties described in "Risk Factors" on pages 271 and 29, respectively. To our knowledge, except as discussed in this Draft Red Herring Prospectus, there are no known trends or uncertainties that have or had or are expected to have a material adverse impact on revenues or income of our Company from continuing operations.

FUTURE RELATIONSHIP BETWEEN COST AND INCOME

Other than as described in "Risk Factors", "Our Business" and "Management's Discussion and Analysis of Financial Condition and Results of Operations" on pages 29, 133 and 271, respectively, to our knowledge there are no known factors that may adversely affect our business prospects, results of operations and financial condition.

NEW PRODUCTS OR BUSINESS SEGMENTS

Except as set out in this Draft Red Herring Prospectus, we have not announced and do not expect to announce in the near future any new business segments.

COMPETITIVE CONDITIONS

We operate in a competitive environment. See "Our Business", "Industry Overview" and "Risk Factors" on pages 133, 116 and 29, respectively, for further details on competitive conditions that we face across our various business segments.

EXTENT TO WHICH MATERIAL INCREASES IN NET SALES OR REVENUE ARE DUE TO INCREASED SALES VOLUME, INTRODUCTION OF NEW PRODUCTS OR SERVICES OR INCREASED SALES PRICES

Changes in revenue in the last three Fiscals and six months ended September 30, 2021 are as described in "Management's Discussion and Analysis of Financial Condition and Results of Operations − Fiscal 2021 compared to Fiscal 2020", "Management's Discussion and Analysis of Financial Condition and Results of Operations − Fiscal 2020 compared to Fiscal 2019" and "Management's Discussion and Analysis of Financial Condition and Results of Operations − Six months ended September 30, 2021" above on pages 289, 292 and [•], respectively.

SEGMENT REPORTING

We primarily operate in the food products segment. The Board of Directors of our Company, which has been identified as being the chief operating decision maker ("CODM"), evaluates our Company's performance, allocate resources based on the analysis of the various performance indicators of the Company as a single unit. Therefore, there is no reportable segment for the Company as per the requirement of Ind AS 108 "Operating Segments".

For further information, see "Restated Financial Statements – Note 38 on page 257.

SIGNIFICANT DEPENDENCE ON SINGLE OR FEW CUSTOMERS

Our Company has two super-stockists/customer during the period ended September 30, 2021 and in Fiscal 2019, 2020 and 2021 individually accounting for more than 10% of our revenue from operations. During the Fiscal

2019, 2020 and 2021 and during the six months ended September 30, 2021, these super-stockists/customers contributed 20.80%, 21.39%, 21.76% and 23.95% of our revenue from operations, respectively. For further information, "Risk Factors - We rely on a limited number of super-stockists for a portion of our revenue from operations. Significant decrease in revenue from any of those super-stockists may adversely affect our business, results of operations and financial condition." on page 37.

SEASONALITY/ CYCLICALITY OF BUSINESS

We are impacted by seasonal variations in sales volumes, particularly in our packaged sweets segment, which may cause our revenues to vary significantly between different quarters in a fiscal year. Typically, we see an increase in our sale of packaged sweets during festive seasons in the markets where we operate. For further information, see "Risk Factors - Our business is subject to seasonality. Lower revenues outside of the festive period of any Fiscal may adversely affect our business, financial condition, results of operations and prospects.", "Industry Overview" and "Our Business" on pages 56, 116 and 133, respectively.

SIGNIFICANT DEVELOPMENTS AFTER SEPTEMBER 30, 2021 THAT MAY AFFECT OUR FUTURE RESULTS OF OPERATIONS

The Board of Directors pursuant to a board resolution passed at its meeting held on January 27, 2022, approved a proposal to buy-back up to 1.20 million fully paid – up Equity Shares for an aggregate consideration not exceeding ₹ 336.07 million being 0.48% of the total paid -up equity share capital at ₹ 280.06 per Equity Share (including premium of ₹ 279.06 per Equity Share). Our Company bought back 0.44 million fully paid – up Equity Shares each payable in cash for an aggregate amount of ₹ 123.23 million through the tender offer. Settlement of buy-back bid was completed on February 15, 2022, and such equity shares were extinguished on February 16, 2022. Subsequent to the buy-back, the equity share capital of our Company stood at ₹ 249.51 million consisting of 249.51 million Equity Shares.

Except as disclosed above and elsewhere in this Draft Red Herring Prospectus, to our knowledge no circumstances have arisen since September 30, 2021, that could materially and adversely affect or are likely to affect, our operations or profitability, or the value of our assets or our ability to pay our material liabilities within the next 12 months.

SIGNIFICANT ACCOUNTING POLICIES

Current/ non-current classification

Our Group presents assets and liabilities in the balance sheet based on current/ non- current classification. An asset is treated as current when it is:

- Expected to be realised or intended to be sold or consumed in normal operating cycle,
- Held primarily for the purpose of trading,
- Expected to be realised within twelve months after the reporting year/period, or
- Cash or cash equivalent unless restricted from being exchanged or used to settle a liability for at least twelve months after the reporting year/period.

All other assets are classified as non-current. A liability is current when:

- It is expected to be settled in normal operating cycle,
- It is held primary for the purpose of trading,
- It is due to be settled within twelve months after the reporting year/period, or
- There is no unconditional right to defer the settlement of the liability for at least twelve months after the reporting year/period.

Our Group classifies all other liabilities as non-current.

Based on the nature of business and the time between the acquisition of assets for processing and their realisation in cash and cash equivalents, our Group has ascertained its operating cycle as twelve months for the purpose of current and non-current classification of assets and liabilities.

Deferred tax assets/ liabilities are classified as non-current assets/ liabilities.

Revenue recognition

Sale of goods

Revenue from sale of goods is recognised when control of the products being sold is transferred to our customer and when there are no longer any unfulfilled obligations. The performance obligations in our contracts are fulfilled at the time of dispatch, delivery or upon formal customer acceptance depending on the customer terms.

Revenue is measured at fair value of the consideration received or receivable, after deduction of any trade discounts, volume rebates and any taxes or duties collected on behalf of the government such as goods and services tax, etc. Accumulated experience is used to estimate the provision for such discounts and rebates. Revenue is recognised to the extent that it is highly probable a significant reversal will not occur.

For sale of goods wherein performance obligation is not satisfied, any amount received in advance is recorded as contract liability and recognized as revenue when goods are transferred to customers. Any amount of income accrued but not billed to customers in respect of such contracts is recorded as a contract asset. Such contract assets are transferred to Trade receivables on actual billing to customers.

In case customers have the contractual right to return goods, an estimate is made for goods that will be returned and a liability is recognised for this amount using the best estimate based on accumulated experience.

Solar income and sale of renewable energy certificate

Revenue from supply of energy is accounted on the basis of billings to state transmission utility and includes unbilled revenues accrued up to the end of the accounting year/period.

In respect of its certain power generating units in Rajasthan, basic tariffs are subject to review by respective state regulators, adjustments if any, are made in the year of such adjustment when it can be reliably ascertained. Revenue is booked on certainty of realisability.

Revenue from renewable energy certificate are recognised when its reliability is established. Accordingly, sales is recorded at the time of acceptance of bid in the India Energy Exchange ('IEX'). Such certificates can be traded on IEX and PXIL.

Other income

Interest income is recognised using the effective interest rate (EIR) method.

Dividend income on investments is recognised when the right to receive dividend is established.

Property, plant and equipments

Freehold land is carried at historical cost. All other items of property, plant and equipments are stated at historical cost less depreciation. Historical cost includes expenditure that is directly attributable to the acquisition of the items.

The cost of a self-constructed item of property, plant and equipments comprises the cost of materials, direct labour and any other costs directly attributable to bringing the item to its intended working condition including capitalised borrowing costs, if any, and estimated costs of dismantling, removing and restoring the site on which it is located, wherever applicable.

Subsequent costs are included in the asset's carrying amount or recognised as a separate asset, as appropriate, only when it is probable that future economic benefits associated with the item will flow to the Company and the cost of the item can be measured reliably. The carrying amount of any component accounted for as a separate asset is derecognised when replaced. All other repairs and maintenance are charged to statement of profit and loss during the reporting year/period in which they are incurred.

The present value of the expected cost for the decommissioning of an asset after its use is included in the cost of the respective asset if the recognition criteria for a provision are met.

An item of property, plant and equipments and any significant part initially recognised is derecognised upon disposal or when no future economic benefits are expected from its use or disposal. Any gain or loss arising on

derecognition of the asset (calculated as the difference between the net disposal proceeds and the carrying amount of the asset) is included in the statement of profit and loss when the asset is derecognised.

Capital Work in Progress

The cost of the assets not put to use before such date are disclosed under the head 'Capital work-in-progress.

Depreciation methods, estimated useful life and residual value

Depreciation is calculated using the straight-line method to allocate their cost, net of their residual value, over their estimated useful lives. Our Group has used the following rates to provide depreciation on its property, plant and equipments which are similar as compared to those prescribed under the Schedule II to the Act.

Property, plant and equipments	Estimated useful life
Plant and equipments	15 years
Factory building	30 years
Plant and equipments	
- Office building with RCC frame structure	60 years
- Flats (i.e., other building)	60 years
Furniture and fixtures	10 years
Office equipment	5 years
Furniture and fixtures	
- Scooters and motorcycles	10 years
- Motor cars and trucks	8 years
Computers and peripherals	
- Servers and networks	6 years
- End user devices, such as, desktops, laptops etc.	3 years

Our management has estimated, supported by assessment by our Company's professionals, that the useful life of the following categories of assets are lower than that indicated in Schedule II, based on usage profile of the respective asset category:

Category	Useful lives estimated by the management
Furniture and fixtures	6 years
Plant and machinery	25 years

Individual assets costing INR 5,000 or less are fully depreciated in the year/period of purchase. The residual values are not more than 5% of the original cost of the asset. The residual values and useful lives of property, plant and equipments are reviewed, and adjusted if appropriate, at the end of each reporting year/period.

The useful lives is reviewed at least at each year/period-end. Changes in expected useful lives are treated as change in accounting estimates.

Investment properties

Property that is held for long-term rental yields or for capital appreciation or both, and that is not occupied by our Group, is classified as investment property. Investment property is measured initially at its cost, including related transaction costs and where applicable borrowing costs. Subsequent to initial recognition, investment property is measured at cost less accumulated depreciation and accumulated impairment losses, if any. Subsequent expenditure is capitalised to the asset's carrying amount only when it is probable that future economic benefits associated with the expenditure will flow to our Group and the cost of the item can be measured reliably. All other repairs and maintenance costs are expensed when incurred.

Investment properties are depreciated using the straight-line method over their estimated useful lives. Our Group depreciates building component of investment property over 60 years from the date of original purchase. The useful life has been determined based on technical evaluation performed by our management's expert.

Though our Group measures investment property using cost based measurement, the fair value of investment property is disclosed in the notes. Fair values are determined based on an annual evaluation performed by an

accredited external independent valuer applying a valuation model recommended by the International Valuation Standards Committee.

Investment properties are derecognised either when they have been disposed of or when they are permanently withdrawn from use and no future economic benefit is expected from their disposal. The difference between the net disposal proceeds and the carrying amount of the asset is recognised in the statement of profit and loss in the year/period of derecognition.

Intangible asset

Intangible assets including those acquired by our Group are initially measured at acquisition cost. Such intangible assets are subsequently stated at acquisition cost, net of accumulated amortisation.

Our Group amortises intangible assets with a finite useful life using the straight-line method over the following year:

A summary of amortisation policies applied to our Group intangible assets is as below:

Intangible assets	Useful life
Trademarks	10 years
ERP software licences	10 years

Intangible assets with finite lives are assessed for impairment whenever there is an indication that the intangible asset may be impaired. The amortisation year and the amortisation method for an intangible asset with a finite useful life are reviewed at least at the end of each reporting year/period.

Inventories

Raw material, packing material and finished goods

Inventories are valued at the lower of cost and net realisable value.

Costs incurred in bringing each product to its present location and condition are accounted for as follows:

Raw materials and packaging materials are valued at lower of cost and net realisable value. Cost includes purchase price, (excluding those subsequently recoverable by the enterprise from the concerned revenue authorities), freight inwards and other expenditure incurred in bringing such inventories to their present location and condition. In determining the cost, FIFO method is used.

Manufactured finished goods are valued at the lower of cost and net realisable value. Cost of manufactured finished goods comprises direct material, direct labour and an appropriate proportion of variable and fixed overhead expenditure, the latter being allocated on the basis of normal operating capacity.

Cost of inventories also includes all other costs incurred in bringing the inventories to their present location and condition.

Net realisable value is the estimated selling price in the ordinary course of business, less the estimated cost of completion and the estimated costs necessary to make the sale.

Segment reporting

Operating segments are reported in a manner consistent with the internal reporting provided to the chief operating decision maker (CODM).

The board of directors of our Group assesses the financial performance and position of our Group and makes strategic decisions. The board of directors, which has been identified as being the chief operating decision maker, consists of managing director and other directors. Refer note 38 of the Restated Financial Statements for segment information presented.

Finance costs

Borrowing cost includes interest, amortisation of ancillary costs incurred in connection with the arrangement of borrowings.

General and Specific borrowing costs that are attributable to the acquisition, construction or production of an asset that necessarily takes a substantial year of time to get ready for its intended use or sale are capitalised as part of the cost of the respective asset. All the other borrowing costs are expensed in the year/period they occur.

Employee Benefits

Short-term obligations

Liabilities for wages and salaries, including non-monetary benefits that are expected to be settled wholly within 12 months after the end of the year in which the employees render the related service are recognised in respect of employees' services upto the end of the reporting year/period and are measured at the amount expected to be paid when the liabilities are settled. The liabilities are presented as current employee benefit obligations in the balance sheet.

Leave encashment: Accumulated leaves which are expected to be utilised within next 12 months are treated as short term employee benefit. The Group measures the expected cost of such absences as the additional amount that it expects to pay as a result of the unused entitlement that has accumulated at the reporting date.

a) Other long-term employee benefit obligations

(i) Defined contribution plan

<u>Provident Fund:</u> Contribution towards provident fund is made to the regulatory authorities, where our Group has no further obligations. Such benefits are classified as Defined Contribution Schemes as the Group does not carry any further obligations, apart from the contributions made on a monthly basis which are charged to the Statement of Profit and Loss.

Employee's State Insurance Scheme: Contribution towards employees' state insurance scheme is made to the regulatory authorities, where our Group has no further obligations. Such benefits are classified as Defined Contribution Schemes as our Group does not carry any further obligations, apart from the contributions made on a monthly basis which are charged to the statement of profit and loss.

(ii) Defined benefit plans

Gratuity: Our Group operates a defined benefit gratuity plan in India, which requires contributions to be made to a fund set up by Life Insurance Corporation of India. Provision in respect of Gratuity is made as per actuarial valuation carried out by an independent actuary. The cost of providing benefits under the defined benefit plan is determined using projected unit credit method. Remeasurements, comprising of actuarial gains and losses, the effect of the asset ceiling, and the return on plan assets (excluding amounts included in net interest on the net defined benefit liability), are recognised immediately in the balance sheet with a corresponding debit or credit to retained earnings through Other Comprehensive Income in the year/period in which they occur. Remeasurements are not classified to Statement of Profit and Loss in subsequent years. Past service costs are recognised in Statement of Profit and Loss on the earlier of the date of the plan amendment or curtailment and the date on which our Company recognises related restructuring costs. Net interest is calculated by applying the discount rate to the net defined benefit liability or asset. Our Group recognises service costs comprising current service costs, past-service costs, gains and losses on curtailment and non-routine settlements, and net interest expense or income in the net defined benefit obligation as an expense in the statement of profit and loss.

Impairment of non-financial assets

Our Group assesses, at each reporting date, whether there is an indication that an asset may be impaired. If any indication exists, or when annual impairment testing for an asset is required, our Group estimates the asset's recoverable amount. An asset's recoverable amount is the higher of an asset's or cash-generating unit's (CGU) fair value less costs of disposal and its value in use. Recoverable amount is determined for an individual asset,

unless the asset does not generate cash inflows that are largely independent of those from other assets or group of assets. When the carrying amount of an asset or CGU exceeds its recoverable amount, the asset is considered impaired and is written down to its recoverable amount.

If assessing value in use, the estimated future cash flows are discounted to their present value using a pre-tax discount rate that reflects current market assessments of the time value of money and the risks specific to the asset. In determining fair value less costs of disposal, recent market transactions are taken into account. If no such transactions can be identified, an appropriate valuation model is used. These calculations are corroborated by valuation multiples, quoted share prices for publicly traded companies or other available fair value indicators. Our Group bases its impairment calculation on detailed budgets and forecast calculations, which are prepared separately for each of our Group's CGU's to which the individual assets are allocated.

Impairment losses are recognised in the statement of profit and loss.

For assets, an assessment is made at each reporting date to determine whether there is an indication that previously recognised impairment losses no longer exist or have decreased. If such indication exists, our Group estimates the asset's or CGU's recoverable amount. A previously recognised impairment loss is reversed only if there has been a change in the assumptions used to determine the asset's recoverable amount since the last impairment loss was recognised. The reversal is limited to the extent that the carrying amount of the asset does not exceed its recoverable amount, nor exceed the carrying amount that would have been determined, net of depreciation, had no impairment loss been recognised for the asset in prior years. Such reversal is recognised in the statement of profit and loss.

Provisions, contingent liabilities and contingent assets

Provision are recognised when there is a present obligation (legal or constructive) as a result of past event, it is probable that an outflow of resources embodying economic benefits will be required to settle the obligation and there is a reliable estimate of the amount of the obligation. Provisions are measured at the best estimate of the expenditure required to settle the present obligation at the balance sheet date.

If the effect of the time value of money is material, provisions are discounted using a current pre-tax rate that reflects, when appropriate, the risks specific to the liability. When discounting is used, the increase in the provision due to the passage of time is recognised as a finance cost.

Contingent liabilities are disclosed when there is a possible obligation arising from past events, the existence of which will be confirmed only by the occurrence or non-occurrence of one or more uncertain future events not wholly within the control of our Group or a present obligation that arises from past events where it is not either not probable that an outflow of resources will be required to settle or a reliable estimate of the amount cannot be made.

A contingent asset is not recognised unless it becomes virtually certain that an inflow of economic benefits will arise. When an inflow of economic benefits is probable, contingent assets are disclosed in the Restated Financial Statements.

Foreign currency transactions and translations

The functional currency of our Group is the Indian Rupee. The Restated Standalone Financial Statements are presented in Indian Rupee.

Foreign currency transactions are translated into the functional currency using the exchange rates at the dates of the transactions. Foreign currency denominated monetary assets and liabilities are translated into the relevant functional currency at exchange rates in effect at the Balance Sheet date. The gains and losses resulting from such translations are included in net profit in the Statement of Profit and Loss.

Non-monetary assets and non-monetary liabilities denominated in a foreign currency and measured at fair value are translated at the exchange rate prevalent at the date when the fair value was determined. Non-monetary assets and non-monetary liabilities denominated in a foreign currency and measured at historical cost are translated at the exchange rate prevalent at the date of the transaction. The gain or loss arising on translation of non-monetary items measured at fair value is treated in line with the recognition of the gain or loss on the change in fair value of the item (i.e., translation differences on items whose fair value gain or loss is recognized in Other Comprehensive

Income or Statement of Profit and Loss are also recognized in Other Comprehensive Income or Statement of Profit and Loss, respectively).

Transaction gains or losses realized upon settlement of foreign currency transactions are included in determining net profit for the period in which the transaction is settled.

Taxes

Tax expense for the year/period, comprising current tax and deferred tax are included in the determination of the net profit and loss for the year/period.

Current income tax

Current tax assets and liabilities are measured at the amount expected to be recovered or paid to the taxation authorities. The tax rates and tax laws used to compute the amount are those that are enacted or substantively enacted, at the reporting date. Current tax assets and tax liabilities are offset where the entity has a legally enforceable right to offset and intends either to settle on a net basis, or to realise the asset and settle the liability simultaneously.

Deferred tax

Deferred income tax is provided in full, using the balance sheet approach, on temporary differences arising between the tax bases of assets and liabilities and their carrying amounts in the Restated Financial Statements. Deferred income tax is determined using tax rates (and laws) that have been enacted or substantially enacted by the end of the reporting year/period and are expected to apply when the related deferred income tax asset is realised or the deferred income tax liability is settled.

Deferred tax liabilities are recognised for all taxable temporary differences.

Deferred tax assets are recognised for all deductible temporary differences, the carry forward of unused tax credit and unused tax losses. Deferred tax assets are recognised to the extent only if it is probable that future taxable amounts will be available to utilise those temporary differences, the carry forward of unused tax credits and unused tax losses. The carrying amount of deferred tax asset is reviewed at each reporting date and reduced to the extent that it is no longer probable that sufficient taxable profits will be available to allow all or part of the deferred tax asset to be utilised. Unrecognised deferred tax assets are re-assessed at each reporting date and are recognised to the extent that it has become probable that future taxable profits will allow the deferred tax assets to be recovered. Deferred tax assets and liabilities are offset when there is a legally enforceable right to offset current tax assets and liabilities and when the deferred tax balances relate to the same taxation authority.

Current and deferred tax is recognised in the statement of profit and loss, except to the extent that it relates to items recognised in other comprehensive income or directly in equity in equity. In this case, the tax is also recognised in other comprehensive income or directly in equity, respectively.

Earnings per share

Basic earnings per share are calculated by dividing the net profit or loss for the year attributable to equity shareholders by the weighted average number of equity shares outstanding during the year. The weighted average numbers of equity shares outstanding during the year/period are adjusted for events, such as bonus shares, other than the conversion of potential equity shares that have changed the number of equity shares outstanding, without a corresponding change in resources.

For the purpose of calculating diluted earnings per share, the net profit or loss for the year/period attributable to equity shareholders and the weighted average number of shares outstanding during the year are adjusted for the effects of all dilutive potential equity shares.

Cash and cash equivalents

Cash and cash equivalent in the balance sheet comprise cash at banks, cash on hand and short-term deposits with an original maturity of three months or less, which are subject to an insignificant risk of changes in value.

For the purpose of cash flow statement, cash and cash equivalents include cash on hand, cash in bank and short-term deposits net of bank overdraft.

Dividend Distribution

Dividend distribution to the shareholders is recognised as a liability in the year/period in which the dividends are approved by the shareholders. Any interim dividend paid is recognised on approval by Board of Directors. Dividend paid and corresponding tax on dividend distribution is recognised directly in equity.

Leases

As a lessee

Our Group has adopted Ind AS 116 - "Leases" effective April 01, 2018, using the modified retrospective method. Our Group applies a single recognition and measurement approach for all leases, except for short-term leases and leases of low-value assets. Our Group recognises lease liabilities to make lease payments and right-of-use assets representing the right to use the underlying assets. The impact of the adoption of the standard on the Restated Financial Statements of our Group is shown in Annexure VI of the Restated Financial Statements.

(i) Right-of-use assets

Our Group recognises right-of-use assets at the commencement date of the lease (i.e., the date the underlying asset is available for use). Right-of-use assets are measured at cost, less any accumulated depreciation and impairment losses, and adjusted for any remeasurement of lease liabilities. The cost of right-of-use assets includes the amount of lease liabilities recognised, initial direct costs incurred, and lease payments made at or before the commencement date less any lease incentives received. Right-of-use assets are depreciated on a straight-line basis over the shorter of the lease term and the estimated useful lives of the assets.

(ii) Lease liabilities

At the commencement date of the lease, our Group recognises lease liabilities measured at the present value of lease payments to be made over the lease term. The lease payments include fixed payments (including in substance fixed payments) less any lease incentives receivable, variable lease payments that depend on an index or a rate, and amounts expected to be paid under residual value guarantees. The lease payments also include the exercise price of a purchase option reasonably certain to be exercised by our Group and payments of penalties for terminating the lease, if the lease term reflects our Group exercising the option to terminate. Variable lease payments that do not depend on an index or a rate are recognised as expenses (unless they are incurred to produce inventories) in the year/period in which the event or condition that triggers the payment occurs. In calculating the present value of lease payments, our Group uses its incremental borrowing rate at the lease commencement date because the interest rate implicit in the lease is not readily determinable. After the commencement date, the amount of lease liabilities is increased to reflect the accretion of interest and reduced for the lease payments made. In addition, the carrying amount of lease liabilities is remeasured if there is a modification, a change in the lease term, a change in the lease payments (e.g., changes to future payments resulting from a change in an index or rate used to determine such lease payments) or a change in the assessment of an option to purchase the underlying asset.

(iii) Short-term leases

Our Group applies the short-term lease recognition exemption to its short-term leases of building (i.e., those leases that have a lease term of 12 months or less from the commencement date and do not contain a purchase option). Lease payments of short-term leases are recognised as expense on a straight-line basis over the lease term.

Financial instruments

A financial instrument is any contract that gives rise to a financial asset of one entity and a financial liability or equity instrument of another entity.

Financial assets

(i) Initial recognition and measurement:

Financial assets are classified, at initial recognition, as subsequently measured at amortised cost, fair value through other comprehensive income (OCI), and fair value through profit or loss. The classification of financial assets at initial recognition depends on the financial asset's contractual cash flow characteristics and our Group's business model for managing them.

In order for a financial asset to be classified and measured at amortised cost or fair value through OCI, it needs to give rise to cash flows that are 'solely payments of principal and interest (SPPI)' on the principal amount outstanding. This assessment is referred to as the SPPI test and is performed at an instrument level. Financial assets with cash flows that are not SPPI are classified and measured at fair value through profit or loss, irrespective of the business model.

(ii) Subsequent measurement:

For purposes of subsequent measurement, financial assets are classified in following categories:

- a) at amortised cost; or
- b) at fair value through other comprehensive income (FVTOCI); or
- c) at fair value through profit or loss (FVTPL).

The classification depends on the entity's business model for managing the financial assets and the contractual terms of the cash flows.

Amortised cost:

Assets that are held for collection of contractual cash flows where those cash flows represent solely payments of principal and interest are measured at amortised cost. Interest income from these financial assets is included in finance income using the effective interest rate method (EIR).

Fair value through other comprehensive income (FVTOCI):

Assets that are held for collection of contractual cash flows and for selling the financial assets, where the assets' cash flows represent solely payments of principal and interest, are measured at fair value through other comprehensive income (FVTOCI). Movements in the carrying amount are taken through OCI, except for the recognition of impairment gains or losses, interest revenue and foreign exchange gains and losses which are recognised in statement of profit and loss. When the financial asset is derecognised, the cumulative gain or loss previously recognised in OCI is reclassified from equity to profit or loss and recognised in other gains/ (losses). Interest income from these financial assets is included in other income using the effective interest rate method.

Fair value through profit or loss (FVTPL):

Assets that do not meet the criteria for amortised cost or FVOCI are measured at fair value through profit or loss. Interest income from these financial assets is included in other income.

All equity instruments in scope of Ind AS 109 are measured at fair value. Equity instruments which are held for trading and contingent consideration recognised by an acquirer in a business combination to which Ind AS 103 applies are classified as at FVTPL. For all other equity instruments, our Group may make an irrevocable election to present in other comprehensive income all subsequent changes in the fair value. Our Group makes such election on an instrument-by-instrument basis. The classification is made on initial recognition and is irrevocable.

If our Group decides to classify an equity instrument as at FVTOCI, then all fair value changes on the instrument, excluding dividends, are recognised in the OCI. There is no recycling of the amounts from OCI to profit and loss, even on sale of investment.

Equity instruments included within the FVTPL category are measured at fair value with all changes recognised in the statement of profit and loss.

(iii) Impairment of financial assets

In accordance with Ind AS 109, Financial Instruments, our Group applies expected credit loss (ECL) model for measurement and recognition of impairment loss on financial assets that are measured at amortised cost, FVTPL and FVTOCI and for the measurement and recognition of credit risk exposure.

Our Group follows a 'simplified approach' for recognition of impairment loss allowance on trade receivables. The application of simplified approach does not require our Group to track changes in credit risk. Rather, it recognises the impairment loss allowance based on lifetime ECL at each reporting date, right from its initial recognition.

For recognition of impairment loss on other financial assets and risk exposure, our Group determines that whether there has been a significant increase in the credit risk since initial recognition. If credit risk has not increased significantly, 12-month ECL is used to provide for impairment loss. However, if credit risk has increased significantly, lifetime ECL is used. If in subsequent year, credit quality of the instrument improves such that there is no longer a significant increase in credit risk since initial recognition, then the entity reverts to recognising impairment loss allowance based on 12 months ECL.

Life time ECLs are the expected credit losses resulting from all possible default events over the expected life of a financial instrument. The 12 months ECL is a portion of the lifetime ECL which results from default events that are possible within 12 months after the year end.

As a practical expedient, our Group uses a provision matrix to determine impairment loss allowance on portfolio of its trade receivables. The provision matrix is based on its historically observed default rates over the expected life of the trade receivables and is adjusted for forward-looking estimate. At every reporting date, the historical observed default rates are updated and changes in the forward-looking estimates are analysed. On that basis, our Group estimates impairment loss allowance on portfolio of its trade receivables. ECL is the difference between all contractual cash flows that are due to our Group in accordance with the contract and all the cash flows that the entity expects to receive (i.e. all shortfalls), discounted at the original effective interest rate (EIR). When estimating the cash flows, an entity is required to consider all contractual terms of the financial instrument (including prepayment, extension etc.) over the expected life of the financial instrument. However, in rare cases when the expected life of the financial instrument cannot be estimated reliably, then the entity is required to use the remaining contractual term of the financial instrument.

ECL impairment loss allowance (or reversal) recognised during the year/period is recognised as income/ expense in the statement of profit and loss. In balance sheet ECL for financial assets measured at amortised cost is presented as an allowance, i.e. as an integral part of the measurement of those assets in the balance sheet. The allowance reduces the net carrying amount. Until the asset meets write off criteria, our Group does not reduce impairment allowance from the gross carrying amount.

(iv) Derecognition of financial assets:

A financial asset is derecognised only when:

- a) the rights to receive cash flows from the financial asset is transferred; or
- b) retains the contractual rights to receive the cash flows of the financial asset, but assumes a contractual obligation to pay the cash flows to one or more recipients.

Where the financial asset is transferred then in that case financial asset is derecognised only if substantially all risks and rewards of ownership of the financial asset are transferred. Where the entity has not transferred substantially all risks and rewards of ownership of the financial asset, the financial asset is not derecognised.

Where the financial asset is neither transferred, nor the entity retains substantially all risks and rewards of ownership of the financial asset, then in that case financial asset is derecognised only if our Group has not retained control of the financial asset. Where our Group retains control of the financial asset, the asset is continued to be recognised to the extent of continuing involvement in the financial asset.

Financial liabilities

(i) *Initial recognition and measurement:*

Financial liabilities are classified, at initial recognition, as financial liabilities at fair value through profit or loss and at amortised cost, as appropriate. All financial liabilities are recognised initially at fair value and, in the case of borrowings and payables, net of directly attributable transaction costs.

(ii) Subsequent measurement:

The measurement of financial liabilities depends on their classification, as described below:

Financial liabilities at fair value through profit and loss (FVTPL):

Financial liabilities at fair value through profit or loss include financial liabilities held for trading and financial liabilities designated upon initial recognition as at fair value through profit or loss. Gains or losses on liabilities held for trading are recognised in the profit or loss.

Loans and borrowings

After initial recognition, interest-bearing loans and borrowings are subsequently measured at amortised cost using the effective interest rate ('EIR') method. Gains and losses are recognised in statement of profit and loss when the liabilities are derecognised as well as through the EIR amortisation process. Amortised cost is calculated by taking into account any discount or premium on acquisition and fees or costs that are an integral part of the EIR. The EIR amortisation is included as finance costs in the statement of profit and loss.

Derecognition of financial liability:

A financial liability is derecognised when the obligation under the liability is discharged or cancelled or expires. When an existing financial liability is replaced by another from the same lender on substantially different terms, or the terms of an existing liability are substantially modified, such an exchange or modification is treated as the derecognition of the original liability and the recognition of a new liability. The difference in the respective carrying amounts is recognised in the statement of profit and loss as finance costs.

Offsetting financial instruments

Financial assets and liabilities are offset and the net amount is reported in the balance sheet where there is a legally enforceable right to offset the recognised amounts and there is an intention to settle on a net basis or realise the asset and settle the liability simultaneously. The legally enforceable right must not be contingent on future events and must be enforceable in the normal course of business and in the event of default, insolvency or bankruptcy of our Group or the counterparty.

Investment in subsidiary

Investment in subsidiary is measured at cost less impairment as per Ind AS 27 - 'Separate Financial Statements'.

Impairment of investments:

Our Group reviews its carrying value of investments carried at cost annually, or more frequently when there is indication for impairment. If the recoverable amount is less than its carrying amount, the impairment loss is accounted in the statement of profit and loss.

Fair value measurement

Our Group measures financial instruments at fair value at each balance sheet date.

Fair value is the price that would be received to sell an asset or paid to transfer a liability in an orderly transaction between market participants at the measurement date. The fair value measurement is based on the presumption that the transaction to sell the asset or transfer the liability takes place either:

- (a) in the principal market for the asset or liability; or
- (b) in the absence of a principal market, in the most advantageous market for the asset or liability accessible to our Group.

Our Group uses valuation techniques that are appropriate in the circumstances and for which sufficient data are available to measure fair value, maximizing the use of relevant observable inputs and minimizing the use of unobservable inputs.

All assets and liabilities for which fair value is measured or disclosed in the Restated Financial Statements are categorized within the fair value hierarchy, described as follows, based on the lowest level input that is significant to the fair value measurement as a whole:

- Level 1: Quoted (unadjusted) market prices in active markets for identical assets or liabilities.
- Level 2: Valuation techniques for which the lowest level input that is significant to the fair value measurement is directly or indirectly observable.
- Level 3: Valuation techniques for which the lowest level input that is significant to the fair value measurement is unobservable.

Significant accounting judgements, estimates and assumptions

The preparation of Restated Financial Statements requires our management to make judgments, estimates and assumptions that affect the reported amounts of revenues, expenses, assets and liabilities, and the accompanying disclosures, and the disclosure of contingent liabilities. Uncertainty about these assumptions and estimates could result in outcomes that require a material adjustment to the carrying amount of assets or liabilities affected in future years.

Estimates and assumptions

The key assumptions concerning the future and other key sources of estimation uncertainty at the reporting date, that have a significant risk of causing a material adjustment to the carrying amounts of assets and liabilities within the next financial year, are described below. Our Group based its assumptions and estimates on parameters available when the Restated Financial Statements were prepared. Existing circumstances and assumptions about future developments, however, may change due to market changes or circumstances arising that are beyond the control of our Group. Such changes are reflected in the assumptions when they occur.

Useful life, method and residual value of property, plant and equipments

Plant and equipments and factory buildings contribute significant portion of our Group's property, plant and equipment. Our Group capitalises its plant and machineries and factory buildings in accordance with the accounting policy disclosed under para 2.2 (D) of accounting policy. Our Group estimates the useful life and residual value of assets as mentioned in para 2.2(D) of accounting policy. However, the actual useful life and residual value may be shorter/less or longer/more depending on technical innovations and competitive actions. Further, our Company is depreciating its plant and machineries and factory buildings by using straight line method based on the management estimate that repairs/ wear and tear to plant and machineries and factory buildings are consistent over useful life of assets.

Estimations in contingencies/ provisions

In preparing the Restated Financial Statements, our management has made estimation pertaining to contingencies and provisions that have a significant risk of resulting in a material adjustment and relates to the determination of contingencies and provisions outstanding with significant unobservable inputs.

Taxes

Deferred tax, subject to the consideration of prudence, is recognised on temporary differences between the taxable income and accounting income that originate in one year and are capable of reversal in one or more subsequent years. Deferred tax assets are recognised to the extent that there is reasonable certainty that sufficient future tax income will be available against which such deferred tax assets can be realised. The measurement of deferred tax balances requires estimation of the year of transition to the new tax regime basis the financial projections, availability of sufficient taxable income in the future and tax positions adopted by our Group.

Judgments

Assessment of liability as remote, contingencies or liability/ provision

In preparing the Restated Financial Statements, our management has made judgement in respect of classification of impact of certain pending/ existing tax related litigations as remote, probable obligation or possible obligation based on facts and involvement of external experts. Such judgement by our management materially affects the Restated Financial Statements.

Cash Flow Statement

Cash flows are reported using indirect method, whereby net profits before tax is adjusted for the effects of transactions of a non-cash nature and any deferrals or accruals of past or future cash receipts or payments and items of income or expenses associated with investing or financing cash flows. The cash flows from regular revenue generating (operating activities), investing and financing activities of our Group are segregated.

FINANCIAL INDEBTEDNESS

Our Company and Subsidiary avail loans and financing facilities in the ordinary course of their business for meeting their working capital and business requirements. For details of the borrowing powers of our Board, see "Our Management-Borrowing Powers" on page 182.

We have obtained the necessary consent from one of our lenders required under the relevant financing documentation for undertaking the activities in relation to the Offer, including effecting a change in our capital structure, change in our Shareholding pattern, change in our constitutional documents and change in the composition of our Board. We are yet to obtain the consent from our other lender in relation to the Offer. For further details, please see "Risk Factors - We have incurred indebtedness and are yet to obtain consent from one of our lenders, and an inability to comply with repayment and other covenants in our financing agreements could adversely affect our business and financial condition" on page 43.

The details of the indebtedness of our Company (on a consolidated basis) as on September 30, 2021 is provided below:

(in ₹ million)

Category of borrowing	Sanctioned amount	Outstanding amount
Secured		
Working capital facilities	500.00	487.72
Term loans	550.00	308.43
Vehicle loan	9.00	4.64
Unsecured		
Working capital facilities	250.00	150.00
Total (A)	1,309.00	950.79
Borrowings of our Subsidiary		
Secured		
Working capital facilities	20.00	17.00
Term loans	100.00	99.49
Total (B)	120.00	116.49
Total consolidated borrowings (A + B)	1,429.00	1,067.28

Note: As certified by M Surana & Company, Chartered Accountants, pursuant to certificate dated February 22, 2022.

Principal terms of the borrowings availed by our Company and our Subsidiary:

The details provided below are indicative and there may be additional terms, conditions and requirements under the various financing documentation executed by our Company and our Subsidiary in relation to our indebtedness.

- 1. **Interest:** In terms of the working capital facility availed by us, the rate of interest ranges from 4.75 % to 7.40 % per annum or as mutually agreed. The interest rates for our term loans also range from 5.35 % to 8.60 % per annum, either at floating rate or linked to base rate. The interest rates for our vehicle loan is 9.85% per annum.
- 2. **Penal Interest**: The terms of certain financing facilities availed by us prescribe penalties for non-compliance of certain obligations by us. These include, *inter* alia, breach of financial covenants, non-submission of annual financial statements and stock statements, etc. The terms of the borrowings availed by us prescribe a penalty interest rate that ranges from 1% to 5% per annum over and above the applicable interest rate depending on the event of default.
- 3. **Pre-payment penalty:** Our borrowings typically have pre-payment provisions which allow for pre-payment of the outstanding amount at any given point in time, subject to the conditions specified in the borrowing arrangements. The term loans availed by us carry a pre-payment penalty of up to 2% on the pre-paid amount, as on the date of foreclosure of the loan.
- 4. *Validity/Tenor:* The working capital facilities availed by us are payable on demand. In some cases, the tenor of the working capital facilities availed by us or our Subsidiary is a maximum of 180 days. The tenor of the term loans availed by us ranges from 36 months to 90 months, after the end of the specified moratorium period or as may be agreed between us and the respective lenders.

- 5. **Security:** In terms of our borrowings where security needs to be created, such security typically includes:
 - (a) exclusive charge and hypothecation on all fixed assets of our Company, excluding land, building and other properties;
 - (b) first pari passu charge on current assets of our Company;
 - (c) equitable mortgage on certain immovable properties of the Company;
 - (d) unconditional and irrevocable personal guarantees by our directors, Shiv Ratan Agarwal and Deepak Agarwal; and
 - (e) corporate guarantee by our Company in respect of the loan facility availed by our Subsidiary and other companies.
- 6. **Repayment:** Our term loans are repayable on quarterly and monthly basis, after the end of the specified moratorium period or as may be agreed between us and the respective lenders. The working capital facilities availed by us are payable on demand.
- 7. Key Covenants: The financing arrangements entered into by us entail various restrictive conditions and covenants restricting certain corporate actions, and we are required to take the prior approval of the lender before carrying out such activities.

For instance, certain corporate actions for which we require the prior written consent of the lender include:

- (a) to effect any change in our capital structure;
- (b) reduction in promoter shareholding below 51%;
- (c) Approach capital market for mobilizing additional resources either in the form of debt or equity;
- (d) resorting to any additional borrowing by us;
- (e) Implement any scheme of expansion/modernisation/diversification/renovation or acquire any fixed assets during any accounting year, except such schemes which have already been approved by the bank;
- (f) to declare or pay any dividend for any year except out of the profits of the relevant year;
- (g) permit any transfer of the controlling interest or make any drastic change in the management setup;
- (h) without prior approval, disinvest the shares by sale or otherwise during the period of the term loan and interest thereon or any part thereof that is outstanding;
- (i) Specified Debt to equity to be maintained at 80::20 at all times, with pro-rata infusion of promoter's contribution;
- (j) undertaking guarantee obligations on behalf of any other company; and
- (k) selling, assigning, mortgaging, or otherwise disposing any of its fixed assets (to the extent applicable, as prescribed under loan documentation).

Further, in relation to the borrowings availed by our Company, the lender has the right to appoint a nominee director on our Board.

- 8. **Events of default:** The term loans and other borrowing facilities availed by us contain certain events of default, including:
 - (a) induct a person, into its board of directors, who is a promoter or director on the board of a company which has been identified as a wilful defaulter or a person who has been declared as a wilful defaulter by any bank/financial institution. In case such a person is already a member of the board of directors,

borrower would take expeditious and effective steps for the removal of that person from the board of directors; and

(b) failure to make payment of any principal, interest, costs or other amounts on due dates.

This is an indicative list and there may be additional terms that may amount to an event of default under the various borrowing arrangements entered into by us.

- 9. **Consequences of occurrence of events of default:** In terms of our borrowing arrangements, as a consequence of occurrence of events of default, our lenders may:
 - (a) declare our Company as "wilful defaulters" in accordance with guidelines/instructions issued by RBI from time to time; and
 - (b) appoint from time to time, nominee directors on the Board of our Company.

RELATED PARTY TRANSACTIONS

For details of related party transactions as per the requirements under Ind AS 24 – Related Party Disclosures, read with the SEBI ICDR Regulations, for the six months ended September 30, 2021 and for the years ended March 31, 2021, March 31, 2020 and March 31, 2019, see "Restated Financial Statements – Note 36 – Related Party Transactions" on page 254.

SECTION VII - LEGAL AND OTHER INFORMATION

OUTSTANDING LITIGATION AND OTHER MATERIAL DEVELOPMENTS

Except as disclosed below, there are no pending (i) criminal proceedings involving our Company, Subsidiary, Directors, or Promoter; (ii) actions by statutory or regulatory authorities involving our Company, Subsidiary, Directors, or Promoter; (iii) claims relating to direct and indirect taxes involving our Company, Subsidiary, Directors, or Promoter; and (iv) any other pending litigation involving our Company, Subsidiary, Directors or Promoter (other than proceedings covered under (i) to (iii) above) which has been determined to be material pursuant to the Materiality Policy (as disclosed herein below).

For the purpose of (iv) above, our Board in its meeting held on December 30, 2021, has considered and adopted a policy of materiality for identification of material litigation involving our Company, Subsidiary, Directors, Promoter and Group Companies.

In accordance with the Materiality Policy, all pending litigation/arbitration (other than outstanding criminal proceedings, actions by statutory or regulatory authorities and claims relating to direct and indirect taxes mentioned in points (i) to (iii) above):

A. involving our Company and Subsidiary:

(i) where the aggregate monetary claim made by or against our Company and/or our Subsidiary (individually or in aggregate), in any such pending litigation/arbitration is equal to or in excess of 1 percent of the consolidated profit after tax of the Company, for the last completed financial year as per the Restated Financial Statements.

Based on the above, we have disclosed all such outstanding litigation/arbitration proceedings where the aggregate monetary claim made by or against our Company and Subsidiary (individually or in aggregate), in any such pending litigation is equal to or in excess of an amount equivalent to 1 per cent of the consolidated profit after tax of the Company for Fiscal 2021, as per the Restated Financial Statements; or

- (ii) where the monetary liability is not quantifiable, or which does not fulfil the threshold specified in (i) above, but the outcome of which could, nonetheless have a material adverse effect on the business, operations, performance, prospects, financial position or reputation of our Company, have been considered "material" and accordingly have been disclosed in this Draft Red Herring Prospectus.
- B. involving our Promoter and Directors, the outcome of which could have a material adverse effect on the business, operations, performance, prospects, financial position or reputation of our Company, irrespective of the amount involved in such litigation, have been considered "material" and accordingly have been disclosed in this Draft Red Herring Prospectus.

Further, there are no disciplinary actions (including penalties) imposed by SEBI or a recognized stock exchange against our Promoter in the last five Fiscals immediately preceding the date of this Draft Red Herring Prospectus, including any outstanding action;

Further, except as disclosed in outstanding litigation involving the Group Companies there are no outstanding litigations involving the Group Companies, which may have a material impact on our Company.

Further, in accordance with the Materiality Policy, our Company has considered such creditors 'material' to whom the amount due is equal to or in excess of 5 percent of the trade payables of our Company as of the end of the most recent period covered in the Restated Financial Statements. The trade payables of our Company as on September 30, 2021 was ₹ 658.87 million. Accordingly, a creditor has been considered 'material' if the amount due to such creditor exceeds ₹ 32.94 million as on September 30, 2021.

For the purposes of the above, pre-litigation notices received by our Company, Subsidiary, Promoter, Directors or Group Companies from third parties (excluding those notices issued by statutory or regulatory or taxation authorities or notices threatening criminal action) have not and shall not, unless otherwise decided by our Board,

be considered material until such time that our Company, or such Subsidiary, Promoter, Director or Group Company, as the case may be, is impleaded as a defendant in litigation before any judicial or arbitral forum.

Unless stated to the contrary, the information provided below is as of the date of this Draft Red Herring Prospectus. All terms defined in a particular litigation disclosure below are for that particular litigation only.

1. Litigation involving our Company

Outstanding criminal litigation against our Company

As on the date of this Draft Red Herring Prospectus, except as disclosed below and in "Actions by statutory or regulatory authorities against our Company - Other pending actions by regulatory and statutory authorities against our Company" there are no outstanding criminal proceedings initiated against our Company.

1. Ashwin Agrawal has filed a criminal complaint against our Company, our individual Promoters Shiv Ratan Agarwal and Deepak Agarwal before the Court of Chief Judicial Magistrate, Jaipur City alleging that the Company has sold adulterated products to him. The matter is currently pending.

Outstanding criminal litigation by our Company

As on the date of this Draft Red Herring Prospectus, except as disclosed below, there are no outstanding criminal proceedings initiated by our Company.

- 1. Our Company lodged an FIR under Sections 287 and 336 of the Indian Penal Code, 1860 against Mr. Devilal ("Accused") alleging that the Accused because of his negligent driving dashed his vehicle into the boiler situated in the premises of our Company which lead to a fire accident in our premises thereby causing losses to our Company. The matter is currently pending.
- 2. Our Company lodged an FIR under Sections 420, 467, 468, 472, 476 of the Indian Penal Code, 1860 read with Section 63 of the Copyright Act, 1957 against Mr. Omparkash ("Accused") alleging that the Accused is illegally running a factory in Bikaner whereby the Bikaneri Bhujia is produced and is illegally supplied in the market by using the similar packaging/pouches as that of our Company thereby infringing our copyright and also deceiving the general public by passing them the Bikaneri Bhujia of substandard quality as products of our Company. The matter is currently pending.
- 3. Our Company has filed a criminal complaint before the station house officer, Beechwal police station, Bikaner, Rajasthan requesting for registration of an FIR under applicable provisions of the Indian Penal Code, 1860 and initiation of investigation against unknown persons for allegedly acting as representatives of our Company and engaging in carrying out illegal commercial transactions including issuing of forged and fabricated debenture certificates ("Certificates") in the name of false entity Bikaji Holdings Private Limited and passing on the Certificates as Certificates belonging to the Bikaji group. The matter is currently pending.

Actions by statutory or regulatory authorities against our Company

Show Cause Notices

As on the date of this Draft Red Herring Prospectus, there are no pending show cause notices issued against our Company.

Other pending actions by regulatory and statutory authorities against our Company

As on the date of this Draft Red Herring Prospectus, except as disclosed below, there are no pending actions by regulatory or statutory authorities initiated against our Company.

During the course of our business operations, our Company has received certain notices and intimations from
various statutory and regulatory authorities such as office of designated food inspector/food safety officers
under the Food Safety and Standards Act, 2006 and under the erstwhile Prevention of Food Adulteration Act,
1954 (i) declaring our products to be substandard or not conforming to the specifications mentioned in the
packaging or adulterated; (ii) alleging misbranding or deficient packaging of our products and around 22
complaints have been filed against our Company which are presently pending before different adjudicatory

forums. Some of these complaints have been decided against our Company and penalties have been levied against our Company. Our Company has filed appeals in such cases. Further, in two of these cases, our individual Promoters Shiv Ratan Agarwal and Deepak Agarwal and our Director Shweta Agarwal amongst others have also been named as party and in one case our Director Sachin Kumar Bhartiya amongst others have been named as a party.

- 2. The Food Inspector has filed a complaint against several persons including Ashwin Agrawal ("Accused No. 1") and our Company before the Court of Chief Judicial Magistrate, Jaipur City, Jaipur under the provisions of Prevention of Food Adulteration Act, 1954 ("PFA Act") alleging adulteration in samples of "Papad" thereby resulting in commission of an offence punishable under relevant provisions of the PFA Act. The matter is currently pending.
- 3. The Food Inspector has filed a complaint against several persons including our Company before the Court of Judicial Magistrate First Class, Gwalior District, Madhya Pradesh under the provisions of Prevention of Food Adulteration Act, 1954 ("PFA Act") alleging adulteration in samples of "Soan Papadi" thereby resulting in commission of an offence punishable under relevant provisions of the PFA Act. The matter is currently pending.
- 4. The Food Safety Officer has filed a complaint against several persons including our Company before the Court of Chief Judicial Magistrate, Bara, Madhya Pradesh under the provisions of Food Safety and Standards Act, 2006 ("FSS Act") alleging that the samples of "Kesar Bati" are unsafe for consumption thereby resulting in commission of an offence punishable under Sections 26, 52 and 59 of the FSS Act. The matter is currently pending.

Other pending material litigation involving our Company

Material civil proceedings against our Company

As on the date of this Draft Red Herring Prospectus, except as disclosed below, there are no pending material civil proceedings initiated against our Company.

- Ramswaroop Rathi ("Appellant") has filed three appeals before the Sub-Divisional Officer ("SDO") against our Company, Mangilal Bishnoi and Tehsildar, Bikaner, Rajasthan ("Tehsildar") challenging three separate orders passed by the Tehsildar in relation to several parcels of land registered in the name of our Company. The SDO vide its common order dated February 2, 2019 ("SDO Order") dismissed all these appeals. The Appellant challenged the SDO Order before the Court of Divisional Commissioner, Bikaner, Rajasthan. The matters are currently pending.
- 2. Ramswaroop Rathi has filed a civil suit before the Court of Civil Judge, Bikaner, Rajasthan against the Managing Director, Jodhpur Vidyut Vitran Nigam Limited ("JVVNL"), Assistant Engineer, JVVNL and our Company (collectively the "Defendants") alleging that the JVVNL has illegally provided electricity connection to our Company on the agricultural land without following the prescribed procedure and has prayed for grant of injunction against the Defendants and for removal of electricity equipment installed by JVVNL. Our Company has filed its reply denying all the allegations. The matter is currently pending.
- 3. Ramswaroop Rathi ("Plaintiff") has filed a civil suit before the Court of Civil Judge, Bikaner, Rajasthan against our Company and Secretary, Urban Development Trust, Bikaner alleging that our Company is illegally constructing a treatment plant on the agricultural land without its conversion into the non-agricultural land and by occupying the additional land which forms part of the road between the land of the Plaintiff and of our Company thereby depriving Plaintiff the right of easement. Further, the Plaintiff has alleged that the construction of the treatment plant near his land will lead to the spread of diseases and epidemic in the area. The Plaintiff has prayed for permanent injunction against our Company seeking stoppage of the construction and demolition of the construction work already carried out and restoration of the easement right. The matter is currently pending.

Material civil proceedings by our Company

As on the date of this Draft Red Herring Prospectus, there are no pending material civil proceedings initiated by our Company.

2. Litigation involving our Subsidiary

Outstanding criminal litigation involving our Subsidiary

As on the date of this Draft Red Herring Prospectus, there are no outstanding criminal proceedings involving our Subsidiary.

Actions by statutory or regulatory authorities against our Subsidiary

As on the date of this Draft Red Herring Prospectus, there are no pending actions initiated by any statutory or regulatory authority involving our Subsidiary.

Other pending material litigation involving our Subsidiary

As on the date of this Draft Red Herring Prospectus, there are no pending material proceedings involving our Subsidiary.

3. Litigations involving our Promoters

Outstanding criminal litigations against our Promoters

As on the date of this Draft Red Herring Prospectus, except as disclosed below, there are no outstanding criminal proceedings against our Promoters.

- 1. Ramswaroop Rathi ("Applicant") has filed an application under Section 133 of Code of Criminal Procedure, 1973 before the Court of Additional District Magistrate, Bikaner, Rajasthan against our individual Promoter Shiv Ratan Agarwal alleging that our Company has illegally constructed a treatment plant nearby the Applicant's premises without following the proper legal procedure and without seeking approvals from various government departments such as the pollution control board. The Applicant has further alleged that setting up of the treatment plant (along with a pipeline) near his premises is causing nuisance to the general public in the area and has prayed for an immediate direction to the authorities for removal of the public nuisance. The matter is currently pending.
- 2. Bikaner Vyapar Udyog Mandal ("Mandal"), President of Patron Council, Anantveer Jain and Mandal, Secretary, Champakamal Surana (collectively, the "Plaintiffs") filed a criminal complaint under Sections 420, 467, 468, 471, 406, 409, 379 and 120B of the Indian Penal Code, 1860, read with Section 200 of the Code of Criminal Procedure, 1973 before the Chief Judicial Magistrate, Bikaner, Rajasthan ("CJM Court") against our Promoter, Shiv Ratan Agarwal and others (collectively, the "Defendants"), alleging that the Defendants have been (i) obstructing the elections for formation of the new executive committee of the Mandal after the expiry of their term in January 2011; (ii) making unauthorised use of and destroying the movable and immovable properties of the Mandal; (iii) collecting the rent received from unauthorised use of the movable and immovable properties of the Mandal and using for personal interests; and (iv) preparing and keeping fake records of the activities and finances of the Mandal. The matter is currently pending.
- 3. For details in relation to the proceedings initiated against our individual Promoters Shiv Ratan Agarwal and Deepak Agarwal by statutory and regulatory authorities such as office of designated food inspector/food safety officers under the Food Safety and Standards Act, 2006, see "Actions by statutory or regulatory authorities against our Company Other pending actions by regulatory and statutory authorities against our Company" on page 321.
- 4. For details in relation to the criminal complaint filed by Ashwin Agrawal against our individual Promoters Shiv Ratan Agarwal and Deepak Agarwal, see "Litigation involving our Company Outstanding criminal Litigation against our Company" on page 321.

Outstanding criminal litigations by our Promoters

As on the date of this Draft Red Herring Prospectus, except as disclosed below, there are no outstanding criminal proceedings by our Promoters.

Our Promoter Deepak Agarwal filed a criminal complaint before Sadar Police Station, Rathkana Colony, Bikaner against unknown person alleging that some unknown person had illegally withdrawn a sum amounting to ₹ 50,000

from his credit card. Thereafter a first information report was registered in this respect on January 17, 2016. The matter is currently pending.

Actions by statutory or regulatory authorities against our Promoters

As on the date of this Draft Red Herring Prospectus, except as disclosed in "Actions by statutory or regulatory authorities against our Company - Other pending actions by regulatory and statutory authorities against our Company", there are no outstanding actions by statutory and regulatory authorities against our Promoters.

Other pending material litigations involving our Promoters

As on the date of this Draft Red Herring Prospectus, there are no pending material proceedings involving our Promoters.

Disciplinary action taken against our Promoters in the five fiscals preceding the date of this Draft Red Herring Prospectus by SEBI or any stock exchange

Nil

4. Litigation involving our Directors

Outstanding criminal litigations against our Directors

- 1. For details in relation to the application under Section 133 of Code of Criminal Procedure, 1973 filed against Shiv Ratan Agarwal, see "Litigations involving our Promoter Outstanding criminal litigations against our Promoters" on page 323.
- 2. For details in relation to the criminal complaint under various provisions of the Indian Penal Code, 1860, read with Section 200 of the Code of Criminal Procedure, 1973 filed against Shiv Ratan Agarwal, see "Litigations involving our Promoter Outstanding criminal litigations against our Promoters" on page 323.
- 3. For details in relation to the proceedings initiated against Shiv Ratan Agarwal by statutory and regulatory authorities such as office of designated food inspector/food safety officers under the Food Safety and Standards Act, 2006, see "Actions by statutory or regulatory authorities against our Company Other pending actions by regulatory and statutory authorities against our Company" on page 321.
- 4. For details in relation to the proceedings initiated against Deepak Agarwal by statutory and regulatory authorities such as office of designated food inspector/food safety officers under the Food Safety and Standards Act, 2006, see "Actions by statutory or regulatory authorities against our Company Other pending actions by regulatory and statutory authorities against our Company" on page 321.
- 5. For details in relation to the criminal complaint filed by Ashwin Agrawal against Shiv Ratan Agarwal and Deepak Agarwal, see "Litigation involving our Company Outstanding criminal Litigation against our Company" on page [●].
- 6. For details in relation to the proceedings initiated against Shweta Agarwal by statutory and regulatory authorities such as office of designated food inspector/food safety officers under the Food Safety and Standards Act, 2006, see "Actions by statutory or regulatory authorities against our Company Other pending actions by regulatory and statutory authorities against our Company" on page 321.
- 7. For details in relation to the proceedings initiated against Sachin Kumar Bhartiya by statutory and regulatory authorities such as office of designated food inspector/food safety officers under the Food Safety and Standards Act, 2006, see "Actions by statutory or regulatory authorities against our Company Other pending actions by regulatory and statutory authorities against our Company" on page 321.

Outstanding criminal litigations by our Directors

For details in relation to the criminal complaint filed by Deepak Agarwal, see "Litigations involving our Promoter - Outstanding criminal litigations by our Promoters" on page 323.

Actions by statutory or regulatory authorities against our Directors

As on the date of this Draft Red Herring Prospectus, except as disclosed in "Actions by statutory or regulatory authorities against our Company - Other pending actions by regulatory and statutory authorities against our Company", there are no pending actions by statutory and regulatory authorities against our Directors.

Other pending material litigations involving our Directors

As on the date of this Draft Red Herring Prospectus, there are no pending material proceedings involving our Directors.

5. Tax proceedings against our Company, Subsidiary, Promoters and Directors

Set out herein below are details of claims relating to direct and indirect taxes against our Company, Subsidiary, Promoters and Directors.

Nature of case	Number of cases	Demand amount involved* (in ₹ million)
Our Company		
Direct tax	Nil	Nil
Indirect tax	4	11.56
Subsidiary		
Direct tax	Nil	Nil
Indirect tax	Nil	Nil
Promoter		
Direct tax	Nil	Nil
Indirect tax	Nil	Nil
Directors		
Direct tax	Nil	Nil
Indirect tax	Nil	Nil

^{*}To the extent quantifiable

6. Outstanding dues to creditors

As per the Materiality Policy, a creditor of our Company shall be considered 'material' ("**Material Creditors**") for the purpose of disclosure in this Draft Red Herring Prospectus, if amounts due to such creditor by our Company is equal to or in excess of 5 % of the trade payables of our Company as on September 30, 2021. Accordingly, a creditor has been considered 'material' if the amount due to such creditor exceeds ₹ 32.94 million as on September 30, 2021.

As of September 30, 2021, outstanding dues to Material Creditors, micro, small and medium enterprises and other creditors is as follows:

S. No.	Type of creditor	No. of cases	Amount outstanding (₹ in million)
1.	Dues to micro enterprises and small enterprises*	55	93.46
2.	Dues to Material Creditor(s)	2	111.13
3.	Dues to other creditors	761	454.28
	Total	818	658.87

^{*}As defined under the Micro, Small and Medium Enterprises Development Act, 2006, as amended.

The details pertaining to outstanding dues to Material creditors, along with the name and amounts involved for each such Material Creditor, are available on the website of our Company at www.bikaji.com.

7. Litigation involving our Group Companies

Rajasthan State Industrial Development and Investment Corporation ("RIICO") issued a show cause notice dated April 30, 2019 to Hanuman Agrofood Private Limited ("Hanuman Agrofood") in respect of delays on part of Hanuman Agrofood in carrying out production on the land allotted to it by RIICO on preferential basis. Hanuman Agrofood replied to the show cause notice pursuant to its letter dated June 10, 2019. However, the land in question

was cancelled by the unit officer of RIICO pursuant to its letter dated November 25, 2019 ("Cancellation Order"). Aggrieved by this, Hanuman Agrofood filed an appeal dated January 13, 2020 before the chairman of RIICO ("Chairman, RIICO") requesting the Cancellation Order. However, the Chairman, RIICO upheld the cancellation Order. Thereafter, Hanuman Agrofood filed another appeal dated September 18, 2020 ("Second Appeal") before the Infrastructure Development Committee ("IDC"). The matter is currently pending.

8. Material Developments

Except as disclosed in "Management's Discussion and Analysis of Financial Condition and Results of Operations" on page 271, there have been no material developments, since the date of the last financial statements disclosed in this Draft Red Herring Prospectus, any circumstances, which materially and adversely affect, or are likely to affect our trading or profitability of our Company or the value of our assets or our ability to pay our liabilities within the next 12 months.

GOVERNMENT AND OTHER APPROVALS

Except as disclosed herein, we have obtained all material consents, licenses, permissions, registrations and approvals, from various governmental statutory and regulatory authorities, which are necessary for undertaking our current business activities and operations. Except as disclosed below, no further material approvals are required for carrying on the present business activities and operations of our Company. In the event any of the approvals and licenses that are required for our business operations expire in the ordinary course, we make applications for their renewal from time to time. Unless otherwise stated, these approvals are valid as on the date of this Draft Red Herring Prospectus. For incorporation details of our Company, see "History and Certain Corporate Matters" on page 167.

For details in connection with the regulatory and legal framework within which our Company operates, see "Key Regulations and Policies in India" on page 161. For details of risk associated with not obtaining or delay in obtaining the requisite approvals, see "Risk Factors – Failure to obtain or renew approvals, licenses, registrations and permits to operate our business in a timely manner, or at all, may adversely affect our business, financial condition, cash flows and results of operations." on page 45.

In view of the key approvals listed below, our Company can undertake this Offer, current business activities and operations.

I. Approvals relating to the Offer

For details regarding the approvals and authorisations obtained by our Company in relation to the Offer, see "Other Statutory and Regulatory Disclosures – Authority for the Offer" on page 330.

II. Material approvals relating to our Company

A. Tax related approvals of our Company

- (a) Permanent Account Number issued by the Income Tax Department, Government of India, under the Income Tax Act, 1961.
- (b) Tax deduction account number issued by the Income Tax Department, Government of India, under the Income Tax Act, 1961.
- (c) Identification numbers issued under the Goods and Service Tax Act, 2017 by the Government of India and State Governments for GST payments, as applicable.
- (d) Import-export code issued under the Foreign Trade (Development and Regulation) Act, 1992.

B. Key business related approvals

(i) Environment related approvals

- (a) Approvals obtained from the Rajasthan State Pollution Control Board under the Air (Prevention and Control of Pollution) Act, 1981 (the "Air Act") and Water (Prevention and Control of Pollution) Act, 1974 (the "Water Act") such as consent to operate and consent to establish for the facilities in Bichhwal and Karni;
- (b) Consent to operate from the Maharashtra Pollution Control Board under the Air (Prevention and Control of Pollution) Act, 1981 (the "Air Act"), Water (Prevention and Control of Pollution) Act, 1974 (the "Water Act") and Hazardous and Other Wastes (Management and Transboundary Movement) Rules, 2016 for the facility in Mumbai; and
- (c) Certificate of provisional membership with common hazardous waste treatment storage and disposal facility.

(ii) Labour related approvals

(a) Registrations and licences under the Factories Act, 1948;

- (b) Registrations under the Employees State Insurance Act, 1948;
- (c) Registrations under the Employees Provident Fund and Miscellaneous Provisions Act, 1952; and
- (d) Registration under the relevant state Shops and Establishments' legislation.

C. Industry related approvals

- (a) Acknowledgement of receipt of our Industrial Entrepreneurs Memorandum;
- (b) Approvals from relevant authorities for obtaining registrations under the Food Safety and Standards Act, 2006, Legal Metrology Act, 2009 and Boilers Act, 1923, rules and regulations made thereunder;
- (c) Certifications under Agricultural and Processed Food Products Export Development Authority Act, 1985;
- (d) Approval under Petroleum Act, 1934 and the rules and regulations made thereunder;
- (e) No-objection certificate from the state fire and emergency services department, as applicable; and
- (f) Permissions under the Electricity Act, 2003 and rules framed thereunder, along with the Central Electricity Authority (Measures relating to Safety and Electric supply) Regulations, 2010.

III. Material approvals which have expired and renewal applications made, but not yet received by our Company

Bichhwal E 1A, 1B, 1C facility

(a) Application for renewal of no-objection certificate from state fire department dated July 21, 2021 made by our Company to the Bikaner Nagar Nigam.

Bichhwal F-178, E-188 facility

(a) Application for renewal of no-objection certificate from state fire department dated July 21, 2021 made by our Company to the Bikaner Nagar Nigam; and

Bichhwal F-196, 199 facility

(a) Application for renewal of no-objection certificate from state fire department dated July 21, 2021 made by our Company to the Bikaner Nagar Nigam; and

Mumbai facility

- (a) Application for renewal of consent to establish dated December 16, 2021 made by our Company to Maharashtra Pollution Control Board; and
- (b) Application for renewal of authorisation under the Hazardous & other Wastes (Management & Transboundary Movement) Rules, 2016 dated December 16, 2021.

Intellectual Property Rights

Trademarks

Our Company has obtained and has applied for registrations in respect to its intellectual property. As of September 30, 2021, our Company has 237 registered trademarks in India under various classes, including classes 5, 16, 29, 30, 32 and 34 of the Trade Marks Act, 1999. These include registrations in respect of certain of our key brands, including 'Bikaji', our logo. Further, our Company has also obtained registrations for 22 trademarks across several

jurisdictions, including Australia, Germany, Japan, South Africa, Nepal, Canada, Malaysia, USA, Singapore, UK, UAE, and China, for trademark registrations in respect of our logo 'Bikaji'.

Further, as of September 30, 2021, our Company has made applications for an additional 79 trademarks in India.

For further details, see "Risk Factors - While certain of our trademarks and copyright used by us for our business are registered, any inability to protect our intellectual property from third party infringement may adversely affect our business and prospects." on page 29.

Copyright

As of September 30, 2021, our Company has about 25 registered "artistic works" in India.

For further details with respect to our intellectual property, see "Our Business – Intellectual Property" on page 159.

OTHER REGULATORY AND STATUTORY DISCLOSURES

Authority for the Offer

The Offer has been authorised by our Board pursuant to a resolution passed at its meeting held on November 15, 2021.

Further, our Board has taken on record the respective approvals for the Offer for Sale by the Selling Shareholders in its meeting held on November 30, 2021.

Our Board has approved this Draft Red Herring Prospectus pursuant to its resolution dated February 22, 2022.

The Offer for Sale has been authorised by the Selling Shareholders as follows:

Selling Shareholder	Aggregate value of dilution in the Offer for Sale	Date of corporate approval	Date of consent letter
Shiv Ratan Agarwal	Up to 2,500,000 Equity Shares	NA	February 19, 2022
	aggregating to ₹ [•] million		
Deepak Agarwal	Up to 2,500,000 Equity Shares	NA	February 19, 2022
	aggregating to ₹ [•] million		
India 2020 Maharaja, Limited	Up to 12,110,967 Equity Shares	February 18, 2022	February 18, 2022
	aggregating to ₹ [•] million		
Intensive Softshare Private Limited	Up to 50,000 Equity Shares	February 19, 2022	February 19, 2022
	aggregating to ₹ [•] million		
IIFL Special Opportunities Fund	Up to 3,110,056 Equity Shares	December 8, 2021	February 19, 2022
	aggregating to ₹ [•] million		
IIFL Special Opportunities Fund – Series 2	Up to 1,995,552 Equity Shares	December 8, 2021	February 19, 2022
	aggregating to ₹ [•] million		
IIFL Special Opportunities Fund – Series 3	Up to 9,76,179 Equity Shares	December 8, 2021	February 19, 2022
	aggregating to ₹ [•] million		
IIFL Special Opportunities Fund – Series 4	Up to 27,53,339 Equity Shares	December 8, 2021	February 19, 2022
	aggregating to ₹ [•] million		
IIFL Special Opportunities Fund – Series 5	Up to 21,62,226 Equity Shares	December 8, 2021	February 19, 2022
	aggregating to ₹ [•] million		
Avendus Future Leaders Fund I	Up to 12,15,665 Equity Shares	February 8, 2022	February 19, 2022
	aggregating to ₹ [•] million		

Our Company received in-principle approvals from BSE and NSE for the listing of the Equity Shares pursuant to letters dated [•] and [•], respectively.

Prohibition by SEBI or other Governmental Authorities

Our Company, our Subsidiary, our Promoters, our Directors, the members of the Promoter Group, the kartas of Shiv Ratan Agarwal (HUF) and Deepak Agarwal (HUF) and each of the Selling Shareholders are not prohibited from accessing the capital markets and have not been debarred from buying, selling or dealing in securities under any order or direction passed by SEBI or any securities market regulator in any jurisdiction or any other authority/court.

Confirmation in relation to RBI circular dated July 1, 2016

Neither our Company, nor any of our Promoters or Directors have been declared as fraudulent borrowers by the lending banks or financial institution or consortium, in terms of the Master Directions on Frauds – Classification and Reporting by commercial banks and select FIs dated July 1, 2016, as amended, issued by the Reserve Bank of India.

Compliance with the Companies (Significant Beneficial Ownership) Rules, 2018

Our Company, Selling Shareholders, our Promoters and the members of the Promoter Group are in compliance with the Companies (Significant Beneficial Owners) Rules, 2018, to the extent applicable.

Directors associated with the Securities Market

Except Nikhil Kishorchandra Vora who is associated with Sixth Sense Ventures Advisors LLP, an alternative investment fund, as a founder and chief executive officer none of the Directors are, in any manner, associated with the securities market.

There are no outstanding action(s) initiated by SEBI against the Directors of our Company in the five years preceding the date of this Draft Red Herring Prospectus.

Eligibility for the Offer

Our Company is eligible for the Offer in accordance with Regulation 6(1) of the SEBI ICDR Regulations, and is in compliance with the conditions specified therein in the following manner:

- Our Company has had net tangible assets of at least ₹30 million, calculated on a restated and consolidated basis, in each of the preceding three full years (of 12 months each);
- Our Company has an average operating profit of at least ₹150 million, calculated on a restated and consolidated basis, during the preceding three years (of 12 months each), with operating profit in each of these preceding three years;
- Our Company has a net worth of at least ₹10 million in each of the preceding three full years (of 12 months each), calculated on a restated and consolidated basis; and
- Our Company has not changed its name in the last one year.

Our Company's net tangible assets, operating profits and net worth, derived from the Restated Financial Statements included in this Draft Red Herring Prospectus as at, and for the last three Fiscals are set forth below:

(in ₹ million, unless otherwise stated)

D (1)	As at and for the Fiscal ended								
Particulars	March 31, 2021	March 31, 2020	March 31, 2019						
Restated net tangible assets (A)	6,263.57	5,531.21	4,977.99						
Restated monetary assets (B)	937.08	1,001.96	941.44						
Monetary assets, as a percentage of net tangible	14.96	18.11	15.03						
assets, as restated (in %) (C) = (B) $/$ (A)*100									
Operating profit/ (loss), as restated	1,127.95	630.42	705.18						
Net worth, as restated	6,041.02	5,291.65	4,697.72						

Notes:

- 1) "Net Tangible Assets" assets have been defined as the sum of total assets of the issuer, excluding right of use assets and other intangible assets reduced by total liabilities excluding current and non-current lease liabilities and deferred tax liabilities (net).
- 2) Monetary assets have been computed by taking the sum of all components of the Cash and Cash Equivalents and Bank Balance other than cash and cash equivalent (other than balance with bank held as margin money and Bank Deposits with residual maturity period of more than 12 months) maintained by the Company.
- 3) Restated operating profits means restated profit after tax plus tax expenses, finance costs, fair value adjustment on investment, loss due to fire minus other income.
- 4) "Net worth" means the aggregate value of the paid-up share capital and all reserves created out of the profits and securities premium account and debit or credit balance of profit and loss account, after deducting the aggregate value of the accumulated losses, miscellaneous expenditure not written off, as per the restated balance sheet, but does not include reserves created out of revaluation of assets, capital reserve, foreign currency translation reserve, write-back of depreciation as on March 31, 2021, 2020 and 2019.

Our Company confirms that it is in compliance with the conditions specified in Regulation 7(1) of the SEBI ICDR Regulations, to the extent applicable.

Further, our Company confirms that it is not ineligible to make the Offer in terms of Regulation 5 of the SEBI ICDR Regulations, to the extent applicable.

The details of our compliance with Regulation 5 and Regulation 7(1) of the SEBI ICDR Regulations are as follows:

- (a) None of our Company, our Promoters, members of our Promoter Group, our Directors or the Selling Shareholders are debarred from accessing the capital markets by SEBI;
- (b) None of our Promoters or Directors are promoters or directors of companies which are debarred from accessing the capital markets by SEBI;
- (c) None of our Company, our Promoters, or Directors is a Wilful Defaulter or a Fraudulent Borrower;
- (d) None of our Promoters or Directors has been declared a Fugitive Economic Offender;
- (e) Other than options outstanding in terms of the ESOP Plan, there are no outstanding convertible securities of our Company or any other right which would entitle any person with any option to receive Equity Shares of our Company as on the date of filing of this Draft Red Herring Prospectus;
- (f) Our Company along with Registrar to the Offer has entered into tripartite agreements dated April 19, 2018 and April 18, 2018 with NSDL and CDSL, respectively, for dematerialization of the Equity Shares. Further, our Company shall enter into a tripartite agreement with the respective Depositories and the Registrar to the Offer prior to the filing of the Red Herring Prospectus with RoC;
- (g) The Equity Shares of our Company held by the Promoters are in the dematerialised form; and
- (h) All the Equity Shares are fully paid-up and there are no partly paid-up Equity Shares as on the date of filing of this Draft Red Herring Prospectus.

Further, in accordance with Regulation 49(1) of the SEBI ICDR Regulations, our Company shall ensure that the number of Allottees under the Offer shall be not less than 1,000.

Each of the Selling Shareholders has severally and not jointly confirmed compliance with Regulation 8 of the SEBI ICDR Regulations and approved its participation in the Offer for Sale in relation to its portion of the Offered Shares.

DISCLAIMER CLAUSE OF SEBI

IT IS TO BE DISTINCTLY UNDERSTOOD THAT SUBMISSION OF THIS DRAFT RED HERRING PROSPECTUS TO SEBI SHOULD NOT, IN ANY WAY, BE DEEMED OR CONSTRUED THAT THE SAME HAS BEEN CLEARED OR APPROVED BY SEBI. SEBI DOES NOT TAKE ANY RESPONSIBILITY EITHER FOR THE FINANCIAL SOUNDNESS OF ANY SCHEME OR THE PROJECT FOR WHICH THE OFFER IS PROPOSED TO BE MADE OR FOR THE CORRECTNESS OF THE STATEMENTS MADE OR OPINIONS EXPRESSED IN THIS DRAFT RED HERRING PROSPECTUS. THE BRLMS, BEING JM FINANCIAL LIMITED, AXIS CAPITAL LIMITED, IIFL SECURITIES LIMITED, INTENSIVE FISCAL SERVICES PRIVATE LIMITED AND KOTAK MAHINDRA CAPITAL COMPANY LIMITED HAVE CERTIFIED THAT THE DISCLOSURES MADE IN THIS DRAFT RED HERRING PROSPECTUS ARE GENERALLY ADEQUATE AND ARE IN CONFORMITY WITH THE SECURITIES AND EXCHANGE BOARD OF INDIA (ISSUE OF CAPITAL AND DISCLOSURE REQUIREMENTS) REGULATIONS, 2018, AS AMENDED. THIS REQUIREMENT IS TO FACILITATE INVESTORS TO TAKE AN INFORMED DECISION FOR MAKING AN INVESTMENT IN THE PROPOSED OFFER.

IT SHOULD ALSO BE CLEARLY UNDERSTOOD THAT WHILE THE COMPANY IS PRIMARILY RESPONSIBLE FOR THE CORRECTNESS, ADEQUACY AND DISCLOSURE OF ALL RELEVANT INFORMATION IN THIS DRAFT RED HERRING PROSPECTUS, THE BRLMs ARE EXPECTED TO EXERCISE DUE DILIGENCE TO ENSURE THAT THE COMPANY AND THE SELLING SHAREHOLDERS DISCHARGE THEIR RESPONSIBILITY ADEQUATELY IN THIS BEHALF AND TOWARDS THIS PURPOSE, THE BRLMs HAVE FURNISHED TO SEBI, A DUE DILIGENCE CERTIFICATE DATED FEBRUARY 22, 2022 IN THE FORMAT PRESCRIBED UNDER SCHEDULE V(A) OF THE SECURITIES AND EXCHANGE BOARD OF INDIA (ISSUE OF CAPITAL AND DISCLOSURE REQUIREMENTS) REGULATIONS, 2018, AS AMENDED.

THE FILING OF THIS DRAFT RED HERRING PROSPECTUS DOES NOT, HOWEVER, ABSOLVE THE COMPANY FROM ANY LIABILITIES UNDER THE COMPANIES ACT, 2013 OR FROM THE

REQUIREMENT OF OBTAINING SUCH STATUTORY OR OTHER CLEARANCES AS MAY BE REQUIRED FOR THE PURPOSE OF THE OFFER. SEBI FURTHER RESERVES THE RIGHT TO TAKE UP, AT ANY POINT OF TIME, WITH THE BRLMS, ANY IRREGULARITIES OR LAPSES IN THIS DRAFT RED HERRING PROSPECTUS.

Disclaimer from our Company, our Directors, the Selling Shareholders and the BRLMs

Our Company, the Directors, the Selling Shareholders and the BRLMs accept no responsibility for statements made otherwise than in this Draft Red Herring Prospectus or in the advertisements or any other material issued by or at our Company's instance and anyone placing reliance on any other source of information, including our Company's website www.bikaji.com would be doing so at his or her own risk. The Selling Shareholders, its respective directors, affiliates, associates and officers accept or undertake no responsibility for any statements other than those specifically undertaken or confirmed by the Selling Shareholder in relation to itself and its Offered Shares.

The BRLMs accepts no responsibility, save to the limited extent as provided in the Offer Agreement and as will be provided under the Underwriting Agreement.

All information shall be made available by our Company, the Selling Shareholders and the BRLMs to the public and investors at large and no selective or additional information would be available for a section of the investors in any manner whatsoever, including at road show presentations, in research or sales reports, at Bidding centres or elsewhere.

None among the Selling Shareholders shall be liable for any failure in (i) uploading the Bids due to faults in any software/ hardware system or otherwise; or (ii) the blocking of Bid Amount in the ASBA Account on receipt of instructions from the Sponsor Bank on account of any errors, omissions or non-compliance by various parties involved in, or any other fault, malfunctioning or breakdown in, or otherwise, in the UPI Mechanism.

Bidders will be required to confirm and will be deemed to have represented to our Company, the Selling Shareholders, Underwriters and their respective directors, partners, designated partners, officers, agents, affiliates, and representatives that they are eligible under all applicable laws, rules, regulations, guidelines and approvals to acquire the Equity Shares and will not issue, sell, pledge, or transfer the Equity Shares to any person who is not eligible under any applicable laws, rules, regulations, guidelines and approvals to acquire the Equity Shares. Our Company, the Selling Shareholders, Underwriters and their respective directors, partners, designated partners, officers, agents, affiliates, employees and representatives accept no responsibility or liability for advising any investor on whether such investor is eligible to acquire the Equity Shares.

The BRLMs and their respective associates and affiliates in their capacity as principals or agents may engage in transactions with, and perform services for, our Company, the Selling Shareholders and their respective group companies, affiliates or associates or third parties in the ordinary course of business and have engaged, or may in the future engage, in commercial banking and investment banking transactions with our Company, the Selling Shareholders and their respective group companies, affiliates or associates or third parties, for which they have received, and may in the future receive, compensation.

Disclaimer in respect of Jurisdiction

Any dispute arising out of the Offer will be subject to the jurisdiction of appropriate court(s) in Jaipur only.

The Offer is being made in India to persons resident in India (including Indian nationals resident in India who are competent to contract under the Indian Contract Act, 1872, HUFs, companies, corporate bodies and societies registered under the applicable laws in India and authorised to invest in shares, Indian Mutual Funds registered with SEBI, Indian financial institutions, commercial banks, regional rural banks, co-operative banks (subject to RBI permission), or trusts under applicable trust law and who are authorised under their constitution to hold and invest in shares, multilateral and bilateral development financial institutions, state industrial development corporations, insurance companies registered with IRDAI, provident funds (subject to applicable law) and pension funds, National Investment Fund, insurance funds set up and managed by the army and navy and insurance funds set up and managed by the Department of Posts, India) and permitted Non-Residents including FPIs and Eligible NRIs, AIFs, FVCIs (under Schedule I of the FEMA NDI Rules) and other eligible foreign investors, if any, provided that they are eligible under all applicable laws and regulations to purchase the Equity Shares.

This Draft Red Herring Prospectus does not constitute an invitation to subscribe to or purchase the Equity Shares in the Offer in any jurisdiction, including India. Invitations to subscribe to or purchase the Equity Shares in the Offer will be made only pursuant to the Red Herring Prospectus if the recipient is in India or the preliminary offering memorandum for the Offer, which comprises the Red Herring Prospectus and the preliminary international wrap for the Offer, if the recipient is outside India. No person outside India is eligible to Bid for Equity Shares in the Offer unless that person has received the preliminary offering memorandum for the Offer, which contains the selling restrictions for the Offer outside India.

Bidders are advised to ensure that any Bid from them does not exceed investment limits or the maximum number of Equity Shares that can be held by them under applicable law.

Eligibility and Transfer Restrictions

The Equity Shares offered in the Offer have not been and will not be registered under the U.S. Securities Act or any other applicable law of the United States and, unless so registered, may not be offered or sold within the United States, except pursuant to an exemption from, or in a transaction not subject to, the registration requirements of the U.S. Securities Act and applicable state securities laws. Accordingly, the Equity Shares are being offered and sold (i) within the United States only to persons reasonably believed to be "qualified institutional buyers" (as defined in Rule 144A under the U.S. Securities Act and referred to in this Draft Red Herring Prospectus as "U.S. QIBs") in transactions exempt from, or not subject to, the registration requirements of the U.S. Securities Act, and (ii) outside the United States in offshore transactions in compliance with Regulation S under the U.S. Securities Act and the applicable laws of the jurisdiction where those offers and sales are made. For the avoidance of doubt, the term "U.S. QIBs" does not refer to a category of institutional investors defined under applicable Indian regulations and referred to in this Draft Red Herring Prospectus as "QIBs".

The Equity Shares have not been and will not be registered, listed or otherwise qualified in any other jurisdiction outside India and may not be offered or sold, and Bids may not be made by persons in any such jurisdiction, except in compliance with the applicable laws of such jurisdiction.

Until the expiry of 40 days after the commencement of this Offer, an offer or sale of Equity Shares within the United States by a dealer (whether or not it is participating in this Offer) may violate the registration requirements of the U.S. Securities Act if such an offer for sale is made otherwise than in compliance with the available exemptions from registration under the U.S. Securities Act.

Equity Shares Offered and Sold within the United States

Each purchaser that is acquiring the Equity Shares offered pursuant to this Offer within the United States, by its acceptance of this Draft Red Herring Prospectus and of the Equity Shares, will be deemed to have acknowledged, represented to and agreed with our Company and the BRLMs that it has received a copy of this Draft Red Herring Prospectus and such other information as it deems necessary to make an informed investment decision and that:

- 1. the purchaser is authorized to consummate the purchase of the Equity Shares offered pursuant to this Offer in compliance with all applicable laws and regulations;
- 2. the purchaser acknowledges that the Equity Shares offered pursuant to this Offer have not been and will not be registered under the U.S. Securities Act or with any securities regulatory authority of any state of the United States and accordingly may not be offered or sold within the United States except pursuant to an exemption from, or in a transaction not subject to, the registration requirements of the U.S. Securities Act;
- 3. the purchaser (i) is a U.S. QIB, (ii) is aware that the sale to it is being made in a transaction exempt from or not subject to the registration requirements of the U.S. Securities Act, and (iii) is acquiring such Equity Shares for its own account or for the account of a U.S. QIB with respect to which it exercises sole investment discretion:
- 4. the purchaser is not an affiliate of our Company or a person acting on behalf of an affiliate;
- 5. if, in the future, the purchaser decides to offer, resell, pledge or otherwise transfer such Equity Shares, or any economic interest therein, such Equity Shares or any economic interest therein may be offered, sold, pledged or otherwise transferred only (A) (i) to a person whom the beneficial owner and/or any person

acting on its behalf reasonably believes is a U.S. QIB in a transaction meeting the requirements of Rule 144A under the U.S. Securities Act or (ii) in an offshore transaction complying with Rule 903 or Rule 904 of Regulation S under the U.S. Securities Act and (B) in accordance with all applicable laws, including the securities laws of the states of the United States. The purchaser understands that the transfer restrictions will remain in effect until our Company determines, in its sole discretion, to remove them;

- 6. the Equity Shares are "restricted securities" within the meaning of Rule 144(a)(3) under the U.S. Securities Act and no representation is made as to the availability of the exemption provided by Rule 144 for resales of any such Equity Shares;
- 7. the purchaser will not deposit or cause to be deposited such Equity Shares into any depositary receipt facility established or maintained by a depositary bank other than a Rule 144A restricted depositary receipt facility, so long as such Equity Shares are "restricted securities" within the meaning of Rule 144(a)(3) under the U.S. Securities Act;
- 8. the purchaser agrees that neither the purchaser, nor any of its affiliates, nor any person acting on behalf of the purchaser or any of its affiliates, will make any "directed selling efforts" as defined in Regulation S under the U.S. Securities Act in the United States with respect to the Equity Shares;
- 9. the purchaser understands that such Equity Shares (to the extent they are in certificated form), unless our Company determines otherwise in accordance with applicable law, will bear a legend substantially to the following effect:

THE EQUITY SHARES REPRESENTED HEREBY HAVE NOT BEEN AND WILL NOT BE REGISTERED UNDER THE U.S. SECURITIES ACT OF 1933, AS AMENDED (THE "U.S. SECURITIES ACT") OR WITH ANY SECURITIES REGULATORY AUTHORITY OF ANY STATE OR OTHER JURISDICTION OF THE UNITED STATES AND MAY NOT BE OFFERED, SOLD, PLEDGED OR OTHERWISE TRANSFERRED EXCEPT (1) TO A PERSON WHOM THE SELLER OR ANY PERSON ACTING ON ITS BEHALF REASONABLY BELIEVES IS A QUALIFIED INSTITUTIONAL BUYER WITHIN THE MEANING OF RULE 144A UNDER THE U.S. SECURITIES ACT IN A TRANSACTION MEETING THE REQUIREMENTS OF RULE 144A UNDER THE U.S. SECURITIES ACT, OR (2) IN AN OFFSHORE TRANSACTION COMPLYING WITH RULE 903 OR RULE 904 OF REGULATION S UNDER THE U.S. SECURITIES ACT, IN EACH CASE IN ACCORDANCE WITH ANY APPLICABLE SECURITIES LAWS OF ANY STATE OF THE UNITED STATES.

- 10. our Company will not recognize any offer, sale, pledge or other transfer of such Equity Shares made other than in compliance with the above-stated restrictions; and
- 11. the purchaser acknowledges that our Company, the BRLMs, their respective affiliates and others will rely upon the truth and accuracy of the foregoing acknowledgements, representations and agreements and agrees that, if any of such acknowledgements, representations and agreements deemed to have been made by virtue of its purchase of such Equity Shares are no longer accurate, it will promptly notify our Company, and if it is acquiring any of such Equity Shares as a fiduciary or agent for one or more accounts, it represents that it has sole investment discretion with respect to each such account and that it has full power to make the foregoing acknowledgements, representations and agreements on behalf of such account.

All Other Equity Shares Offered and Sold in this Offer

Each purchaser that is acquiring the Equity Shares offered pursuant to this Offer outside the United States, by its acceptance of this Draft Red Herring Prospectus and of the Equity Shares offered pursuant to this Offer, will be deemed to have acknowledged, represented to and agreed with our Company and the BRLMs that it has received a copy of this Draft Red Herring Prospectus and such other information as it deems necessary to make an informed investment decision and that:

- 1. the purchaser is authorized to consummate the purchase of the Equity Shares offered pursuant to this Offer in compliance with all applicable laws and regulations;
- 2. the purchaser acknowledges that the Equity Shares offered pursuant to this Offer have not been and will not be registered under the U.S. Securities Act or with any securities regulatory authority of any state of the United States and accordingly may not be offered or sold within the United States except pursuant to

an exemption from, or in a transaction not subject to, the registration requirements of the U.S. Securities

- 3. the purchaser is purchasing the Equity Shares offered pursuant to this Offer in an offshore transaction meeting the requirements of Rule 903 of Regulation S under the U.S. Securities Act;
- 4. the purchaser and the person, if any, for whose account or benefit the purchaser is acquiring the Equity Shares offered pursuant to this Offer, was located outside the United States at the time (i) the offer for such Equity Shares was made to it and (ii) when the buy order for such Equity Shares was originated and continues to be located outside the United States and has not purchased such Equity Shares for the account or benefit of any person in the United States or entered into any arrangement for the transfer of such Equity Shares or any economic interest therein to any person in the United States;
- 5. the purchaser is not an affiliate of our Company or a person acting on behalf of an affiliate;
- 6. if, in the future, the purchaser decides to offer, resell, pledge or otherwise transfer such Equity Shares, or any economic interest therein, such Equity Shares or any economic interest therein may be offered, sold, pledged or otherwise transferred only (A) (i) to a person whom the beneficial owner and/or any person acting on its behalf reasonably believes is a U.S. QIB in a transaction meeting the requirements of Rule 144A or (ii) in an offshore transaction complying with Rule 903 or Rule 904 of Regulation S under the U.S. Securities Act and (B) in accordance with all applicable laws, including the securities laws of the States of the United States. The purchaser understands that the transfer restrictions will remain in effect until our Company determines, in its sole discretion, to remove them;
- 7. the purchaser agrees that neither the purchaser, nor any of its affiliates, nor any person acting on behalf of the purchaser or any of its affiliates, will make any "directed selling efforts" as defined in Regulation S under the U.S. Securities Act in the United States with respect to the Equity Shares;
- 8. the purchaser understands that such Equity Shares (to the extent they are in certificated form), unless our Company determine otherwise in accordance with applicable law, will bear a legend substantially to the following effect:

THE EQUITY SHARES REPRESENTED HEREBY HAVE NOT BEEN AND WILL NOT BE REGISTERED UNDER THE U.S. SECURITIES ACT OF 1933, AS AMENDED (THE "U.S. SECURITIES ACT") OR WITH ANY SECURITIES REGULATORY AUTHORITY OF ANY STATE OR OTHER JURISDICTION OF THE UNITED STATES AND MAY NOT BE OFFERED, SOLD, PLEDGED OR OTHERWISE TRANSFERRED EXCEPT (1) TO A PERSON WHOM THE SELLER OR ANY PERSON ACTING ON ITS BEHALF REASONABLY BELIEVES IS A QUALIFIED INSTITUTIONAL BUYER WITHIN THE MEANING OF RULE 144A UNDER THE U.S. SECURITIES ACT IN A TRANSACTION MEETING THE REQUIREMENTS OF RULE 144A UNDER THE SECURITIES ACT, OR (2) IN AN OFFSHORE TRANSACTION COMPLYING WITH RULE 903 OR RULE 904 OF REGULATION S UNDER THE U.S. SECURITIES ACT, IN EACH CASE IN ACCORDANCE WITH ANY APPLICABLE SECURITIES LAWS OF ANY STATE OF THE UNITED STATES.

- 9. our Company will not recognize any offer, sale, pledge or other transfer of such Equity Shares made other than in compliance with the above-stated restrictions; and
- 10. the purchaser acknowledges that our Company, the BRLMs, their respective affiliates and others will rely upon the truth and accuracy of the foregoing acknowledgements, representations and agreements and agrees that, if any of such acknowledgements, representations and agreements deemed to have been made by virtue of its purchase of such Equity Shares are no longer accurate, it will promptly notify our Company, and if it is acquiring any of such Equity Shares as a fiduciary or agent for one or more accounts, it represents that it has sole investment discretion with respect to each such account and that it has full power to make the foregoing acknowledgements, representations and agreements on behalf of such account.

Further, each Bidder where required must agree in the Allotment Advice that such Bidder will not sell or transfer any Equity Shares or any economic interest therein, including any offshore derivative instruments, such as participatory notes, issued against the Equity Shares or any similar security, other than pursuant to an exemption from, or in a transaction not subject to, the registration requirements of the U.S. Securities Act.

European Economic Area

In relation to each European Economic Area State that has implemented the Prospectus Directive (Directive 2003/71/EC) and amendments thereto, including Directive 2010/73/EU and to the extent applicable, Prospectus Regulation (EU) 2017/1129 (each, a "Relevant Member State"), an offer to the public of any Equity Shares may be made at any time under the following exemptions under the Prospectus Regulations, if they have been implemented in that Relevant Member State:

- (a) to any legal entity which is a qualified investor as defined under the Prospectus Regulations;
- (b) to fewer than 150 natural or legal persons (other than qualified investors as defined under the Prospectus Directive), subject to obtaining the prior consent of the BRLMs; or
- (c) in any other circumstances falling within Article 1(4) of the Prospectus Regulation.

provided that no such offer of Equity Shares shall result in a requirement for our Company or any BRLM to publish a prospectus pursuant to Article 3 of the Prospectus Directive or supplement a prospectus pursuant to Article 23 of the Prospectus Directive.

For the purposes of this paragraph, the expression an "offer to the public" in relation to the Equity Shares in any Relevant State means the communication in any form and by any means of sufficient information on the terms of the offer and any Equity Shares to be offered so as to enable an investor to decide to purchase or subscribe for any Equity Shares, and the expression "Prospectus Directive" means Regulation (EU) 2017/1129.

United Kingdom

No Equity Shares have been offered or will be offered pursuant to the Offer to the public in the United Kingdom prior to the publication of a prospectus in relation to the Equity Shares which has been approved by the Financial Conduct Authority is to be treated as if it had been approved by the Financial Conduct Authority in accordance with the transitional provisions in Article 74 (transitional provisions) of the Prospectus Amendment etc. (EU Exit) Regulations 2019/1234, except that it may make an offer to the public in the United Kingdom of any Equity Shares at any time:

- (a) to any legal entity which is a qualified investor as defined under the UK Prospectus Regulation;
- (b) to fewer than 150 natural or legal persons (other than qualified investors as defined under Article 2 of the UK Prospectus Regulation), subject to obtaining the prior consent of BRLMs for any such offer; or
- (c) in any other circumstances falling within Section 86 of the FSMA.

provided that no such offer of Equity Shares shall result in a requirement for our Company or any BRLM to publish a prospectus pursuant to Section 85 of the FSMA or supplement a prospectus pursuant to Article 23 of the UK Prospectus Regulation.

For the purposes of this provision, the expression an "offer to the public" in relation to the Equity Shares in the United Kingdom means the communication in any form and by any means of sufficient information on the terms of the offer and any Equity Shares to be offered so as to enable an investor to decide to purchase or subscribe for any Equity Shares and the expression "UK Prospectus Regulation" means Regulation (EU) 2017/1129 as it forms part of domestic law by virtue of the European Union (Withdrawal) Act 2018.

Bidders are advised to ensure that any Bid from them does not exceed investment limits or the maximum number of Equity Shares that can be held by them under applicable law. Further, each Bidder where required must agree in the Allotment Advice that such Bidder will not sell or transfer any Equity Shares or any economic interest therein, including any offshore derivative instruments, such as participatory notes, issued against the Equity Shares or any similar security, other than in accordance with applicable laws.

All other Equity Shares Offered and Sold in this Offer

Each purchaser that is acquiring the Equity Shares offered pursuant to this Offer outside the United States, by its acceptance of this Draft Red Herring Prospectus and of the Equity Shares offered pursuant to this Offer, will be

deemed to have acknowledged, represented to and agreed with our Company and the BRLMs that it has received a copy of this Draft Red Herring Prospectus and such other information as it deems necessary to make an informed investment decision and that:

- 1. the purchaser is authorized to consummate the purchase of the Equity Shares offered pursuant to this Offer in compliance with all applicable laws and regulations;
- 2. the purchaser acknowledges that the Equity Shares offered pursuant to this Offer have not been and will not be registered under the U.S. Securities Act or with any securities regulatory authority of any state of the United States and accordingly may not be offered or sold within the United States except pursuant to an exemption from, or in a transaction not subject to, the registration requirements of the U.S. Securities Act:
- 3. the purchaser is purchasing the Equity Shares offered pursuant to this Offer in an offshore transaction meeting the requirements of Rule 903 of Regulation S under the U.S. Securities Act;
- 4. the purchaser is not purchasing the Equity Shares as a result of any "directed selling efforts" (as such term is defined in Rule 902 of Regulation S under the U.S. Securities Act);
- 5. the purchaser and the person, if any, for whose account or benefit the purchaser is acquiring the Equity Shares offered pursuant to this Offer, was located outside the United States at the time (i) the offer for such Equity Shares was made to it and (ii) when the buy order for such Equity Shares was originated and continues to be located outside the United States and has not purchased such Equity Shares for the account or benefit of any person in the United States or entered into any arrangement for the transfer of such Equity Shares or any economic interest therein to any person in the United States;
- 6. the purchaser is not an affiliate of our Company or a person acting on behalf of an affiliate;
- 7. if, in the future, the purchaser decides to offer, resell, pledge or otherwise transfer such Equity Shares, or any economic interest therein, such Equity Shares or any economic interest therein may be offered, sold, pledged or otherwise transferred only (A) pursuant to an exemption from or in a transaction not subject to, the registration requirements of the U.S. Securities Act and (B) in accordance with all applicable laws, including the securities laws of the States of the United States;
- 8. the purchaser agrees that neither the purchaser, nor any of its affiliates, nor any person acting on behalf of the purchaser or any of its affiliates, will make any "directed selling efforts" as defined in Regulation S under the U.S. Securities Act in the United States with respect to the Equity Shares; and
- 9. the purchaser acknowledges that our Company, the BRLMs, their respective affiliates and others will rely upon the truth and accuracy of the foregoing acknowledgements, representations and agreements and agrees that, if any of such acknowledgements, representations and agreements deemed to have been made by virtue of its purchase of such Equity Shares are no longer accurate, it will promptly notify our Company, and if it is acquiring any of such Equity Shares as a fiduciary or agent for one or more accounts, it represents that it has sole investment discretion with respect to each such account and that it has full power to make the foregoing acknowledgements, representations and agreements on behalf of such account.

Disclaimer Clause of BSE

As required, a copy of this Draft Red Herring Prospectus has been submitted to BSE. The disclaimer clause as intimated by BSE to our Company, post scrutiny of this Draft Red Herring Prospectus, shall be included in the Red Herring Prospectus and the Prospectus prior to the RoC filing.

Disclaimer Clause of NSE

As required, a copy of this Draft Red Herring Prospectus has been submitted to NSE. The disclaimer clause as intimated by NSE to our Company, post scrutiny of this Draft Red Herring Prospectus, shall be included in the Red Herring Prospectus and the Prospectus prior to the RoC filing.

Listing

The Equity Shares issued through the Red Herring Prospectus and the Prospectus are proposed to be listed on BSE and NSE. Applications will be made to the Stock Exchanges for obtaining permission for listing and trading of the Equity Shares. [•] will be the Designated Stock Exchange with which the Basis of Allotment will be finalised.

Consents

Consents in writing: (a) of the Selling Shareholders, our Directors, our Company Secretary and Compliance Officer, Legal Counsel to our Company as to Indian law, Legal Counsel to the BRLMs as to Indian law, International Legal Counsel to the BRLMs, Bankers to our Company, lenders (as applicable), the BRLMs, the Registrar to the Offer, F&S, Independent Chartered Accountant, in their respective capacities, have been obtained; and (b) consents in writing of the Syndicate Members, Sponsor Banks, Escrow Collection Bank(s), Public Offer Bank(s), Refund Bank(s), and the Monitoring Agency to act in their respective capacities, will be obtained and filed along with a copy of the Red Herring Prospectus with the RoC as required under the Companies Act and such consents shall not be withdrawn up to the time of delivery of the Red Herring Prospectus for filing with the RoC.

Experts

Except as stated below, our Company has not obtained any expert opinions:

Our Company has received written consent dated February 22, 2022, from the Joint Statutory Auditors, to include their name as required under section 26 (1) of the Companies Act, 2013 read with SEBI ICDR Regulations, in this DRHP, and as an "expert" as defined under section 2(38) of the Companies Act, 2013 to the extent and in their capacity as our Joint Statutory Auditors, and in respect of their (i) examination report dated February 22, 2022 on our Restated Financial Statements; and (ii) their report dated February 21, 2022 on the statement of possible special tax benefits in this Draft Red Herring Prospectus and such consent has not been withdrawn as on the date of this DRHP. However, the term "expert" shall not be construed to mean an "expert" as defined under the Securities Act.

In addition, we have also received written consent dated February 22, 2022 from Dhananjay Diwakar Purandare, to include his name as an "expert" as defined under section 2(38) and 26(5) and other applicable provisions of the Companies Act, 2013 to the extent and in their capacity as the independent chartered engineer and in respect of the certificates issued by him and the contents of which have been included in this Draft Red Herring Prospectus. Such consent has not been withdrawn as on the date of this Draft Red Herring Prospectus. However, the term "expert" shall not be construed to mean an "expert" as defined under the U.S Securities Act.

Particulars regarding public or rights issues by our Company during the last five years and performance vis-à-vis objects

Our Company has not made any public or rights issues (as defined under the SEBI ICDR Regulations) during the five years preceding the date of this Draft Red Herring Prospectus.

Performance vis-à-vis objects – Last issue of subsidiaries or listed promoters

Our Company does not have any listed subsidiaries. Further, as on the date of this Draft Red Herring Prospectus our Company does not have a corporate promoter.

Underwriting commission, brokerage and selling commission paid on previous issues of the Equity Shares

Since this is the initial public offering of Equity Shares, no sum has been paid or is payable as commission or brokerage for subscribing to or procuring or agreeing to procure subscription for any of the Equity Shares in the five years preceding the date of this Draft Red Herring Prospectus.

Capital issue during the previous three years by our Company

Other than as disclosed in "Capital Structure – Notes to the Capital Structure" on page 88, our Company has not undertaken a capital issue in the last three years preceding the date of this Draft Red Herring Prospectus.

Capital issue during the previous three years by our listed group companies, subsidiaries or associates of our Company

Our Company does not have any associates. Further, none of our Group Companies or Subsidiary are listed on any Stock Exchange.

Price information of past issues handled by the BRLMs (during the current Fiscal and two Fiscals preceding the current Fiscal)

Track record of past issues handled by the BRLMs

1. Price information of past issues (during the current Financial Year and two Financial Years preceding the current Financial Year) handled by JM Financial Limited

Sr. No.	Issue name	Issue Size (₹ million)	Issue price (₹)	Listing Date	Opening price on Listing Date (in ₹)	+/- % change in closing price, [+/- % change in closing benchmark] - 30 th calendar days from listing	+/- % change in closing price, [+/- % change in closing benchmark] - 90 th calendar days from listing	+/- % change in closing price, [+/- % change in closing benchmark] - 180 th calendar days from listing
1.	AGS Transact Technologies Limited#	6,800.00	175.00	January 31, 2022	176.00	Not Applicable	Not Applicable	Not Applicable
2.	CMS Info Systems Limited#	11,000.00	216.00	December 31, 2021	218.50	21.99% [-1.81%]	Not Applicable	Not Applicable
3.	Data Patterns (India) Limited*	5,882.24	585.00	December 24, 2021	856.05	29.70% [3.61%]	Not Applicable	Not Applicable
4.	C.E. Info Systems Limited [#]	10,396.06	1,033.00	December 21, 2021	1,394.55	70.21% [6.71%]	Not Applicable	Not Applicable
5.	Tega Industries Limited*	6,192.27	453.00	December 13, 2021	760.00	30.70% [3.96%]	Not Applicable	Not Applicable
6.	Go Fashion (India) Limited*	10,136.09	690.00	November 30, 2021	1,310.00	59.75% [1.36%]	Not Applicable	Not Applicable
7.	Sapphire Foods India Limited	20,732.53	1,180.00	November 18, 2021	1,350.00	3.69% [-4.39%]	20.78% [-2.32%]	Not Applicable
8.	FSN – E-Commerce Ventures Limited* ⁷	53,497.24	1,125.00	November 10, 2021	2,018.00	92.31% [-2.78%]	68.46% [-4.46%]	Not Applicable
9.	Aditya Birla Sun Life AMC Limited*	27,682.56	712.00	October 11, 2021	715.00	-11.36% [0.55%]	-23.85% [-0.74%]	Not Applicable
	Krsnaa Diagnostics Limited*8	12,133.35	954.00	August 16, 2021	1,005.55	-9.42% [4.93%]	-27.73% [9.30%]	-32.63% [4.90%]

Source: www.nseindia.com and www.bseindia.com

Notes:

- 1. Opening price information as disclosed on the website of the Designated Stock Exchange.
- 2. Change in closing price over the issue/offer price as disclosed on Designated Stock Exchange.
- 3. For change in closing price over the closing price as on the listing date, the CNX NIFTY or S&P BSE SENSEX is considered as the Benchmark Index as per the Designated Stock Exchange disclosed by the respective Issuer at the time of the issue, as applicable.
- 4. In case of reporting dates falling on a trading holiday, values for the trading day immediately preceding the trading holiday have been considered.
- 5. 30th calendar day has been taken as listing date plus 29 calendar days; 90th calendar day has been taken as listing date plus 89 calendar days; 180th calendar day has been taken a listing date plus 179 calendar days.
- 6. Restricted to last 10 issues.
- 7. A discount of ₹ 100 per equity share was offered to Eligible Employees bidding in the Employee Reservation Portion.
- 8. A discount of ₹ 93 per equity share was offered to Eligible Employees bidding in the Employee Reservation Portion.
- 9. Not Applicable Period not completed

Summary statement of price information of past issues handled by JM Financial Limited:

Financial Year	Total no. of	Total funds raised	Nos. of IPOs trading at discount on as on 30 th calendar days from listing date			premiu	TPOs tradi im on as or days from date	30 th	Nos. of IPOs trading at discount as on 180 th calendar days from listing date			Nos. of IPOs trading at premium as on 180 th calendar days from listing date		
Tear	IPOs	(₹ Millions)	Over 50%	Between 25% - 50%	Less than 25%	Over 50%	Between 25%- 50%	Less than 25%	Over 50%	Between 25%- 50%	Less than 25%	Over 50%	Between 25%- 50%	Less than 25%
2021- 2022	17	2,89,814.06	-	-	2	5	5	4	-	1	-	4	1	2
2020- 2021	8	62,102.09	-	-	3	2	1	2	-		-	5	2	1
2019- 2020	4	36,400.83**	-	-	1	-	1	2	-	1	1	-	1	1

[#] BSE as Designated Stock Exchange

^{*} NSE as Designated Stock Exchange

- **Spandana Sphoorty Financial Limited raised Rs. 11,898.49 million as against the issue size of Rs. 12,009.36 million
- 2. Price information of past issues (during the current Financial Year and two Financial Years preceding the current Financial Year) handled by Axis Capital Limited

Sr. No.	Issue name	Issue size (₹ millions)	Issue price (₹)	Listing date	Opening price on listing date (in ₹)	+/- % change in closing price, [+/- % change in closing benchmark]- 30th calendar days from listing	+/- % change in closing price, +/- % change in closing benchmark - 90th calendar days from listing	+/- % change in closing price, [+/- % change in closing benchmark]- 180th calendar days from listing
1	Vedant Fashions Limited ⁽²⁾	31,491.95	866.00	16-Feb-22	935.00	-	-	-
2	CMS Info Systems Limited ⁽¹⁾	11,000.00	216.00	31-Dec-21	218.50	+21.99%, [-1.81%]	-	-
3	Supriya Lifescience Limited ⁽¹⁾	7,000.00	274.00	28-Dec-21	425.00	+78.61%, [-0.07%]	-	-
4	Medplus Health Services Limited*(1)	13,982.95	796.00	23-Dec-21	1,015.00	+53.22%, [+3.00%]	-	-
5	Metro Brands Limited ⁽¹⁾	13,675.05	500.00	22-Dec-21	436.00	+21.77%, [+4.45%]	-	-
6	C.E. Info Systems Limited ⁽¹⁾	10,396.06	1,033.00	21-Dec-21	1,581.00	+70.21%, [+6.71%]	-	-
7	Shriram Properties Limited ^{§(2)}	6,000.00	118.00	20-Dec-21	90.00	-12.42%, [+9.02%]	-	-
8	Tega Industries Limited ⁽²⁾	6,192.27	453.00	13-Dec-21	760.00	+30.70%, [+3.96%]	-	-
9	Star Health and Allied Insurance Company Limited^(2)	60,186.84	900.00	10-Dec-21	845.00	-14.78%, [+1.72%]	-	-
10	Latent View Analytics Limited ^{@(1)}	6,000.00	197.00	23-Nov-21	530.00	+153.58%, [-2.96%]	+142.08%, [-1.42%]	-

Source: www.nseindia.com and www.bseindia.com

(1) BSE as Designated Stock Exchange

- Issue Size derived from Prospectus/final post issue reports, as available.
 The CNX NIFTY or S&P BSE SENSEX is considered as the Benchmark Index as per the Designated Stock Exchange disclosed by the respective Issuer at the time of the issue, as applicable
- Price on NSE or BSE is considered for all of the above calculations as per the Designated Stock Exchange disclosed by the respective Issuer at the time of the issue, as applicable.
- In case 30th/90th/180th day is not a trading day, closing price of the previous trading day has been considered.
- Since 30 calendar days, 90 calendar days and 180 calendar days, as applicable, from listing date has not elapsed for few of the above issues, data for same

Summary statement of price information of past issues (during current financial year and two financial years preceding the current financial year) handled by Axis Capital Limited

Financial Year	Total no. of	Total funds raised (₹ in	Nos. of IPOs trading at discount on as on 30th calendar days from listing date			Nos. of IPOs trading at premium on as on 30th calendar days from listing date			Nos. of IPOs trading at discount as on 180th calendar days from listing date			Nos. of IPOs trading at premium as on 180th calendar days from listing date		
1 cai	IPOs	Millions)	Over 50%	Between 25%-50%	Less than 25%	Over 50%	Between 25%-50%	Less than 25%	Over 50%	Between 25%-50%	Less than 25%	Over 50%	Between 25%-50%	Less than 25%
2021-2022*	24	578,022.82	-	2	6	6	5	5	1	-	-	4	1	2
2020-2021	11	93,028.90	-	-	6	2	1	2	-	1	1	4	3	2
2019-2020	5	161,776.03	-	1	2	-	-	2	1	1	-	-	-	3

^{*} The information is as on the date of the document

The information for each of the financial years is based on issues listed during such financial year.

Note: Since 30 calendar days and 180 calendar days, as applicable, from listing date has not elapsed for few of the above issues, data for same is not available.

3. Price information of past issues (during the current Financial Year and two Financial Years preceding the current Financial Year) handled by Intensive Fiscal Services Private Limited

S. No.	Issue name	Issue size (in ₹ million)	Offer Price (in ₹)	Listing date	Opening price on listing date (in ₹)	price, [+/- % change in	1 /1 0	+/- % change in closing price, [+/ % change in closing benchmark]- 180 th calendar days from listing
1.	Ami Organics Limited	5,696.36	610	September 14, 2021	902.00	+116.86% [+4.27%]	+63.94% [+0.93%]	NA

⁽²⁾NSE as Designated Stock Exchange

^{*} Offer Price was ₹ 718.00 per equity share to Eligible Employees

[§] Offer Price was ₹ 107.00 per equity share to Eligible Employees

[^]Offer Price was ₹ 820.00 per equity share to Eligible Employees

[@]Offer Price was ₹ 178.00 per equity share to Eligible Employees

S. No.	Issue name	Issue size (in ₹ million)		Listing date	Opening price on listing date (in ₹)	price, [+/- % change in	+/- % change in closing price, [+/- % change in closing benchmark]- 90 th calendar days from listing	0 0
	Chemcon Speciality Chemicals Limited	3,180.00	340	October 1, 2020	730.95	+21.07% [+2.37%]	+22.68% [+23.04]	+18.99% [+26.65]

Notes:

- a. Issue Size derived from Prospectus/final post issue reports, as available.
- b. The S&P BSE SENSEX is considered as the Benchmark Index as per the Designated Stock Exchange disclosed by the Issuer at the time of the issue.
- c. Price on BSE is considered for all of the above calculations as per the Designated Stock Exchange disclosed by the Issuer at the time of the issue.
- d. In case 30th/90th/180th day is not a trading day, closing price on of the previous trading day has been considered.
- e. Since 30 calendar days, 90 calendar days and 180 calendar days, as applicable, from listing date has not elapsed for few of the above issues, data for same is not available

Summary statement of price information of past issues (during the current Financial Year and two Financial Years preceding the current Financial Year) handled by Intensive Fiscal Services Private Limited

Financial Year	Total no. of IPOs	Total amount of funds raised (₹ in million)	No. of IPOs trading at discount as on 30 th calendar day from listing date			No. of IPOs trading at premium as on 30 th calendar day from listing date			No. of IPOs trading at discount as on 180 th calendar day from listing date			No. of IPOs trading at premium as on 180 th calendar day from listing date		
Year			Over 50%	Between 25%-50%	Less than 25%	Over 50%	Between 25%-50%	Less than 25%	Over 50%	Between 25%-50%	Less than 25%	Over 50%	Between 25%-50%	Less than 25%
2021-22*	1	5,696.36	-	-	-	1	-	-	-	-	-	-	-	-
2020-21	1	3,180.00	-	-	-	-	-	1	-	-	-	-	-	1
2019-20	-	-	-	-	-	-	-	ı	-	-	-	-	-	-

^{*}The information is as on the date of the document

The information for each of the financial years is based on issues listed during such financial year.

4. Price information of past issues (during the current Financial Year and two Financial Years preceding the current Financial Year) handled by Kotak Mahindra Capital Company Limited

S. No.	Issue name	Issue size (₹ million)	Issue price (₹)	Listing date	Opening price on listing date (in ₹)	+/- % change in closing price, [+/- % change in closing benchmark]- 30 th calendar days from listing	+/- % change in closing price, [+/- % change in closing benchmark]- 90 th calendar days from listing	+/- % change in closing price, [+/- % change in closing benchmark]- 180 th calendar days from listing
1.	Vedant Fashions Limited	31,491.95	866	February 16, 2022	935.00	=	-	-
2.	Adani Wilmar Limited	36,000.00	230^{1}	February 8, 2022	227.00	-	-	-
3.	C.E. Info Systems Limited	10,396.06	1,033	December 21, 2021	1,581.00	+70.21%, [+6.71%]	-	-
4.	Rategain Travel Technologies Limited	13,357.43	425 ²	December 17, 2021	360.00	+11.99%, [+7.48%]	-	-
5.	Star Health And Allied Insurance Company Limited	64,004.39	900³	December 10, 2021	845.00	-14.78%, [+1.72%]	-	-
6.	PB Fintech Limited	57,097.15	980	November 15, 2021	1,150.00	+14.86%, [-4.33%]	- 20.52%,[-4.06%]	-
7.	FSN E- commerce Ventures Limited	53,497.24	1,1254	November 10, 2021	2,018.00	+92.31%, [-2.78%]	+68.46%,[-4.46%]	-
8.	Aditya Birla Sun Life AMC Limited	27,682.56	712	October 11, 2021	715.00	-11.36%, [+0.55%]	-23.85% [-0.74%]	-
9.	Vijaya Diagnostic Centre Limited	18,942.56	531 ⁵	September 14, 2021	540.00	+5.41%, [+4.50%]	+8.08% [+0.76%]	-
10.	Aptus Value Housing Finance India Limited	27,800.52	353	August 24, 2021	333.00	-2.82%, [+5.55%]	-0.82%, [+6.86%]	0.64%, [3.92%]

Source: www.nseindia.com; www.bseindia.com

Notes:

- 1. In Adani Wilmar Limited, the issue price to eligible employees was ₹ 209 after a discount of ₹ 21 per equity share
- 2. In Rategain Travel Technologies Limited, the issue price to eligible employees was ₹ 385 after a discount of ₹ 40 per equity share

- 3. In Star Health And Allied Insurance Company Limited, the issue price to eligible employees was ₹820 after a discount of ₹80 per equity
- 4. In FSN E-Commerce Ventures Limited, the issue price to eligible employees was ₹ 1,025 after a discount of ₹ 100 per equity share
- 5. In Vijaya Diagnostic Centre Limited, the issue price to eligible employees was ₹ 479 after a discount of ₹ 52 per equity share
- 6. In the event any day falls on a holiday, the price/index of the immediately preceding trading day has been considered.
- 7. The 30th, 90th, 180th calendar days from listed day have been taken as listing day plus 29, 89 and 179 calendar days.
- 8. Designated Stock Exchange as disclosed by the respective Issuer at the time of the issue has been considered for disclosing the price information.
- 9. Restricted to last 10 equity initial public issues.

Summary statement of price information of past issues (during the current Financial Year and two Financial Years preceding the current Financial Year) handled by Kotak Mahindra Capital Company Limited

Financial	Total no.	Total amount of funds	nount of discount - 30th calendar calendar days from		0th	No. of IPOs trading at discount - 180th calendar days from listing			No. of IPOs trading at premium - 180th calendar days from listing					
Year	of IPOs	raised	Over 50%	Between 25-50%	Less than 25%	Over 50%	Between 25-50%	Less than 25%	Over 50%	Between 25-50%	Less than 25%	Over 50%	Between 25-50%	Less than 25%
2021-22	19	624,047.99	-	-	5	5	4	3	1	1	-	7	-	1
2020-21	6	140,143.77	-	-	1	2	1	2	-	-	-	4	1	1
2019-20	4	136,362.82	-	1	-	-	1	2	-	-	1	-	1	2

Notes:

- 1. The information is as on the date of this Draft Red Herring Prospectus.
- 2. The information for each of the financial years is based on issues listed during such financial year.
- 5. Price information of past issues (during the current Financial Year and two Financial Years preceding the current Financial Year) handled by IIFL Securities Limited

Sr. No.	Issue Name	Issue Size (in Rs. Mn)	Issue Price (₹)	Designate d Stock Exchange as disclosed in the Red Herring Prospectu s filed	Listing Date	Opening Price on Listing Date	+/- % change in closing price*, +/- % change in closing benchmark]- 30th calendar days from listing	+/- % change in closing price*, [+/- % change in closing benchmark]-90th calendar days from listing	+/- % change in closing price*, [+/- % change in closing benchmark]- 180th calendar days from listing
1	Sansera Engineering Limited	12,825.20	744.00(1)	BSE	September 24, 2021	811.35	+0.30%,[+1.29%]	+1.57%,[-5.19%]	N.A.
2	Aditya Birla Sun Life AMC Ltd	27,682.56	712.00	NSE	October 11, 2021	715.00	-11.36%,[+0.55%]	-23.85%,[-0.74%]	N.A.
3	PB Fintech Ltd.	57,097.15	980.00	NSE	November 15, 2021	1,150.00	+14.86%,[-4.33%]	-20.52%,[-4.06%]	N.A.
4	S.J.S Enterprises Ltd.	8,000.00	542.00	NSE	November 15, 2021	542.00	-24.99%,[-4.33%]	-29.33%,[-4.06%]	N.A.
5	Sapphire Foods India Limited	20,732.53	1,180.00	NSE	November 18, 2021	1,350.00	+3.69%,[-4.39%]	N.A.	N.A.
6	Star Health and Allied Insurance Company Limited	60,186.84	900.00(2)	NSE	December 10, 2021	845.00	-14.78%,[+1.72%]	N.A.	N.A.
7	Anand Rathi Wealth Limited	6,593.75	550.00(3)	BSE	December 14, 2021	602.05	+12.38%,[+5.22%]	N.A.	N.A.
8	Rategain Travel Technologies Limited	13,357.35	425.00 ⁽⁴⁾	NSE	December 17, 2021	360.00	+11.99%,[+7.48%]	N.A.	N.A.
9	Data Patterns (India) Limited	5,882.24	585.00	NSE	December 24, 2021	856.05	+29.70%,[+3.61%]	N.A.	N.A.
10	Vedant Fashions Limited	31,491.95	866.00	NSE	February 16, 2022	935.00	N.A.	N.A.	N.A.

Source: www.nseindia.com; www.bseindia.com, as applicable

- (1) A discount of INR 36 per equity share was offered to eligible employees bidding in the employee reservation portion
- (2) A discount of INR 80 Per Equity Share was offered to eligible employees bidding in the employee reservation portion
- (3) A discount of INR 25 Per Equity Share was offered to eligible employees bidding in the employee reservation portion
- (4) A discount of INR 40 Per Equity Share was offered to eligible employees bidding in the employee reservation portion

Note: Benchmark Index taken as NIFTY 50 or S&P BSE SENSEX, as applicable. Price of the designated stock exchange as disclosed by the respective issuer at the time of the issue has been considered for all of the above calculations. The 30th, 90th and 180th calendar day from listed day have been taken as listing day plus 29, 89 and 179 calendar days, except wherever 30th /90th / 180th calendar day from listing day is a

holiday, the closing data of the previous trading day has been considered. % change taken against the Issue Price in case of the Issuer. NA means Not Applicable. The above past price information is only restricted to past 10 initial public offers.

Summary statement of price information of past issues (during the current Financial Year and two Financial Years preceding the current Financial Year) handled by IIFL Securities Limited

Financia	Total No.	Total	No. of IPOs trading at discount – 30th calendar days from listing		No. of IPOs trading at premium – 30 th calendar days from listing		No. of IPOs trading at discount – 180th calendar days from listing		No. of IPOs trading at premium – 180 th calendar days from listing					
I Year IPO'	IPO'		Ove r 50%	Betwee n 25- 50%	Less tha n 25 %	Ove r 50%	Betwee n 25- 50%	Less tha n 25 %	Ove r 50%	Betwee n 25- 50%	Less tha n 25 %	Ove r 50%	Betwee n 25- 50%	Less tha n 25 %
2019–20	5	65,827.61	-	-	2	-	1	2	1	1	1	-	=	2
2020-21	8	47,017.65	-	-	4	2	1	1	-	1	i	3	3	1
2021-22	17	3,58,549.9 5	-	-	5	-	4	7	-	=	-	2	-	-

Source: www.nseindia.com; www.bseindia.com, as applicable

Note: Data for number of IPOs trading at premium/discount taken at closing price of the designated stock exchange as disclosed by the respective issuer at the time of the issue has been considered on the respective date. In case any of the days falls on a non-trading day, the closing price on the previous trading day has been considered.

NA means Not Applicable.

Website for track record of the Book Running Lead Managers

For details regarding the track record of the Book Running Lead Managers, as specified in circular (reference CIR/MIRSD/1/2012) dated January 10, 2012 issued by SEBI, please see the websites of the Book Running Lead Managers, as set forth in the table below:

Name	Website
JM Financial Limited	www.jmfl.com
Axis Capital Limited	www.axiscapital.co.in
Intensive Fiscal Services Private Limited	www.intensivefiscal.com
IIFL Securities Limited	www.iiflcap.com
Kotak Mahindra Capital Company Limited	ww.investmentbank.kotak.com

Stock Market Data of Equity Shares

This being an initial public issue of the Equity Shares of our Company, the Equity Shares are not listed on any stock exchange and accordingly, no stock market data is available for the Equity Shares.

Redressal of Investor Grievances

SEBI, by way of its circular dated March 16, 2021 ("March 2021 Circular") and as amended by the circular dated June 2, 2021, has identified the need to put in place measures, in order to manage and handle investor issues arising out of the UPI Mechanism *inter alia* in relation to delay in receipt of mandates by Bidders for blocking of funds due to systemic issues faced by Designated Intermediaries/SCSBs and failure to unblock funds in cases of partial allotment/non allotment within prescribed timelines and procedures.

In terms of SEBI circular no. SEBI/HO/CFD/DIL2/CIR/P/2018/22, dated February 15, 2018, any ASBA Bidder whose Bid has not been considered for Allotment, due to failure on the part of any SCSB, shall have the option to seek redressal of the same by the concerned SCSB within three months of the date of listing of the Equity Shares. SCSBs are required to resolve these complaints within 15 days, failing which the concerned SCSB would have to pay interest at the rate of 15% per annum for any delay beyond this period of 15 days. Separately, pursuant to the March 2021 Circular, the following compensation mechanism shall be applicable for investor grievances in relation to Bids made through the UPI Mechanism for public issues opening on or after May 1, 2021, for which the relevant SCSBs shall be liable to compensate the investor:

	Scenario	Compensation amount	Compensation period	
]	Delayed unblock for cancelled /	₹100 per day or 15% per annum of the	From the date on which the request for	
,	withdrawn / deleted applications	Bid Amount, whichever is higher	cancellation / withdrawal / deletion i	

Scenario	Compensation amount	Compensation period
		placed on the bidding platform of the Stock Exchanges till the date of actual unblock
Blocking of multiple amounts for the same Bid made through the UPI Mechanism	Instantly revoke the blocked funds other than the original application amount; and	From the date on which multiple amounts were blocked till the date of actual unblock
	2. ₹100 per day or 15% per annum of the total cumulative blocked amount except the original Bid Amount, whichever is higher	
Blocking more amount than the Bid Amount	1. Instantly revoke the difference amount, i.e., the blocked amount less the Bid Amount; and 2. ₹100 per day or 15% per annum	From the date on which the funds to the excess of the Bid Amount were blocked till the date of actual unblock
	of the difference amount, whichever is higher	
Delayed unblock for non – Allotted/ partially Allotted applications	₹100 per day or 15% per annum of the Bid Amount, whichever is higher	From the Working Day subsequent to the finalisation of the Basis of Allotment till the date of actual unblock

Further, in the event there are any delays in resolving the investor grievance beyond the date of receipt of the complaint from the investor, for each day delayed, the BRLMs shall be liable to compensate the investor ₹100 per day or 15% per annum of the Bid Amount, whichever is higher. The compensation shall be payable for the period ranging from the day on which the investor grievance is received till the date of actual unblock.

The agreement between the Registrar to the Offer, our Company and the Selling Shareholders provides for retention of records with the Registrar to the Offer for a period of at least eight years from the last date of dispatch of the letters of allotment and demat credit to enable the investors to approach the Registrar to the Offer for redressal of their grievances.

Bidders can contact the Company Secretary and Compliance Officer and/or the Registrar to the Offer in case of any pre-Offer or post-Offer related problems such as non-receipt of letters of Allotment, non-credit of Allotted Equity Shares in the respective beneficiary account, non-receipt of refund orders or non-receipt of funds by electronic mode, etc. For all Offer related queries and for redressal of complaints, Bidders may also write to the BRLMs, in the manner provided below.

All grievances in relation to the Bidding process may be addressed to the Registrar to the Offer with a copy to the relevant Designated Intermediary to whom the Bid cum Application Form was submitted. The Bidder should give full details such as name of the sole or First Bidder, Bid cum Application Form number, Bidder DP ID, Client ID, UPI ID, PAN, date of the submission of Bid cum Application Form, address of the Bidder, number of the Equity Shares applied for and the name and address of the Designated Intermediary where the Bid cum Application Form was submitted by the Bidder.

All grievances relating to Bids submitted with Registered Brokers, may be addressed to the Stock Exchanges, with a copy to the Registrar to the Offer. Further, Bidders shall also enclose a copy of the Acknowledgment Slip received from the Designated Intermediaries in addition to the information mentioned hereinabove.

Anchor Investors are required to address all grievances in relation to the Offer to the BRLMs.

Further, the Bidder shall also enclose a copy of the Acknowledgment Slip duly received from the concerned Designated Intermediary in addition to the information mentioned hereinabove.

The Registrar to the Offer shall obtain the required information from the SCSBs for addressing any clarifications or grievances of ASBA Bidders. Our Company, the BRLMs and the Registrar to the Offer accept no responsibility for errors, omissions, commission or any acts of SCSBs including any defaults in complying with its obligations under applicable SEBI ICDR Regulations. Investors can contact the Company Secretary and Compliance Officer or the Registrar to the Offer in case of any pre-Offer or post-Offer related problems such as non-receipt of letters

of Allotment, non-credit of allotted Equity Shares in the respective beneficiary account, non-receipt of refund intimations and non-receipt of funds by electronic mode.

Disposal of Investor Grievances by our Company

Our Company shall obtain authentication on the SCORES in terms of the SEBI circular bearing number CIR/OIAE/1/2013 dated April 17, 2013 and shall comply with SEBI circular bearing number CIR/OIAE/1/2014 dated December 18, 2014 in relation to redressal of investor grievances through SCORES.

Our Company has also constituted a Stakeholders Relationship Committee to review and redress the shareholders and investor grievances such as transfer of Equity Shares, non-recovery of balance payments, declared dividends, approve subdivision, consolidation, transfer and issue of duplicate shares. The Selling Shareholders have authorised the Company Secretary and Compliance Officer of the Company, and the Registrar to the Offer to redress any complaints received from Bidders in respect of the Offer for Sale.

Our Company has also appointed Divya Navani, Company Secretary of our Company, as the Compliance Officer for the Offer. For details, "General Information- Company Secretary and Compliance Officer" on page 80. The Selling Shareholders have authorised Divya Navani, the Company Secretary and Compliance Officer of our Company and the Registrar to the Offer to redress any complaints received from Bidders in respect of their respective Offered Shares.

Our Company has not received any investor complaint during the three years preceding the date of this Draft Red Herring Prospectus.

Further, no investor complaint in relation to our Company is pending as on the date of filing of this Draft Red Herring Prospectus. Further, as on date of this Draft Red Herring Prospectus, we do not have any listed Group Company. Our Company estimates that the average time required by our Company or the Registrar to the Offer or the relevant Designated Intermediary, for the redressal of routine investor grievances shall be 10 Working Days from the date of receipt of the complaint. In case of non-routine complaints and complaints where external agencies are involved, our Company will seek to redress these complaints as expeditiously as possible.

Exemption from complying with any provisions of securities laws, if any, granted by SEBI

Our Company has not applied to SEBI for any exemption from complying with any provisions of the securities laws since incorporation.

Other confirmations

Any person connected with the Offer shall not offer any incentive, whether direct or indirect, in any manner, whether in cash or kind or services or otherwise to any person for making an application in the initial public offer, except for fees or commission for services rendered in relation to the Offer.

SECTION VIII - OFFER RELATED INFORMATION

TERMS OF THE OFFER

The Equity Shares being offered, transferred and Allotted pursuant to this Offer are subject to the provisions of the Companies Act, the SCRA, SCRR, SEBI ICDR Regulations, the SEBI Listing Regulations, our Memorandum and Articles of Association, the terms of this Draft Red Herring Prospectus, the Red Herring Prospectus, the Prospectus, the Abridged Prospectus, the Bid cum Application Form, the Revision Form, CAN, the Allotment Advice and other terms and conditions as may be incorporated in the Allotment Advice and other documents or certificates that may be executed in respect of this Offer. The Equity Shares shall also be subject to all applicable laws, guidelines, rules, notifications and regulations relating to the offer of capital and listing and trading of securities offered from time to time by SEBI, the GoI, the Stock Exchanges, the RoC, the RBI, and/or other authorities, as in force on the date of this Offer and to the extent applicable or such other conditions as may be prescribed by such governmental, regulatory or statutory authority while granting its approval for the Offer.

The Offer

The Offer comprises of an Offer for Sale by the Selling Shareholders.

The listing fees shall be borne by our Company. Other Offer-related expenses shall be shared be borne by each Selling Shareholder in proportion to the Equity Shares to be offered by each Selling Shareholder. However, all Offer-related expenses shall initially be borne by our Company. Upon successful completion of the Offer, each Selling Shareholder shall reimburse our Company their proportionate share of the Offer-related expenses.

Ranking of the Equity Shares

The Equity Shares being Allotted in the Offer shall be subject to the provisions of the Companies Act, our Memorandum and Articles of Association and shall rank *pari passu* in all respects with the existing Equity Shares including rights in respect of dividend and other corporate benefits if any, declared by our Company after the date of Allotment. For further details, see "Main Provisions of the Articles of Association" on page 378.

Mode of Payment of Dividend

Our Company shall pay dividends, if declared, to shareholders of our Company as per the provisions of the Companies Act, 2013, our Memorandum and Articles, the SEBI Listing Regulations and other applicable law. All dividends, if any, declared by our Company after the date of Allotment, will be payable to the Bidders who have been Allotted Equity Shares in the Offer, in accordance with applicable law. For further details in relation to dividends, see "Dividend Policy" and "Main Provisions of the Articles of Association" on pages 203 and 378, respectively.

Face Value and Offer Price

The face value of the Equity Shares is ₹1. The Floor Price of Equity Shares is ₹ [•] per Equity Share and the Cap Price is ₹ [•] per Equity Share. The Anchor Investor Offer Price is ₹ [•] per Equity Share. The Price Band and minimum Bid Lot for the Offer will be decided by our Company and the Selling Shareholders, in consultation with the BRLMs, and advertised in all editions of the English national daily newspaper [•] and all editions of the Hindi national daily newspaper [•], (Hindi also being the regional language of Rajasthan, where our Registered Office is located), each with wide circulation, respectively, at least two Working Days prior to the Bid/ Offer Opening Date and shall be made available to the Stock Exchanges for the purpose of uploading on their websites. The Price Band, along with the relevant financial ratios calculated at the Floor Price and at the Cap Price, shall be pre-filled in the Bid cum Application Forms available at the websites of the Stock Exchanges. The Cap Price shall be at least 105% of the Floor Price. The Offer Price shall be determined by our Company and the Selling Shareholders in consultation with the BRLMs, after the Bid/Offer Closing Date, on the basis of assessment of market demand for the Equity Shares offered by way of Book Building Process.

At any given point of time there shall be only one denomination for the Equity Shares.

Compliance with disclosure and accounting norms

Our Company shall comply with all applicable disclosure and accounting norms as specified by SEBI from time to time.

Rights of the Equity Shareholders

Subject to applicable laws, rules, regulations and guidelines and the provisions of our Articles, our Shareholders shall have the following rights:

- The right to receive dividend, if declared;
- The right to attend general meetings and exercise voting powers, unless prohibited by law;
- The right to vote on a poll either in person or by proxy or 'e-voting';
- The right to receive offers for rights shares and be allotted bonus shares, if announced;
- The right to receive any surplus on liquidation subject to any statutory and other preferential claims being satisfied;
- The right to freely transfer their Equity Shares, subject to foreign exchange regulations and other applicable laws; and
- Such other rights, as may be available to a shareholder of a listed public company under applicable law, including the Companies Act, 2013, the terms of the SEBI Listing Regulations, and our Memorandum and Articles

For a detailed description of the main provisions of our Articles relating to voting rights, dividend, forfeiture and lien, transfer and transmission, and/ or consolidation/ splitting, see "Main Provisions of the Articles of Association" on page 378.

Allotment of Equity Shares in dematerialised form

Pursuant to Section 29 of the Companies Act, 2013, the Equity Shares shall be Allotted only in dematerialised form. Hence, the Equity Shares offered through the Red Herring Prospectus can be applied for in the dematerialised form only. In this context, our Company has entered into the following agreements:

- Tripartite agreement dated April 19, 2018, amongst our Company, NSDL and Registrar to the Offer.
- Tripartite agreement dated April 18, 2018, amongst our Company, CDSL and Registrar to the Offer.

Market Lot and Trading Lot

Further, the trading of our Equity Shares on the Stock Exchanges shall only be in dematerialised form, consequent to which, the tradable lot is one Equity Share. Allotment of Equity Shares will be only in electronic form in multiples of [•] Equity Shares, subject to a minimum Allotment of [•] Equity Shares.

Joint Holders

Subject to provisions contained in our Articles, where two or more persons are registered as the holders of any Equity Share, they shall be deemed to hold such Equity Shares as joint tenants with benefits of survivorship.

Jurisdiction

The courts of Jaipur, India will have exclusive jurisdiction in relation to this Offer.

Period of operation of subscription list

See "Terms of the Offer – Bid/Offer Programme" on page 349.

Nomination facility to investors

In accordance with Section 72 of the Companies Act, 2013 read with the Companies (Share Capital and Debentures) Rules, 2014, as amended, the sole or First Bidder, along with other joint Bidders, may nominate any one person in whom, in the event of the death of the sole Bidder or in case of joint Bidders, the death of all the Bidders, as the case may be, the Equity Shares Allotted, if any, shall vest to the exclusion of all other persons, unless the nomination is varied or cancelled in the prescribed manner. A person, being a nominee, entitled to the Equity Shares by reason of death of the original holder(s), shall be entitled to the same advantages to which such person would be entitled if such person were the registered holder of the Equity Share(s). Where the nominee is a minor, the holder(s) may make a nomination to appoint, in the prescribed manner, any person to become entitled to the Equity Share(s) in the event of his or her death during the minority. A nomination shall stand rescinded upon a sale, transfer of Equity Share(s) by the person nominating. A nomination may be cancelled or varied by nominating any other person in place of the present nominee by the holder of the Equity Shares who has made the nomination by giving a notice of such cancellation. A buyer will be entitled to make a fresh nomination in the manner prescribed. A fresh nomination can be made only on the prescribed form, which is available on request at our Registered and Corporate Office or with the registrar and transfer agents of our Company.

Any person who becomes a nominee by virtue of Section 72 of the Companies Act, 2013 as mentioned above, shall, upon the production of such evidence as may be required by our Board, elect either:

- to register himself or herself as the holder of the Equity Shares; or
- to make such transfer of the Equity Shares, as the deceased holder could have made.

Further, our Board may at any time give notice requiring any nominee to choose either to be registered himself or herself or to transfer the Equity Shares, and if the notice is not complied with within a period of 90 days, our Board may thereafter withhold payment of all dividends, bonuses or other monies payable in respect of the Equity Shares, until the requirements of the notice have been complied with.

Since the Allotment will be made only in dematerialised form, there shall be no requirement for a separate nomination with our Company. Nominations registered with the respective Depository Participant of the applicant will prevail. If investors wish to change their nomination, they are requested to inform their respective Depository Participant.

Bid/Offer Programme

BID/ OFFER OPENS ON*	[•]
BID/ OFFER CLOSES ON**	[•]^

^{*}Our Company and the Selling Shareholders may, in consultation with the BRLMs, allocate up to 60% of the QIB Portion to Anchor Investors on a discretionary basis, in accordance with the SEBI ICDR Regulations. Anchor Investors shall Bid on the Anchor Investor Bidding Date.

**Our Company and the Selling Shareholders may, in consultation with the BRLMs, consider closing the Bid/Offer Period for QIBs one day prior to the Bid/Offer Closing Date in accordance with the SEBI ICDR Regulations.

^UPI mandate end time and date shall be at 12.00 PM on [•].

An indicative timetable in respect of the Offer is set out below:

Event	Indicative Date
Finalisation of Basis of Allotment with the Designated Stock Exchange	[•]
Initiation of refunds (if any, for Anchor Investors) / unblocking of funds from ASBA Account**	[•]
Credit of the Equity Shares to depository accounts of Allottees	[•]
Commencement of trading of the Equity Shares on the Stock Exchanges	[•]

**In case of any delay in unblocking of amounts in the ASBA Accounts (including amounts blocked through the UPI Mechanism) exceeding four Working Days from the Bid/Offer Closing Date, the Bidder shall be compensated at a uniform rate of ₹100 per day for the entire duration of delay exceeding four Working Days from the Bid/Offer Closing Date by the intermediary responsible for causing such delay in unblocking. The BRLMs shall, in their sole discretion, identify and fix the liability on such intermediary or entity responsible for such delay in unblocking. For the avoidance of doubt, the provisions of the SEBI circular dated March 16, 2021, as amended pursuant to SEBI circular dated June 2, 2021 shall be deemed to be incorporated in the agreements to be entered into by and between the Company and the relevant intermediaries, to the extent applicable.

The above timetable is indicative and does not constitute any obligation on our Company, the Selling Shareholders or the BRLMs. While our Company and the Selling Shareholders shall ensure that all steps for the completion of the necessary formalities for the listing and the commencement of trading of the Equity Shares on the Stock Exchanges are taken within six Working Days of the Bid/Offer Closing Date or such period as may be prescribed, the timetable may change due to various factors, such as extension of the Bid/Offer Period by our Company and the Selling Shareholders, revision of the Price Band or any delays in receiving the final listing and trading approval from the Stock Exchanges. The commencement of trading of the Equity Shares will be entirely at the discretion of the Stock Exchanges and in accordance with the applicable laws. The Selling Shareholders confirm that they shall extend complete co-operation required by our Company and the BRLMs for the completion of the necessary formalities for listing and commencement of trading of the Equity Shares at the Stock Exchanges within six Working Days from the Bid/Offer Closing Date, or within such other period as may be prescribed.

In terms of the UPI Circulars, in relation to the Offer, the Book Running Lead Managers will be required to submit reports of compliance with timelines and activities prescribed by SEBI in connection with the allotment and listing procedure within six Working Days from the Bid/Offer Closing Date, identifying nonadherence to timelines and processes and an analysis of entities responsible for the delay and the reasons associated with it.

Except in relation to the Bids received from the Anchor Investors, Bids and any revision in Bids shall be accepted **only between 10.00 a.m. and 5.00 p.m.** (Indian Standard Time ("IST")) during the Bid/Offer Period (except on the Bid/Offer Closing Date) at the Bidding Centres as mentioned on the Bid cum Application Form **except that:**

- (i) on the QIB Bid/Offer Closing Date, in case of Bids by QIBs under the QIB Portion, the Bids and the revisions in Bids shall be accepted only between 10.00 a.m. and 3.00 p.m. (Indian Standard Time) and uploaded until 4.00 p.m. (IST).
- (ii) on the Bid/Offer Closing Date:
 - (a) in case of Bids by Non-Institutional Investors, the Bids and the revisions in Bids shall be accepted only between 10.00 a.m. and 3.00 p.m. (IST) and uploaded until 4.00 p.m. (IST); and
 - (b) in case of Bids by Retail Individual Investors and Eligible Employees Bidding under the Employee Reservation Portion, the Bids and the revisions in Bids shall be accepted only between 10.00 a.m. and 3.00 p.m. (IST) and uploaded until 5.00 p.m. (IST), which may be extended up to such time as deemed fit by the Stock Exchanges after taking into account the total number of applications received up to the closure of timings and reported by the BRLMs to the Stock Exchanges.

For the avoidance of doubt, it is clarified that Bids not uploaded on the electronic bidding system or in respect of which full Bid Amount is not blocked by SCSBs will be rejected.

Due to limitation of the time available for uploading the Bids on the Bid/Offer Closing Date, the Bidders are advised to submit their Bids one day prior to the Bid/Offer Closing Date and, in any case, no later than 1.00 p.m. (Indian Standard Time) on the Bid/Offer Closing Date. Bidders are cautioned that, in the event a large number of Bids are received on the Bid/ Offer Closing Date, as is typically experienced in public offerings in India, it may lead to some Bids not being uploaded due to lack of sufficient time to upload. Such Bids that cannot be uploaded on the electronic bidding system will not be considered for allocation under this Offer. Bids and any revision in Bids will only be accepted on Working Days. Investors may please note that as per letter no. List/smd/sm/2006 dated July 3, 2006 and letter no. NSE/IPO/25101-6 dated July 6, 2006 issued by BSE and NSE respectively, Bids and any revision in Bids shall not be accepted on Saturdays and public holidays as declared by the Stock Exchanges. Bids by ASBA Bidders shall be uploaded by the relevant Designated Intermediary in the electronic system to be provided by the Stock Exchanges.

Our Company and the Selling Shareholders, in consultation with the BRLMs, reserve the right to revise the Price Band during the Bid/ Offer Period in accordance with the SEBI ICDR Regulations. In such an event, the Cap Price shall not be more than 120% of the Floor Price, however, the Cap Price shall be at least 105% of the Floor Price. Subject to compliance with the immediately preceding sentence, the Floor Price can move up or down to the extent of 20% of the Floor Price, as advertised at least five Working Days before the Bid/ Offer Opening Date. In case of any revision in the Price Band, the Bid/ Offer Period shall be extended for at least three additional Working Days after such revision of the Price Band, subject to the total Bid/ Offer Period not exceeding 10

Working Days. Any revision in the Price Band, and the revised Bid/ Offer Period, if applicable, shall be widely disseminated by notification to the Stock Exchanges by issuing a press release and also by indicating the change on the websites of the BRLMs and at the terminals of the members of the Syndicate.

In case of discrepancy in the data entered in the electronic book *vis-à-vis* the data contained in the physical Bid cum Application Form for a particular Bidder, the details as per the Bid file received from the Stock Exchanges may be taken as the final data for the purpose of Allotment.

Employee Discount

Employee Discount, if any, will be offered to Eligible Employees bidding in the Employee Reservation Portion, and, at the time of making a Bid. Eligible Employees bidding in the Employee Reservation Portion at a price within the Price Band can make payment based on Bid Amount net of Employee Discount, at the time of making a Bid. Eligible Employees bidding in the Employee Reservation Portion at the Cut-Off Price have to ensure payment at the Cap Price, less Employee Discount, at the time of making a Bid.

In case of any revision in the Price Band, the Bid/ Offer Period shall be extended for at least three additional Working Days after such revision of the Price Band, subject to the total Bid/ Offer Period not exceeding 10 Working Days. Any revision in the Price Band, and the revised Bid/ Offer Period, if applicable, shall be widely disseminated by notification to the Stock Exchanges by issuing a public notice and also by indicating the change on the websites of the BRLMs and at the terminals of the members of the Syndicate.

In case of discrepancy in the data entered in the electronic book vis-à-vis the data contained in the physical Bid cum Application Form for a particular Bidder, the details as per the Bid file received from the Stock Exchanges may be taken as the final data for the purpose of Allotment.

Minimum Subscription

As this is an offer for sale by the Selling Shareholders, the requirement of minimum subscription of 90% of the Offer under the SEBI ICDR Regulations is not applicable to this Offer. However, if our Company does not receive the minimum subscription in the Offer as specified under the terms of Rule 19(2)(b) of the SCRR, as applicable, on the date of closure of the Offer or withdrawal of applications; or after technical rejections; or if the listing or trading permission are not obtained from the Stock Exchanges for the Equity Shares so offered under the Offer document, our Company and the Selling Shareholders, to the extent applicable, shall forthwith refund the entire subscription amount received. If there is a delay beyond four days, our Company and the Selling Shareholders, to the extent applicable, shall pay interest at the rate of 15% per annum or such other amount prescribed under applicable law, including the SEBI circular bearing no. SEBI/HO/CFD/DIL1/CIR/P/2021/47 dated March 31, 2021 and the SEBI ICDR Regulations. No liability to make any payment of interest shall accrue to the Selling Shareholders unless any delay in making any of the payments hereunder or any delay in obtaining listing or trading approvals or any other approvals in relation to the Offer is solely attributable to the relevant Selling Shareholder.

Under subscription, if any, in any category except the QIB portion, would be met with spill-over from the other categories at the discretion of our Company and the Selling Shareholders, in consultation with the Book Running Lead Managers, and the Designated Stock Exchange.

Further, our Company shall ensure that the number of prospective Allottees to whom the Equity Shares will be Allotted shall not be less than 1,000 in compliance with Regulation 49(1) of SEBI ICDR Regulations failing which the entire application money shall be unblocked in the respective ASBA Accounts of the Bidders. In case of delay, if any, in unblocking the ASBA Accounts within such timeline as prescribed under applicable laws, the Selling Shareholders and our Company shall be liable to pay interest on the application money in accordance with applicable laws.

Arrangements for disposal of odd lots

Since our Equity Shares will be traded in dematerialised form only and the market lot for our Equity Shares will be one Equity Share, no arrangements for disposal of odd lots are required.

New Financial Instruments

Our Company is not issuing any new financial instruments through this Offer.

Restriction on transfer and transmission of shares

Except for the lock-in of the pre-Offer Equity Shares, the Promoter's Contribution and Equity Shares allotted to Anchor Investors pursuant to the Offer, as detailed in "Capital Structure" on page 88 and except as provided in our Articles, there are no restrictions on transfers and transmission of Equity Shares or on their consolidation or splitting. See, "Main Provisions of the Articles of Association" at page 378.

Option to receive Equity Shares in Dematerialized Form

Allotment of Equity Shares to successful Bidders will only be in the dematerialized form. Bidders will not have the option of Allotment of the Equity Shares in physical form. The Equity Shares on Allotment will be traded only in the dematerialized segment of the Stock Exchanges.

Withdrawal of the Offer

Our Company and the Selling Shareholders, in consultation with the BRLMs, reserves the right not to proceed with the entire or portion of the Offer for any reason at any time after the Bid/Offer Opening Date but before the Allotment. In such an event, our Company would issue a public notice in the same newspapers, in which the pre-Offer advertisements were published, within two days of the Bid/Offer Closing Date or such other time as may be prescribed by SEBI, providing reasons for not proceeding with the Offer. Further, the Stock Exchanges shall be informed promptly in this regard by our Company and the BRLMs, through the Registrar to the Offer, shall notify the SCSBs and the Sponsor Bank, in case of RIIs using the UPI Mechanism, to unblock the bank accounts of the ASBA Bidders and shall notify the Escrow Collection Bank to release the Bid Amounts to the Anchor Investors, within one Working Day from the date of receipt of such notification. Our Company shall also inform the same to the Stock Exchanges on which Equity Shares are proposed to be listed.

Notwithstanding the foregoing, the Offer is also subject to obtaining (i) the final listing and trading approvals of the Stock Exchanges, which our Company shall apply for after Allotment, and (ii) the final RoC approval of the Prospectus after it is filed with the RoC. If our Company and the Selling Shareholders, in consultation with the Book Running Lead Managers, withdraw the Offer after the Bid/Offer Closing Date and thereafter determine that they will proceed with a public offering of the Equity Shares, our Company shall file a fresh draft red herring prospectus with SEBI and the Stock Exchanges.

OFFER STRUCTURE

The Offer is being made through the Book Building Process. The Offer is of up to 29,373,984 Equity Shares for cash at a price of ₹ [•] per Equity Share (including a premium of ₹ [•] per Equity Share) comprising of an Offer of Sale of up to 29,373,984 Equity Shares aggregating up to ₹ [•] million by the Selling Shareholders. The Offer will constitute [•] % of the post-Offer paid-up equity share capital of our Company. The Offer includes a reservation of up to [•] Equity Shares aggregating to ₹ [•] million for subscription by Eligible Employees.

The Offer and the Net Offer will constitute [●] % and [●] %, respectively, of the post-Offer paid-up equity share capital of our Company.

Particulars	QIBs (1)	Non-Institutional Investors	Retail Individual Investors	Eligible Employees
Number of Equity Shares available for Allotment/ allocation* (2)	Not more than [●] Equity Shares	allocation or Net Offer less allocation to QIB		Up to [•] Equity Shares aggregating up to ₹[•] million
Offer Size	Net Offer size shall be	Not less than 15% of the Net Offer, or the Net Offer less allocation to QIB Bidders and Retail Individual Investors.	Not less than 35% of the Net Offer, or the Net	Reservation Portion
Basis of Allotment/ allocation if respective category is oversubscribed*	Proportionate as follows (excluding the Anchor Investor Portion): (a) Up to [•] Equity Shares shall be available for allocation on a proportionate basis to Mutual Funds only; and (b) [•] Equity Shares shall be Allotted on a proportionate basis to all QIBs, including Mutual Funds receiving allocation as per (a) above Up to [•] Equity Shares may be allocated on a discretionary basis to Anchor Investors of which one-third shall be available for allocation to Mutual Funds only, subject to valid Bid received from Mutual	Proportionate	than the minimum Bid Lot, subject to availability of Equity	the Employee Reservation Portion is undersubscribed, the value of allocation to an Eligible Employee shall not exceed ₹200,000. In the event of undersubscription in the Employee Reservation Portion, the unsubscribed portion may be allocated, on a

Particulars	QIBs (1)	Non-Institutional Investors	Retail Individual Investors	Eligible Employees
	Funds at or above the Anchor Investor Allocation Price			
Minimum Bid	Such number of Equity Shares in multiples of [•] Equity Shares, that the Bid Amount exceeds ₹200,000	Amount exceeds ₹200,000		[●] Equity Shares
Maximum Bid	Such number of Equity Shares in multiples of [•] Equity Shares not exceeding the size of the Net Offer, subject to applicable limits	Such number of Equity Shares in multiples of [•] Equity Shares not exceeding the size of the Net Offer (excluding the QIB Portion), subject to limits prescribed under applicable law	Shares in multiples of [•] Equity Shares so that the Bid Amount does not exceed	Shares and in multiples of [•] Equity Shares so
Bid Lot		nultiples of [•] Equity Share	es thereafter	•
Mode of allotment	Compulsorily in demateria	alised form		
Allotment Lot	[•] Equity Shares and in n	nultiples of one Equity Shar	e thereafter	
Trading Lot	One Equity Share	naturples of one Equity Shar	o increases	
Who can	Public financial			Eligible Employees
apply ⁽³⁾	institutions (as specified in Section 2(72) of the Companies Act), scheduled commercial banks, Mutual Funds, Eligible FPIs, VCFs, AIFs, FVCIs registered	individuals, Eligible NRIs, HUFs (in the name of the karta), companies, corporate bodies, scientific institutions societies and trusts and any individuals, corporate bodies and family offices	individuals, Eligible NRIs and HUFs (in the	such that the Bid
Terms of Payment	submission of their Bids ⁽⁴⁾ In case of all other Bidde	ers: Full Bid Amount shall b	be blocked by the SCSBs i	n the bank account of the
		Anchor Investors) or by the ASBA Form at the time of		

Particulars	QIBs (1)	Non-Institutional Investors	Retail Individual Investors	Eligible Employees
Mode of Bidding		Only through the ASBA process.	Only through the ASBA process. In case of Retail Individual Investors, ASBA process will include the UPI mechanism.	process

^{*} Assuming full subscription in the Offer

- (1) Our Company and the Selling Shareholders may, in consultation with the BRLMs, allocate up to 60% of the QIB Portion to Anchor Investors on a discretionary basis in accordance with the SEBI ICDR Regulations. One-third of the Anchor Investor Portion shall be reserved for domestic Mutual Funds, subject to valid Bids being received from domestic Mutual Funds at or above the Anchor Investor Allocation Price. In the event of under-subscription or non-Allotment in the Anchor Investor Portion, the balance Equity Shares in the Anchor Investor Portion shall be added to the QIB Portion. For further details, see "Offer Procedure" on page 357.
- (2) Subject to valid Bids being received at or above the Offer Price. The Offer is being made in terms of Rule 19(2)(b) of the SCRR read with Regulation 45 of the SEBI ICDR Regulations.
 - Subject to valid Bids being received at or above the Offer Price, under-subscription, if any, in the Non-Institutional Portion or the Retail Portion would be allowed to be met with spill-over from other categories or a combination of categories at the discretion of our Company and the Selling Shareholders, in consultation with the BRLMs and the Designated Stock Exchange, on a proportionate basis. However, under-subscription, if any, in the QIB Portion will not be allowed to be met with spill-over from other categories or a combination of categories. For further details, please see "Terms of the Offer" on page 347. Eligible Employees Bidding in the Employee Reservation portion can Bid up to a Bid Amount of ₹500,000. However, a Bid by an Eligible Employee in the Employee Reservation Portion will be considered for allocation, in the first instance, for a Bid Amount of up to ₹200,000. In the event of undersubscription in the Employee Reservation Portion, the unsubscribed portion will be available for allocation and Allotment, proportionately to all Eligible Employees who have Bid in excess of ₹200,000, subject to the maximum value of Allotment made to such Eligible Employee not exceeding ₹500,000. Further, an Eligible Employee Bidding in the Employee Reservation Portion can also Bid in the Net Offer and such Bids will not be treated as multiple Bids subject to applicable limits. The unsubscribed portion if any, in the Employee Reservation Portion shall be added back to the Net Offer. In case of under-subscription in the Net Offer, spill-over to the extent of such under-subscription shall be permitted from the Employee Reservation Portion. For further details, please see "Terms of the Offer" on page 347.
- (3) In the event that a Bid is submitted in joint names, the relevant Bidders should ensure that the depository account is also held in the same joint names and the names are in the same sequence in which they appear in the Bid cum Application Form. The Bid cum Application Form should contain only the name of the First Bidder whose name should also appear as the first holder of the beneficiary account held in joint names. The signature of only such First Bidder would be required in the Bid cum Application Form and such First Bidder would be deemed to have signed on behalf of the joint holders. Our Company reserves the right to reject, in its absolute discretion, all or any multiple Bids in any or all categories.
- (4) Anchor Investors shall pay the entire Bid Amount at the time of submission of the Anchor Investor Bid, provided that any positive difference between the Anchor Investor Allocation Price and the Offer Price, shall be payable by the Anchor Investor Pay-in Date as mentioned in the CAN.
- (5) Eligible Employees Bidding in the Employee Reservation Portion can Bid up to a Bid Amount of ₹ 500,000 (net of Employee Discount). However, a Bid by an Eligible Employee in the Employee Reservation Portion will be considered for allocation, in the first instance, for a Bid Amount of up to ₹ 200,000 (net of Employee Discount). In the event of undersubscription in the Employee Reservation Portion, the unsubscribed portion will be available for allocation and Allotment, proportionately to all Eligible Employees who have Bid in excess of ₹ 200,000, subject to the maximum value of Allotment made to such Eligible Employee not exceeding ₹ 500,000 (net of Employee Discount). Further, an Eligible Employee Bidding in the Employee Reservation Portion can also Bid in the Net Issue and such Bids will be treated as multiple Bids subject to applicable limits. The unsubscribed portion if any, in the Employee Reservation Portion will be added back to the Net Issue. In case of under-subscription in the Net Issue, spill-over to the extent of such undersubscription will be permitted from the Employee Reservation Portion

Note: Bidders will be required to confirm and will be deemed to have represented to our Company, the Selling Shareholders, the Underwriters, their respective directors, officers, agents, affiliates and representatives that they are eligible under applicable law, rules, regulations, guidelines and approvals to acquire the Equity Shares.

Eligible Employees bidding in the Employee Reservation Portion at a price within the Price Band can make payment based on Bid Amount, at the time of making a Bid. Eligible Employees bidding in the Employee Reservation Portion at the Cut-Off Price have to ensure payment at the Cap Price, at the time of making a Bid.

Subject to valid Bids being received at or above the Offer Price, undersubscription, if any, in any category except the QIB Portion, would be met with spill-over from the other categories or a combination of categories at the discretion of our Company in consultation with the BRLMs, and the Designated Stock Exchange.

OFFER PROCEDURE

All Bidders should read the General Information Document for Investing in Public Offers prepared and issued in accordance with the circular no. SEBI/HO/CFD/DIL1/CIR/P/2020/37 dated March 17, 2020 and the UPI Circulars (the "General Information Document") which highlights the key rules, processes and procedures applicable to public issues in general in accordance with the provisions of the Companies Act, the SCRA, the SCRR and the SEBI ICDR Regulations which is part of the abridged prospectus accompanying the Bid cum Application Form. The General Information Document is available on the websites of the Stock Exchanges and the BRLMs. Please refer to the relevant provisions of the General Information Document which are applicable to the Offer.

Bidders may refer to the General Information Document for information in relation to (i) category of investors eligible to participate in the Offer; (ii) maximum and minimum Bid size; (iii) price discovery and allocation; (iv) payment instructions for ASBA Bidders; (v) issuance of Confirmation of Allocation Note ("CAN") and Allotment in the Offer; (vi) general instructions (limited to instructions for completing the Bid cum Application Form); (vii) designated date; (viii) disposal of applications and electronic registration of bids; (ix) submission of Bid cum Application Form; (x) other instructions (limited to joint bids in cases of individual, multiple bids and instances when an application would be rejected on technical grounds); (xi) applicable provisions of Companies Act relating to punishment for fictitious applications; (xii) mode of making refunds; and (xiii) interest in case of delay in Allotment or refund.

SEBI through the UPI Circulars has proposed to introduce an alternate payment mechanism using Unified Payments Interface ("UPI") and consequent reduction in timelines for listing in a phased manner. UPI has been introduced in a phased manner as a payment mechanism in addition to ASBA for applications by Retail Individual Investors through intermediaries from January 1, 2019. The UPI Mechanism for Retail Individual Investors applying through Designated Intermediaries, in phase I, was effective along with the prior process and existing timeline of T+6 days ("UPI Phase I"), until June 30, 2019. Subsequently, for applications by Retail Individual Investors through Designated Intermediaries, the process of physical movement of forms from Designated Intermediaries to SCSBs for blocking of funds has been discontinued and RIIs submitting their ASBA Forms through Designated Intermediaries (other than SCSBs) can only use UPI Mechanism with existing timeline of T+6 days until further notice pursuant to SEBI circular (SEBI/HO/CFD/DIL2/CIR/P/2020/50) dated March 30, 2020("UPI Phase II"). The final reduced timeline will be made effective using the UPI Mechanism for applications by Retail Individual Investors ("UPI Phase III"), as may be prescribed by SEBI. The Offer will be made under UPI Phase II of the UPI Circular, subject to any circulars, clarification or notification issued by the SEBI from time to time. Further, SEBI vide its circular no. SEBI/HO/CFD/DIL2/CIR/P/2021/2480/1/M dated March 16, 2021 has introduced certain additional measures for streamlining the process of initial public offers and redressing investor grievances. This circular shall come into force for initial public offers opening on or after May 1, 2021 except as amended pursuant to SEBI circular dated June 2, 2021, and the provisions of this circular, as amended, are deemed to form part of this Draft Red Herring Prospectus.

In terms of Regulation 23(5) and Regulation 52 of SEBI ICDR Regulations, the timelines and processes mentioned in SEBI Circular. No. SEBI/HO/CFD/DCR2/CIR/P/2019/133 dated November 8, 2019 shall continue to form part of the agreements being signed between the intermediaries involved in the public issuance process and lead managers shall continue to coordinate with intermediaries involved in the said process.

Further, our Company, the Selling Shareholders and the Syndicate do not accept any responsibility for the completeness and accuracy of the information stated in this section and are not liable for any amendment, modification or change in the applicable law which may occur after the date of this Draft Red Herring Prospectus. Bidders are advised to make their independent investigations and ensure that their Bids are submitted in accordance with applicable laws and do not exceed the investment limits or maximum number of Equity Shares that can be held by them under applicable law or as specified in the Red Herring Prospectus and the Prospectus.

Our Company and the Syndicate are not liable for any adverse occurrences consequent to the implementation of the UPI Mechanism for application in this Offer.

Book Building Procedure

The Offer is being made in terms of Rule 19(2)(b) of the SCRR through the Book Building Process in accordance with Regulation 6(1) of the SEBI ICDR Regulations wherein not more than 50% of the Net Offer shall be available for allocation to QIBs on a proportionate basis, provided that our Company and the Selling Shareholders in

consultation with the BRLMs may allocate up to 60% of the QIB Portion to Anchor Investors on a discretionary basis in accordance with the SEBI ICDR Regulations, of which one-third shall be reserved for domestic Mutual Funds, subject to valid Bids being received from them at or above the Anchor Investor Allocation Price. Further, in the event of under-subscription, or non-allocation in the Anchor Investor Portion, the balance Equity Shares shall be added to the QIB Portion. 5% of the Net QIB Portion shall be available for allocation on a proportionate basis to Mutual Funds only, and the remainder of the QIB Portion shall be available for allocation on a proportionate basis to all QIB Bidders, including Mutual Funds, subject to valid Bids being received at or above the Offer Price. Further, not less than 15% of the Net Offer shall be available for allocation on a proportionate basis to Non-Institutional Investors and not less than 35% of the Net Offer shall be available for allocation to Retail Individual Investors in accordance with the SEBI ICDR Regulations, subject to valid Bids being received at or above the Offer Price. Furthermore, up to [•] Equity Shares, aggregating up to ₹[•] million shall be made available for allocation on a proportionate basis only to Eligible Employees Bidding in the Employee Reservation Portion, subject to valid Bids being received at or above the Offer Price, net of Employee Discount, if any.

Under-subscription, if any, in any category except in the QIB Portion, would be allowed to be met with spill over from any other category or combination of categories, at the discretion of our Company and the Selling Shareholders in consultation with the BRLMs and the Designated Stock Exchange subject to applicable laws.

The Equity Shares, on Allotment, shall be traded only in the dematerialized segment of the Stock Exchanges.

Bidders should note that the Equity Shares will be Allotted to all successful Bidders only in dematerialized form. The Bid cum Application Forms which do not have the details of the Bidders' depository account, including the DP ID and the Client ID and the PAN and UPI ID (for Retail Individual Investors Bidding through the UPI Mechanism), shall be treated as incomplete and will be rejected. Bidders will not have the option of being Allotted Equity Shares in physical form.

Phased implementation of UPI for Bids by RIIs as per the UPI Circulars

SEBI has issued UPI Circulars in relation to streamlining the process of public issue of equity shares and convertibles by introducing an alternate payment mechanism using UPI. Pursuant to the UPI Circulars, UPI has been introduced in a phased manner as a payment mechanism (in addition to mechanism of blocking funds in the account maintained with SCSBs under the ASBA) for applications by RIIs through intermediaries with the objective to reduce the time duration from public issue closure to listing from six Working Days to up to three Working Days. Considering the time required for making necessary changes to the systems and to ensure complete and smooth transition to the UPI payment mechanism, the UPI Circulars have introduced and implemented the UPI payment mechanism in three phases in the following manner:

- (a) **Phase I:** This phase was applicable from January 1, 2019 until March 31, 2019 or floating of five main board public issues, whichever was later. Subsequently, the timeline for implementation of Phase I was extended until June 30, 2019. Under this phase, an RII also had the option to submit the ASBA Form with any of the intermediary and use his / her UPI ID for the purpose of blocking of funds. The time duration from public issue closure to listing would continue to be six Working Days.
- (b) **Phase II:** This phase has become applicable from July 1, 2019 and was to initially continue for a period of three months or floating of five main board public issues, whichever is later. SEBI vide its circular no. SEBI/HO/CFD/DCR2/CIR/P/2019/133 dated November 8, 2019 has decided to extend the timeline for implementation of UPI Phase II until March 31, 2020. Under this phase, submission of the physical ASBA Form by an RII through Designated Intermediaries (other than SCSBs) to SCSBs for blocking of funds has been discontinued and is replaced by the UPI payment mechanism. However, the time duration from public issue closure to listing continues to be six Working Days during this phase. Subsequently, SEBI vide its circular no. SEBI/HO/CFD/DIL2/CIR/P/2020/50 dated March 30, 2020 extended the timeline for implementation of UPI Phase II till further notice.
- (c) **Phase III:** The commencement period of Phase III is yet to be notified. In this phase, the time duration from public issue closure to listing would be reduced to be three Working Days.

Pursuant to the UPI Streamlining Circular, SEBI has set out specific requirements for redressal of investor grievances for applications that have been made through the UPI Mechanism. The requirements of the UPI Streaming Circular include, appointment of a nodal officer by the SCSB and submission of their details to SEBI, the requirement for SCSBs to send SMS alerts for the blocking and unblocking of UPI mandates, the requirement

for the Registrar to submit details of cancelled, withdrawn or deleted applications, and the requirement for the bank accounts of unsuccessful Bidders to be unblocked no later than one day from the date on which the Basis of Allotment is finalised. Failure to unblock the accounts within the timeline would result in the SCSBs being penalised under the relevant securities law. Additionally, if there is any delay in the redressal of investors' complaints, the relevant SCSB as well as the post – Offer BRLM will be required to compensate the concerned investor.

The Offer will be made under UPI Phase II of the UPI Circular, unless UPI Phase III of the UPI Circular becomes effective and applicable on or prior to the Bid/Offer Opening Date. All SCSBs offering facility of making application in public issues shall also provide facility to make application using UPI. The Company will be required to appoint one of the SCSBs as a sponsor bank to act as a conduit between the Stock Exchanges and NPCI in order to facilitate collection of requests and / or payment instructions of the RIBs using the UPI.

If the Offer is made under UPI Phase III of the UPI Circular, the same will be advertised) in all editions of $[\bullet]$, an English national daily newspaper, (ii) all editions of $[\bullet]$, a Hindi national daily newspaper(Hindi being the regional language of Rajasthan, where our Registered Office is located) on or prior to the Bid/ Offer Opening Date and such advertisement shall also be made available to the Stock Exchanges for the purpose of uploading on their websites.

All SCSBs offering facility of making application in public issues shall also provide facility to make application using UPI.

Our Company will be required to appoint one of the SCSBs as a sponsor bank to act as a conduit between the Stock Exchanges and NPCI in order to facilitate collection of requests and / or payment instructions of the RIBs using the UPI Mechanism.

For further details, refer to the General Information Document available on the websites of the Stock Exchanges and the BRLMs.

Bid cum Application Form

Copies of the Bid cum Application Form (other than for Anchor Investors) and the abridged prospectus will be available with the Designated Intermediaries at relevant Bidding Centres and at our Registered and Corporate Office. An electronic copy of the ASBA Form will also be available for download on the websites of NSE (www.nseindia.com) and BSE (www.bseindia.com) at least one day prior to the Bid/Offer Opening Date.

Anchor Investor Application Forms will be available at the offices of the BRLMs.

All Bidders (other than Anchor Investors) must compulsorily use the ASBA process to participate in the Offer. Anchor Investors are not permitted to participate in this Offer through the ASBA process.

Bidders (other than Anchor Investors and Retail Individual Investors Bidding using the UPI Mechanism) must provide bank account details and authorisation by the ASBA account holder to block funds in their respective ASBA Accounts in the relevant space provided in the Bid cum Application Form and the Bid cum Application Form that does not contain such details are liable to be rejected.

Investors must ensure that their PAN is linked with Aadhaar and are in compliance with Central Board of Direct Taxes notification dated February 13, 2020 and press release dated June 25, 2021 and September 17, 2021.

Retail Individual Investors submitting their Bid cum Application Form to any Designated Intermediary (other than SCSBs) shall be required to Bid using the UPI Mechanism and must provide the UPI ID in the relevant space provided in the Bid cum Application Form. Bids submitted by Retail Individual Investors with any Designated Intermediary (other than SCSBs) without mentioning the UPI ID are liable to be rejected. Retail Individual Investors Bidding using the UPI Mechanism may also apply through the SCSBs and mobile applications using the UPI handles as provided on the website of SEBI.

Further, ASBA Bidders shall ensure that the Bids are submitted at the Bidding Centres only on ASBA Forms bearing the stamp of a Designated Intermediary (except in case of electronic ASBA Forms) and ASBA Forms not bearing such specified stamp maybe liable for rejection. RIIs using UPI Mechanism, shall submit their ASBA Forms with the Syndicate, Sub-Syndicate members, Registered Brokers, RTAs or CDPs. RIIs authorising an

SCSB to block the Bid Amount in the ASBA Account may submit their ASBA Forms with the SCSBs. Bidders, using the ASBA process to participate in the Offer, must ensure that the ASBA Account has sufficient credit balance such that an amount equivalent to the full Bid Amount can be blocked therein by the SCSB or the Sponsor Bank, as applicable at the time of submitting the Bid.

The prescribed colour of the Bid cum Application Forms for various categories is as follows:

Category	Colour of Bid cum Application Form*
Resident Indians including resident QIBs, Non-Institutional Investors, Retail Individual	[•]
Investors and Eligible NRIs applying on a non-repatriation basis	
Non-Residents including FPIs, Eligible NRIs applying on a repatriation basis, FVCIs and registered bilateral and multilateral institutions	[•]
Anchor Investors	[•]
Eligible Employees Bidding in the Employee Reservation Portion	[•]

^{*} Excluding electronic Bid cum Application Forms

In case of ASBA Forms, the relevant Designated Intermediaries shall upload the relevant Bid details in the electronic bidding system of the Stock Exchanges. Designated Intermediaries (other than SCSBs) shall submit/deliver the ASBA Forms (except Bid cum Application Forms submitted by Retail Individual Investors Bidding using the UPI Mechanism) to the respective SCSB, where the Bidder has a bank account and shall not submit it to any non-SCSB bank or any Escrow Collection Bank(s). For Retail Individual Investors using the UPI Mechanism, the Stock Exchanges shall share the Bid details (including UPI ID) with the Sponsor Bank on a continuous basis to enable the Sponsor Bank to initiate a UPI Mandate Request to such Retail Individual Investors for blocking of funds. The Sponsor Bank shall initiate request for blocking of funds through NPCI to RIIs, who shall accept the UPI Mandate Request for blocking of funds on their respective mobile applications associated with UPI ID linked bank account. The NPCI shall maintain an audit trail for every Bid entered in the Stock Exchanges bidding platform, and the liability to compensate RIIs (Bidding through UPI Mechanism) in case of failed transactions shall be with the concerned entity (i.e., the Sponsor Bank, NPCI or the issuer bank) at whose end the lifecycle of the transaction has come to a halt. The NPCI shall share the audit trail of all disputed transactions/ investor complaints to the Sponsor Bank and the issuer bank. The Sponsor Bank and the Bankers to the Offer shall provide the audit trail to the BRLMs for analysing the same and fixing liability. For ensuring timely information to investors, SCSBs shall send SMS alerts for mandate block and unblock including details specified in SEBI circular no. SEBI/HO/CFD/DIL2/CIR/P/2021/2480/1/M dated March 16, 2021 as amended pursuant to SEBI circular no. SEBI/HO/CFD/DIL2/P/CIR/2021/570 dated June 2, 2021.

The Sponsor Bank will undertake a reconciliation of Bid responses received from Stock Exchanges and sent to NPCI and will also ensure that all the responses received from NPCI are sent to the Stock Exchanges platform with detailed error code and description, if any. Further, the Sponsor Bank will undertake reconciliation of all Bid requests and responses throughout their lifecycle on daily basis and share reports with the BRLMs in the format and within the timelines as specified under the UPI Circulars. Sponsor Bank and issuer banks shall download UPI settlement files and raw data files from the NPCI portal after every settlement cycle and do a three way reconciliation with Banks UPI switch data, CBS data and UPI raw data. NPCI is to coordinate with issuer banks and Sponsor Banks on a continuous basis.

ELECTRONIC REGISTRATION OF BIDS

- (a) The Designated Intermediary may register the Bids using the on-line facilities of the Stock Exchanges. The Designated Intermediaries can also set up facilities for off-line electronic registration of Bids, subject to the condition that they may subsequently upload the off-line data file into the on-line facilities for Book Building on a regular basis before the closure of the issue.
- (b) On the Bid/Issue Closing Date, the Designated Intermediaries may upload the Bids till such time as may be permitted by the Stock Exchanges and as disclosed in the Red Herring Prospectus.

Only Bids that are uploaded on the Stock Exchanges platform are considered for allocation/Allotment. The Designated Intermediaries are given till 1:00 pm on the next Working Day following the Bid/Issue Closing Date

Notes:

⁽¹⁾ Electronic Bid cum Application forms will also be available for download on the website of NSE (www.nseindia.com) and BSE (www.bseindia.com).

⁽²⁾ Bid cum Application Forms for Anchor Investors will be made available at the offices of the BRLMs.

to modify select fields uploaded in the Stock Exchange Platform during the Bid/Issue Period after which the Stock Exchange(s) send the bid information to the Registrar to the Issue for further processing.

Participation by the Promoters, Promoter Group, the BRLMs, associates and affiliates of the BRLMs and the Syndicate Members and the persons related to Promoters, Promoter Group, BRLMs and the Syndicate Members

The BRLMs and the Syndicate Members shall not be allowed to purchase the Equity Shares in any manner, except towards fulfilling their underwriting obligations. However, the respective associates and affiliates of the BRLMs and the Syndicate Members may purchase Equity Shares in the Offer, either in the QIB Portion or in the Non-Institutional Category as may be applicable to such Bidders, where the allocation is on a proportionate basis and such subscription may be on their own account or on behalf of their clients. All categories of investors, including respective associates or affiliates of the BRLMs and Syndicate Members, shall be treated equally for the purpose of allocation to be made on a proportionate basis.

Except for Mutual Funds, AIFs or FPIs other than individuals, corporate bodies and family offices sponsored by entities which are associates of the BRLMs or insurance companies promoted by entities which are associates of the BRLMs, no BRLMs or its respective associates can apply in the Offer under the Anchor Investor Portion.

Further, an Anchor Investor shall be deemed to be an "associate of the Lead Manager" if: (i) either of them controls, directly or indirectly through its subsidiary or holding company, not less than 15% of the voting rights in the other; or (ii) either of them, directly or indirectly, by itself or in combination with other persons, exercises control over the other; or (iii) there is a common director, excluding nominee director, amongst the Anchor Investors and the BRLMs.

Further, the Promoters and members of the Promoter Group shall not participate by applying for Equity Shares in the Offer, except in accordance with the applicable law. Furthermore, persons related to the Promoters and the Promoter Group shall not apply in the Offer under the Anchor Investor Portion. It is clarified that a qualified institutional buyer who has rights under a shareholders' agreement or voting agreement entered into with any of the Promoters or members of the Promoter Group of our Company, veto rights or a right to appoint any nominee director on our Board, shall be deemed to be a person related to the Promoters or Promoter Group of our Company.

In accordance with the SEBI ICDR Regulations, in addition to details and conditions mentioned in this section the key terms for participation by Anchor Investors are provided below.

- Anchor Investor Application Forms will be made available for the Anchor Investor Portion at the offices of the BRLMs.
- (ii) The Bid must be for a minimum of such number of Equity Shares so that the Bid Amount exceeds ₹100 million. A Bid cannot be submitted for over 60% of the QIB Portion. In case of a Mutual Fund, separate Bids by individual schemes of a Mutual Fund will be aggregated to determine the minimum application size of ₹100 million.
- (iii) One-third of the Anchor Investor Portion will be reserved for allocation to domestic Mutual Funds.
- (iv) Bidding for Anchor Investors will open one Working Day before the Bid/Offer Opening Date, i.e., the Anchor Investor Bidding Date, and will be completed on the same day.
- (v) Our Company in consultation with the BRLMs may finalise allocation to the Anchor Investors on a discretionary basis, provided that the minimum number of Allottees in the Anchor Investor Portion will not be less than:
 - (a) maximum of two Anchor Investors, where allocation under the Anchor Investor Portion is up to ₹100 million
 - (b) minimum of two and maximum of 15 Anchor Investors, where the allocation under the Anchor Investor Portion is more than ₹100 million but up to ₹2,500 million, subject to a minimum Allotment of ₹50 million per Anchor Investor; and

- (c) in case of allocation above ₹2,500 million under the Anchor Investor Portion, a minimum of five such investors and a maximum of 15 Anchor Investors for allocation up to ₹2,500 million, and an additional 10 Anchor Investors for every additional ₹2,500 million, subject to minimum Allotment of ₹50 million per Anchor Investor.
- (vi) Allocation to Anchor Investors will be completed on the Anchor Investor Bidding Date. The number of Equity Shares allocated to Anchor Investors and the price at which the allocation is made will be made available in the public domain by the BRLMs before the Bid/Offer Opening Date, through intimation to the Stock Exchange.
- (vii) Anchor Investors cannot withdraw or lower the size of their Bids at any stage after submission of the Bid.
- (viii) If the Offer Price is greater than the Anchor Investor Allocation Price, the additional amount being the difference between the Offer Price and the Anchor Investor Allocation Price will be payable by the Anchor Investors on the Anchor Investor Pay-in Date specified in the CAN. If the Offer Price is lower than the Anchor Investor Allocation Price, Allotment to successful Anchor Investors will be at the higher price, i.e., the Anchor Investor Allocation Price shall still be the Anchor Investor Offer Price.
- (ix) Equity Shares Allotted in the Anchor Investor Portion will be locked in for a period of 30 days from the date of Allotment.
- (x) Neither the BRLMs or any associate of the BRLMs (except Mutual Funds sponsored by entities which are associates of the BRLMs or insurance companies promoted by entities which are associate of BRLMs or AIFs sponsored by the entities which are associate of the BRLMs or FPIs, other than individuals, corporate bodies or family offices sponsored by the entities which are associate of the BRLMs) nor any "person related to the Promoters or Promoter Group" shall apply in the Offer under the Anchor Investor Portion.
- (xi) Bids made by QIBs under both the Anchor Investor Portion and the QIB Portion will not be considered multiple Bids.
- (xii) For more information, see the General Information Document.

Bids by Mutual Funds

With respect to Bids by Mutual Funds, a certified copy of their SEBI registration certificate must be lodged with the Bid cum Application Form. Failing this, the Company and the Selling Shareholders in consultation with BRLMs reserve the right to reject any Bid without assigning any reason thereof. Bids made by asset management companies or custodians of Mutual Funds shall specifically state names of the concerned schemes for which such Bids are made.

In case of a Mutual Fund, a separate Bid may be made in respect of each scheme of a Mutual Fund registered with the SEBI and such Bids in respect of more than one scheme of a Mutual Fund will not be treated as multiple Bids, provided that such Bids clearly indicate the scheme for which the Bid is submitted.

No Mutual Fund scheme shall invest more than 10% of its net asset value in equity shares or equity related instruments of any single company provided that the limit of 10% shall not be applicable for investments in case of index funds or sector or industry specific scheme. No Mutual Fund under all its schemes should own more than 10% of any company's paid-up share capital carrying voting rights.

Bids by Eligible NRIs

Eligible NRIs may obtain copies of Bid cum Application Form from the offices of the Designated Intermediaries. Only Bids accompanied by payment in Indian Rupees or freely convertible foreign exchange will be considered for Allotment. Eligible NRIs Bidding on a repatriation basis should authorise their SCSBs or confirm or accept the UPI Mandate Request (in case of Retail Individual Investors Bidding through the UPI Mechanism) to block their Non-Resident External Accounts ("NRE Account"), or Foreign Currency Non-Resident Accounts ("FCNR Account"), and Eligible NRIs bidding on a non-repatriation basis should authorise their SCSBs or confirm or accept the UPI Mandate Request (in case of Retail Individual Investors Bidding through the UPI Mechanism) to block their Non-Resident Ordinary ("NRO") accounts for the full Bid amount, at the time of submission of the Bid cum Application Form. Participation of Eligible NRIs in the Offer shall be subject to the FEMA regulations.

NRIs applying in the Offer through the UPI Mechanism are advised to enquire with the relevant bank, whether their account is UPI linked, prior to submitting a Bid cum Application Form.

Eligible NRIs Bidding on a repatriation basis are advised to use the Bid cum Application Form meant for Non-Residents ($[\bullet]$ in colour).

Eligible NRIs Bidding on non-repatriation basis are advised to use the Bid cum Application Form for residents ([•] in colour). By way of Press Note 1 (2021 Series) dated March 19, 2021, issued by the DPIIT, it has been clarified that an investment made by an Indian entity which is owned and controlled by NRIs on a non-repatriation basis, shall not be considered for calculation of indirect foreign investment.

For details of restrictions on investment by NRIs, see "Restrictions on Foreign Ownership of Indian Securities" on page 376.

Bids by HUFs

Bids by Hindu Undivided Families or HUFs should be made in the individual name of the karta. The Bidder should specify that the Bid is being made in the name of the HUF in the Bid cum Application Form/Application Form as follows: "Name of sole or First Bidder: XYZ Hindu Undivided Family applying through XYZ, where XYZ is the name of the karta". Bids by HUFs will be considered at par with Bids from individuals.

Bids by FPIs

In terms of applicable FEMA Rules and the SEBI FPI Regulations, investments by FPIs in the Equity Shares is subject to certain limits, *i.e.*, the individual holding of an FPI or an investor group (which means multiple entities registered as foreign portfolio investors and directly or indirectly, having common ownership of more than 50% or common control)) shall be below 10% of our post-Offer equity share capital on a fully diluted basis. In case the total holding of an FPI or investor group increases beyond 10% of the total paid-up equity share capital of our Company, on a fully diluted basis, the total investment made by the FPI or investor group will be re-classified as FDI subject to the conditions as specified by SEBI and the RBI in this regard and our Company and the investor will be required to comply with applicable reporting requirements. Further, the total holdings of all FPIs put together, with effect from April 1, 2020, can be up to the sectoral cap applicable to the sector in which our Company operates (*i.e.*, up to 100%). In terms of the FEMA Rules, for calculating the aggregate holding of FPIs in a company, holding of all registered FPIs shall be included.

In case of Bids made by FPIs, a certified copy of the certificate of registration issued under the SEBI FPI Regulations is required to be attached to the Bid cum Application Form, failing which our Company and the Selling Shareholders in consultation with BRLMs, reserve the right to reject any Bid without assigning any reason. FPIs who wish to participate in the Offer are advised to use the Bid cum Application Form for Non-Residents ([●] in colour).

To ensure compliance with the above requirement, SEBI, pursuant to its circular dated July 13, 2018, has directed that at the time of finalisation of the Basis of Allotment, the Registrar shall (i) use the PAN issued by the Income Tax Department of India for checking compliance for a single FPI; and (ii) obtain validation from Depositories for the FPIs who have invested in the Offer to ensure there is no breach of the investment limit, within the timelines for issue procedure, as prescribed by SEBI from time to time.

Subject to compliance with all applicable Indian laws, rules, regulations, guidelines and approvals in terms of Regulation 21 of the SEBI FPI Regulations, an FPI is permitted to issue, subscribe to, or otherwise deal in offshore derivative instruments, directly or indirectly, only if it complies with the following conditions:

- (a) such offshore derivative instruments are issued only by persons registered as Category I FPIs;
- (b) such offshore derivative instruments are issued only to persons eligible for registration as Category I FPIs;
- (c) such offshore derivative instruments are issued after compliance with the 'know your client' norms as specified by SEBI; and
- (d) such other conditions as may be specified by SEBI from time to time.

An FPI is required to ensure that the transfer of an offshore derivative instruments issued by or on behalf of it, is subject to (a) the transfer being made to persons which fulfil the criteria provided under Regulation 21(1) of the SEBI FPI Regulations (as mentioned above from points (a) to (d)); and (b) prior consent of the FPI is obtained for such transfer, except in cases, where the persons to whom the offshore derivative instruments are to be transferred, are pre-approved by the FPI.

Bids by following FPIs, submitted with the same PAN but with different beneficiary account numbers, Client IDs and DP IDs shall not be treated as multiple Bids:

- FPIs which utilise the multi investment manager structure;
- Offshore derivative instruments which have obtained separate FPI registration for ODI and proprietary derivative investments;
- Sub funds or separate class of investors with segregated portfolio who obtain separate FPI registration;
- FPI registrations granted at investment strategy level/sub fund level where a collective investment scheme or fund has multiple investment strategies/sub-funds with identifiable differences and managed by a single investment manager.
- Multiple branches in different jurisdictions of foreign bank registered as FPIs;
- Government and Government related investors registered as Category 1 FPIs; and
- Entities registered as collective investment scheme having multiple share classes.

The Bids belonging to any of the above mentioned seven structures and having same PAN may be collated and identified as a single Bid in the Bidding process. The Equity Shares allotted in the Bid may be proportionately distributed to the applicant FPIs (with same PAN).

In order to ensure valid Bids, FPIs making multiple Bids using the same PAN, and with different beneficiary account numbers, Client IDs and DP IDs, are required to provide a confirmation along with each of their Bid cum Application Forms that the relevant FPIs making multiple Bids utilize any of the above-mentioned structures and indicate the name of their respective investment managers in such confirmation. In the absence of such compliance from the relevant FPIs with the operational guidelines for FPIs and designated Depository Participants issued to facilitate implementation of SEBI FPI Regulations, such multiple Bids shall be rejected.

Participation of FPIs in the Offer shall be subject to the FEMA Rules.

The FPIs who wish to participate in the Offer are advised to use the Bid cum Application Form for non-residents.

Bids by SEBI registered Alternative Investment Funds, Venture Capital Funds and Foreign Venture Capital Investors

The Securities and Exchange Board of India (Alternative Investment Funds) Regulations, 2012, as amended (the "SEBI AIF Regulations") prescribe, amongst others, the investment restrictions on AIFs. Post the repeal of the Securities and Exchange Board of India (Venture Capital Funds) Regulations, 1996, venture capital funds which have not re-registered as AIFs under the SEBI AIF Regulations shall continue to be regulated by the Securities and Exchange Board of India (Venture Capital Funds) Regulations, 1996 until the existing fund or scheme managed by the fund is wound up and such fund shall not launch any new scheme after the notification of the SEBI AIF Regulations. The SEBI FVCI Regulations prescribe the investment restrictions on FVCIs.

The category I and II AIFs cannot invest more than 25% of their investible funds in one investee company. A category III AIF cannot invest more than 10% of its investible funds in one investee company. A VCF registered as a category I AIF, cannot invest more than one-third of its investible funds, in the aggregate, in certain specified instruments, including by way of subscription to an initial public offering of a venture capital undertaking. An FVCI can invest only up to 33.33% of its investible funds, in the aggregate, in certain specified instruments, which includes subscription to an initial public offering of a venture capital undertaking or an investee company (as defined under the SEBI AIF Regulations) whose shares are proposed to be listed.

Participation of AIFs, VCFs and FVCIs shall be subject to the FEMA Rules.

Further, the shareholding of VCFs, category I AIFs or category II AIFs and FVCIs holding equity shares of a company prior to an initial public offering being undertaken by such company, shall be exempt from lock-in requirements, provided that such equity shares shall be locked in for a period of at least six months from the date of purchase by the venture capital fund or alternative investment fund or foreign venture capital investor.

There is no reservation for Eligible NRI Bidders, AIFs, FPIs and FVCIs. All Bidders will be treated on the same basis with other categories for the purpose of allocation.

All non-resident investors should note that refunds (in case of Anchor Investors), dividends and other distributions, if any, will be payable in Indian Rupees only and net of bank charges and commission.

Our Company, the Selling Shareholders or the BRLMs will not be responsible for loss, if any, incurred by the Bidder on account of conversion of foreign currency.

Bids by limited liability partnerships

In case of Bids made by limited liability partnerships registered under the Limited Liability Partnership Act, 2008, a certified copy of certificate of registration issued under the Limited Liability Partnership Act, 2008, must be attached to the Bid cum Application Form. Failing this, our Company and the Selling Shareholders in consultation with BRLMs, reserve the right to reject any Bid without assigning any reason thereof.

Bids by banking companies

In case of Bids made by banking companies registered with RBI, certified copies of: (i) the certificate of registration issued by RBI, and (ii) the approval of such banking company's investment committee is required to be attached to the Bid cum Application Form, failing which our Company and the Selling Shareholders in consultation with BRLMs, reserve the right to reject any Bid without assigning any reason thereof, subject to applicable law.

The investment limit for banking companies in non-financial services companies as per the Banking Regulation Act, 1949 (the "Banking Regulation Act"), and Master Direction – Reserve Bank of India (Financial Services provided by Banks) Directions, 2016 is 10% of the paid-up share capital of the investee company or 10% of the bank's own paid-up share capital and reserves, as per the last audited balance sheet or a subsequent balance sheet, whichever is less. Further, the aggregate investment in subsidiaries and other entities engaged in financial and non-financial services company cannot exceed 20% of the bank's paid-up share capital and reserves. A banking company would be permitted to invest in excess of 10% but not exceeding 30% of the paid-up share capital of such investee company if: (a) the investee company is engaged in non-financial activities in which banking companies are permitted to engage under the Banking Regulation Act or the additional acquisition is through restructuring of debt/corporate debt restructuring/strategic debt restructuring, or to protect the bank's interest on loans/investments made to a company, provided that the bank is required to submit a time-bound action plan for disposal of such shares (in this sub-clause (b)) within a specified period to the RBI. A banking company would require a prior approval of the RBI to make investment in excess of 30% of the paid-up share capital of the investee company, investment in a subsidiary and a financial services company that is not a subsidiary (with certain exceptions prescribed), and investment in a non-financial services company in excess of 10% of such investee company's paid-up share capital as stated in the Reserve Bank of India (Financial Services provided by Banks) Directions, 2016, as amended.

Bids by SCSBs

SCSBs participating in the Offer are required to comply with the terms of the circulars dated September 13, 2012 and January 2, 2013 issued by SEBI. Such SCSBs are required to ensure that for making applications on their own account using ASBA, they should have a separate account in their own name with any other SEBI registered SCSBs. Further, such account shall be used solely for the purpose of making application in public issues and clear demarcated funds should be available in such account for such Bids.

Bids by insurance companies

In case of Bids made by insurance companies registered with the IRDAI, a certified copy of certificate of registration issued by IRDAI must be attached to the Bid cum Application Form. Failing this, the Company and the Selling Shareholders in consultation with BRLMs, reserve the right to reject any Bid without assigning any reason thereof. The exposure norms for insurers are prescribed under Regulation 9 of the Insurance Regulatory and Development Authority of India (Investment) Regulations, 2016 ("IRDAI Investment Regulations"), and are based on investments in the equity shares of a company, the entire group of the investee company and the industry sector in which the investee company operates. Bidders are advised to refer to the IRDAI Investment Regulations for specific investment limits applicable to them and shall comply with all applicable regulations, guidelines and circulars issued by IRDAI from time to time.

Bids by Systemically Important Non-Banking Financial Companies

In case of Bids made by NBFC-SI, a certified copy of the certificate of registration issued by the RBI, a certified copy of its last audited financial statements on a standalone basis and a net worth certificate from its statutory auditor(s), must be attached to the Bid-cum Application Form. Failing this, our Company and the Selling Shareholders, in consultation with BRLMs, reserve the right to reject any Bid, without assigning any reason thereof. NBFC-SI participating in the Offer shall comply with all applicable regulations, guidelines and circulars issued by RBI from time to time.

Bids under Power of Attorney

In case of Bids made pursuant to a power of attorney by limited companies, corporate bodies, registered societies, eligible FPIs, AIFs, Mutual Funds, insurance companies, NBFC-SI, insurance funds set up by the army, navy or air force of the India, insurance funds set up by the Department of Posts, India or the National Investment Fund and provident funds with a minimum corpus of ₹250 million (subject to applicable laws) and pension funds with a minimum corpus of ₹250 million, a certified copy of the power of attorney or the relevant resolution or authority, as the case may be, along with a certified copy of the memorandum of association and articles of association and/or bye laws must be lodged along with the Bid cum Application Form. Failing this, our Company and the Selling Shareholders, in consultation with the BRLMs reserve the right to accept or reject any Bid in whole or in part, in either case, without assigning any reason thereof.

Our Company and Selling Shareholders in consultation with the BRLMs, in their absolute discretion, reserve the right to relax the above condition of simultaneous lodging of the power of attorney along with the Bid cum Application Form, subject to such terms and conditions that our Company and Selling Shareholders in consultation with the BRLMs, may deem fit.

Bids by provident funds/pension funds

In case of Bids made by provident funds/pension funds, subject to applicable laws, with minimum corpus of ₹250 million, a certified copy of certificate from a chartered accountant certifying the corpus of the provident fund/pension fund must be attached to the Bid cum Application Form. Failing this, our Company and the Selling Shareholders, in consultation with BRLMs reserve the right to reject any Bid, without assigning any reason therefor.

Bids by Eligible Employees

Bids under Employee Reservation Portion by Eligible Employees shall be:

- (a) Made only in the prescribed Bid cum Application Form or Revision Form (i.e. [●] colour form).
- (b) The Bid must be for a minimum of [•] Equity Shares and in multiples of [•] Equity Shares thereafter so as to ensure that the Bid Amount payable by the Eligible Employee does not exceed ₹500,000. However, a Bid by an Eligible Employee in the Employee Reservation Portion will be considered for allocation, in the first instance, for a Bid amounting up to ₹200,000 (which will be less Employee Discount). In the event of any under-subscription in the Employee Reservation Portion, the unsubscribed portion will be available for allocation and Allotment, proportionately to all Eligible Employees, who have bid in excess of ₹200,000, provided however that the maximum Bid in this category by an Eligible Employee cannot exceed ₹500,000 (which will be less Employee Discount)

- (c) Only Eligible Employees (as defined in this Draft Red Herring Prospectus) would be eligible to apply in this Offer under the Employee Reservation Portion.
- (d) Bids by Eligible Employees in the Employee Reservation Portion and in the Net Offer portion shall not be treated as multiple Bids. Our Company reserves the right to reject, in its absolute discretion, all or any multiple Bids in any or all categories.
- (e) Only those Bids, which are received at or above the Offer Price net of Employee Discount, if any, would be considered for Allotment under this category.
- (f) Eligible Employees can apply at Cut-off Price.
- (g) In case of joint bids, the First Bidder shall be an Eligible Employee.
- (h) If the aggregate demand in this category is less than or equal to [●] Equity Shares at or above the Offer Price, full allocation shall be made to the Eligible Employees to the extent of their demand.
- (i) Eligible Employees bidding in the Employee Reservation Portion shall not Bid through the UPI mechanism.

In case of under-subscription in the Net Offer, spill over to the extent of under-subscription shall be permitted from the Employee Reservation Portion subject to the Net Offer constituting 10% of the post-Offer share capital of our Company. If the aggregate demand in this category is greater than [●] Equity Shares at or above the Offer Price, the allocation shall be made on a proportionate basis.

The above information is given for the benefit of the Bidders. Our Company, the Selling Shareholders and the Book Running Lead Managers are not liable for any amendments or modifications or changes in applicable laws or regulations, which may occur after the date of the Red Herring Prospectus, when filed. Bidders are advised to make their independent investigations and ensure that any single Bid from them does not exceed the applicable investment limits or maximum number of the Equity Shares that can be held by them under applicable laws or regulation and as specified in this Draft Red Herring Prospectus, or as will be specified in the Red Herring Prospectus and the Prospectus, when filed.

In accordance with RBI regulations, OCBs cannot participate in the Offer.

Information for Bidders

The relevant Designated Intermediary will enter a maximum of three Bids at different price levels opted in the Bid cum Application Form and such options are not considered as multiple Bids. It is the Bidder's responsibility to obtain the acknowledgment slip from the relevant Designated Intermediary. The registration of the Bid by the Designated Intermediary does not guarantee that the Equity Shares shall be allocated/Allotted. Such Acknowledgement Slip will be non-negotiable and by itself will not create any obligation of any kind. When a Bidder revises his or her Bid, he /she shall surrender the earlier Acknowledgement Slip and may request for a revised acknowledgment slip from the relevant Designated Intermediary as proof of his or her having revised the previous Bid.

In relation to electronic registration of Bids, the permission given by the Stock Exchanges to use their network and software of the electronic bidding system should not in any way be deemed or construed to mean that the compliance with various statutory and other requirements by our Company and/or the BRLMs are cleared or approved by the Stock Exchanges; nor does it in any manner warrant, certify or endorse the correctness or completeness of compliance with the statutory and other requirements, nor does it take any responsibility for the financial or other soundness of our Company, the management or any scheme or project of our Company; nor does it in any manner warrant, certify or endorse the correctness or completeness of any of the contents of this Draft Red Herring Prospectus or the Red Herring Prospectus; nor does it warrant that the Equity Shares will be listed or will continue to be listed on the Stock Exchanges.

Pre-Offer Advertisement

Subject to Section 30 of the Companies Act, our Company will, after filing the Red Herring Prospectus with the RoC, publish a pre-Offer advertisement, in the form prescribed by the SEBI ICDR Regulations, in all editions of [•], an English national daily newspaper and all editions of [•], a Hindi national daily newspaper (Hindi also being the regional language of Rajasthan, where our Registered Office is located). Our Company shall, in the pre-

Offer advertisement state the Bid/Offer Opening Date, the Bid/Offer Closing Date and the QIB Bid/Offer Closing Date. This advertisement, subject to the provisions of Section 30 of the Companies Act, shall be in the format prescribed in Part A of Schedule X of the SEBI ICDR Regulations.

Signing of Underwriting Agreement and filing of Prospectus with the RoC

Our Company and the Selling Shareholders intend to enter into an Underwriting Agreement with the Underwriters on or after the determination of the Offer Price. After signing the Underwriting Agreement, the Company will file the Prospectus with the RoC. The Prospectus would have details of the Offer Price, Anchor Investor Offer Price, Offer Size and underwriting arrangements and would be complete in all material respects.

General Instructions

Please note that QIBs and Non-Institutional Investors are not permitted to withdraw their Bid(s) or lower the size of their Bid(s) (in terms of quantity of Equity Shares or the Bid Amount) at any stage. Retail Individual Investors can revise or withdraw their Bid(s) until the Bid/ Offer Closing Date. Anchor Investors are not allowed to withdraw or lower the size of their Bids after the Anchor Investor Bidding Date.

Do's:

- 1. Check if you are eligible to apply as per the terms of the Red Herring Prospectus and under applicable law, rules, regulations, guidelines and approvals. All Bidders (other than Anchor Investors) should submit their Bids through the ASBA process only;
- 2. Ensure that you have Bid within the Price Band;
- 3. Ensure that you have mentioned the correct ASBA Account number (for all Bidders other than Retail Individual Investors Bidding using the UPI Mechanism) in the Bid cum Application Form and such ASBA account belongs to you and no one else. Retail Individual Investors using the UPI Mechanism must mention their correct UPI ID and shall use only his/her own bank account which is linked to such UPI ID;
- 4. Retail Individual Investors Bidding using the UPI Mechanism shall ensure that the bank, with which they have their bank account, where the funds equivalent to the application amount are available for blocking is UPI 2.0 certified by NPCI before submitting the ASBA Form to any of the Designated Intermediaries;
- 5. Retail Individual Investors Bidding using the UPI Mechanism shall make Bids only through the SCSBs, mobile applications and UPI handles whose name appears in the list of SCSBs which are live on UPI, as displayed on the SEBI website. An application made using incorrect UPI handle or using a bank account of an SCSB or bank which is not mentioned on the SEBI website is liable to be rejected;
- 6. Read all the instructions carefully and complete the Bid cum Application Form in the prescribed form;
- 7. Ensure that the details about the PAN, DP ID, Client ID and UPI ID (where applicable) are correct and the Bidders depository account is active, as Allotment of the Equity Shares will be in dematerialized form only;
- 8. Ensure that your Bid cum Application Form bearing the stamp of a Designated Intermediary is submitted to the Designated Intermediary at the Bidding Centre within the prescribed time. RIIs using UPI Mechanism, may submit their ASBA Forms with Syndicate, sub-Syndicate Members, Registered Brokers, RTA or CDP;
- 9. In case of joint Bids, ensure that First Bidder is the ASBA Account holder (or the UPI-linked bank account holder, as the case may be) and the signature of the First Bidder is included in the Bid cum Application Form:
- 10. All Bidders (other than Anchor Investors) should submit their Bids through the ASBA process only;
- 11. Ensure that the name(s) given in the Bid cum Application Form is/are exactly the same as the name(s) in which the beneficiary account is held with the Depository Participant. In case of joint Bids, the Bid cum Application Form should contain only the name of the First Bidder whose name should also appear as the first holder of the beneficiary account held in joint names;

- 12. Bidders should ensure that they receive the Acknowledgment slip or the acknowledgement number duly signed and stamped by a Designated Intermediary, as applicable, for submission of the Bid cum Application Form;
- 13. Ensure that you have funds equal to the Bid Amount in the ASBA Account maintained with the SCSB before submitting the Bid cum Application Form under the ASBA process to any of the Designated Intermediaries;
- 14. Ensure that you submit revised Bids to the same Designated Intermediary, through whom the original Bid was placed and obtain a revised acknowledgment;
- 15. Except for Bids (i) on behalf of the Central or State Governments and the officials appointed by the courts, who, in terms of a SEBI circular dated June 30, 2008, may be exempt from specifying their PAN for transacting in the securities market, (ii) Bids by persons resident in the state of Sikkim, who, in terms of a SEBI circular dated July 20, 2006, may be exempted from specifying their PAN for transacting in the securities market, and (iii) any other category of Bidders, including without limitation, multilateral/bilateral institutions, which may be exempted from specifying their PAN for transacting in the securities market, all Bidders should mention their PAN allotted under the IT Act. The exemption for the Central or the State Government and officials appointed by the courts and for investors residing in the State of Sikkim is subject to (a) the Demographic Details received from the respective depositories confirming the exemption granted to the beneficiary owner by a suitable description in the PAN field and the beneficiary account remaining in "active status"; and (b) in the case of residents of Sikkim, the address as per the Demographic Details evidencing the same. All other applications in which PAN is not mentioned will be rejected;
- 16. Ensure that the Demographic Details are updated, true and correct in all respects;
- 17. Ensure that thumb impressions and signatures other than in the languages specified in the Eighth Schedule to the Constitution of India are attested by a Magistrate or a Notary Public or a Special Executive Magistrate under official seal;
- 18. Ensure that the category and the investor status is indicated in the Bid cum Application Form to ensure proper upload of your Bid in the electronic Bidding system of the Stock Exchanges;
- 19. Ensure that in case of Bids under power of attorney or by limited companies, corporates, trust etc., relevant documents are submitted;
- 20. Ensure that Bids submitted by any person outside India should be in compliance with applicable foreign and Indian laws;
- 21. Retail Individual Investors Bidding using the UPI Mechanism, should ensure that they approve the UPI Mandate Request generated by the Sponsor Bank to authorise blocking of funds equivalent to application amount and subsequent debit of funds in case of Allotment, in a timely manner;
- 22. Note that in case the DP ID, UPI ID (where applicable), Client ID and the PAN mentioned in their Bid cum Application Form and entered into the online IPO system of the Stock Exchanges by the relevant Designated Intermediary, as the case may be, do not match with the DP ID, UPI ID (where applicable), Client ID and PAN available in the Depository database, then such Bids are liable to be rejected;
- 23. However, Bids received from FPIs bearing the same PAN shall not be treated as multiple Bids in the event such FPIs utilise the MIM Structure and such Bids have been made with different beneficiary account numbers, Client IDs and DP IDs.
- 24. FPIs making MIM Bids using the same PAN, and different beneficiary account numbers, Client IDs and DP IDs, are required to submit a confirmation that their Bids are under the MIM structure and indicate the name of their investment managers in such confirmation which shall be submitted along with each of their Bid cum Application Forms. In the absence of such confirmation from the relevant FPIs, such MIM Bids shall be rejected;
- 25. In case of QIBs and NIIs, ensure that while Bidding through a Designated Intermediary, the ASBA Form is submitted to a Designated Intermediary in a Bidding Centre and that the SCSB where the ASBA

Account, as specified in the ASBA Form, is maintained has named at least one branch at that location for the Designated Intermediary to deposit ASBA Forms (a list of such branches is available on the website of SEBI at http://www.sebi.gov.in);

- 26. Ensure that you have correctly signed the authorization /undertaking box in the Bid cum Application Form, or have otherwise provided an authorization to the SCSB or the Sponsor Bank, as applicable via the electronic mode, for blocking funds in the ASBA Account equivalent to the Bid Amount mentioned in the Bid cum Application Form at the time of submission of the Bid;
- 27. Retail Individual Investors Bidding using the UPI Mechanism shall ensure that details of the Bid are reviewed and verified by opening the attachment in the UPI Mandate Request and then proceed to authorise the UPI Mandate Request using his/her UPI PIN. Upon the authorization of the mandate using his/her UPI PIN, the Retail Individual Investor shall be deemed to have verified the attachment containing the application details of the Retail Individual Investor Bidding using the UPI Mechanism in the UPI Mandate Request and have agreed to block the entire Bid Amount and authorized the Sponsor Bank to issue a request to block the Bid Amount mentioned in the Bid Cum Application Form in his/her ASBA Account;
- 28. Retail Individual Investors Bidding using the UPI Mechanism should mention valid UPI ID of only the Bidder (in case of single account) and of the First Bidder (in case of joint account) in the Bid cum Application Form;
- 29. Retail Individual Investors Bidding using the UPI Mechanism, who have revised their Bids subsequent to making the initial Bid, should also approve the revised UPI Mandate Request generated by the Sponsor Bank to authorise blocking of funds equivalent to the revised Bid Amount in his/her account and subsequent debit of funds in case of allotment in a timely manner;
- 30. Bids by Eligible NRIs, HUFs and any individuals, corporate bodies and family offices, which are recategorised as category II FPI and registered with SEBI, for a Bid Amount of less than ₹200,000 would be considered under the Retail Portion for the purposes of allocation and Bids for a Bid Amount exceeding ₹200,000 would be considered under the Non-Institutional Category for allocation in the Offer;
- 31. Ensure that Anchor Investors submit their Bid cum Application Forms only to the BRLMs; and
- 32. Ensure that you have accepted the UPI Mandate Request received from the Sponsor Bank prior to 12:00 p.m. of the Working Day immediately after the Bid/ Offer Closing Date.

The Bid cum Application Form is liable to be rejected if the above instructions, as applicable, are not complied with. Application made using incorrect UPI handle or using a bank account of an SCSB or SCSBs which is not mentioned in the Annexure 'A' to the SEBI circular no. SEBI/HO/CFD/DIL2/CIR/P/2019/85 dated July 26, 2019 is liable to be rejected.

Don'ts:

- 1. Do not Bid for lower than the minimum Bid size;
- 2. Do not Bid/revise Bid Amount to less than the Floor Price or higher than the Cap Price;
- 3. Do not Bid on another Bid cum Application Form after you have submitted a Bid to a Designated Intermediary;
- 4. Do not pay the Bid Amount in cash, by money order, cheques or demand drafts or by postal order or by stock invest:
- 5. Do not send Bid cum Application Forms by post, instead submit the same to the Designated Intermediary only;
- 6. Anchor Investors should not Bid through the ASBA process;
- 7. Do not submit the ASBA Forms to any non-SCSB bank or to our Company or at a location other than the Bidding Centres;

- 8. Do not submit the ASBA Forms to any Designated Intermediary that is not authorised to collect the relevant ASBA Forms;
- 9. Do not Bid on a physical Bid cum Application Form that does not have the stamp of the relevant Designated Intermediary;
- 10. Do not Bid at Cut-off Price (for Bids by QIBs and Non-Institutional Investors);
- 11. Do not fill up the Bid cum Application Form such that the Equity Shares Bid for exceeds the Offer/Offer size and/ or investment limit or maximum number of the Equity Shares that can be held under the applicable laws or regulations or maximum amount permissible under the applicable regulations or under the terms of the Red Herring Prospectus;
- 12. Do not submit your Bid after 3.00 pm on the Bid/Offer Closing Date;
- 13. If you are a QIB, do not submit your Bid after 3.00 p.m. on the QIB Bid/Offer Closing Date;
- 14. Do not instruct your respective banks to release the funds blocked in the ASBA Account under the ASBA process;
- 15. If you are a RII and are using UPI mechanism, do not submit more than one Bid cum Application Form for each UPI ID
- 16. Do not submit the General Index Register (GIR) number instead of the PAN;
- 17. Do not Bid for a Bid Amount exceeding ₹200,000 (for Bids by Retail Individual Investors) and ₹500,000 for Bids by Eligible Employees Bidding in the Employee Reservation Portion;
- 18. Do not submit incorrect details of the DP ID, Client ID, PAN and UPI ID (where applicable) or provide details for a beneficiary account which is suspended or for which details cannot be verified by the Registrar to the Offer;
- 19. Do not submit the Bid without ensuring that funds equivalent to the entire Bid Amount are available for blocking in the relevant ASBA Account or in the case of Retail Individual Investors Bidding using the UPI Mechanism, in the UPI-linked bank account where funds for making the Bid are available;
- 20. Do not withdraw your Bid or lower the size of your Bid (in terms of quantity of the Equity Shares or the Bid Amount) at any stage, if you are a QIB or a Non-Institutional Investor. Retail Individual Investors and Eligible Employees Bidding in the Employee Reservation Portion can revise or withdraw their Bids until the Bid/Offer Closing Date;
- 21. Do not submit Bids on plain paper or on incomplete or illegible Bid cum Application Forms or on Bid cum Application Forms in a colour prescribed for another category of Bidder;
- 22. Do not link the UPI ID with a bank account maintained with a bank that is not UPI 2.0 certified by the NPCI in case of Bids submitted by Retail Individual Investors using the UPI Mechanism;
- 23. Do not submit a Bid in case you are not eligible to acquire Equity Shares under applicable law or your relevant constitutional documents or otherwise;
- 24. Do not Bid if you are not competent to contract under the Indian Contract Act, 1872 (other than minors having valid depository accounts as per Demographic Details provided by the depository);
- 25. Do not submit more than one Bid cum Application Form per ASBA Account. If you are a Retail Individual Investor Bidding using the UPI Mechanism, do not submit Bids through an SCSB and/or mobile application and/or UPI handle that is not listed on the website of SEBI;
- 26. Do not submit a Bid using UPI ID, if you are not a Retail Individual Investor;

- 27. Do not Bid for Equity Shares more than specified by respective Stock Exchanges for each category;
- 28. Do not submit a Bid cum Application Form with third party UPI ID or using a third party bank account (in case of Bids submitted by Retail Individual Investors using the UPI Mechanism); and
- 29. Do not Bid if you are an OCB.

For helpline details of the Book Running Lead Managers pursuant to the SEBI circular bearing reference number SEBI/HO.CFD.DIL2/CIR/P/2021/2480/1/M dated March 16, 2021, see "General Information – Book Running Lead Managers" on page 80.

The Bid cum Application Form is liable to be rejected if the above instructions, as applicable, are not complied with.

In case of any pre-Offer or post Offer related issues regarding demat credit/refund orders/unblocking etc., investors shall reach out to the Company Secretary and Compliance Officer, and the Registrar. For details of the Company Secretary and Compliance Officer and the Registrar, see "General Information" on page 79.

Grounds for Technical Rejection

In addition to the grounds for rejection of Bids on technical grounds as provided in the GID, Bidders are requested to note that Bids maybe rejected on the following additional technical grounds:

- 1. Bids submitted without instruction to the SCSBs to block the entire Bid Amount;
- 2. Bids which do not contain details of the Bid Amount and the bank account details in the ASBA Form;
- 3. Bids submitted on a plain paper;
- 4. Bids submitted by RIIs using the UPI Mechanism through an SCSBs and/or using a mobile application or UPI handle, not listed on the website of SEBI;
- 5. Bids under the UPI Mechanism submitted by RIIs using third party bank accounts or using a third party linked bank account UPI ID (subject to availability of information regarding third party account from Sponsor Bank);
- 6. ASBA Form by the RIIs using third party bank accounts or using third party linked bank account UPI IDs;
- 7. ASBA Form submitted to a Designated Intermediary does not bear the stamp of the Designated Intermediary;
- 8. Bids submitted without the signature of the First Bidder or sole Bidder;
- 9. The ASBA Form not being signed by the account holders, if the account holder is different from the Bidder;
- 10. Bids by persons for whom PAN details have not been verified and whose beneficiary accounts are "suspended for credit" in terms of SEBI circular CIR/MRD/DP/ 22 /2010 dated July 29, 2010;
- 11. GIR number furnished instead of PAN;
- 12. Bids by RIIs with Bid Amount of a value of more than ₹200,000;
- 13. Bids by persons who are not eligible to acquire Equity Shares in terms of all applicable laws, rules, regulations, guidelines and approvals;
- 14. Bids accompanied by stock invest, money order, postal order or cash; and
- 15. Bids uploaded by QIBs after 4.00 pm on the QIB Bid/ Offer Closing Date and by Non-Institutional Bidders uploaded after 4.00 p.m. on the Bid/ Offer Closing Date, and Bids by RIIs uploaded after 5.00 p.m. on the Bid/ Offer Closing Date, unless extended by the Stock Exchanges.

Further, in case of any pre-issue or post issue related issues regarding share certificates/demat credit/refund orders/unblocking etc., investors shall reach out the Company Secretary and Compliance Officer. For details of the Company Secretary and Compliance Officer, see "General Information" on page 79.

In case of any delay in unblocking of amounts in the ASBA Accounts (including amounts blocked through the UPI Mechanism) exceeding four Working Days from the Bid/ Offer Closing Date, the Bidder shall be compensated in accordance with applicable law. Further, Investors shall be entitled to compensation in the manner specified in the SEBI circular no. SEBI/HO/CFD/DIL2/CIR/P/2021/2480/1/M dated March 16, 2021 in case of delays in resolving investor grievances in relation to blocking/unblocking of funds.

Names of entities responsible for finalising the basis of allotment in a fair and proper manner

The authorised employees of the Designated Stock Exchange, along with the BRLMs and the Registrar, shall ensure that the basis of allotment is finalised in a fair and proper manner in accordance with the procedure specified in SEBI ICDR Regulations.

Method of allotment as may be prescribed by SEBI from time to time

Our Company will not make any Allotment in excess of the Equity Shares offered through the Offer except in case of oversubscription for the purpose of rounding off to make Allotment, in consultation with the Designated Stock Exchange. Further, upon oversubscription, an Allotment of not more than 1% of the net offer to public may be made for the purpose of making Allotment in minimum lots.

The allotment of Equity Shares to Bidders other than to the Retail Individual Investors and Anchor Investors shall be on a proportionate basis within the respective investor categories and the number of securities allotted shall be rounded off to the nearest integer, subject to minimum allotment being equal to the minimum application size as determined and disclosed.

The allotment of Equity Shares to each Retail Individual Investor shall not be less than the minimum bid lot, subject to the availability of shares in Retail Individual Investor category, and the remaining available shares, if any, shall be allotted on a proportionate basis.

Payment into Escrow Account(s) for Anchor Investors

Our Company and the Selling Shareholders, in consultation with the BRLMs, in their absolute discretion, will decide the list of Anchor Investors to whom the Allotment Advice will be sent, pursuant to which the details of the Equity Shares allocated to them in their respective names will be notified to such Anchor Investors. Anchor Investors are not permitted to Bid in the Offer through the ASBA process. Instead, Anchor Investors should transfer the Bid Amount (through direct credit, RTGS, NACH or NEFT) to the Escrow Accounts. The payment instruments for payment into the Escrow Accounts should be drawn in favour of:

- (i) In case of resident Anchor Investors: "[●]"
- (ii) In case of non-resident Anchor Investors: "[●]"

Anchor Investors should note that the escrow mechanism is not prescribed by SEBI and has been established as an arrangement between our Company, the Selling Shareholders, the Syndicate, the Bankers to the Offer and the Registrar to the Offer to facilitate collections from Anchor Investors.

Depository Arrangements

The Allotment of the Equity Shares in the Offer shall be only in a dematerialised form, (*i.e.*, not in the form of physical certificates but be fungible and be represented by the statement issued through the electronic mode). In this context, tripartite agreements had been signed among our Company, the respective Depositories and the Registrar to the Offer:

- Tripartite Agreement dated April 19, 2018, among NSDL, our Company and the Registrar to the Offer.
- Tripartite Agreement dated April 18, 2018, among CDSL, our Company and Registrar to the Offer.

Undertakings by our Company

Our Company undertakes the following:

- (i) our Company shall ensure compliance with all disclosure and accounting norms as may be specified by SEBI from time to time:
- (ii) that the complaints received in respect of the Offer shall be attended to by our Company expeditiously and satisfactorily;
- (iii) that if the Allotment is not made within the prescribed time period under applicable law, the entire subscription amount received will be refunded/unblocked within the time prescribed under applicable law, failing which interest will be due to be paid to the Bidders at the rate prescribed under applicable law for the delayed period;
- (iv) Promoters' contribution, if any, shall be brought in advance before the Bid/Offer Opening Date and the balance, if any, shall be brought in on a pro rata basis before calls are made on the Allottees;
- (v) that all steps will be taken for completion of the necessary formalities for listing and commencement of trading at all the Stock Exchanges where the Equity Shares are proposed to be listed within six Working Days of the Bid/Offer Closing Date or such other time as may be prescribed;
- (vi) that funds required for making refunds to unsuccessful applicants as per the mode(s) disclosed shall be made available to the Registrar to the Offer by our Company;
- (vii) where refunds (to the extent applicable) are made through electronic transfer of funds, a suitable communication shall be sent to the applicant within the time prescribed under applicable law, giving details of the bank where refunds shall be credited along with amount and expected date of electronic credit of refund;
- (viii) that if our Company does not proceed with the Offer after the Bid/Offer Closing Date but prior to Allotment, the reason thereof shall be given as a public notice within two days of the Bid/Offer Closing Date. The public notice shall be issued in the same newspapers where the pre-Offer advertisements were published. The Stock Exchanges on which the Equity Shares are proposed to be listed shall also be informed promptly;
- (ix) that if our Company and the Selling Shareholders, in consultation with the BRLMs, withdraw the Offer after the Bid/Offer Closing Date, our Company shall be required to file a fresh draft offer document with SEBI, in the event our Company and/or any of the Selling Shareholders subsequently decides to proceed with the Offer thereafter;
- (x) that adequate arrangements shall be made to collect all Bid cum Application Forms submitted by Bidders and Anchor Investor Application Form from Anchor Investors; and
- (xi) No further issue of Equity Shares shall be made until the Equity Shares issued or offered through the Red Herring Prospectus are listed or until the Bid monies are refunded/unblocked in the ASBA Accounts on account of non-listing, under-subscription etc.

Undertakings by the Selling Shareholders

Each Selling Shareholder undertakes the following in respect of itself and its respective portion of the Offered Shares:

- (i) that its portion of the Offered Shares are eligible for being offered in the Offer for Sale in terms of Regulation 8 of the SEBI ICDR Regulations and are in dematerialised form;
- (ii) that it is the legal and beneficial owner of, and has clear and marketable title to, its portion of the Offered Shares;

- (iii) it shall not offer, lend, pledge, charge, transfer or otherwise encumber, sell, dispose of any of its portion of the Offered Shares being offered pursuant to the Offer until such time that the lock-in (if applicable) remains effective save and except as may be permitted under the SEBI ICDR Regulations.
- (iv) that it shall provide all reasonable co-operation as requested by our Company in relation to the completion of Allotment and dispatch of the Allotment Advice and CAN, if required, and completion of the necessary formalities for listing and commencement of trading of its portion of the Offered Shares on the Stock Exchanges and refund orders to the extent of its portion of the Offered Shares;
- (v) that it shall not have recourse to the proceeds of the Offer for Sale of its portion of the Offered Shares which shall be held in escrow in its favour, until final listing and trading approvals have been received from the Stock Exchanges; and
- (vi) that it will provide such reasonable support and extend such reasonable cooperation as may be required by our Company and the BRLMs in redressal of such investor grievances that pertain to its portion of the Offered Shares.

Utilisation of Offer Proceeds

The Selling Shareholders, severally and not jointly, and together with our Company declare that all monies received out of the Offer shall be credited/transferred to a separate bank account other than the bank account referred to in sub-section (3) of Section 40 of the Companies Act.

Impersonation

Attention of the Bidders is specifically drawn to the provisions of sub-section (1) of Section 38 of the Companies Act, 2013 which is reproduced below: "Any person who − (a) makes or abets making of an application in a fictitious name to a company for acquiring, or subscribing for, its securities; or (b) makes or abets making of multiple applications to a company in different names or in different combinations of his name or surname for acquiring or subscribing for its securities; or (c) otherwise induces directly or indirectly a company to allot, or register any transfer of, securities to him, or to any other person in a fictitious name, shall be liable for action under Section 447." The liability prescribed under Section 447 of the Companies Act, 2013 for fraud involving an amount of at least ₹1 million or one per cent of the turnover of the company, whichever is lower, includes imprisonment for a term which shall not be less than six months extending up to 10 years and fine of an amount not less than the amount involved in the fraud, extending up to three times such amount (provided that where the fraud involves public interest, such term shall not be less than three years.) Further, where the fraud involves an amount less than ₹1 million or one per cent of the turnover of the company, whichever is lower, and does not involve public interest, any person guilty of such fraud shall be punishable with imprisonment for a term which may extend to five years or with fine which may extend to ₹5 million or with both.

RESTRICTIONS ON FOREIGN OWNERSHIP OF INDIAN SECURITIES

Foreign investment in Indian securities is regulated through the Industrial Policy, 1991 of the Government of India and FEMA. While the Industrial Policy, 1991 prescribes the limits and the conditions subject to which foreign investment can be made in different sectors of the Indian economy, FEMA regulates the precise manner in which such investment may be made. Under the Industrial Policy, unless specifically restricted, foreign investment is freely permitted in all sectors of the Indian economy up to any extent and without any prior approvals, but the foreign investor is required to follow certain prescribed procedures for making such investment. The RBI and the concerned ministries/departments are responsible for granting approval for foreign investment. The Government has from time to time made policy pronouncements on foreign direct investment ("FDI") through press notes and press releases. The DPIIT, issued the Consolidated FDI Policy Circular of 2020 ("FDI Policy"), which, with effect from October 15, 2020, subsumes and supersedes all press notes, press releases, clarifications, circulars issued by the DPIIT, which were in force as on October 15, 2020. The FDI Policy will be valid until the DPIIT issues an updated circular.

The transfer of shares between an Indian resident and a non-resident does not require the prior approval of the RBI, provided that: (i) the activities of the investee company are under the automatic route under the foreign direct investment policy and transfer does not attract the provisions of the SEBI Takeover Regulations; (ii) the non-resident shareholding is within the sectoral limits under the FDI policy; and (iii) the pricing is in accordance with the guidelines prescribed by the SEBI/RBI.

On October 17, 2019, Ministry of Finance, Department of Economic Affairs, had notified the FEMA Rules, which had replaced the Foreign Exchange Management (Transfer and Issue of Security by a Person Resident Outside India) Regulations 2017. Foreign investment in this Offer shall be on the basis of the FEMA Rules. Further, in accordance with Press Note No. 3 (2020 Series), dated April 17, 2020 issued by the DPIIT and the Foreign Exchange Management (Non-debt Instruments) Amendment Rules, 2020 which came into effect from April 22, 2020, any investment, subscription, purchase or sale of equity instruments by entities of a country which shares land border with India or where the beneficial owner of an investment into India is situated in or is a citizen of any such country, will require prior approval of the Government, as prescribed in the Consolidated FDI Policy and the FEMA Rules. Further, in the event of transfer of ownership of any existing or future foreign direct investment in an entity in India, directly or indirectly, resulting in the beneficial ownership falling within the aforesaid restriction/ purview, such subsequent change in the beneficial ownership will also require approval of the Government. Pursuant to the Foreign Exchange Management (Non-debt Instruments) (Fourth Amendment) Rules, 2020 issued on December 8, 2020, a multilateral bank or fund, of which India is a member, shall not be treated as an entity of a particular country nor shall any country be treated as the beneficial owner of the investments of such bank of fund in India.

As per the FDI policy, FDI in companies engaged in the manufacturing sector, which is the sector in which our Company operates, is permitted up to 100% of the paid-up share capital of such company under the automatic route

As per the existing policy of the Government of India, OCBs cannot participate in this Offer. For further details, see "Offer Procedure" on page 357. Each Bidder should seek independent legal advice about its ability to participate in the Offer. In the event such prior approval of the Government of India is required, and such approval has been obtained, the Bidder shall intimate our Company and the Registrar in writing about such approval along with a copy thereof within the Bid/Offer Period.

The Equity Shares offered in the Offer have not been and will not be registered under the U.S. Securities Act or any other applicable law of the United States and, unless so registered, may not be offered or sold within the United States, except pursuant to an exemption from, or in a transaction not subject to, the registration requirements of the U.S. Securities Act and applicable state securities laws. Accordingly, the Equity Shares are only being offered and sold (i) within the United States only to persons reasonably believed to be "qualified institutional buyers" (as defined in Rule 144A under the U.S. Securities Act and referred to in this Draft Red Herring Prospectus as "U.S. QIBs") in transactions exempt from, or not subject to, the registration requirements of the U.S. Securities Act, and (ii) outside the United States in offshore transactions in compliance with Regulation S under the U.S. Securities Act and the applicable laws of the jurisdiction where those offers and sales occur. For the avoidance of doubt, the term "U.S. QIBs" does not refer to a category of institutional investors defined under applicable Indian regulations and referred to in this Draft Red Herring Prospectus as "QIBs".

The Equity Shares have not been and will not be registered, listed or otherwise qualified in any other jurisdiction outside India and may not be offered or sold, and Bids may not be made by persons in any such jurisdiction, except in compliance with the applicable laws of such jurisdiction.

The above information is given for the benefit of the Bidders. Our Company, the Selling Shareholders and the BRLMs are not liable for any amendments or modification or changes in applicable laws or regulations, which may occur after the date of this Draft Red Herring Prospectus. Bidders are advised to make their independent investigations, seek independent legal advice about its ability to participate in the Offer and ensure that the number of Equity Shares Bid for do not exceed the applicable limits under laws or regulations.

SECTION IX - MAIN PROVISIONS OF THE ARTICLES OF ASSOCIATION

Capitalised terms used in this section have the meaning that has been given to such terms in the Articles of Association of our Company. Pursuant to Schedule I of the Companies Act and the SEBI ICDR Regulations, the main provisions of the Articles of Association of our Company are detailed below.

The Articles of Association of the Company comprise two parts, Part A and Part B. Upon the commencement of listing of the Equity Shares of the Company on any recognised stock exchange in India pursuant to an initial public offering of the Equity Shares of the Company, Part B shall automatically stand deleted, not have any force and be deemed to be removed from the Articles of Association and the provisions of the Part A shall automatically come in effect and be in force, without any further corporate or other action by the Company or its shareholders.

PART A OF THE ARTICLES OF ASSOCIATION

Applicability of Table F

The regulations contained in the Table 'F' of Schedule I of the Act, as far as the same are applicable to a public company (as defined in the Act) shall not apply to this Company except in so far as the same are repeated, contained or expressly made applicable in these Articles or by the Act.

The regulations for the management of the Company and for the observance by the members thereto and their representatives, shall, subject to any exercise of the statutory powers of the Company with reference to the deletion or alterations of or additions to its regulations by resolution as prescribed or permitted by the said Act, be such as are contained in these Articles.

Definitions and Interpretation

In these Articles unless there be something in the subject or context inconsistent therewith the following words or expressions shall have the following meanings:

- "The Company" or "This Company" means Bikaji Foods International Limited.
- "Act" means the Companies Act, 2013, the rules made thereunder and any amendments thereto and includes any statutory modification or re-enactment thereof for the time being in force.
- "Articles" means the Articles of Association of the Company.
- "Auditor" means the auditors of the Company.
- "Board" means the Board of directors of the Company.
- "Board Quorum" has the meaning ascribed to it in Article 94(c).
- "Beneficial owner" shall have the meaning assigned thereto by section 2 (1) (a) of the Depositories Act, 1996.
- "Bye-laws" means bye-laws made by a Depository under section 26 of the Depositories Act, 1996.
- "Chairman" means the Chairman of the Board.
- "Depository" shall have the meaning assigned thereto by section 2 (1) (e) of the Depositories Act, 1996.
- "Depositories Act, 1996" shall mean Depositories Act, 1996 and include any statutory modification or reenactment thereof for the time being in force.
- "Directors" mean the directors on the Board and "Director" has the corresponding meaning.
- "Dividend" shall include interim dividends and final dividends paid to the Shareholders.
- **"ESOP"** shall mean any Employee Stock Option Plan or stock purchase plan of the Company approved by the Remuneration / Compensation Committee or any other Committee as authorised by the Board, providing for the issuance of shares to or for the benefit of, employees of the Company and/or its Subsidiaries, subject to the applicable laws.
- "Equity Shares" means the equity shares of the Company having a par value of Rs.1/- (Rupee one only) each.

- "General Meeting" means either an annual general meeting of Shareholders or an extraordinary general meeting of Shareholders.
- "Governmental Authority" means any (a) national, state, local, municipal, foreign or other government, (b) governmental or quasi-governmental authority of any nature (including any governmental agency, branch, department or other entity and any court or other tribunal) or (c) body exercising or entitled to exercise, any administrative, executive, judicial, quasi-judicial, legislative, police, administrative, regulatory or taxing authority or power of any nature.
- "Internal Auditor" means the internal auditor of the company.
- "Investor1" means India 2020 Maharaja, Limited, a company incorporated under the laws of Mauritius and having its registered office at Suite 218, 22 St Georges Street, Port Louis, Republic of Mauritius or such other address at notified by the Investor1 from time to time;
- "Investor5" means the following:
- (i) Investor5A; and
- (ii) Investor5B
- "Investor5A" means Lighthouse India Fund III, Limited, a company incorporated under the laws of Mauritius and having its registered office at Suite 218, 22 St Georges Street, Port Louis, Port Louis, Republic of Mauritius or such other address at notified by the Investor1 from time to time;
- "Investor5B" means Mr. Sachin Kumar Bhartiya residing at 1504, 15th Floor, Oberoi Woods, Mohan Gokhale Road, Goregaon (East), Mumbai 400 063, Maharashtra, India, in his capacity as the Trustee of Lighthouse India III Employee Trust;
- "Investor Director" means a Director jointly appointed by the Investor1 and Investor 5A on the Board pursuant to Article 85.
- "Law" means all applicable provisions of all (i) constitutions, treaties, statutes, laws (including the common law), codes, rules, regulations, circulars, ordinances or orders of any governmental authority and SEBI, including the Securities and Exchange Board of India (Prohibition of Insider Trading Regulations), 2015, (ii) governmental approvals or other governmental restriction or any similar form of decision of, or determination by, or any interpretation or adjudication having the force of law of any of the foregoing, by any governmental authority having jurisdiction over the matter in question, (iii) orders, decisions, injunctions, judgments, awards and decrees of or agreements with any governmental authority or other governmental restriction or any similar form of decision of, or determination by, or any interpretation or adjudication having the force of law of any of the foregoing by any governmental authority having jurisdiction over the matter in question, (iv) rules, policy, regulations or requirements of any stock exchanges, (v) international treaties, conventions and protocols, and (vi) Indian GAAP or any other generally accepted accounting principles.
- "Managing Director" means the Managing Director of the Company for the time being.
- "Member" means the duly registered holder from time to time of the shares of the Company of any class and includes the subscriber(s) of the Memorandum of the Company and every person whose name is entered as the beneficial owner of any share in the records of Depository, but does not include the bearer of a share warrant of the Company, if any, issued in pursuance of these Articles.
- "Month" means the calendar month.
- "Person" means an individual or an entity, including a corporation, limited liability company, partnership, trust, unincorporated organization, association or other business or investment entity or any Governmental Authority.
- "These presents" means the Memorandum of Association and these Articles of Association.
- "Relative" has the meaning ascribed to it under the Companies Act.
- "Seal" means the common seal/seal for the time being of the Company.
- "Securities" means the Equity Shares, preference shares, debentures, bonds, loans, warrants, options and/or other similar instruments or securities of the Company which are convertible into or exercisable or exchangeable for or which carry a right to subscribe to or purchase, Equity Shares or any instrument or certificate representing a legal

or beneficial ownership interest in Equity Shares, including global depositary receipts or American depositary receipts.

- "Special Resolution" and "Ordinary Resolution" shall have the meanings assigned thereto respectively by Section 114 of the Act.
- "Paid up" includes credited as paid up.
- **"Postal Ballot"** includes voting by shareholders by postal or electronic mode / e-voting instead of voting by being present personally in a general meeting of the Company.
- "Record" includes the records maintained in the forms of books or stored in such other forms as may be determined by regulations made by SEBI or any other competent authority, from time to time.
- "Securities & Exchange Board of India" or "SEBI" means the Securities & Exchange Board of India established under section 3 of the Securities & Exchange Board of India Act, 1992.
- "Shareholder" means any Person who owns the Securities.
- "Share Capital" means the issued and fully paid-up Equity Share capital of the Company.
- "Threshold Stake" in relation to the shareholding of (i) the Investor1 and Investor5 collectively in the Company, means 97,25,322 (Ninety Seven Lacs Twenty Five Thousand Three Hundred and Twenty Two) Equity Shares, adjusted for any issuance of bonus shares on or stock-split;
- "Transfer" means to sell, transfer, gift, assign, transfer any interest in trust, mortgage, alienate, hypothecate, pledge, Encumber, grant a security interest in or suffer to exist (whether by operation of law or otherwise) any Encumbrance on, any Securities or any right, title or interest therein or otherwise dispose off in any manner whatsoever voluntarily or involuntarily including, without limitation, any attachment, assignment for the benefit of creditors against the Company or appointment of a custodian, liquidator or receiver of any of its properties, business or undertaking, but shall not include transfer by way of testamentary or intestate succession.
- "The office" means the Registered Office of the Company for the time being.
- "Debenture" includes debenture-stock.

Subject as aforesaid and except where the subject or context otherwise requires, words or expressions contained in these regulations shall bear the same meaning as in the Act as in force at the date on which these regulations become binding on the company.

Interpretation

- 1. References to any Law shall include any statutes and rules or regulations made or guidelines issued there under, in each case, as amended, modified, restated or supplemented from time to time.
- 2. Unless the context otherwise requires or is stated, words in the singular include the plural and vice versa; words importing any gender include all genders.
- 3. The index and clause or section headings are for convenience only and shall not affect the construction of these Articles.
- 4. References to these Articles shall include the articles, sections and sub-articles.
- 5. The terms "herein", "hereof", "hereto" and "hereunder" and other terms of similar import shall refer to these Articles as a whole and not merely to the specific provision where such terms may appear; the terms "including" and "include" shall be construed without limitation and the 'ejusdem generis' rule shall be disregarded.
- 6. In determination of any period of days for the occurrence of an event or the performance of any act or thing, the same shall be deemed to be exclusive of the day on which the event happens or the act or thing is done and if the last day of the period is not a Business Day, then the period shall include the next following Business Day.

- 7. The words "directly or indirectly" mean directly or indirectly through one or more intermediary persons or through contractual or other legal arrangements, and "direct or indirect" shall have the correlative meanings.
- 8. References to the knowledge of any Person shall be deemed to include the knowledge such Person would have if such Person had made reasonable, due and careful enquiry.
- 9. Reference to a document includes an amendment, modification or supplement to, or replacement or novation of, that document but disregarding any amendment, supplement, replacement or novation made in breach of these Articles.
- 10. Words and abbreviations, which have, well known technical or trade/commercial meanings are used in these Articles in accordance with such meanings, unless otherwise defined in these Articles.
- 11. Reference to an "amendment" includes a supplement, modification, novation, replacement or re-enactment and "amended" is to be construed accordingly.
- 12. References to writing shall include typewriting, printing, lithography, photography, telex and fax messages and other modes of reproducing words in a legible and non-transitory form.
- 13. References to a party shall, where the context permits, include such party's respective successors, legal heirs and permitted assigns.
- 14. Any word or phrase defined in the body of these Articles as opposed to being defined in Article 2 above shall have the meaning assigned to it in such definition throughout these Articles, unless the contrary is expressly stated or the contrary clearly appears from the context.
- 15. Save as aforesaid, any words or expressions defined in the Act or the Depositories Act or the SEBI Listing Regulations, shall, as the case may be, if not inconsistent with the subject or context, bear the same meaning in these Articles.

Registered Office

The office shall be at such place as the Board of Directors shall determine subject to provisions of the Act and these Articles.

Capital

The Authorized Share Capital of the Company will be as stated in clause V of the Memorandum of Association of the Company. The Company shall have power to increase, reduce, sub-divide or to repay the same or to divide the same into several classes and to attach there to any rights to consolidate or sub-divide the shares and to vary such rights as may be determined in accordance with the regulations of the Company.

Preference shares

Subject to the provision of Section 55 of the Act and the provisions of these Articles, the Board shall be empowered to issue and allot redeemable preference shares carrying a right to redemption out of profit or out of the proceeds of fresh issue of shares.

Upon the issue of preference shares pursuant to Article 6 above, the following provisions shall apply:

- (a) No such preference shares shall be redeemed except out of profits of the Company which would otherwise be available for Dividend or out of the proceeds of a fresh issue of shares made for the purposes of the redemption;
- (b) No such preference shares shall be redeemed unless they are fully paid;
- (c) The premium, if any, payable on redemption shall have been provided for out of the profits of the Company or out of the Company's securities premium account, before the preference shares are redeemed;
- (d) Where any such preference shares are proposed to be redeemed out of the profits of the Company, there shall, out of such profits, be transferred, a sum equal to the nominal amount of the preference shares to be redeemed, to a reserve, to be called the "Capital Redemption Reserve Account" and the applicable

provisions of the Act relating to the reduction of the Share Capital of the Company shall, except as provided by Section 55 of the Act, apply as if the Capital Redemption Reserve Account were Paid up Share Capital of the Company;

- (e) The redemption of preference shares under this Article by the Company shall not be taken as reduction of Share Capital;
- (f) The Capital Redemption Reserve Account may, notwithstanding anything in these Articles, be applied by the Company, in paying up un-issued shares of the Company to be issued to the Shareholders as fully paid bonus shares; and
- (g) Whenever the Company shall redeem any redeemable preference shares or cumulative convertible redeemable preference shares, the Company shall, within 30 (thirty) days thereafter, give notice thereof to the Registrar of Companies as required by Section 64 of the Act.

ESOP

Subject to the provisions of SEBI (Share Based Employee Benefits and Sweat Equity) Regulations, 2021 as amended from time to time or the Act and rules made thereunder (to the extent applicable), the Company may, subject to the provisions of this Article grant options to eligible participants in said schemes.

Variation of shareholders rights

Whenever the capital by reason of the issue of preference shares or otherwise is divided into different classes of shares, all or any of the rights and privileges attached to each class may subject to the provisions of Section 48 of the Act, be modified, commuted, affected, abrogated or dealt with either with the consent in writing of the holders of the three-fourths of the issued shares of that class or with the sanction of a special resolution passed at a separate General Meeting of such holders (but not otherwise) and all the provisions hereinafter contained as to General Meetings shall, mutatis mutandis, apply to every such meeting. This Article is not to derogate from any power the Company would have had if this Article were omitted.

Consideration

Subject to the applicable provisions of the Act and these Articles, the shares in the capital of the company for the time being shall be under the control of the directors who may issue, allot or otherwise dispose of the same or any of them to such person, in such proportion and on such terms and conditions and either at a premium or at par or (subject to the compliance with the applicable provisions of the Act) at a discount and at such time as they may from time to time thing fit and with sanction of the company in the general meeting to give to any person or persons the option or right to call for any shares either at par or premium during such time and for such consideration as the directors think fit, and may issue and allot shares in the capital of the company on payment in full or part of any property sold and transferred or for any services rendered to the company in the conduct of its business and any shares which may so be allotted may be issued as fully paid up shares and if so issued, shall be deemed to be fully paid shares. Provided that option or right to call of shares shall not be given to any person or persons without the sanction of the company in the general meeting.

Discretion in calls

The Directors may, at their discretion at the time of issue, make such different arrangement with different shareholders in the amounts and times of payments of calls on their shares, may accept from any member who assents thereto, the whole or part of the amount remaining unpaid on any shares held by him although no part of that amount has been called up and may pay divided in proportion to the amount paid up on each shares or may pay interest on the amount so received in excess of calls.

Commission

Subject to the provisions of these Articles, the Directors may at any time, pay a commission to any person for subscribing or agreeing to subscribe (whether absolutely or conditionally) for any shares, debentures or debenture stock in the company. In the payment of commission in respect of shares and debentures, the statutory conditions and requirements shall be observed and complied with and the amount or rate percent of commission shall not exceed 5 percent on the shares and 2.5 percent on debentures or debenture-stock in each case subscribed. The commission may be paid out of proceeds of the issue or the profit of the Company.

Brokerage

Subject to the applicable provisions of the Act, the Company may pay a reasonable sum for brokerage.

Buy back of Shares/Securities

Subject to the provisions of these Articles, the Company shall have the powers to buy back its shares or other securities in accordance with the provisions of section 67, 68 and 69 of the Act, as amended from time to time, from its existing shareholders or the holders of other Securities on a proportionate basis or by purchase of the shares or Securities issued to the employees of the Company pursuant to a scheme or stock options or sweat equity.

Depository

- (i) Notwithstanding anything contained in these Articles, the Company shall be entitled to dematerialise its existing shares, debentures and other securities and rematerialise its such shares, debentures and other securities held with the Depository and/or offer its fresh shares and debentures and other securities in dematerialised form pursuant to the Depositories Act, 1996 and the rules framed thereunder, if any.
- (ii) Notwithstanding anything contained in the Article, where Securities are dealt with in a Depository, the Company shall intimate the details of allotment of Securities to Depository immediately on allotment of such securities.
- (iii) Every person subscribing to or holding securities of the company shall have the option to receive security certificates or to hold the securities with a Depository. A beneficial owner of any security can at any time opt out of a Depository, if permitted by law, in the manner provided by the Depositories Act, 1996 and the rules, if any, prescribed thereunder and the company shall, in the manner and within the time prescribed, issue to the beneficial owner the required certificate of securities.
- (iv) The Company or the investors may exercise an option to issue, deal in, hold the securities (including shares) with Depository, in electronic form and the certificates in respect thereof shall be dematerialised in which event the rights and obligations of the parties concerned and matters connected therewith or incidental thereto shall be governed by the provisions of the Depositories Act, 1996.
- (v) All securities held by a Depository shall be dematerialised and be in fungible form. Nothing contained in the relevant sections of the Act shall apply to a Depository in respect of the securities held by it on behalf of the beneficial owners.
- (vi) Notwithstanding anything to the contrary contained in the Act or these Articles, a depository shall be deemed to be the registered owner for the purpose of effecting transfer of ownership of security on behalf of the beneficial owner and shall not have any voting rights or any other rights in respect of the securities held by it.
- (vii) Every person holding securities of the company and whose name is entered as the beneficial owner in the records of the Depository shall be deemed to be a member of the company. The beneficial owner of securities shall be entitled to all the rights and benefits and be subject to all the liabilities in respect of the securities which are held by a Depository.
- (viii) Every Depository shall furnish to the Company information about the transfer of securities in the name of the Beneficial Owner at such intervals and in such manner as may be specified by the Bye-laws and the Company in that behalf.
- (ix) Upon receipt of certificate of securities on surrender by a person who has entered into an agreement with the Depository through a participant, the Company shall cancel such certificate and substitute in its records the name of Depository as the registered owner in respect of the said securities and shall also inform the Depository accordingly.
- (x) If a Beneficial Owner seeks to opt out of a Depository in respect of any security, the Beneficial Owner shall inform the Depository accordingly. The Depository shall, on receipt of information as above, make appropriate entries in its records and subsequently inform the Company.
- (xi) The Company shall within thirty (30) days or such other time as notified by the competent authorities, of the receipt of the intimation from the Depository and on fulfillment of such conditions and payment of

- such fees as may be specified by the regulations, issue the certificate of securities to the Beneficial Owner or the transferee as the case may be.
- (xii) Except as specifically provided in these Articles, the provisions relating to joint holders of shares, calls, lien on shares, forfeiture of shares and transfer and transmission of shares shall be applicable to shares held in Depository so far as they apply to shares in physical form subject to the provisions of the Depositories Act, 1996.

Register and Index of Members

The Company shall cause to be kept at its registered office or at such other place as may be decided the Register and Index of Members in accordance with section 88 of the Act and Depositories Act, 1996 with details of shares held in physical and dematerialised forms in any media as may be permitted by law including in any form of electronic media.

The Register and index of beneficial owners maintained by a Depository under the Depository Act, 1996 shall also be deemed to be the Register and Index of Members for the purpose of this Act.

Share and Certificate

The shares in the capital shall be numbered progressively according to their several denominations. Every forfeited or surrendered shares shall continue to bear the number by which the same was originally distinguished.

Every person whose name is entered as a Member in the Register of Members shall be entitled, in respect of their shareholdings, to seek consolidation or sub-division of their certificates and the issue of one or several certificates in respect of such consolidation or sub-division, upon payment of such fee as the Board may deem fit, subject to applicable law. The charges may be waived off by the Company.

Further Issue of Shares

- 1. Where at any time, it is proposed to increase the subscribed capital of the Company by allotment of further shares then:
 - (a) Such further shares shall be offered to the persons who, at the date of the offer, are holders of the Equity Shares of the Company, in proportion, as nearly as circumstances admit, to the paid-up share capital on those shares by sending a letter of offer, subject to the following conditions, namely;-
 - (b) The offer aforesaid shall be made by a notice specifying the number of shares offered and limiting a time not being less than fifteen days or such lesser number of days as may be prescribed and not exceeding thirty days from the date of the offer within which the offer, if not accepted, will be deemed to have been declined;
 - (c) The offer aforesaid shall be deemed to include a right exercisable by the person concerned to renounce the shares offered to him or any of them in favour of any other person and the notice referred to in sub-clause (b) shall contain a statement of this right;
 - (d) After the expiry of the time specified in the notice aforesaid, or on receipt of earlier intimation from the person to whom such notice is given that he declines to accept the shares offered, the Board of Directors may dispose of them in such manner which is not disadvantageous to the shareholders and the Company.
- 2. Notwithstanding anything contained in sub-clause (1), the further shares aforesaid may be offered to any persons (whether or not those persons include the persons referred to in clause (a) of sub-clause (1) hereof) in any manner whatsoever:
 - (a) If a special resolution to that effect is passed by the Company in general meeting, or
 - (b) Where no such resolution is passed, if the votes cast (whether on a show of hands or on a poll as the case may be) in favour of the proposal contained in the resolution moved in that general meeting (including the casting vote, if any, of the Chairman) by members who, being entitled so to do, vote in person, or where proxies are allowed, by proxy, exceed the votes, if any, cast against the proposal by

members, so entitled and voting and the Central Government is satisfied, on an application made by the Board of Directors in this behalf, that the proposal is most beneficial to the Company.

- 3. Nothing in sub-clause (c) of (1) hereof shall be deemed:
 - (a) To extend the time within which the offer should be accepted; or
 - (b) To authorize any person to exercise the right of renunciation for a second time, on the ground that the person in whose favour the renunciation was first made has declined to take the shares comprised in the renunciation.
- 4. Nothing in this Article shall apply to the increase of the subscribed capital of the company caused by the exercise of an option attached to the debentures issued or loans raised by the company:
 - i. To convert such debentures or loans into shares in the Company; or
 - ii. To subscribe for shares in the Company

PROVIDED THAT the terms of issue of such debentures or the terms of such loans include a term providing for such option and such term:

- (a) Either has been approved by the Central Government before the issue of debentures or the raising of the loans or is in conformity with Rules, if any, made by that Government in this behalf; and
- (b) In the case of debentures or loans or other than debentures issued to, or loans obtained from the Government, or any institution specified by the Central Government in this behalf, has also been approved by the special resolution passed by the Company in General Meeting before the issue of the loans.

Acceptance of shares

Any application signed by or on behalf of any applicant for shares in the Company followed by an allotment of any share herein shall be an acceptance of shares within the meaning of these Articles and every person who thus or otherwise accepts any of shares and whose name is on the Register shall for the purpose of these Article be a member.

Deposit and calls

(i) The money (if any) which the Board shall on the allotment of any shares being made by them, require or direct to be paid by way of deposit; call -or otherwise in- respect of any shares allotted by them shall immediately on the inscription of the name of the allottee in the Register of Members as the name of the holder of such shares become a debt due to and recoverable by the company from the allottee there of and shall be paid by him on such terms as the Board may deem fit from time to time.

Liability of members

(ii) Every member or his heirs, executors or administrators shall pay to the Company the portion of the capital represented by his shares which may for the time being. remain unpaid thereon in such amounts, at such times and in such manner, as the board shall, from time to time in accordance with the Company's regulations require or fix for the payment there of.

Certificates

The certificate of title to shares and duplicate there of when necessary shall be issued under the seal of the Company, subject to section 46 of the Act.

Members right Certificates

Every member shall be entitled to one or more certificate in marketable lot for all the shares registered in his name or if the Directors so approve to several certificates each for one or more of such shares but in respect of each additional certificate, there shall be paid to the Company a fee of Rs. 2/- or such less sum as the Directors may determine and the Company shall complete and have ready for delivery such certificates within the time specified by the law applicable at the time. Every certificate of share shall specify the number and denoting number of the shares in respect of which it is issued and the amount paid up thereon and shall be in such form as

the directors may prescribe and approve, provided that in respect of a share or shares held jointly by several persons, the company shall not be bound to issue more than one certificate and delivery of a certificate of shares to one or several joint holders shall be a sufficient delivery to all such holder. The Directors may waive the charging of such fees.

If any certificate be worn out or defaced then, mutilated or torn or if there be no further space on the back thereof for endorsement of transfer, upon production thereof to the directors they may order the same to be cancelled and may issue a new certificate in lieu thereof and if any certificate lost or destroyed, then upon proof thereof to the satisfaction of the directors and on such indemnity as the directors deem adequate being given a new certificate in lieu thereof shall be given to the registered holder of the shares to which such lost or destroyed certificate shall relate. Provided that notwithstanding what is stated above, the Directors shall comply with the applicable provisions of the Act and Law.

The provision of this Article shall mutatis mutandis apply to debentures of the company.

Fees

For every certificate issued under the last preceding Article there shall be paid to Company the sum of Rs.2/- or such smaller sum as the Director may determine. The Directors may waive the charging of such fees. Provided that no fee shall be charged for issue of new certificates in replacement of those which are old, defaced or worn out or where there is no further space on the back thereof for endorsement of transfer. The provision of this and the last preceding Articles shall mutatis mutandis apply to debentures of the company.

Calls

The Directors may, from time to time, subject to the terms on which any shares may be issued, make such calls as they think fit upon the members in respect of all moneys unpaid on the shares held by them respectively and not by the conditions of allotments thereof made payable at fixed times and each members shall pay the amount of every calls so made on him to the person and at the time and place appointed by the Directors. A call may be made by installment. Provided that the option or right to call on shares shall not be given to any person except with the sanction of the Company in a general meeting.

When call deemed to have been made and notice to call

A call shall be deemed to have been made at the time when the resolution of the directors authorising such call was passed. Not less than fourteen days notice of any call shall be given specifying the time and place of payment and to whom such call shall be paid.

Extension of time for payment of calls

The Board may, from time to time, at its discretion extend the time fixed for the payments of any call and may extend such time as to call of any of the members who from residence at distance or other cause the Board may deem fairly entitled to such extension, but no member shall be entitled to such extension save as a matter of grace and favour.

Calls to carry interest

If any members fails to pay any call, due from him on the day appointed for payment thereof or any such extension thereof as aforesaid, he shall be liable to pay interest on the same from the day appointed for the payment thereof to the time of actual payment at such rate as shall from time to time be fixed by the Board, provided that the money paid in advance of calls on any share may carry interest but shall not in respect thereof confer a right to dividend and participate in profits but nothing in this Article shall render it obligatory for the Board to demand or recover any interest from any such member and the Board shall be at liberty to waive payment of such interest either wholly or in part.

Amount payable at fixed times or by instalments payable as calls

If by the terms of issue of any shares or otherwise any amounts is made payable on allotment or at any fixed date or instalments at times, whether on account of the amount of the share or by way of premium every such amount or instalment shall be payable as if it was a call duly made and provisions here in contained in respect of calls shall relate to such amount or instalment accordingly.

Evidence in action by company against shareholders

On the trial hearing of any action or suit brought by the Company against any shareholder or his representatives to recover and debt or money claimed to be due to the Company in respect his shares, it shall be sufficient to prove that the name of the defendant is or was when the claim arose on the Register of Shareholder of the Company as a holder of the holders of the number of shares in respect of which such claims is made that the amount claimed is not entered as paid in the books of the Company and it shall not be necessary to prove the appointment of the directors who made any call nor that the quorum of directors was present at the Board at which any call was made or that the meeting at which any call was made duly convened on constituted nor any other matter whatsoever but the proof of matters aforesaid shall be conclusive evidence of the debt.

Payment of calls in advance

The Directors may, if they think fit, receive from any member willing to advance the same, all or part of the moneys due upon the shares held by him beyond the sums actually called for and upon the money so paid in advance or so much thereof as from time to exceeds the amount of the calls then made upon the shares in respect of which such advance has been made, the Company may pay interest at such rate as. the members paying such sum in advance and the Directors agree upon moneys so paid in excess of the amount of calls shall not rank for dividends or participate in profits. The directors may at any time repay the amount so 'advanced upon giving to such member three months' notice in writing. The members shall not be entitled to any voting rights in respect of the moneys so paid by him until the same would but for such payment, become presently payable.

The provisions of these Articles relating to calls shall mutatis mutandis apply to any other securities, including debentures, of the Company.

Joint Holders

Where two or more persons are registered as holders of any shares, they shall be deemed to hold the same as joint-holders with benefits of survivorship subject to the following and other provisions contained in the articles.

- (a) Shares may be registered in the name of any person, company or other body corporate but not more than three persons shall be registered jointly as members in respect of any shares.
- (b) The certificate of shares registered in the names of two or more persons shall be delivered to the person first named on the Register.
- (c) The joint holders of a share shall be jointly and severally liable to pay all call in respect thereof.
- (d) If any share stands in the names of two or more person, the person first named in the register shall, as regards receipt of share certificates, dividends or bonus or service or notice and all or any other matter connected with the company, except voting at meeting and the transferee of the shares be deemed the sole holder thereof but the joint holders of a share shall be severally as well as jointly for the payment of all instalments and calls due in respect of such share and for all incidents thereof according to the Company's regulations.
- (e) In the case of death any one or more of the persons named in the register of members as the joint holders of any Share, the survivors shall be the only persons recognised by the company as having any title to or interest in such share. But nothing herein contained shall be taken to release the state of a deceased joint, holder from any liability on shares held by him jointly with any other person.
- (f) If there be joint registered holders of any shares, any one of such persons may vote at any meeting either personally or by proxy in respect of such shares as if he was solely entitled thereto, provided that if more than one of such joint holders be present at any meeting either personally or by proxy then one of the said persons so present whose name stands higher on the register of members shall alone be entitled to vote in respect of such shares. but the other of others or of the joint holders shall be entitled to be present at the meeting and several executors or administrators of a deceased member in whose names shares stand shall for the purpose of these articles be deemed joint holders thereof.
- (g) A document or notice may be served or given by the Company on or to the joint holders of a share by serving or giving the document or notice on or to the joint holder named first in the register of members in respect of the share.

Forfeiture and Lien

If call or installment not paid notice must be given

If any member fails to pay any call or installment on or before the day appointed for the payment of the same the directors may at any time there after during such time as the call or installment remains unpaid serve a notice on such member requiring him to pay the same together with any interest that may have accrued and all expenses that may have been incurred by the Company by reason of such non-payment.

Form of notice

The notice shall name a day (not being less than fourteen days from the date of the notice) and a place or places on and at which call of installment and such interest and expenses as aforesaid are to be paid. The notice shall also state that in the event of non-payment of at or before the time and at the place appointed, the shares in respect of which such call was made or instalment is payable will be liable to be forfeited.

Notice after forfeiture

When any share shall have been so forfeited, notice of the resolution shall be given to the member in w lose name it stood immediately prior to the forfeiture and an entry of the forfeiture with the date thereof shall forthwith be made in the Register but no forfeiture shall be in any manner invalidated by any commission or neglect to give such notice or to make such entry as aforesaid.

Forfeited share to become property of the company

Any share so forfeited shall be deemed to be property of the Company and, subject to the provisions of these Articles, the directors may re-allot or otherwise dispose of the same in such manner as they think fit.

Power to annul forfeited share

Subject to the provisions of these Articles, the Directors may at any time before any share so forfeited shall have been sold, re-alloted or otherwise dispose of or annul the forfeiture thereof on such conditions as they think fit.

Arrears to be paid notwithstanding forfeiture

Any member-whose shares have been forfeited shall notwithstanding be liable to pay and shall forthwith pay to the Company all calls, instalments, interest and expenses, owing upon or in respect of such shares at the time of the forfeiture together with the interest thereon, from the time of forfeiture until payment at 12 percent per annum and the Directors may enforce the payment thereof, without any deduction or allowance for the value of the shares at the time of forfeiture but shall not be under any obligation to do so.

Effect of forfeiture

The forfeiture of a share shall involve the extinction of all interest in effect of forfeiture and also of all claims and demands against the company in respect of the share and all other rights incidental to the share except only such of those rights as by these Articles are expressly saved.

Evidence of forfeiture

A duly verified declaration in writing that the declarant is a director or secretary of the Company and that certain shares in the Company have been duly forfeited on a date stated in the declaration shall be conclusive evidence on the facts therein stated as against all 'persons claiming to be entitled to the shares and such declaration and the receipt of the Company for the consideration, if any, given for the shares on this sale or disposal thereof shall constitute a good title to such shares and the person to whom the shares are sold be registered as the holder of such shares and shall not be bound to see to the application of the purchase money not shall his title to such shares be affected by only irregularity or invalidity in the proceeding in reference to such forfeiture, sale or disposal.

Company's lien on shares

The Company shall have first and paramount lien upon all the shares / debentures (not being fully paid up) registered in the name of each member (whether solely or jointly with others) and upon the proceeds of sale thereof for moneys called or payable at a fixed time in respect of such shares / debentures solely or jointly with any other person to the company whether the period for the payment thereof shall have actually arrived or not and no equitable interest in any share shall be created except upon the footing and condition that Article 11 hereof is to have full effect and such lien shall extend to all dividends from time to time declared in respect of such

shares / debentures. Unless otherwise agreed, the registration of transfer of shares/ debentures shall operate as a waiver of the Company's lien, if any, on such shares. Provided that the Board may at any time declare any share/ debenture to be wholly or in part exempt from the provisions of this Article.

The fully paid-up shares shall be free from all lien and in the case of partly paid up shares the Company's lien shall be restricted to moneys called or payable at a fixed time in respect of such shares.

Enforcing lien by sale

For the purpose of enforcing such lien, the directors may sell the shares subject there to in such manner as they think fit, but no sale shall be made until such period as aforesaid sale shall have arrived and until notice in writing of the intention to sell shall have been served on such member, his executors or administrators or his committee curators, bonis or other legal curator and default shall have been made by him or them in the payment of moneys called in respect of such shares for seven days after such notice.

Application of proceeds of sale

The net proceeds of any such sale be received by the Company Application of and applied in or towards payment of such part of the amount in proceeds of sale respect of which the lien exists as is presently payable and residue, if any, shall (subject to like lien for sums not presently payable, as existed upon the share before the sale) be paid to the person entitled to the shares at the date of the sale.

Validity of sales upon forfeiture

Upon any sale after forfeiture or for enforcing a lien in purported exercise of the powers herein before given, the directors may appoint some persons to execute an instrument of transfer of the shares sold and cause the purchasers to be entered in the register in respect of the shares sold and the purchaser shall not be bound to see to the regularity of the proceedings not to the application of the purchase money and after his name has been entered in the register in respect of such share, the validity of the sale shall not be impeached by any person and the remedy of any person aggrieved by the sale shall be in damage only and against the company exclusively.

Cancellation of old certificate and issue of new certificate

Upon any sale, re-allotment or the disposal under the provisions of the preceding Articles, the certificate or certificates originally issued in respects of the relative share shall (unless the same shall on demand by the company have been previously surrendered to it by the defaulting member) stand cancelled and become null and void and of no effect and the directors shall be entitled to issue a new certificate or certificates in respect of the said shares to the person or persons entitled thereto distinguishing it at them in such number as they think fit from the old certificate or certificates.

Transfer and Transmission of Shares

Execution of transfer

The instruments of transfer shall be in writing and all the provisions of Section 56 of the Act, and any statutory modification thereof for the time being shall be duly complied with in respect of all transfer of shares and the registration thereof.

Application of transferor

Application for the registration of the transfer of a share maybe made either by the transferor or the transferee, provided that where such application is made by the transferor no registration shall, in the case of a partly paid share, be effected unless the Company gives notice of the application to the transferee in the manner prescribed by Section 56 of the Act and subject to provisions of these Articles of the Company shall unless objection is made by the transferee within two weeks from the date of receipt of the notice, enter in the Register the name of the transferee in the same manner and subject to the same conditions as if the application for registration of the transfer was made by the transferee.

Form of transfer

A common form of transfer shall be used. The instrument of transfer shall be in the form prescribed by the Act or the rules framed thereunder.

Registered instrument to remain with the company

Every instrument of transfer which is registered shall remain either in the custody of the Company or Registrar & Share Transfer Agent, as per applicable laws, until destroyed by order of the Board.

No fees for transfer or transmission

No fees shall be payable to the Company in respect of the transfer or transmission of any shares in the Company, probate, succession certificate and letters of administration, certificate of death or marriage, power of attorney or similar other document.

Company not liable for immediately disregard of notice in prohibiting registration of transfer

The Company shall insure no liability or responsibility whatever consequence of its registering or giving effect to any transfer of Shares made or purporting to be made by any-apparent legal owner thereof (as shown or appearing in the register of members) to the prejudice, of persons having or claiming any equitable right; title or interest to or in-the said shares notwithstanding that the Company may have had notice of such equitable right, title or interest of notice prohibiting registration.

The Directors may at any time, accept the surrender of any shares from or by any shareholder desirous of surrendering the same on such terms as the directors may think fit. Except as otherwise required by a statutory provision or under an order of the competent court of law, the Directors of the Company may in their absolute discretion refuse sub-division of share certificates or debenture certificates into denominations of less than the marketable lots.

Directors may refuse to register transfer

Subject to the provisions of these Articles and other applicable provisions of the Act or any other law for the time being in force, the Board may refuse whether in pursuance of any power of the company under these Articles or otherwise to register the transfer of, or the transmission by operation of law of the right to, any shares or interest of a member in or debentures of the Company.

The Company shall within one month from the date on which the instrument of transfer, or the intimation of such transmission, as the case may be, was delivered to Company, send notice of the refusal to the transferee and the transferor or to the person giving intimation of such transmission, as the case may be, giving reasons for such refusal. Provided that the registration of a transfer shall not be refused on the ground of the transferor being either alone or jointly with any other person or persons indebted to the Company on any account whatsoever except where the Company has a lien on shares.

Nomination

- (i) Every shareholder or debenture holder of the company, may at any time, nominate a person to whom his shares or debentures shall vest in the event of his death in such manner as may be prescribed under the Act.
- (ii) Where the shares or debentures of the company are held by more than one person jointly, joint holders may together nominate a person to whom all the rights in the shares or debentures, as the case may be, shall vest in the event of death of all the joint holders in such manner as may be prescribed under the Act.
- (iii) Notwithstanding anything contained in any other law for the time being in force or in any deposition, whether testamentary or otherwise, in respect of such shares in, or debentures of, the Company, where a nomination made in the manner aforesaid purports to confer on any person the right to vest the shares or debentures, the nominee shall, on the death of the shareholder or debenture holder or, as the case may be, on the death of joint holders become entitled to all the rights in the shares or debentures of the Company to the exclusion of all other persons, unless the nomination is varied or cancelled in the manner as may be prescribed under the Act.
- (iv) Where the nominee is a minor, it shall be lawful for the holder of the shares or debentures, to make the nomination to appoint any person to become entitled to share in or debentures of the company in the manner prescribed under the Act, in the event of his death, during the minority.

Transmission of shares to Nominee

A nominee, upon production of such evidence as may be required by the Board and subject as hereinafter provided, elect, either:

- (a) to register himself as holder of the shares or debentures, as the case may be; or
- (b) to make such transfer of the shares or debentures, as the deceased shareholder or debenture holder, as the case may be, could have made.
- (c) if the nominee elects to be registered as holder of the shares of debentures, himself, as the case may be, he shall deliver or send to the company, a notice in writing signed by him stating that he so elects and such notice shall be accompanied with the death certificate of the deceased shareholder or debenture holder, as the case may be.
- (d) a nominee shall be entitled to the share dividends, interests and other advantages to which he would be entitled if he were the registered holder of the shares or debentures, provided that he shall not, before being registered as the member, be entitled to exercise any right conferred by membership in relation to meetings of the company.

Provided that the Board may, at any time, give notice requiring any such person to elect either to be registered himself or to transfer the shares or debentures, and if the notice is not complied with within ninety days, the Board may thereafter withhold payment of all dividends, bonus, interest or other moneys payable in respect of the shares or debentures, until the requirements of the notice have been complied with.

Borrowing Powers

Subject to the provision of the Act and the provisions of these Articles, the Board may from time to time at its discretion, by a resolution passed at a meeting of the Board, accept deposits from members, either in advance of calls or otherwise and raise or borrow or secure the payment of any sum or sum of money for the Company.

Payment or repayment of money borrowed

The payment or repayment of money so borrowed as aforesaid may be secured in such manner and upon such terms and conditions in all respect as the Board may think fit and in particular by a resolution passed at meeting of the Board or by a circular resolution by the issue of debentures or debenture-stock of the Company (both present and future) including its uncalled capital for the time being end debentures, debenture-stock and other securities may be tradable assignable free from any equities between the Company and person to whom the same may be issued.

Terms of issue of debenture

Subject to the provisions of these Articles, any debenture, debenture-stock or other securities may be issued at a discount, premium or otherwise and may be issued on condition that they shall be convertible into shares of domination and with any privileges or conditions as to redemption, surrender, drawing, allotment of shares and attending (but not voting) at general meeting, appointment of directors and otherwise. Debentures with the right to conversion into or allotment of shares shall be issued only with the consent of the company in the General Meeting by a special resolution.

Assignment of uncalled capital

If any uncalled capital of the Company is included in or charged by any mortgage or other securities, the directors may make calls on the members in respect of such uncalled capital in trust for the person in whose favour such mortgage or security is executed.

Indemnity may be given

If the directors or any of them or any other person shall become personally liable for the payment of any sum primarily due from the company the directors may execute or cause to be executed any mortgage, charge or

security over or affecting the whole or any part of the assets of the Company by way of indemnity to secure the directors or persons so becoming liable as aforesaid from any loss in respect of such liability.

Reserve and Depreciation Funds

Reserve fund

Subject to the provisions of these Articles, the Directors may from time to time before recommending any dividend set apart any such portion of the profits of the Company as they think fit as a reserve fund to meet contingencies or for the liquidation of any debentures, debts or other liabilities of the company for equalization of dividends or for repairing, improving and maintaining any of the property of the Company and for such other purpose of the Company as the Directors in their absolute discretion think conducive to the interest of the company and may invest the several sums so set aside upon such investments other than shares of the company as they may think fit and from time to time deal with and vary such investments and dispose of all or any pert thereof for the benefit of the Company and may divide the Reserve Fund into such special funds as they think fit, with fund power to transfer the whole or any portion of a Reserve Fund to another Reserve Fund or a division of a Reserve Fund and also with full power to employ the Reserve Fund or any part thereto in the business of the Company and that without being bound to keep the same separate from the other assets and without being bound to pay interest on the same with power, however to the Board in their discretion to pay or allow to the credit of such funds interest at such rate as the Board may think proper.

Depreciation fund

The directors may. subject to provisions of law and the provisions of these Articles, from time to time before recommending any dividend set apart any such portion of the profits of the Company, as they think fit, as a depredation fund applicable at the discretion of the directors for providing against any depreciation in the investments of the Company or for rebuilding, restoring, replacing or for of the Company, destroyed or damaged by fire, flood storm, tempest, earthquake, accident, riot, wear and tear or any other means whatsoever and for repairing, altering and keeping in good condition the property of the company or for extending and enlarging the building, machinery and property of the Company with full power to employ the assets constituting such depreciation fund in the Company and that without being bound to keep the same separate from other assets.

Investment of moneys

All moneys carried to any reserve fund and depreciation fund respectively shall nevertheless remain and be profits of the Company applicable subject to due provisions being made for actual losses or depreciation for the payment of dividend and such moneys and all the other moneys of the Company may be invested by the directors in or upon such investments or securities as they may select or may be used as working capital or may be kept at any bank or deposit or otherwise as the directors may from time to time think proper.

General Meetings

When Annual General Meeting to be held

In addition to any other meetings, general meetings of the Company shall be held at such intervals and at such times and places as may be determined by the Board as required under section 96 of the Act.

Distinction between ordinary meetings and Extra Ordinary Meetings

All other meetings of the company other than those referred to in the preceding Article shall be called Extra-Ordinary General meetings.

When Extraordinary Meeting to be called

The directors may, whenever they think fit and they shall, on the requisitions of the holders of not less than one-tenth of the paid up capital of the Company as at the date entitled to vote in regard to the matter in respect of which the requisition is made, forth with proceed to convene an Extra-Ordinary General Meeting of the Company. All General Meetings shall be properly convened and held at such times as may be determined by the Board and in any event, in a manner consistent with the Companies Act.

Notice of meeting

- (a) Subject to the provisions of the Companies Act, at least 21 (twenty one) days prior written notice of every General Meeting shall be given to every Shareholder of the Company, at their usual address whether in India or abroad, provided always that a meeting may be convened by a shorter notice than 21 (twenty one) days in accordance with the provisions of the Companies Act and only if the Investor has consented in writing to convening of such General Meeting at shorter notice.
- (b) Every notice of a General Meeting shall include an agenda, which shall specify in detail, the matters to be discussed at the relevant meeting and shall be accompanied with copies of relevant papers to be discussed at the meeting. The notice for a General Meeting would also provide for the conduct of such meetings through electronic means as permitted by applicable Law.
- (c) Every notice for a General Meeting shall specify the place, date and time of such meeting and shall be accompanied by a statement, indicating the nature of the business to be transacted at such meeting. Such notice shall also specify the manner in which the members may participate in such General Meeting, through electronic means.
- (d) Any Shareholder, holding not less than 10% of the Share Capital shall be entitled to call an extraordinary General Meeting and/or to introduce a resolution to be discussed/ passed at a General Meeting, in the manner specified in these Articles.

Questions at General Meeting

In every General Meeting, voting rights shall be proportionate to a Shareholder's shareholding. Subject to the provisions of these Article, at any General Meeting, a resolution put to the vote of the meeting shall be decided on a show of hands, unless a poll is (before or on the declaration of the result of the show of hands) ordered by the Chairman of the meeting of his own motion and shall be ordered to be taken by him on a demand made in that behalf by any member or members present in person or by proxy and holding shares, in the Company which confer a power to vote on the resolution, not being lets than one-tenth of the total voting power in respect of the resolution, or on which aggregate sum of not less than fifty thousand rupees has been paid up, and unless a poll is so demanded a declaration by the chairman that a resolution has, on a show of hands, been carried or carried unanimously or by particular majority or lost, and an entry to that effect in the minutes book of Company shall be conclusive evidence of the facts, without proof of the number or proportion of the votes recorded in favour of or against the resolution.

Chairman not to have a casting vote

In the case of an equality of votes the Chairman shall not have a casting vote.

Poll to be taken if demanded

If poll is demanded as aforesaid the same shall subject to the provisions of these Articles be taken at such time (not later than forty-eight hours from the time when demand was made) and place and either by open voting or by ballot as the Chairman shall direct and either at once or after an interval of adjournment or otherwise and the results of the poll shall be deemed to be the resolution of the meeting at which the poll was demanded. The demand for a poll may be withdrawn at any time by the persons or the persons who made the demand.

Scrutinizers of the poll

Where a poll is to be taken, the Chairman of the meeting shall appoint two scrutinizers to scrutinize the votes given on the poll and to report thereon to him. One of the scrutinizers so appointed shall always be a member (not being an officer or employee of the Company) present at the meeting provided such a member is available and willing to be appointed. The Chairman shall have power at any time before the result of the poll is declared to remove a scrutinizer from the office and fill vacancies in office of scrutinizer arising from such removal or from any other cause.

Business to proceed notwithstanding

The demand for a poll shall not prevent the continuance of a meeting of the transaction of any business other than the question on which the poll has been demanded.

Postal Ballot

Notwithstanding anything contained in the Articles of Association of the company, the company may and in the case of resolutions relating to such business as the Act or Central Government or SEBI or any other authority may, by notification declared to be conducted only by postal ballot, shall, get any resolution passed by means of a postal ballot pursuant to the provisions of section 110 of the Act or such other rules, regulations and modifications framed thereunder from time to time shall be complied with. As per section 110 of the Act, a postal ballot also includes voting by electronic mode. Such electronic voting shall be carried out as per the applicable norms notified in this connection.

Participation through Electronic Mode

Notwithstanding anything contrary contained in the Articles of Association, the Company may provide Video Conference facility and/or other permissible electronic or virtual facilities for communication to enable the Shareholders of the Company to participate in General Meetings of the Company. Such participation by the Shareholders at General Meetings of the Company through Video Conference facility and/ or use of other permissible electronic or virtual facilities for communication shall be governed by such legal or regulatory provisions as applicable to the Company for the time being in force.

Votes of Members

Members in arrears not to vote

No member shall be entitled to vote either personally or by proxy for another member at any General Meeting or meeting of a class of shareholders registered in his name on which any calls or other sums presently payable by him have not been paid or in regard to which the Company has any right or lien and has exercised the same.

Voting rights of members

On a show of hands, every holder of equity shares entitled to vote and present in person or by proxy shall have one vote and on a poll the voting right of every holder of equity shares whether present in person or by proxy, shall be in proportion to his share of the paid up equity capital of the Company.

Casting of votes by a member entitled to more than one votes

On a poll taken at a meeting of the Company, a member entitled to more than one vote, or his proxy, or other person entitled to vote for him, as the case may be, need not, if he votes, use all his votes or cast in the same way all the votes he uses.

How member non compos mentis and minor may vote

A member of unsound mind or in respect of whom an order has been made by any court having jurisdiction in lunacy, may vote, whether on a show of hands or on a poll by his committee or other legal guardian and any such committee or guardian may on a poll, vote by proxy, if any member be a minor the vote in respect of his shares be cast by his guardian or any one of his guardians, if more than one.

Voting in person or by proxy

- (i) Subject to the provisions of these Articles votes may be given either personally or by proxy. A corporation being a member may vote by representative duly authorised in accordance with Section 105 of the Act, and such representative shall be entitled to speak, demand a poll, vote, appoint a proxy and in all other matters reckoned as a member for all purposes.
- (ii) Every proxy (whether a member or not) shall be appointed in writing under the hand of appointer of his attorney, or if such appointer is a corporation under the Common seal of such corporation or the hand of its officer or an attorney, duly authorized by it and any committee or guardian may appoint such proxy. The proxy so appointed shall not have any right to speak at the meetings.
- (iii) The instrument appointing a proxy and the power of attorney or other authority (if any) under which it is signed or a notarially certified copy of that power of authority, shall be deposited at the office not less than forty-eight hours before the time for holding the meeting at which the person named in the instrument proposes to vote and in default the instrument of proxy shall not be treated as valid. No instrument appointing a proxy shall be valid after the expiration of twelve months from the date of execution.

- (iv) Every instrument of proxy whether for a specified meeting or otherwise shall as per the form prescribed under the Companies (Management and Administration) Rules, 2014.
- (v) A vote given in accordance with the terms of an instrument of proxy shall be valid notwithstanding the previous death of the principal or revocation of the proxy or of any power of attorney under which such proxy was signed or the transfer shall have been received at the office before the meeting.

Minutes of General Meetings and inspection thereof by member

The Company shall cause to be kept minutes of all proceedings of general meeting which shall contain a fair and correct summary of the proceedings thereat and a book containing such minutes shall be kept at the registered office of the Company and shall be open during business hours for such period not being less than two hours in the aggregate in each day as the directors may determine for inspection of member without charge. The minutes aforesaid shall be kept in accordance with the provisions of section 118 of the Act.

Directors

First Directors

The First Directors of the Company shall be as follows:

- 1. Shri Shivratan Agarwal
- 2. Smt. Sushila Devi Agarwal
- 3. Smt. Chuki Devi Agarwal

Remuneration of Directors

The remuneration of each director for attending the meeting of the Board or Committee thereof shall be such sum as may be approved by the Board of Directors subject to the provisions of the Act, for each such meeting of the Board or Committee thereof attended by him.

Special remuneration of Director performing extra services

If any director be called upon to perform extra services or special exertions or efforts (which expression shall include work done by a director as a member of any committee formed by the directors) the Board may arrange with such directors for such special remuneration of such extra services or special exertions or efforts by a fixed sum or otherwise as may be determined by the Board and such remuneration above provided.

Director may act notwithstanding vacancy

The continuing directors may act notwithstanding any vacancy in their body but so that if the number falls below the minimum number fixed, the director shall not except in emergencies or for the purpose of filling up vacancies or for summoning a general meeting of the Company act as the numbers is below the minimum.

Conditions under which Directors may contract with Company

Except as stated in the these Articles or the Agreement, a Director shall not be disqualified from contracting with the company either as vendor, purchaser or otherwise for goods, materials or services or for underwriting the subscription of any shares in or debentures of the Company nor shall any such contract or arrangement entered into, by or on behalf of the Company with a relative of such director or a firm in which such director or 'relative is a partner or with any other partner in such firm or with a private company of which such director is a member or director be avoided nor shall such director so contracting or being such member or so interested be liable to account to the Company for any profit realized by any such contract or arrangement by reason of such director holding office of the fiduciary relation thereby established.

Investor Directors appointment

So long as the Investor1 and Investor5 collectively hold the Threshold Stake, the Investor1 and Investor5A shall be entitled to jointly appoint 1 (one) Investor Director and the Company shall ensure that there are adequate number of vacancies on the Board to ensure such appointment.

Except as otherwise provided by these Articles, all the directors of the company shall have, in all matters, equal rights and privileges and be subject to equal obligation and duties in respect of the affairs of the Company.

Rotation of Directors

All the Directors, excluding the Investor Director, shall retire at the first annual general meeting of the Company and thereafter at each annual general meeting of the company one third of such of the Directors for the time being as are liable to retire by rotation, or if their number is not three or a multiple of three, then the number nearest to one third shall retire from office. Subject to Section 152 of the Act, the Director to retire by rotation at every Annual General meeting shall be those who have been longest in office since their last appointment, but as between persons who become Directors on the same day those who retire shall in default of and subject to any agreement among themselves, be determined by lot.

Eligibility for re-election

A retiring director shall be eligible for re-election.

Company to appoint successors

Subject to provisions of the Act the Company, at the General Meeting at which a director retires in the manner aforesaid, may, subject to these Articles, fill up the vacated office by electing a person thereto.

Notice of candidature of office of directors in certain cases

No person, not being a retiring director, shall be eligible for election to the office of director at any General Meeting unless he or some other member intending to propose him has at least fourteen clear days before the meeting left at the office a notice in writing under his hand signifying his candidature for the office of director or the intention of such member to propose him as a candidate for that office along with a deposit of such sum as prescribed under the Act (if any), which shall be refunded to such person or, as the case may be, to such member, if the person succeeds in getting elected as a director.

Proceeding of Directors Meeting

Meeting of directors

The Board of Directors may meet for the dispatch of business, adjourn and otherwise regulate its meeting as it thinks fit. At least 4 (four) Board meetings will be held in every calendar year and at least once in every calendar quarter.

Participation through Electronic Mode

Notwithstanding anything contrary contained in these Articles, the Director(s) may participate in Meetings of the Board and Committees thereof, through Video Conference facility and/or other permissible electronic or virtual facilities for communication. Such participation by the Director(s) at Meetings of the Board and Committees thereof, through Video Conference facility and/or use of other permissible electronic or virtual facilities for communication shall be governed by such legal or regulatory provisions as applicable to the Company for the time being in force.

Provided further that a Director participating in a Meeting through use of Video Conference or any other permissible electronic mode of communication shall be counted for the purpose of quorum, notwithstanding anything contrary contained in the Articles of Association.

Board Meetings

- (a) Notice of each Board meeting together with a written agenda for such meeting, shall be sent to all Directors and alternate Directors, and shall be given not less than 7 (seven) Business Days prior to the date on which the meeting is proposed to be held. A Board Meeting may be convened with shorter notice provided that the consent of the Investor Director has been obtained and the agenda for such meeting has been sent to all the Directors.
- (b) Board meetings will be ordinarily held at Bikaner or Mumbai but may with consent of the Investor Director, be held at any other place. Board meetings may be held by video conferencing or any means of contemporaneous communication in compliance with all requirements of the Companies Act and the Company agrees and undertakes that if any of the Directors desire to attend Board Meeting through such means, then it shall arrange for such facilities to ensure compliance with applicable Law.

- (c) Subject to the Companies Act, the quorum for a Board meeting shall be one-third of its total strength (any fraction contained in that one third being rounded off to the next higher number) or 2 (two) Directors, whichever is higher, provided that no quorum shall be deemed to be present unless the Investor Director is present at the start of and throughout the meeting ("Board Quorum").
- (d) If the Board Quorum is not present for a Board meeting, the Directors present shall adjourn that meeting and such meeting shall be reconvened on the 3rd (third) Business Day following the day on which the original Board meeting was to be convened and the Chairman or the company secretary of the Company shall notify all the Directors of the adjourned meeting and any details required to join such meeting through electronic means. If, at such adjourned Board meeting, the Board Quorum is not present, then the Directors present at such meeting will be deemed to constitute quorum for such adjourned Board meeting only, provided at such meetings: (i) no matter which is a Reserved Matter shall be considered and all such items shall be immediately withdrawn and if any Reserved Matters are put to vote, each of them shall be deemed as not having been passed; and (ii) no matter, which is not specified in the notice of the originally convened Board Meeting, shall be taken up for discussion or voting.

When meeting to be convened

The Chairman, if any, or the Managing Director of his own motion or the Secretary of the Company shall upon the request in writing of two directors of the Company or if directed by the Managing Director, or Chairman, if any, convene a meeting of the Board by giving notice in writing to every director for the time being in India and at his usual address in India to every other director.

Chairman

The Chairman of the Board shall be appointed by the Board from amongst its members. The Chairman shall preside at all meetings of the Board and at all General Meetings. The Chairman shall not have a secondary or casting vote at any meeting of the Board or General Meetings.

Questions at Board meeting how decided

- (a) Subject to Article 98(b) and the provisions of these Articles, all resolutions of the Board shall require the affirmative vote of a majority of the Directors present at such Board meeting. Each Director shall have 1 (one) vote.
- (b) Subject to the provisions of these Articles, a resolution may be passed by circulation or by written consent, only if such resolution has been circulated in draft form, along with all information and documents necessary to provide the Directors with full information to make a decision in respect of such resolution. Such draft should be circulated to all the Directors, including any alternate Directors which may have been appointed and must be approved by a majority of the Directors.

Power of Board Meeting

A meeting of the Board for the time being at which quorum is present shall, subject to the provisions of these Articles, be competent to exercise all or any of the authorities, powers and discretions which by the Act or the Articles of the Company are, for time being, vested in or exercisable by Board generally.

Directors may appoint committees and delegate powers

Subject to the provisions of these Articles, the Board may delegate any of their powers to a committee of directors consisting of the directors and it may from time to time revoke and discharge any such Committee of the Board either wholly or in part and either as to persons or purposes. But every Committee of the Board, so formed, shall in the exercise of the powers so delegated conform to any resolution that may from time to time be imposed on it by the Board. All acts done by any such committee of the Board in conformity with such regulations and in fulfilment of the purposes of their appointment, but not otherwise, shall have the like force and effect as if done by the Board.

Meeting of committee how to be governed

The meetings and proceedings of any such committee of the Board shall be governed by the provisions herein contained for regulating the meeting and proceeding of the directors so far as the same are applicable thereto and not suspended by any regulations made by the directors under the last preceding articles.

Minutes of proceedings of Directors and Committee Meetings to be kept

- (a) The Board shall in accordance with the provisions of section 118 of the Act cause minutes to be kept of every General Meeting of the Company or of every meeting of the Board or of every committee of the Board.
- (b) Any such minutes of any meeting of the Board or of any committee of the Board or of the Company in General Meeting, If kept in accordance with the provisions of section 118 of the Act, shall be evidence of the Matters stated in such minutes.

Power of Directors

Powers of the Board

Subject to the provisions of the Act, the control of the company shall be vested in the Board who shall be, subject to the provisions of these Articles, entitled to exercise all such powers and to do all such acts things as the company is authorized to exercise and do, provided that the Board shall not exercise any power or do any act or things which is directed or required whether by the Act or in other statue or by the Memorandum of the Company or by these Articles or otherwise to be exercised or done by the Company in general meeting provided further that in exercising any such power or doing any such act or things, the Board shall be subject to the provisions in that behalf contained in the Act or in the Memorandum of Association of the Company or these Articles or any regulations made by the Company in general meeting and shall not invalidate any prior act of the Board which would have been valid if those regulations had not been made.

Further power of the Board

Without prejudice to the general powers conferred by the last preceding Article and so as not in any way to limit or restrict those powers and without prejudice to the other powers conferred by the Articles, but subject to the restrictions contained in the last preceding Article, it is hereby declared that the directors shall, subject to the provisions of these Articles, have the following powers, that is to say, power:

- 1. To pay the costs, charges and expenses preliminary and incidental to the promotion, formation, establishment and registration of the company.
- 2. To pay and charge to the capital account of the company any commission or interest lawfully payable under the provisions of Section 40 or other applicable provisions of the Act.
- 3. Subject to Section 179, 188 and other provisions of the Act to purchase or otherwise acquire for the Company any property, right or privileges which the company is authorized to acquire at or for such price or consideration and general on such terms and conditions as they may think fit and if any such purchases or other acquisition to accept such title as the directors may believe or may be advised to be reasonably satisfactory.
- 4. At their discretion and subject to the provisions of the Act to pay for any properly, right or privileges acquired by or services rendered to the Company either wholly or-partly in cash or in shares, bonds, debentures mortgages or other securities of the company and any such share may be issued either as fully paid-up or with such amount credited as paid-up thereon as may be agreed upon and any such bonds, debentures, mortgages, or other Securities may be either specially charged upon or any port on property of the Company and its uncalled capital not so charged.
- 5. To secure the fulfilment of any contracts and engagement entered into by the Company by mortgage or charge of all or any of the property of the Company and Its uncalled capital for the time being or in such manner as they may think fit.
- 6. To accept from any member, so for as may be permissible by law, surrender of his shares or any part thereof on Such terms and conditions' as shall be agreed.
- 7. To appoint any person to accept and hold in trust for the Company any property belonging to the Company or in which it is interested or for any other purposes and to execute and do all such deeds and things as may be required in relation to any such trust, and to provide for the remuneration of such trustee or trustees.

- 8. To institute, conduct, defend, compound or abandon any legal proceeding by or against the Company or its officers or otherwise the affairs of the Company and also to compounded and allowed time for payment or satisfaction of and debts due and or any Claims of demand by or against the Company and to refer any differences to arbitration either according to Indian law or according to any foreign law and whether in India or abroad and observe, perform or challenge any award made thereon.
- 9. To act on behalf of the Company in all matters relating to bankruptcies. or insolvencies.
- 10. To make and give receipts, releases and other discharges for moneys payable to the Company and for the claims and demands of the Company.
- 11. To invest and deal with any moneys of the Company, not immediately required for the purposes thereof upon such security (not being shares of this company) or without security and in such manner as they may think fit and from time to time vary or realize such investments. All investments shall be made and held in the company own name.
- 12. To execute in the name and on behalf of the Company, in favor of any director or other person who may incur or about to incur any personal liability whether as principal or surety for the benefit of the Company such mortgages of the Company's property (present and future) as they think fit and any such mortgage may contain a power of sale and such other powers, provisions, covenants and agreements as shall be agreed upon.
- 13. To determine from time to time who shall be entitled to sign, on the Company's behalf, bills, notes, receipts, acceptances, endorsements, cheques, dividends, warrants, releases, contracts and documents and to give the necessary authority for such purpose.
- 14. To distribute by way of bonus amongst the staff of the company a share in the profits of the Company and to give to any officer or other person employed by the Company a commission on the profits of any particular business or transaction and to charge such bonus or commission as part of the working expenses of the Company.
- 15. To provide for the welfare of directors or ex-directors or employees or ex-employees-of the Company and the wives, widows and families or the dependants or connection of such person by building or contributing to the building of houses, dwelling or chawls or by grants of money, pension, gratuities, allowances, bonus or other payments or by creating and Om time to time subscribing or contributing to provident and other associations, institutions funds or trusts and by providing or subscribing or contributing toward places of interest and recreation, hospital and dispensaries, medical and other assistance as the Board shall think fit and to subscribe or contribute or otherwise to assist or to guarantee money to charitable, benevolent, religious, scientific, national or other institutions, bodies and objects which shall have any moral or other claim to support or aid by the company either by reason of locality of operation or of public and general utility or otherwise.
- 16. To appoint at their discretion, remove or suspend such general managers, secretaries, assistants, supervisors, 'scientists, technicians, engineers, Consultants, legal, medical or economic advisor, research workers, labourers, clerks, agents and servants for permanent, temporary or special services as they may, from time to time, think fit and to determine their powers and duties and fix their salaries or emoluments or remuneration: and to require security in such instances and of such amount as they may think fit and from time to time provide for the management and transaction of the affairs of the Company in any specified locality in 'India or elsewhere in such manner as they think fit.
- 17. To comply with the requirements of any local bodies which in their opinion shall, in the interest of the Company, be necessary or expedient to comply with.
- 18. From time to time to establish any local Board for Managing any of the affairs of the Company in any specified locality in India or elsewhere and to appoint any persons to be members of such local Board and to fix their remuneration.
- 19. From time to time to delegate to any person so appointed any of the -powers, authorities and discretion for the time being vested in the Board and to authorize the member for the time being of any such local Board or any of them to fill up any vacancies there in and to act notwithstanding vacancies and any

such appointment or delegation may be made on such terms and subject to such conditions as the Board thinks fit and may at any time remove any person so appointed and may annul or vary such delegation.

- 20. At any time and from time to time by power of attorney under the Seal of the Company to appoint any person or persons to be attorney or attorneys of the Company for such purposes and with such powers, authorities and discretions (not exceeding those vested in or exercisable by the Board under these presents and excluding the power to make calls and excluding also except in their limits authorized by the Board the powers to make loans and borrow moneys) and for such period and subject to such conditions as the Board may from time to time think fit and any such appointment may (if the Board think fit) be made in favour of the members or any of the members of any local Board established as aforesaid or in favour of any company or the shareholders, directors, nominees or managers of any company or firm or otherwise in favour of any fluctuating body of persons whether nominated directly or indirectly by the Board and any such power of attorney may contain such powers of the protection on conveniences of person.; dealing with such attorney as the Board may think fit.
- 21. For or in relation to any of the matters aforesaid or otherwise for the purpose of the Company to enter into all such negotiations and contracts and rescind any and all such contracts and execute and do all such acts, deeds and things in the name and on behalf of the Company as they may consider expedient.
- 22. To deal, lease or otherwise dispose off any of the properties or under takings of the Company.

Managing Directors

Powers to appoint Managing Director

The Board may, from time to time, appoint one or more Directors to be Managing Director or Whole Time Directors of the Company either for a fixed term or without any limitation as to the period for which he or they is or are to hold such office, and may, from time to time (subject to the provisions of any contract between him or them and the company remove or dismiss him or them from office and appoint another or others in his or their place or places.

Remuneration of Managing Director

A Managing or Whole time Director shall, in addition to any remuneration that might be payable to him as a Director of the Company under these Articles, receive such remuneration as may from time to time be approved by the Company, subject to provisions of the Act and these Articles.

Power of Managing Director

Subject to the provisions of the Act and these Articles, the Board may, from time to time, entrust to and confer upon the Managing Director or Whole-time Director for the time being such of the powers exercisable under these presents by the Directors as they may think fit and may confer such powers for such time and to be exercised for such objects and purposes and upon such terms and conditions and with such restrictions as they think fit, and they may confer such powers, either collaterally with or to the exclusion of and in substitution for all or any of the powers of the directors in that behalf and may from time to time revoke, withdraw, alter or vary all or any of such powers.

Special position of Managing Director

Subject to the provisions of Act, the Managing Director shall, while he or they continue to hold that office, be subject to retirement by rotation.

Seal

Seal, its custody and use

The Board shall provide a common seal for the purpose of the company and shall have powers from time to time to destroy the same and substitute a new seal in lieu thereof and the Board shall provide for the safe custody of the seal for the time being and the seal shall never be used except by the authority of the Board or a Committee of the Board previously given and in the presence of a director of the Company or some other person appointed by the directors for the purpose.

Every Deed or other instruments to which the Seal of the Company is required to be affixed shall unless the same is executed by a duty constituted attorney be signed by one director and the secretary or some other person

appointed by the Board for the purposes, provided nevertheless that certificate of shares may be sealed in accordance with the provisions of the Companies (Share Capital and Debentures) Rules, 2014 or the statutory modification or re-enactment thereof for the time being in force.

Dividends

How profits shall be divisible

Subject to the rights of members entitled to shares (if any) with preferential or special rights attached thereto the profits of the Company which it shall from time to time determine to divide in respect of any year or other period shall be applied in the payment of a dividend on the equity shares of the Company but so that a partly paid up share shall only entitle the holder with respect thereto to such proportion of the distribution upon a fully paid-up share as the amount paid thereon bears to the nominal amounts of such share and so that where capital is paid-up in advance of calls upon the following that same shall carry interest, such capital shall not whilst carrying interest confer a right to participate in profit.

Declaration of dividends

- 1. The Company in General Meeting may, subject to the provisions of these Articles, declare dividends to be paid to the members according to their rights and interest out of the profits and may fix the time for payment.
- 2. No larger dividend shall be declared that is recommended by the Directors but the Company in General Meeting may, subject to the provisions of these Articles, declare a smaller dividend.
- 3. No dividend shall be payable except out of the profits of the Company of the year or any other undistributed profits.

Ascertainment of amount available for dividend

When any assets, business or property is bought by the Company as from a past date upon terms that the Company shall as from that date take the profits and bear the losses thereof such profits and losses as the case may be shall, at the discretion of the Directors, be so credited or debited wholly or in part to the Profit and Loss Account and in that case the amounts so credited or debited shall for the purpose of ascertaining the fund available for dividend be treated as a profit or loss arising from the business of the Company and available for dividend Accordingly, if any shares or securities are purchased with dividend or interest such dividend or interest when paid may at the discretion of the directors be treated as revenue and it shall not be obligatory to capitalize the same or any part thereof.

What to be deemed net profits

The declaration of the directors as to the amount of the net profits of the company shall be conclusive.

Interim dividend

The Board may, subject to the provisions of these Articles, from time to time pay to the members such interim dividends as in its judgment the position of the Company justifies.

Debts may be reduced

The Board may retain dividends on which the Company has a lien and may apply the same in or towards satisfaction of the debts, liabilities or engagement in respect of which the lien exists.

Dividend and call together

Subject to the provisions of these Articles, any General Meeting declaring a dividend may make a call on the members of such amount as the meeting fixes, but so that the call on each member shall not exceed the dividend payable to him and so that the call be made payable at the same time as the dividend and the dividend may, if so arranged between the Company and the member, be set off against call.

No member to receive dividend whilst indebted to the Company and right of reimbursement there out

No member shall be entitled to receive payment of any interest on dividend in respect of his shares, whilst any money may be due or owing from him to the Company in respect of such share or shares or otherwise however either alone or jointly with any other persons and the Board may deduct from the interest or dividend payable to any member all sums of money so due from him to the Company.

Transfer of shares must be registered

A transfer of shares shall not pass the right to any dividend declared thereon before the registration of the transfer.

Dividend how remitted

- (a) Unless otherwise directed any dividend may be paid by cheque or warrant or by a pay slip or receipt having the force of cheque or warrant sent through the post to the registered address of the member or person entitled or in case of joint-holders to that one of them first named in the Register of Members in respect of the joint-holding. If several persons are registered as joint-holders of any shares any one of them can give effectual receipt for any dividends or other moneys payable in respect thereof.
- (b) Subject to the provisions of Section 123, 124 and 126 of the Act, the unpaid or unclaimed dividend amount shall be transferred by the Company to a special account to be opened in any scheduled bank to be called 'Unpaid Dividend Account' of the Company.
- (c) If the Company has declared a dividend but which has not been paid or the Dividend warrant in respect thereof has not been posted or sent within 30 (thirty) days from the date of declaration, transfer the total amount of Dividend, which remained unpaid or unclaimed within the said period of 30 (thirty) days to a special account to be opened by the Company in that behalf in any scheduled bank to be called the "Unpaid Dividend Account".
- (d) Any money so transferred to the Unpaid Dividend Account of the Company which remains unpaid or unclaimed for a period of 7 (seven) years from the date of such transfer, shall be transferred by the Company to the fund established under sub-section (1) of section 125 of the Act, viz. "Investors Education and Protection Fund".
- (e) There shall be no forfeiture of unclaimed dividends before the claim becomes barred by law.

Capitalization of Reserves

Subject to the provisions of these Articles, any General meeting may resolve that any moneys, investments or other assets forming part of the undivided profits of the Company standing to the credit of any reserves or any capital redemption reserve fund or in the hands of the Company and available for dividend or representing premium received on the issue of shares and standing to the credit of share premium account be capitalized and distributed amongst such of the shareholders as would be entitled to receive the same if distributed by way of dividend and in the same proportion on the footing that they become entitled thereto as capital and that all or any part of such capitalized fund be applied on behalf of shareholders in paying up in full any unissued shares, debentures or debenture-stock of the Company which shall be distributed accordingly or-in or towards payment of the uncalled liability on any issued 'Shares-and that such distribution or payment shall be accepted by such shareholders in full satisfaction of their interest in the said capitalized sum provided that any some standing to the credit of a share premium account or a capital redemption reserve fund may for the purpose of this Article only be applied in the paying up unissued shares to be issued to members of the Company as fully paid bonus shares.

Surplus money

Subject to the provisions of these Articles, a general meeting may resolve that any surplus moneys arising from the realization of any capital assets of the Company or any investment represent the same or any other undistributed profits of the Company not subject to charge for income-tax be distributed among the members on the footing that they receive the same as capital.

Fractional certificate

For the purpose of giving effect to any resolution under the preceding two Article the Board may settle any difficulty which may arise in regard to the distribution as they think expedient and in particular may issue fractional certificates and may fix the value for distribution of any specific assets and may determine that cash payment shall be made to any members upon the footing of the value so fixed in order to adjust the rights of all parties and may vest such cash or specific assets in trustees upon such trusts for the persons entitled to the dividend or capitalized fund as may seem expedient to the Board Where required a proper contract shall be filed in accordance with the provisions of the Act and the Board may appoint any person to sign such contract on behalf of the persons entitled to the dividend or capitalized fund and such appointment shall be effective.

Books and Documents

Books of account to be kept

The directors shall cause to be kept proper books of accounts in accordance with Section 128 of the Act with respects to:-

- (a) all sums of money received and expended by the Company and the matters in respect of which the expenditure take place;
- (b) all sales and purchases of goods by the Company;
- (c) the assets and liabilities of the Company.

Provided that the said proper books of account shall be kept on actual basis and according to the double entry system of accounting.

Where to be kept

The books of account shall be kept at the office or subject to the provision of section 128 of the Act at such other place as the directors think fit and shall be open to inspection by the directors during the business hours.

Inspection by members

The directors shall, from time to time, determine whether and to what extent and at what time and places and under what conditions or regulations the accounts and books of the Company or any of them shall be open to the inspection of the members not being directors and no members (not being a director) shall have any right of inspecting any account or book or document of the company except as conferred by law or authorized by the directors.

Statements of accounts to be furnished to General Meeting

The directors shall from time to time cause to be prepared and to be laid before the Company in Annual General Meeting such Profit and Loss Accounts, Balance Sheets and reports as are referred to in the Act.

Accounts to be sent to each member

A copy of every such Profit and Loss Account and Balance Sheet (including the Auditor's Report and every other document required by law to be annexed or attached to the balance Sheet) shall, at least twenty one days before the meeting at which the same are to be laid before the members, be sent to the members of the Company, to holders of debentures issued by the Company (not being debentures which ex-facie are payable to bearer thereof) to trustees for the holders of such debentures and to all persons entitled to receive notices of General Meeting of the Company. Provided that a copy of the documents aforesaid shall not be required to be sent when the shares of the Company are listed on a recognized stock exchange, if the copies of the documents aforesaid are made available for inspection at the Registered office during working hours for a period of twenty-one days before the date of the meeting and a statement containing the salient features of such documents in the prescribed form or copies of the documents aforesaid, as the company may deem fit, is sent to every member of the company and to every trustee for the holders of any debenture issued by the company not less than twenty-one days before the date of the meeting as per provisions of Section 136 of the Act.

Audit

Accounts to be audited

Subject to the provisions of these Articles, Auditors shall be appointed and their rights and duties regulated in accordance with Section 139, 141, 142 and 147 of the Act.

Accounts when audited and approved to be conclusive

Every accounts of the Company when audited and approved by the General Meeting shall be conclusive.

Documents and Notice

Service of document or notices on members by the company

- (i) A document or notice may be served or given by the company on any member or an office thereof either personally or by sending it by post to him to his address, whether in India or outside India for serving documents or notices on him or by email.
- (ii) Where a document or notice is sent by post, service of the document or notice shall be deemed to the effected by property addressing prepaying and posting a letter containing the document or notice provided that where a member has intimated to the Company in advance that documents or notices should be sent to him under a certificate of posting or by registered post with or without acknowledgement due and has deposited with the Company a sum sufficient to defray the expenses of doing so service of the document or notice shall not be deemed to be effected unless it is sent in the manner intimated by the member and such service shall be deemed to have been effected in the case of meeting at the expiration of forty-eight hours after the letter containing the document or notice is posted in any other case at the time at which the letter would be delivered in the ordinary course of post.
- (iii) Where securities are held in depository, the records of the Beneficial ownership may be served by such depository on the company by means of electronic mode or by delivery of disks or any digital form. *By advertisement*

A document or notice advertised in a newspaper circulating in the neighbourhood of the office shall be deemed to be duly served or sent on the day on which the advertisement appears on or to every member who has no registered address in India and has not supplied to the Company any address within India for the service of document on him or the sending of notice to him.

On personal representative

A document or notice may be served or given by the Company on or to the persons entitled to a share consequence of the death or insolvency of a member by sending it through the post in a prepaid letter addressed to him by name or by the title of representative of the deceased or assignee of the insolvent or by any like description, at the address (if any) in India supplied for the purpose by the person claiming to be so entitled or (until such an address has been so supplied) by serving the document or notice in any manner in which the same might have given if the death or insolvency had not occurred.

To whom documents or notices must be served or given

Documents or notices of every General Meeting shall be served or given in same manner hereinbefore authorized on or to (a) every member, (b) every person entitled to a share in consequence of the death or insolvency of a member or bound by every document of a member and (c) the auditor or auditors for the time being of the Company.

Members bound by document or notice served or on given to previous holders

Every person who by operation of law, transfer or other means whatsoever shall become entitled to any share, shall be bound by every document or notice in respect of each share previously to his name and address being entered on the Register of Members shall have been duly served on the person from whom he derives his title to such shares.

Document or notice by company and signature thereto

Any document or notice to be served or given by the Company may be signed by a director or some person duly authorized by the Board for such purpose and the signature may be written, printed or lithographed.

Service of document or notice of member

All documents or notices to be served or given by members on or to the Company or any officer thereof shall be served or given by sending them to the Company or officer at the office by post under a certificate of posting or by registered post or by leaving it at the office.

Authentication of Documents

Save as otherwise expressly provided in the Act or these Articles, documents or proceeding requiring authentication by the Company may be signed by a Director or an authorized officer of the Company and need not be under its seal.

Winding up

Liquidator may divide assets in specie

Subject to the provisions of this Article, the liquidator on any winding up (whether voluntary, under supervision or compulsory) may, with the sanction of a special resolution/orders of the court but subject to the rights attached to any preference shares capital, divide among the contributories in specie any part of the assets of the Company and may, with the like sanction, vest any part of the company in trustees upon such trusts for the benefit of the contributories as the liquidator, with the like sanction, shall think fit.

Indemnity and Responsibility

Indemnity

Subject to the applicable provisions of the Act, every director, manager, officer or servant of the Company shall be indemnified out of the funds of the Company against all claims and it shall be the duty of the directors out of the funds of the Company, to pay all costs, charges, losses and damages which any such person may incur or become liable to by reason of any contract entered into or act or thing done in the ordinary course of business, about the execution or discharge of his duties or supposed duties (except such, if any, as he shall incur or sustain through or by his own willful act, neglect or default) including expenses and in particular and so as not to limit the generality of the foregoing provisions against all liabilities incurred by him as such director, manager, officer in defending any proceeding whether civil or criminal in which judgment is given in his favour or in which he is acquitted or in which relief if granted to him by the Court.

Subject to the provisions of the Act, no director, auditor or other officer of the Company shall be liable for the act, receipt, neglects or defaults of any other director or officer or for joining in any receipt or other act for conformity or for any loss or expenses happening to the Company through the insufficiency or deficiency of title to any property acquired by order of the director on behalf of the Company or for the insufficiency or deficiency or any security in or upon which any of the money of the Company shall be invested or for any loss or damages, arising from the bankruptcy, insolvency or tortuous act of any person, firm or company to or with whom any money, securities or effects shall be entrusted or deposited or for any loss occasioned by any error of judgments, omission, default or oversight on his part or for any other loss, damage or misfortune whatever which shall happen in relation to the execution of the duties of his office or in relation thereto unless the same shall happen through his own dishonesty.

No member shall be entitled to visit or inspect any works of the Company without the permission of the directors or to require discovery of or any information respecting any detail of the Company's trading or any matter which is or may be in the nature of a trade secret, mystery of trade, secret process or any other matter which may relate to the conduct of the business of the Company and which in the opinion of the directors it would be inexpedient in the interest of the Company to discover.

General Power

Wherever in the Act, it has been provided that the Company shall have any right, privilege or authority or that the Company could carry out any transaction only if the Company is so authorized by its articles, then and in that case this Article authorizes and empowers the Company to have such rights, privileges or authorities and to carry such transactions as have been permitted by the Act, without there being any specific Article in that behalf herein provided.

At any point of time from the date of adoption of these Articles, if the Articles are or become contrary to the provisions of the SEBI Listing Regulations, the provisions of the SEBI Listing Regulations shall prevail over the Articles to such extent and the Company shall discharge all its obligations as prescribed under the SEBI Listing Regulations, from time to time.

PART B OF THE ARTICLES OF ASSOCIATION

Part B of the Articles of Association provide for, among other things, the rights of certain shareholders pursuant to the Shareholders' Agreement. For more details on the Shareholders' Agreement, see "History and Certain Corporate Matters – Details of subsisting shareholders' agreements" on page 171.

SECTION X - OTHER INFORMATION

MATERIAL CONTRACTS AND DOCUMENTS FOR INSPECTION

The copies of the following documents and contracts which have been entered or are to be entered into by our Company (not being contracts entered into in the ordinary course of business carried on by our Company), which are or may be deemed material will be attached to the copy of the Red Herring Prospectus and the Prospectus, as applicable, which will be delivered to the RoC for filing. Copies of the abovementioned contracts and also the documents for inspection referred to hereunder, may be inspected at the Registered and Corporate Office between 10 a.m. and 5 p.m. on all Working Days from the date of the Red Herring Prospectus until the Bid/Offer Closing Date. The copies of the abovementioned contracts and documents will also be available on our website at www.bikaji.com.

Any of the contracts or documents mentioned in this Draft Red Herring Prospectus may be amended or modified at any time if so, required in the interest of our Company or if required by the other parties, without reference to the Shareholders, subject to compliance of the provisions contained in the Companies Act and other applicable law.

A. Material Contracts for the Offer

- 1. Offer agreement dated February 22, 2022 entered into between our Company, the Selling Shareholders and the BRLMs.
- 2. Registrar agreement dated February 22, 2022 entered into between our Company, the Selling Shareholders and the Registrar to the Offer.
- 3. Cash escrow and sponsor bank agreement dated [●] entered into between our Company, the Selling Shareholders, the Registrar to the Offer, the BRLMs, Syndicate Members and the Banker(s) to the Offer.
- 4. Share escrow agreement dated [●] entered into between the Selling Shareholders, our Company and the Share Escrow Agent.
- 5. Syndicate agreement dated [●] entered into between our Company, the Selling Shareholders, the BRLMs, Registrar to the Offer and the Syndicate Members.
- 6. Underwriting agreement dated [●] entered into between our Company, the Selling Shareholders, and the Underwriters.

B. Material Documents

- 1. Certified copies of the Memorandum of Association and Articles of Association as amended from time to time.
- 2. Certificate of incorporation dated October 6, 1995.
- 3. Certificate of commencement of business dated October 27, 1995.
- 4. Fresh certificate of incorporation pursuant to change in name dated October 5, 2011.
- 5. Resolution of the Board of Directors dated November 15, 2021 and resolution of the Shareholders dated November 30, 2021 in relation to the Offer and other related matters.
- 6. Resolution of the Board of Directors dated February 22, 2022, approving this Draft Red Herring Prospectus.
- 7. Consent letters each dated February 19, 2022 from the Promoter Selling Shareholders in relation to the Offer for Sale.
- 8. Board resolution dated February 18, 2022 and consent letter dated February 18, 2022 from India 2020 Maharaja, Limited in relation to the Offer for Sale.

- 9. Board resolution dated February 19, 2022 and consent letter dated February 19, 2022 from Intensive Softshare Private Limited in relation to the Offer for Sale.
- 10. Board resolution dated February 8, 2022 and consent letter dated February 19, 2022 from IIFL Special Opportunities Fund in relation to the Offer for Sale.
- 11. Board resolution dated February 8, 2022 and consent letter dated February 19, 2022 from IIFL Special Opportunities Fund Series 2 in relation to the Offer for Sale.
- 12. Board resolution dated February 8, 2022 and consent letter dated February 19, 2022 from IIFL Special Opportunities Fund Series 3 in relation to the Offer for Sale.
- 13. Board resolution dated February 8, 2022 and consent letter dated February 19, 2022 from IIFL Special Opportunities Fund Series 4 in relation to the Offer for Sale.
- 14. Board resolution dated February 8, 2022 and consent letter dated February 19, 2022 from IIFL Special Opportunities Fund Series 5 in relation to the Offer for Sale.
- 15. Board resolution dated February 8, 2022 and consent letter dated February 19, 2022 from Avendus Future Leaders Fund I in relation to the Offer for Sale.
- 16. Consent letter dated February 19, 2022 from Frost & Sullivan to rely on and reproduce part or whole of the Report and include their name in this Draft Red Herring Prospectus.
- 17. Written consent dated February 22, 2022 from M Surana & Company and M S K A & Associates, to include their name as required under section 26(1) of the Companies Act, 2013 read with SEBI ICDR Regulations, in this DRHP, and as an "expert" as defined under section 2(38) of the Companies Act, 2013 to the extent and in their capacity as our Joint Statutory Auditors, and in respect of (i) Restated Financial Statements and their examination report dated February 22, 2022 on the Restated Financial Statements; and (ii) the statement of possible special tax benefits dated February 21, 2022 included in this Draft Red Herring Prospectus and such consent has not been withdrawn as on the date of this DRHP. However, the term "expert" shall not be construed to mean an "expert" as defined under the U.S. Securities Act.
- 18. Written consent dated February 22, 2022 from Dhananjay Diwakar Purandare, to include his name as chartered engineer, as required under Section 26 of the Companies Act, 2013 in this Draft Red Herring Prospectus, and as an "expert" as defined under section 2(38) of the Companies Act, 2013 in respect of the certificate dated February 22, 2022. Such consent has not been withdrawn up to the time of delivery of this Draft Red Herring Prospectus.
- 19. The examination report dated February 22, 2022 of the Joint Statutory Auditors on our Restated Financial Statements.
- 20. The report on the statement of possible special tax benefits dated February 21, 2022 from the Joint Statutory Auditors.
- 21. Report titled *Industry Report on Savouries, Sweets and Papad in India* dated February 15, 2022 prepared by Frost and Sullivan.
- 22. Copies of annual reports of our Company for the Fiscals 2021, 2020 and 2019.
- 23. Consent of the Directors, BRLMs, Syndicate Members, the legal counsels appointed for the Offer, Registrar to the Offer, Banker(s) to the Offer, Bankers to our Company, and Company Secretary and Compliance Officer, as referred to in their specific capacities.
- 24. Share Purchase Agreement dated February 3, 2021 amongst Nice Texcot Trading and Agency Private Limited, Petunt Food Processors Private Limited and Bikaji Foods International Limited.
- 25. Share subscription, Share Purchase and Shareholders' Agreement dated May 7, 2018 amongst Shiv Ratan Agarwal, Deepak Agarwal, Shiv Ratan Agarwal (HUF), Sushila Devi Agarwal, Deepak Agarwal (HUF), Pratishtha Agarwal, Sahnvi Agarwal, our Company, India 2020 Maharaja, Limited,

India 2020 Fund II Limited, Intensive Softshare Private Limited, IIFL Special Opportunities Fund, IIFL Special Opportunities Fund – Series 2, IIFL Special Opportunities Fund – Series 3, IIFL Special Opportunities Fund – Series 4, IIFL Special Opportunities Fund – Series 5, IIFL Special Opportunities Fund – Series 6 and IIFL Special Opportunities Fund – Series 7, read with the Amendment Agreement dated February 11, 2022.

- 26. Share Purchase Agreement dated May 23, 2019 amongst India 2020 Maharaja, Limited, Bikaji Foods International Limited and Avendus Future Leaders Fund I.
- 27. Share Purchase Agreement dated May 23, 2019 amongst India 2020 Maharaja, Limited, Bikaji Foods International Limited and Avendus Capital Private Limited.
- 28. Share Purchase Agreement dated May 23, 2019 amongst Intensive Softshare Private Limited, Bikaji Foods International Limited and Avendus Future Leaders Fund I.
- 29. Share Purchase Agreement dated October 1, 2019 amongst Intensive Softshare Private Limited, Bikaji Foods International Limited and Axis New Opportunities AIF-I.
- 30. Share Purchase Agreement dated October 1, 2019 amongst Shiv Ratan Agarwal, Deepak Agarwal, Bikaji Foods International Limited and Axis New Opportunities AIF-I.
- 31. Share Purchase Agreement dated February 28, 2020 amongst Intensive Softshare Private Limited, Axis New Opportunities AIF-I and Bikaji Foods International Limited.
- 32. Share Purchase Agreement dated February 28, 2020 amongst India 2020 Maharaja, Limited, Axis New Opportunities AIF-I and Bikaji Foods International Limited.
- 33. Share Subscription Agreement dated June 29, 2021 amongst Lighthouse India Fund III, Limited, Lighthouse India III Employee Trust and Bikaji Foods International Limited.
- 34. Deed of Adherence dated May 23, 2019 amongst Avendus Future Leaders Fund I, Avendus Capital Private Limited, Shiv Ratan Agarwal, Deepak Agarwal, Shiv Ratan Agarwal (HUF), Sushila Devi Agarwal, Deepak Agarwal (HUF), Pratishtha Agarwal, Sahnvi Agarwal, our Company, India 2020 Maharaja, Limited, India 2020 Fund II Limited, Intensive Softshare Private Limited, IIFL Special Opportunities Fund Series 3, IIFL Special Opportunities Fund Series 4, IIFL Special Opportunities Fund Series 5, IIFL Special Opportunities Fund Series 6 and IIFL Special Opportunities Fund Series 7.
- 35. Deed of Adherence dated October 1, 2019 amongst Axis New Opportunities AIF-I, Avendus Future Leaders Fund I, Avendus Capital Private Limited, Shiv Ratan Agarwal, Deepak Agarwal, Shiv Ratan Agarwal (HUF), Sushila Devi Agarwal, Deepak Kumar Agarwal (HUF), Pratishtha Agarwal, Sahnvi Agarwal, our Company, India 2020 Maharaja, Limited, India 2020 Fund II Limited, Intensive Softshare Private Limited, IIFL Special Opportunities Fund, IIFL Special Opportunities Fund Series 2, IIFL Special Opportunities Fund Series 3, IIFL Special Opportunities Fund Series 4, IIFL Special Opportunities Fund Series 5, IIFL Special Opportunities Fund Series 6 and IIFL Special Opportunities Fund Series 7.
- 36. Deed of Adherence dated June 1, 2021 amongst new shareholders, Axis New Opportunities AIF-I, Avendus Future Leaders Fund I, Shiv Ratan Agarwal, Deepak Agarwal, Shiv Ratan Agarwal (HUF), Sushila Devi Agarwal, Deepak Kumar Agarwal (HUF), Pratishtha Agarwal, Sahnvi Agarwal, our Company, India 2020 Maharaja, Limited, India 2020 Fund II Limited, Intensive Softshare Private Limited, IIFL Special Opportunities Fund Series 2, IIFL Special Opportunities Fund Series 3, IIFL Special Opportunities Fund Series 4, IIFL Special Opportunities Fund Series 5, IIFL Special Opportunities Fund Series 6 and IIFL Special Opportunities Fund Series 7.
- 37. Deed of Adherence dated June 29, 2021 amongst Lighthouse India Fund III, Limited, Lighthouse India III Employee Trust, Axis New Opportunities AIF-I, Avendus Future Leaders Fund I, Shiv Ratan Agarwal, Deepak Agarwal, Shiv Ratan Agarwal (HUF), Sushila Devi Agarwal, Deepak Kumar Agarwal (HUF), Pratishtha Agarwal, Sahnvi Agarwal, our Company, India 2020 Maharaja, Limited, India 2020 Fund II Limited, Intensive Softshare Private Limited, IIFL Special Opportunities Fund, IIFL Special Opportunities Fund Series 2, IIFL Special Opportunities Fund Series 3, IIFL Special

- Opportunities Fund Series 4, IIFL Special Opportunities Fund Series 5, IIFL Special Opportunities Fund Series 6 and IIFL Special Opportunities Fund Series 7.
- 38. Agreement dated September 1, 2021 entered into between our Company and Shiv Ratan Agarwal with respect to the terms and conditions of his appointment.
- 39. Agreement dated September 1, 2021 entered into between our Company and Deepak Agarwal with respect to the terms and conditions of his appointment.
- 40. Agreement dated February 1, 2021 entered into between our Company and Shweta Agarwal with respect to the terms and conditions of her appointment.
- 41. Tripartite agreement dated April 19, 2018 among our Company, NSDL and the Registrar to the Offer.
- 42. Tripartite agreement dated April 18, 2018 among our Company, CDSL and the Registrar to the Offer.
- 43. Due diligence certificate dated February 22, 2022 addressed to SEBI from the BRLMs.
- 44. In-principle listing approvals dated [●] and [●] issued by BSE and NSE, respectively.
- 45. SEBI observation letter bearing reference number [●] and dated [●].

I hereby certify and declare that all relevant provisions of the Companies Act, 2013 and the rules, regulations, guidelines, issued by the Government of India or the guidelines, or regulations issued by the SEBI, established under Section 3 of the SEBI Act, as the case may be, have been complied with and no statement made in this Draft Red Herring Prospectus is contrary to the provisions of the Companies Act, 2013, the SCRA, the SCRR, the SEBI Act or rules made or guidelines or regulations issued thereunder, as the case may be. I further certify that all statements made in this Draft Red Herring Prospectus are true and correct.

SIGNED BY THE DIRECTOR OF OUR COMPANY

Shiv Ratan Agarwal

Chairman and Whole-time Director

Place: Bikaner

I hereby certify and declare that all relevant provisions of the Companies Act, 2013 and the rules, regulations, guidelines, issued by the Government of India or the guidelines, or regulations issued by the SEBI, established under Section 3 of the SEBI Act, as the case may be, have been complied with and no statement made in this Draft Red Herring Prospectus is contrary to the provisions of the Companies Act, 2013, the SCRA, the SCRR, the SEBI Act or rules made or guidelines or regulations issued thereunder, as the case may be. I further certify that all statements made in this Draft Red Herring Prospectus are true and correct.

SIGNED BY THE DIRECTOR OF OUR COMPANY

Deepak Agarwal

Managing Director

Place: Bikaner

I hereby certify and declare that all relevant provisions of the Companies Act, 2013 and the rules, regulations, guidelines, issued by the Government of India or the guidelines, or regulations issued by the SEBI, established under Section 3 of the SEBI Act, as the case may be, have been complied with and no statement made in this Draft Red Herring Prospectus is contrary to the provisions of the Companies Act, 2013, the SCRA, the SCRR, the SEBI Act or rules made or guidelines or regulations issued thereunder, as the case may be. I further certify that all statements made in this Draft Red Herring Prospectus are true and correct.

SIGNED BY THE DIRECTOR OF OUR COMPANY

Shweta Agarwal

Whole-time Director

Place: Bikaner

I hereby certify and declare that all relevant provisions of the Companies Act, 2013 and the rules, regulations, guidelines, issued by the Government of India or the guidelines, or regulations issued by the SEBI, established under Section 3 of the SEBI Act, as the case may be, have been complied with and no statement made in this Draft Red Herring Prospectus is contrary to the provisions of the Companies Act, 2013, the SCRA, the SCRR, the SEBI Act or rules made or guidelines or regulations issued thereunder, as the case may be. I further certify that all statements made in this Draft Red Herring Prospectus are true and correct.

SIGNED BY THE DIRECTOR OF OUR COMPANY

Sachin Kumar Bhartiya

Non-Executive Director

(Nominee of India 2020 Maharaja, Limited and Lighthouse India Fund III Limited)

Place: Mumbai

I hereby certify and declare that all relevant provisions of the Companies Act, 2013 and the rules, regulations, guidelines, issued by the Government of India or the guidelines, or regulations issued by the SEBI, established under Section 3 of the SEBI Act, as the case may be, have been complied with and no statement made in this Draft Red Herring Prospectus is contrary to the provisions of the Companies Act, 2013, the SCRA, the SCRR, the SEBI Act or rules made or guidelines or regulations issued thereunder, as the case may be. I further certify that all statements made in this Draft Red Herring Prospectus are true and correct.

SIGNED BY THE DIRECTOR OF OUR COMPANY

Anshuman Goenka

Non-Executive Director (Nominee of IIFL Special Opportunities Funds)

Place: Mumbai

I hereby certify and declare that all relevant provisions of the Companies Act, 2013 and the rules, regulations, guidelines, issued by the Government of India or the guidelines, or regulations issued by the SEBI, established under Section 3 of the SEBI Act, as the case may be, have been complied with and no statement made in this Draft Red Herring Prospectus is contrary to the provisions of the Companies Act, 2013, the SCRA, the SCRR, the SEBI Act or rules made or guidelines or regulations issued thereunder, as the case may be. I further certify that all statements made in this Draft Red Herring Prospectus are true and correct.

SIGNED BY THE DIRECTOR OF OUR COMPANY

Siraj Azmat Chaudhry

Independent Director

Place: Gurugram

I hereby certify and declare that all relevant provisions of the Companies Act, 2013 and the rules, regulations, guidelines, issued by the Government of India or the guidelines, or regulations issued by the SEBI, established under Section 3 of the SEBI Act, as the case may be, have been complied with and no statement made in this Draft Red Herring Prospectus is contrary to the provisions of the Companies Act, 2013, the SCRA, the SCRR, the SEBI Act or rules made or guidelines or regulations issued thereunder, as the case may be. I further certify that all statements made in this Draft Red Herring Prospectus are true and correct.

SIGNED BY THE DIRECTOR OF OUR COMPANY

Nikhil Kishorchandra Vora

Independent Director

Place: Mumbai

I hereby certify and declare that all relevant provisions of the Companies Act, 2013 and the rules, regulations, guidelines, issued by the Government of India or the guidelines, or regulations issued by the SEBI, established under Section 3 of the SEBI Act, as the case may be, have been complied with and no statement made in this Draft Red Herring Prospectus is contrary to the provisions of the Companies Act, 2013, the SCRA, the SCRR, the SEBI Act or rules made or guidelines or regulations issued thereunder, as the case may be. I further certify that all statements made in this Draft Red Herring Prospectus are true and correct.

SIGNED BY THE DIRECTOR OF OUR COMPANY

Pulkit Anilkumar Bachhawat

Independent Director

Place: Ahmedabad

I hereby certify and declare that all relevant provisions of the Companies Act, 2013 and the rules, regulations, guidelines, issued by the Government of India or the guidelines, or regulations issued by the SEBI, established under Section 3 of the SEBI Act, as the case may be, have been complied with and no statement made in this Draft Red Herring Prospectus is contrary to the provisions of the Companies Act, 2013, the SCRA, the SCRR, the SEBI Act or rules made or guidelines or regulations issued thereunder, as the case may be. I further certify that all statements made in this Draft Red Herring Prospectus are true and correct.

SIGNED BY THE DIRECTOR OF OUR COMPANY

Richa Manoj Goyal

Independent Director

Place: Surat

I hereby certify and declare that all relevant provisions of the Companies Act, 2013 and the rules, regulations, guidelines, issued by the Government of India or the guidelines, or regulations issued by the SEBI, established under Section 3 of the SEBI Act, as the case may be, have been complied with and no statement made in this Draft Red Herring Prospectus is contrary to the provisions of the Companies Act, 2013, the SCRA, the SCRR, the SEBI Act or rules made or guidelines or regulations issued thereunder, as the case may be. I further certify that all statements made in this Draft Red Herring Prospectus are true and correct.

SIGNED BY THE DIRECTOR OF OUR COMPANY

Vipul Prakash

Independent Director

Place: Gurugram

I hereby certify and declare that all relevant provisions of the Companies Act, 2013 and the rules, regulations, guidelines, issued by the Government of India or the guidelines, or regulations issued by the SEBI, established under Section 3 of the SEBI Act, as the case may be, have been complied with and no statement made in this Draft Red Herring Prospectus is contrary to the provisions of the Companies Act, 2013, the SCRA, the SCRR, the SEBI Act or rules made or guidelines or regulations issued thereunder, as the case may be. I further certify that all statements made in this Draft Red Herring Prospectus are true and correct.

SIGNED BY THE CHIEF FINANCIAL OFFICER OF OUR COMPANY

Rishabh Jain

Chief Financial Officer

Place: Bikaner

I, Shiv Ratan Agarwal, hereby confirm that all statements and undertakings specifically made or confirmed by me in this Draft Red Herring Prospectus about or in relation to myself as a Promoter Selling Shareholder and my portion of the Offered Shares, are true and correct. I assume no responsibility for any other statements, disclosures and undertakings, including, any of the statements, disclosures or undertakings made or confirmed by or relating to the Company or any other Selling Shareholder or any other person(s) in this Draft Red Herring Prospectus.

SIGNED BY SHIV RATAN AGARWAL

Place: Bikaner

I, Deepak Agarwal, hereby confirm that all statements and undertakings specifically made or confirmed by me in this Draft Red Herring Prospectus about or in relation to myself as a Promoter Selling Shareholder and my portion of the Offered Shares, are true and correct. I assume no responsibility for any other statements, disclosures and undertakings, including, any of the statements, disclosures or undertakings made or confirmed by or relating to the Company or any other Selling Shareholder or any other person(s) in this Draft Red Herring Prospectus.

SIGNED BY DEEPAK AGARWAL

Place: Bikaner

India 2020 Maharaja, Limited, hereby confirms that all statements and undertakings specifically made or confirmed by it in this Draft Red Herring Prospectus about or in relation to itself as a Selling Shareholder and its portion of the Offered Shares, are true and correct. India 2020 Maharaja, Limited assumes no responsibility for any other statements, disclosures and undertakings, including, any of the statements, disclosures or undertakings made or confirmed by or relating to the Company or any other Selling Shareholder or any other person(s) in this Draft Red Herring Prospectus.

FOR AND ON BEHALF OF INDIA 2020 MAHARAJA, LIMITED

Authorised Signatory: Jean Thierry Fabrice Arlapen

Designation: Director

Place: Mauritius

Intensive Softshare Private Limited, hereby confirms that all statements and undertakings specifically made or confirmed by it in this Draft Red Herring Prospectus about or in relation to itself as a Selling Shareholder and its portion of the Offered Shares, are true and correct. Intensive Softshare Private Limited assumes no responsibility for any other statements, disclosures and undertakings, including, any of the statements, disclosures or undertakings made or confirmed by or relating to the Company or any other Selling Shareholder or any other person(s) in this Draft Red Herring Prospectus.

FOR AND ON BEHALF OF INTENSIVE SOFTSHARE PRIVATE LIMITED

Authorised Signatory: Dhirander Kumar Surana

Designation: Director

Place: Mumbai

IIFL Special Opportunities Fund, hereby confirms that all statements and undertakings specifically made or confirmed by it in this Draft Red Herring Prospectus about or in relation to itself as a Selling Shareholder and its portion of the Offered Shares, are true and correct. IIFL Special Opportunities Fund assumes no responsibility for any other statements, disclosures and undertakings, including, any of the statements, disclosures or undertakings made or confirmed by or relating to the Company or any other Selling Shareholder or any other person(s) in this Draft Red Herring Prospectus.

FOR AND ON BEHALF OF IIFL SPECIAL OPPORTUNITIES FUND

Authorised Signatory: Anshuman Goenka

Designation: Head, Private Equity

Place: Mumbai

IIFL Special Opportunities Fund – Series 2, hereby confirms that all statements and undertakings specifically made or confirmed by it in this Draft Red Herring Prospectus about or in relation to itself as a Selling Shareholder and its portion of the Offered Shares, are true and correct. IIFL Special Opportunities Fund – Series 2 assumes no responsibility for any other statements, disclosures and undertakings, including, any of the statements, disclosures or undertakings made or confirmed by or relating to the Company or any other Selling Shareholder or any other person(s) in this Draft Red Herring Prospectus.

FOR AND ON BEHALF OF IIFL SPECIAL OPPORTUNITIES FUND – SERIES 2

Authorised Signatory: Anshuman Goenka

Designation: Head, Private Equity

Place: Mumbai

IIFL Special Opportunities Fund – Series 3, hereby confirms that all statements and undertakings specifically made or confirmed by it in this Draft Red Herring Prospectus about or in relation to itself as a Selling Shareholder and its portion of the Offered Shares, are true and correct. IIFL Special Opportunities Fund – Series 3 assumes no responsibility for any other statements, disclosures and undertakings, including, any of the statements, disclosures or undertakings made or confirmed by or relating to the Company or any other Selling Shareholder or any other person(s) in this Draft Red Herring Prospectus.

FOR AND ON BEHALF OF IIFL SPECIAL OPPORTUNITIES FUND - SERIES 3

Authorised Signatory: Anshuman Goenka

Designation: Head, Private Equity

Place: Mumbai

IIFL Special Opportunities Fund – Series 4, hereby confirms that all statements and undertakings specifically made or confirmed by it in this Draft Red Herring Prospectus about or in relation to itself as a Selling Shareholder and its portion of the Offered Shares, are true and correct. IIFL Special Opportunities Fund – Series 4 assumes no responsibility for any other statements, disclosures and undertakings, including, any of the statements, disclosures or undertakings made or confirmed by or relating to the Company or any other Selling Shareholder or any other person(s) in this Draft Red Herring Prospectus.

FOR AND ON BEHALF OF IIFL SPECIAL OPPORTUNITIES FUND - SERIES 4

Authorised Signatory: Anshuman Goenka

Designation: Head, Private Equity

Place: Mumbai

IIFL Special Opportunities Fund – Series 5, hereby confirms that all statements and undertakings specifically made or confirmed by it in this Draft Red Herring Prospectus about or in relation to itself as a Selling Shareholder and its portion of the Offered Shares, are true and correct. IIFL Special Opportunities Fund – Series 5 assumes no responsibility for any other statements, disclosures and undertakings, including, any of the statements, disclosures or undertakings made or confirmed by or relating to the Company or any other Selling Shareholder or any other person(s) in this Draft Red Herring Prospectus.

FOR AND ON BEHALF OF HFL SPECIAL OPPORTUNITIES FUND - SERIES 5

Authorised Signatory: Anshuman Goenka

Designation: Head, Private Equity

Place: Mumbai

Avendus Future Leaders Fund I, hereby confirms that all statements and undertakings specifically made or confirmed by it in this Draft Red Herring Prospectus about or in relation to itself as a Selling Shareholder and its portion of the Offered Shares, are true and correct. Avendus Future Leaders Fund I assumes no responsibility for any other statements, disclosures and undertakings, including, any of the statements, disclosures or undertakings made or confirmed by or relating to the Company or any other Selling Shareholder or any other person(s) in this Draft Red Herring Prospectus.

FOR AND ON BEHALF OF AVENDUS FUTURE LEADERS FUND I

Authorised Signatory: Ritesh Chandra

Designation: Director, Avendus PE Investment Advisors Pvt Ltd

Place: Mumbai